


2023/2024 ANNUAL REPORT

Contents

| 2 | Chairman's Statement |
|-----|---|
| 21 | Corporate Information |
| 25 | Biographical Details of Directors and Senior Management |
| 30 | Corporate Governance Report |
| 51 | Environmental, Social and Governance Report |
| 75 | Report of the Directors |
| 90 | Independent Auditor's Report |
| 98 | Consolidated Income Statement |
| 99 | Consolidated Statement of Comprehensive Income |
| 100 | Consolidated Balance Sheet |
| 102 | Consolidated Cash Flow Statement |
| 103 | Consolidated Statement of Changes in Equity |
| 104 | Notes to the Consolidated Financial Statements |
| 187 | Particulars of Principal Properties |
| 189 | Particulars of Listed Corporate Bonds |
| 192 | Summary of Financial Information |
| 193 | Notice of Annual General Meeting |



Highlights

for the year ended 31 March 2024

- Loss attributable to equity holders of the Company amounted to HK\$320.7 million.
- The Group had net cash of HK\$286.5 million as at 31 March 2024. Total cash resources of the Group (including bond and securities investments of HK\$18.7 million) amounted to HK\$938.8 million, and bank borrowings amounted to HK\$652.3 million.
- O Net asset value per share amounted to HK\$1.42.
- O Loss per share was 13.67 HK cents.

Results Review

During the year under review, the Group's revenues amounted to about HK\$110.5 million (2023: HK\$63.0 million), and comprised the following:

- sales of properties amounted to about HK\$49.7 million (2023: HK\$1.4 million) completed during the year under review;
- rental and management fee income amounted to about HK\$19.6 million (2023: HK\$23.4 million) with the absence of rental income for the property in Changan, Dongguan, the People's Republic of China (the "PRC") during the year under review after its disposal on 5 September 2022;
- revenues from securities investment and trading amounted to about HK\$22.9 million (2023: HK\$15.0 million) which represented interest and other income from bond investments; and
- sales of cemetery assets in the PRC decreased by 21.1% to about HK\$18.3 million (2023: HK\$23.2 million) mainly due to the decrease in number of grave plots sold during the year under review.

During the year under review, gross loss of HK\$97.1 million (2023: HK\$41.1 million) was recorded which was mainly attributable to the impairment provision for properties for sale at Ap Lei Chau, Hong Kong under the current property market conditions.

Other income and net loss amounted to about HK\$57.3 million (2023: HK\$65.8 million) principally due to the net loss of bond investments. A breakdown of other income and net loss is shown in note 7A on page 145 hereof. Loss on disposal of subsidiaries of about HK\$45.7 million was recorded for the last corresponding year upon the completion of the disposal of subsidiaries holding the property in Changan, Dongguan, the PRC on 5 September 2022.

The Group recorded a loss on change in fair value of investment properties of HK\$76.1 million (2023: HK\$78.9 million) mainly arising from the investment properties in Anshan, Liaoning, the PRC and Malaysia (2023: Same).

On the costs side, selling and marketing expenses increased by about 97.7% to about HK\$25.3 million (2023: HK\$12.8 million) mainly due to the increase in selling and marketing expenses for the property development project, ARUNA, at Ap Lei Chau during the year under review. Administrative and other operating expenses amounted to about HK\$82.7 million (2023: HK\$82.8 million), which included provisions for impairment of debtors and other receivables amounting to about HK\$12.2 million (2023: HK\$4.3 million). Excluding these provisions, the administrative and other operating expenses would amount to about HK\$70.5 million (2023: HK\$78.5 million), which represented a decrease of about 10.2% comparing to that of the last corresponding year. Finance costs decreased by 73.5% to about HK\$6.2 million (2023: HK\$23.4 million) mainly due to decrease in level of bank borrowings and increased capitalization of interest expenses on properties under development during the year under review. Share of profit of a joint venture increased to about HK\$11.6 million (2023: HK\$43,000) with the absence of share of revaluation loss arising on investment properties owned by the joint venture in the last corresponding year. Taxation credit amounted to about HK\$10.0 million (2023: HK\$17.8 million) mainly due to the reversal of deferred taxation arising from the fair value loss of investment properties during the year under review (2023: Same).

Taking into account the above, loss attributable to equity holders of the Company for the year ended 31 March 2024 amounted to HK\$320.7 million (2023: HK\$328.7 million). Loss per share was 13.67 HK cents (2023: 14.00 HK cents).

Dividends

In order to maintain a stronger cash position under the current uncertain business environment, the board of Directors (the "Board") has resolved not to recommend the payment of a final dividend (2023: Nil) for the year ended 31 March 2024. No interim dividend had been paid during the year (2023: Nil).

Business Review

During the year under review, the Group's property investment and development businesses were continuously affected by the fall in property market and the rise in interest rate, which led to a decrease in property values. Besides, the performance of the Group's investment in listed corporate bonds was still adversely affected by the unfavorable market condition of the PRC property sector.

A. Investment Properties

The Group holds the following portfolio of investment properties in Hong Kong, the PRC and Malaysia for steady recurring rental income.

The Esplanade Place

Yip Wong Road, Tuen Mun, New Territories, Hong Kong (100% owned)

The Esplanade has gross floor area ("GFA") of about 117,089 sq. ft. comprising 371 residential flats and 30 residential carparking spaces, of which all the residential flats were sold in prior years. During the year under review, the sale of one carparking space with sales value of about HK\$1.3 million had been completed. The Group will continue to market the remaining 21 unsold carparking spaces.

The Esplanade Place has GFA of about 24,375 sq. ft. comprising a two-storey



commercial podium with about 16 commercial units and 12 commercial carparking spaces, of which 10 commercial units are leased to independent third parties with an aggregate annual rental income of about HK\$3.6 million. The Group will continue to market the remaining units and carparking spaces in order to generate rental income. As at 31 March 2024, the property was recorded at valuation of about HK\$173.5 million.

A. Investment Properties

Chuang's Mid-town

Anshan, Liaoning (100% owned)

Chuang's Mid-town consists of a 6-level commercial podium providing an aggregate GFA of about 29,600 sq. m.. Above the podium stands a twin tower (Block AB and C) with 27 and 33-storey respectively, offering a total GFA of about 62,700 sq. m..



The economy in Anshan is weak, in which the business and leasing activities are progressing slowly. During the year under review, the Group had leased certain residential units to multi tenants with aggregate rental income of about RMB0.6 million (equivalent to approximately HK\$0.7 million). The Group will explore more marketing ideas on promotion and leasing of the commercial podium as well as the residential units of the twin tower. The valuation of the property has dropped to approximately RMB541.7 million (equivalent to approximately HK\$584.0 million) as at 31 March 2024, comprising RMB216.3 million for the commercial podium and RMB325.4 million for the twin tower.



Hotel and resort villas

Xiamen, Fujian

(59.5% owned)



This hotel complex is developed by the Group, comprising a 6-storey hotel building with 100 guest-rooms (GFA of 8,838 sq. m.) and 30 villas (aggregate GFA of about 9,376 sq. m.) in Siming District, Xiamen. As at 31 March 2024, the properties were recorded at valuation of RMB383.2 million (comprising RMB171.2 million for the hotel and RMB212.0 million for the 30 villas). The valuation attributable to the Group was about RMB228.0 million (equivalent to approximately HK\$245.8 million), whereas the total investment costs of the Group were about RMB155.2 million (equivalent to approximately HK\$167.3 million).



A. Investment Properties

Hotel and resort villas

Xiamen, Fujian

(59.5% owned)

During the year under review, the hotel building together with 23 villas were leased to 廈門佲家鷺江酒店 (Xiamen Mega Lujiang Hotel) and is operated as "鷺江 • 佲家酒店" (Mega Lujiang Hotel). From the last quarter of 2022, the main road (龍虎山路) where the hotel complex is located was closed to facilitate the construction of underground









metro train of Siming District. This adversely affected not only accessibility to the hotel complex but also business demands of our tenants. In view of this, the Group has provided certain concession to tenants of the hotel complex for a reasonable period of time until the road access is expected to be resumed. As announced on 26 June 2023, the Group entered into the second amendment agreement with Xiamen Mega Lujiang Hotel for the reduction of rent for the hotel building and 3 villas for the period from December 2023 to the month when the road access is resumed by the relevant authority, which is currently expected to be in February 2025. As at the date of this report, another 3 villas are leased to independent third parties and 4 villas are currently vacant. The aggregate annual rental income of this hotel complex amounted to about RMB18.7 million (equivalent to approximately HK\$20.2 million).





A. Investment Properties

One villa, Chuang's Le Papillon

Guangzhou, Guangdong

(100% owned before disposal)

The Group holds one villa and 4 carparks in Guangzhou with a GFA of about 318 sq. m.. The villa was recorded at valuation of RMB10.0 million (equivalent to approximately HK\$10.8 million) as at 31 March 2024.

On 30 March 2024, the Group entered into a sale and purchase agreement with an independent third party for the disposal of this villa for a consideration of RMB10.0 million (equivalent to approximately HK\$10.8 million). The disposal was completed in May 2024. Net cash proceed of approximately RMB8.8 million (equivalent to approximately HK\$9.5 million) was received by the Group.

Commercial Property

Shatian, Dongguan, Guangdong

(100% owned)

The Group holds a 4-storey commercial building in Shatian, Dongguan, providing a total GFA of about 4,167 sq. m. for commercial, retail and office usage. As at 31 March 2024, valuation of the property was RMB36.3 million (equivalent to approximately HK\$39.1 million). During the year under review, one storey was leased to 中國人壽東莞分公司 (China Life Dongguan branch) ("China Life") for office use, and the ground floor was leased to an



independent third party for retail use, and rental income of about RMB0.7 million (equivalent to approximately HK\$0.8 million) was recorded by the Group. Recently, China Life has notified the Group that it will not renew its tenancy upon its expiry on 30 June 2024. The Group will continue to carry out marketing to lease out the vacant units of the property.

Wisma Chuang

Jalan Sultan Ismail, Kuala Lumpur, Malaysia (100% owned)

Wisma Chuang is located within the prime city centre, situated right next to the landmark shopping complex, Pavilion KL, the heart of central business district and prestigious shopping area of Kuala Lumpur. It is built on a freehold land and is a 29-storey high rise office building having retail and office spaces of approximately 254,000 sq. ft. (on total net lettable area basis is approximately 195,000 sq. ft.) and 298 carparking spaces. As at 31 March 2024, the valuation of this property has dropped to MYR158.8 million (equivalent to approximately HK\$262.5 million), which represents an average value of approximately MYR814 (equivalent to approximately HK\$1,345) per sq. ft. of net lettable retail and office area.

Wisma Chuang is leased to multi tenants with an occupancy rate of approximately 53%, and annual rental income was approximately MYR5.2 million (equivalent to approximately HK\$8.6 million). The Group will seek appropriate strategies to accelerate return from this investment.



The Group will identify suitable opportunities to dispose of its investment properties in order to strengthen the Group's financial position.

B. Property Development


ARUNA

No. 8 Ping Lan Street, Ap Lei Chau, Hong Kong (100% owned)



Completed superstructure This photograph was taken on 25 June 2024 and had been edited and processed with computerized imaging techniques. The property has a site area of about 4,320 sq. ft. and has a developable GFA of about 40,000 sq. ft.. It is developed into a 27-storey residential/commercial building comprising 105 residential units with clubhouse facilities and retail units at the podium levels. Construction works have been completed. Occupation permit had been obtained on 13 June 2024. Pre-sale had commenced in April 2024 and a total of 28 residential units have been launched to the market for sale. Currently, 4 units have been presold at aggregate sale value of about HK\$15.4 million.

As affected by the fall in property market and high interest rate, a further provision for impairment of about HK\$154.8 million (2023: HK\$80.7 million) was recorded for this project during the year under review. The Group will closely monitor the property market in Hong Kong for marketing the residential units.



 $\ \ \, \ \ \,$ All of the above are perspectives of interior design.

B. Property Development

Chuang's Plaza

Anshan, Liaoning

(100% owned)



corporation, the Group suffered a reduction in land area that was occupied by the local railway corporation. The Group is holding discussions with the local authorities and will identify opportunities to dispose of this project.

Adjacent to Chuang's Mid-town, the Group acquired through government tender the second site located in the prime city centre of Tie Dong Qu (鐵東區) with a site area of about 39,449 sq. m.. As about 1,300 sq. m. of the land title has not yet been rectified by the government authorities with the local railway



Changsha

Hunan

(69% owned)

The Group owns an effective 69% interests in a property development project in Changsha, and the total historical investment cost incurred by the Group in the PRC project company was about HK\$23.3 million. The voluntary liquidation of the PRC project company is currently in progress. Based on the preliminary assessment by the liquidation team regarding the assets and liabilities of the PRC project company and as adversely affected by the weak market condition in Changsha, there may not be much distribution available to shareholders of the PRC project company. However, the actual outcome will still be subject to finalization of the liquidation process. Taking into account the estimated net liabilities position of the PRC project company, its consolidated net value is not material in the consolidated financial statements of the Group.

Chengdu

Sichuan

(51% owned)

The Group holds a 51% development interest in a project in Wuhou District, Chengdu. The Group's book cost in this project was about RMB126.0 million (equivalent to approximately HK\$135.8 million) after taking into account a portion of judgement payments amounting to about RMB12.9 million (equivalent to approximately HK\$13.9 million) received by the Group in August 2021 through court enforcement. A provision of about HK\$7.9 million (2023: Nil) was recorded during the year in view of the slow progress of judgement payments. The Group will continue to explore ways in order to recover its investment.

Others

As previously reported, the Group obtained a judgement from court in Beijing for the registered owners of the courtyard house to transfer the title to the designated nominee of the Group. The transfer of one courtyard house was completed during the year ended 31 March 2022, whereas procedure for the transfer of another courtyard house is in progress.

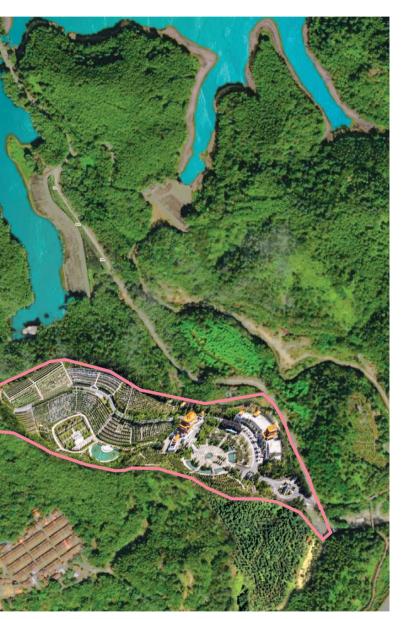
c. Fortune Wealth

Sihui, Guangdong



The Fortune Wealth Memorial Park operates a cemetery in Sihui with a site area of approximately 518 mu agreed by the local government authorities. Development of the project is conducted by phases. Phase I of about 100 mu has been completed with 5,485 grave plots, one mausoleum providing 550 niches, as well as an administrative and customer service building.

Development of the remaining 418 mu will be divided into Phase II to Phase V. Based on the revised master layout plan of Phase II to Phase V, about 36,726 grave plots will be constructed covering land area of 268 mu and 150 mu of



road access and greenbelts. For Phase II to Phase III, land use rights of approximately 143 mu had been obtained, which will accommodate a total of about 22,212 grave plots. For Phase IV to Phase V, land use rights of approximately 5.2 mu had been obtained and additional land quota of about 119.8 mu shall be required for the construction of a total of about 14,514 grave plots. As for the 150 mu of road access and greenbelts, Fortune Wealth will ascertain the arrangement required by the local authorities. During the year under review, the construction of roads for Phase II and Phase III has commenced. Site formation and construction works are in progress on parts of the land.

As at 31 March 2024, the cemetery assets (including non-controlling interests) were recorded based on the book cost of about RMB918.3 million (equivalent to approximately HK\$989.9 million).

Fortune Wealth has full license for sale not only in the PRC, but also includes overseas Chinese as well as residents of Hong Kong, Macau and Taiwan. As at 31 March 2024, about 2,643 grave plots and 525 niches were available for sale. Fortune Wealth will review its sales and marketing strategy and will take more proactive steps in its brand building and customer services.

D. Securities Investments

Investments in CNT Group Limited ("CNT") and CPM Group Limited ("CPM")

As at 31 March 2024, the Group owned about 19.35% interests in CNT and about 0.6% interests in CPM, both of them are listed on the Main Board of The Stock Exchange of Hong Kong Limited (the "Stock Exchange"). CNT and its subsidiaries are principally engaged in the property business, and through its 75% owned subsidiary, CPM, is principally engaged in the manufacture and sale of paint products under its own brand names with focus on the PRC market.

With reference to the respective closing share prices of CNT and CPM as at 31 March 2024 of HK\$0.33 (2023: HK\$0.38) and HK\$0.26 (2023: HK\$0.325), the aggregate book value of the Group's investments in CNT and CPM is about HK\$123.2 million (2023: HK\$142.0 million). The change in book value is accounted for as "Reserve" in the financial statements.

2. Investments in listed corporate bonds and other investments

As at 31 March 2024, investments of the Group amounted to HK\$159.3 million, comprised as to HK\$18.3 million for investments in listed corporate bonds, HK\$0.4 million for investments in securities listed on the Stock Exchange and the balance of HK\$140.6 million for other investments.

During the year under review, the performance of listed corporate bond investments of the Group was continuously adversely affected by unfavourable market condition of the PRC property bond sector, and thus certain listed corporate bonds held by the Group were in default. Most of the listed corporate bond investments of the Group are contemplating debt restructuring exercises. The Group has redeemed/disposed and accepted restructuring exchange of certain listed corporate bond investments during the year. As a result, the Group recorded net loss before tax of HK\$68.3 million for investments, comprising interest and other income from bond investments of HK\$22.9 million, net gain on disposals and redemption (including the redemption of existing bonds through the exchange of the new bonds and securities of the same issuers) of investments of HK\$76.0 million, and unrealized fair value loss on investments of HK\$167.2 million mainly as a result of mark to market valuation of investments held as at the balance sheet date. The unrealized fair value loss is accounting loss with no immediate cash flow impact to the Group.

The other investments of the Group (of which about HK\$57.3 million are denominated in Renminbi, and about HK\$83.3 million are denominated in United States dollar), comprised of FinTech companies, venture capital investment platforms, high technology companies and investment funds which are not listed or just listed in the markets. During the year under review, the Group exercised its rights to redeem one of the investments with principal amount of RMB30 million, and an aggregate amount of RMB6 million had been received from such investment up to 31 March 2024. The Group will continue to monitor the performance of its respective investment portfolios from time to time.

Financial Review

Net asset value

As at 31 March 2024, the net asset value attributable to equity holders of the Company amounted to HK\$3,344.2 million. Net asset value per share amounted to HK\$1.42.

Financial Resources

As at 31 March 2024, the Group had cash and bank balances of HK\$920.1 million (2023: HK\$1,239.5 million) and held bond investments and securities amounting to HK\$18.7 million (2023: HK\$98.0 million), totaling HK\$938.8 million (2023: HK\$1,337.5 million). As at the same date, bank borrowings of the Group amounted to HK\$652.3 million (2023: HK\$826.2 million). On this basis, the Group had net cash of HK\$286.5 million (2023: HK\$511.3 million) and the calculation of net debt to equity ratio was therefore not applicable (2023: Same).

Approximately 69.4% of the Group's cash, bank balances, bond investments and securities were in Hong Kong dollar and United States dollar, 30.1% were in Renminbi and the balance of 0.5% were in other currencies. Approximately 81.4% of the Group's bank borrowings were in Hong Kong dollar, and the remaining of 18.6% were in Malaysian Ringgit.

Based on the agreed scheduled repayment dates in the loan agreements and ignoring the effect of any repayment on demand clause, approximately 75.8% of the Group's bank borrowings were repayable within the first year, 15.4% were repayable within the second year, and the balance of 8.8% were repayable within the third to fifth years. As for those bank borrowings with maturity dates fall due within one year, up to the date of this report, the Group either has arranging with banks to refinance these borrowings via long-term borrowings or has made/will make repayments to banks as appropriate.

Foreign Exchange Risk

As disclosed in the "Business Review" section of this report, besides Hong Kong, the Group also conducts its businesses in the PRC and Malaysia, with the income and the major cost items in those places being denominated in their local foreign currencies. Therefore, it is expected that any fluctuation of these foreign currencies' exchange rates would not have material effect on the operations of the Group. However, as the Group's consolidated financial statements are presented in Hong Kong dollar, and the Group has some monetary assets and liabilities denominated in foreign currencies, the Group's financial position is subject to exchange exposure to these foreign currencies. The Group would closely monitor this risk exposure from time to time.

Prospects

Going forward, the Group holds a cautious view about the global economic outlook. In the PRC, the Group considers that the liquidity crisis of property development sector has yet to be resolved. In Hong Kong, with the new measures including the relaxation of stamp duty implemented by the Hong Kong government, as well as the anticipated interest rate reductions, it is expected that the property market will gradually recover. Against such backdrop, the Group will continue to optimize its operations and will also continue to identify opportunities to enhance its revenue and maximize return for its shareholders.

Staff

The Group puts emphasis on training and cultivating elite talent. We are committed to providing a dynamic and enthusiastic working atmosphere and increase hiring talents of all fields. As at 31 March 2024, the Group employed 89 staff. The Group provides its staff with other benefits including discretionary bonus, double pay, contributory provident fund, share options and medical insurance. Staff training is also provided as and when required.

Appreciation

On behalf of the Board, I would like to thank my fellow Directors and our dedicated staff for their hard work and contribution during the year.

Albert Chuang Ka Pun

Chairman

Hong Kong, 26 June 2024





Corporate Information

Honorary Chairman

Abraham Shek Lai Him, G.B.S., J.P.

Directors

Albert Chuang Ka Pun, J.P. (Chairman)

Ann Li Mee Sum (Deputy Chairman)

Edwin Chuang Ka Fung (Managing Director)

Geoffrey Chuang Ka Kam

Dominic Lai[®]

Abraham Shek Lai Him, G.B.S., J.P.*

Andrew Fan Chun Wah, J.P.*

Ng Kit Chong, M.H., J.P.*

- [®] Non-Executive Director
- * Independent Non-Executive Directors

Audit Committee

Abraham Shek Lai Him, G.B.S., J.P.#

Andrew Fan Chun Wah, J.P.

Ng Kit Chong, M.H., J.P.

Nomination Committee

Abraham Shek Lai Him, G.B.S., J.P.#

Andrew Fan Chun Wah, J.P.

Ng Kit Chong, M.H., J.P.

Remuneration Committee

Abraham Shek Lai Him, G.B.S., J.P.#

Andrew Fan Chun Wah, J.P.

Ng Kit Chong, M.H., J.P.

Corporate Governance Committee

Albert Chuang Ka Pun, J.P.#

Ann Li Mee Sum

Edwin Chuang Ka Fung

Chairman of the relevant committee

Company Secretary

Lee Wai Ching

Independent Auditor

PricewaterhouseCoopers

Certified Public Accountants and
Registered Public Interest Entity Auditor
22nd Floor, Prince's Building
10 Chater Road
Central, Hong Kong

Registrars

Bermuda:

MUFG Fund Services (Bermuda) Limited 4th floor North Cedar House 41 Cedar Avenue Hamilton, HM 12 Bermuda

Hong Kong:

Tricor Progressive Limited 17/F., Far East Finance Centre 16 Harcourt Road Hong Kong

Principal Bankers

The Hongkong and Shanghai Banking Corporation Limited Bank of China (Hong Kong) Limited Nanyang Commercial Bank, Limited Bank of Communications Co., Ltd.

Registered Office

Clarendon House, 2 Church Street Hamilton, HM 11, Bermuda

Principal Office in Hong Kong

25th Floor, Alexandra House

18 Chater Road, Central, Hong Kong

Telephone: (852) 2522 2013 Facsimile: (852) 2810 6213

Email address: chuangs@chuangs.com.hk

Website: www.chuangs-china.com

Regional Office in the People's Republic of China (the "PRC")

Guangdong Regional Office

2nd Floor, Chuang's New City Administration Building No. 8 Chuang's Road, Dongguan Guangdong, the PRC

Office in Malaysia

Suite 16.05, 16th Floor, Wisma Chuang 34 Jalan Sultan Ismail, 50250 Kuala Lumpur Malaysia

Sales/Leasing Offices in the PRC

Chuang's Mid-town Sales/Leasing Office

No. 690 Jian Guo Road Tie Dong Qu, Anshan Liaoning, the PRC

Xiamen Leasing Office

Xiamen Mingjia Binhai Resort Company Limited No. 382 Long Hu Shan Road Siming District, Xiamen Fujian, the PRC

Fortune Wealth Sales Office

Jiang Gu, Sihui Guangdong, the PRC

Stock Code

298





Biographical Details of Directors and Senior Management

Executive Directors

Mr. Albert Chuang Ka Pun J.P., (aged 44), the chairman, has over 20 years of experience in property business and general management. He is the chairman of the corporate governance committee of the Company. He is also the chairman and managing director of Chuang's Consortium International Limited (stock code: 367) ("Chuang's Consortium", the controlling shareholder of the Company) which is listed on The Stock Exchange of Hong Kong Limited (the "Stock Exchange"). He holds a Bachelor degree of Arts with major in Economics. He is a member of the Selection Committee for the Government of the Hong Kong Special Administrative Region, a committee member (the Hong Kong Special Administrative Region) of the Tianjin Municipal Committee of the Chinese People's Political Consultative Conference and a standing committee member of the Thirteenth All-China Youth Federation. Mr. Albert Chuang Ka Pun is the son of Mr. Alan Chuang Shaw Swee (the controlling shareholder of Chuang's Consortium). He is also the brother of Mr. Edwin Chuang Ka Fung, Mrs. Candy Kotewall Chuang Ka Wai (an executive director of Chuang's Consortium) and Mr. Geoffrey Chuang Ka Kam. He joined the Group in 2008.

Miss Ann Li Mee Sum (aged 63), the deputy chairman, has over 38 years of experience in finance, corporate finance and business management. She is a member of the corporate governance committee of the Company. She is also an executive director of Chuang's Consortium. She holds a Master degree in Business Administration and is a fellow member of the Chartered Institute of Management Accountants. She joined the Group in 1999.

Mr. Edwin Chuang Ka Fung¹ (aged 39), the managing director, has over 14 years of experience in architecture, interior design and general management. He is a member of the corporate governance committee of the Company. He is also the deputy managing director of Chuang's Consortium. He holds a Bachelor degree of Fine Arts in Architecture Design covering architecture; interior; and urban planning. He is a member of the thirteenth Henan Provincial Committee of the Chinese People's Political Consultative Conference, a committee member of Henan Chinese Overseas Friendship Association, an honorary president of Hong Kong Federation of Quanzhou Association ("HKFQA"), an honorary director of the Young Executives' Committee of HKFQA, a president of Hong Kong Quanzhou Quangang Association. He is also a director of The Chinese General Chamber of Commerce ("CGCC") and a vice chairman of the Community Affairs Committee of CGCC, a director of the Hong Kong Chang Sha Chamber of Commerce, the vice chairman of Hong Kong Huian Natives Association, the deputy secretary general of the Hunan Youth Federation, a vice secretary general of The Y. Elites Association Limited and a member of China Green Building (Hong Kong) Council and the Hong Kong – Shanghai Youth Exchange Promotion Association. Mr. Edwin Chuang Ka Fung is the son of Mr. Alan Chuang Shaw Swee. He is also the brother of Mr. Albert Chuang Ka Pun, Mrs. Candy Kotewall Chuang Ka Wai and Mr. Geoffrey Chuang Ka Kam. He joined the Group in 2012.

Mr. Geoffrey Chuang Ka Kam (aged 36), an executive director, has 15 years of experience in financial and general management. He is also an executive director of Chuang's Consortium. He holds a Bachelor degree of Arts with major in Economics. Mr. Geoffrey Chuang Ka Kam is the son of Mr. Alan Chuang Shaw Swee. He is also the brother of Mr. Albert Chuang Ka Pun, Mrs. Candy Kotewall Chuang Ka Wai and Mr. Edwin Chuang Ka Fung. He joined the board in December 2017.

¹ formerly known as Chong Ka Fung

Non-Executive Director

Mr. Dominic Lai² (aged 77), was appointed as a non-executive director in December 2017. He is a practising solicitor in Hong Kong and is admitted as a solicitor in England and Wales, the Republic of Singapore and the States of New South Wales and Victoria, Australia. Mr. Lai is currently a non-executive director of Oriental Enterprise Holdings Limited (stock code: 18), which is listed on the Stock Exchange.

Independent Non-Executive Directors

Mr. Abraham Shek Lai Him³ G.B.S., J.P., (aged 79), was appointed as an independent non-executive director of the Company in April 2008. He has acted as the honorary chairman of the Company since 29 April 2019 following his retirement from his position as the chairman. Mr. Shek is the chairman of the audit committee, the nomination committee and the remuneration committee of the Company. He is the former member of the Legislative Council for the Hong Kong Special Administrative Region from 2000 to 2021. He is currently a member of the Court and the Council of The University of Hong Kong, a honorary member of the Court of The Hong Kong University of Science & Technology and a Court member of City University of Hong Kong and Hong Kong Metropolitan University. He holds a Bachelor degree of Arts and a Juris Doctor degree. He is an independent non-executive director of Chuang's Consortium, Paliburg Holdings Limited (stock code: 617), NWS Holdings Limited (stock code: 659), ITC Properties Group Limited (stock code: 199), China Resources Building Materials Technology Holdings Limited (stock code: 1313), Lai Fung Holdings Limited (stock code: 1125), Cosmopolitan International Holdings Limited (stock code: 120), Everbright Grand China Assets Limited (stock code: 3699), CSI Properties Limited (stock code: 497), Far East Consortium International Limited (stock code: 35), Shin Hwa World Limited (stock code: 582), Hao Tian International Construction Investment Group Limited (stock code: 1341) and Alliance International Education Leasing Holdings Limited (stock code: 1563), all are listed on the Stock Exchange. Mr. Shek is also an independent non-executive director of Eagle Asset Management (CP) Limited, the manager of Champion Real Estate Investment Trust (stock code: 2778), and Regal Portfolio Management Limited, the manager of Regal Real Estate Investment Trust (stock code: 1881), both trusts are listed on the Stock Exchange.

 $^{^{2}}$ also known as Dominic Lai Wing or Lai Hing Chiu

³ also known as Abraham Razack

Independent Non-Executive Directors (continued)

Mr. Andrew Fan Chun Wah J.P., (aged 45), was appointed as an independent non-executive director in January 2013. Mr. Fan is a member of the audit committee, the nomination committee and the remuneration committee of the Company. He is a practising certified public accountant in Hong Kong with over 18 years of experience. He holds a Bachelor degree of Business Administration (accounting and finance) from The University of Hong Kong and a Bachelor degree in Laws from the University of London. Mr. Fan is a fellow member of the Association of Chartered Certified Accountants in the United Kingdom and the Hong Kong Institute of Certified Public Accountants. He is also a member of the fourteenth National Committee of the Chinese People's Political Consultative Conference, a committee member of the tenth to twelfth Chinese People's Political Consultative Conference of the Zhejiang Province, the fourth and fifth Chinese People's Political Consultative Conference of Shenzhen and the tenth to twelfth vice chairman of Zhejiang Province United Youth Association.

Mr. Fan is currently an independent non-executive director of Nameson Holdings Limited (stock code: 1982), Sing Tao News Corporation Limited (stock code: 1105), China Aircraft Leasing Group Holdings Limited (stock code: 1848), China Overseas Grand Oceans Group Limited (stock code: 81) and China Unicom (Hong Kong) Limited (stock code: 762), all are listed on the Main Board of the Stock Exchange. Mr. Fan had been an independent non-executive director of Fulum Group Holdings Limited (stock code: 1443) from October 2014 to May 2021, Space Group Holdings Limited (stock code: 2448) from December 2017 to August 2022 and Culturecom Holdings Limited (stock code: 343) from April 2015 to May 2024, the shares of these companies are listed on the Main Board of the Stock Exchange.

Dr. Ng Kit Chong M.H., J.P., (aged 49), was appointed as an independent non-executive director in May 2019. Dr. Ng is a member of the audit committee, the nomination committee and the remuneration committee of the Company. He has over 25 years of experience in information technology. He holds a Ph.D. and a bachelor degree of Engineering in Manufacturing Engineering from The Hong Kong Polytechnic University and post-doctorate research degree from Tsing Hua University. Dr. Ng is the founder and chairman of Goldford Business Inc., which engages in technology, media and telecommunication, education and creative industries. He is currently a member of the Legislative Council for the Hong Kong Special Administrative Region, the Advisory Committee on Arts Development, the Council of the Hong Kong Baptist University and Employees Retraining Board. He is an adjunct professor of The Hong Kong Polytechnic University. He is a convener of Hong Kong Youth Synergy Foundation, a founding convener of Young Professionals Alliance and a committee member of Chinese People's Political Consultative Conference. Dr. Ng was awarded Ten Outstanding Young Digi Person in Hong Kong in 2000, the Innovative Entrepreneur of the Year for 2003 sponsored by Hong Kong Science and Technology Park, and the Top Ten Outstanding Cantonese Youth in Guangzhou in 2013. He is currently an independent director of China United Network Communications Limited (stock code: 600050), which is listed on the Shanghai Stock Exchange.

Senior Management

Mr. Huang Shi Zhao (aged 68), the general manager of the Group's operation in Guangdong, the PRC. He has over 50 years of experience in legal field, electrical engineering, property development, construction project, administration and management. He is a university graduate in PRC laws and is a National Constructor (Class II) in the PRC. He is the president of The Association of Foreign Investment Enterprises of Shatian, Dongguan and the supervisor of Guangdong Quangang Association for Economic & Cultural Advancement. He joined the Group in 1993.

Mr. Guo Caihong (aged 54), the general manager of the Group's development project in Anshan, the PRC. He has 32 years of experience in project planning, design and management. He joined the Group in 1992.

Mr. Zhuang Xue Nong (aged 50), the general manager of the Group's cemetery project in Guangdong, the PRC. He has over 29 years of experience in real estate and project management, construction, administration, marketing and finance. He holds a postgraduate certificate in Economic Management. He joined the Group in 2003.

Mr. Chan Hing Kwong (aged 48), the assistant general manager of property development and sales department, has over 25 years of experience in property sales, leasing, marketing and property management. He holds a bachelor degree in science and a master degree in housing management. He joined the Group in 2008.

Mr. Andrew Ho Kar Kin (aged 41), the financial controller, has over 19 years of experience in finance, accounting and auditing. He holds a bachelor degree in Accountancy. He is a fellow of the Hong Kong Institute of Certified Public Accountants and a fellow of the Institute of Chartered Accountants in England & Wales. He joined the Group in 2009.

Ms. Lee Wai Ching (aged 63), the company secretary, has over 40 years of experience in corporate services and office administration. She holds a Master degree in Business Administration and a Master degree in Laws. She is a fellow of both the Chartered Governance Institute in the United Kingdom and the Hong Kong Chartered Governance Institute. She joined the Group in 1998.





Corporate Governance Report

Introduction

The Company is committed to achieving a high standard of corporate governance that properly protects and promotes the interests of its shareholders.

The Company has adopted the code provisions set out in the Corporate Governance Code (the "CG Code") as set out in Appendix C1 of the Rules Governing the Listing of Securities (the "Listing Rules") on The Stock Exchange of Hong Kong Limited (the "Stock Exchange").

Report on corporate governance practices

(A) The Board

The board of Directors (the "Board") is responsible for overseeing the business and strategies of the Company and its subsidiaries (collectively as the "Group") with the objective of enhancing value for its shareholders.

A new Board diversity policy (the "Board Diversity Policy") and a nomination policy (the "Nomination Policy") have been approved by the Board with effect from 1 January 2019.

A summary of the Board Diversity Policy is extracted below:

The Company continuously seeks to enhance the effectiveness of its Board and to maintain high standards of corporate governance and recognizes and embraces the benefits of diversity in the boardroom. The Company recognizes and embraces the benefits of having a diverse Board to enhance the quality of its performance.

The Company endeavours to ensure that its Board has the appropriate balance of skills, experience and diversity of perspectives that are required to support the execution of its business strategy for sustainable and balanced development. In designing the Board's composition, Board diversity has been considered from a number of aspects, including but not limited to gender, age, cultural and educational background, professional experience and skills. All Board appointments will be based on meritocracy, and candidates will be considered against objective criteria, having due regard for the benefits of diversity on the Board.

Board selection of candidates will be based on a range of diversity perspectives, including but not limited to gender, age, cultural and educational background, professional experience and skills. The ultimate decision will be based on merit and contribution that the selected candidates will bring to the Board.

The Nomination Committee will report annually, in the Corporate Governance Report, on the Board's composition under diversified perspectives, and monitor the implementation of this Board Diversity Policy to ensure that recruitment and selection practices are appropriately structured so that a diverse range of candidates are considered.

The Nomination Committee will review this Board Diversity Policy, as appropriate, to ensure the effectiveness of this Board Diversity Policy. The Nomination Committee will discuss any revisions that may be required, and recommend any such revisions to the Board for consideration and approval.

(A) The Board (continued)

A summary of the selection criteria and nomination procedures as set out in the Nomination Policy and adopted by the Nomination Committee is extracted below:

Selection Criteria

The factors listed below would be used as reference by the Nomination Committee in assessing the suitability of a proposed candidate.

- Reputation for integrity
- Accomplishment and experience in the industry which the Group operates
- Commitment in respect of available time and relevant interest
- Diversity in all its aspects, including but not limited to gender, age (18 years or above), cultural and educational background, professional experience and skills

These factors are for reference only, and not meant to be exhaustive and decisive. The Nomination Committee has the discretion to nominate any person, as it considers appropriate.

Nomination Procedures

The secretary of the Nomination Committee shall call a meeting of the Nomination Committee after receiving nominations of candidates from the management of the Company for consideration by the Nomination Committee by way of meeting or by way of resolution in writing of all members of the Nomination Committee

- For filling a casual vacancy and/or as an addition to the Board, the Nomination Committee shall make recommendations for the Board's consideration and approval. For proposing candidates to stand for election at a general meeting, the Nomination Committee shall make nominations to the Board for its consideration and recommendation.
- Until the issue of the shareholder circular, the nominated persons shall not assume that they have been proposed by the Board to stand for election at the general meeting.
- In order to provide information of the candidates nominated by the Board to stand for election at a general meeting, a circular will be sent to shareholders. The names, brief biographies (including qualifications and relevant experience), independence, proposed remuneration and any other information, as required pursuant to the Listing Rules, applicable laws, rules and regulations, of the proposed candidates will be included in the circular to shareholders.

(A) The Board (continued)

Nomination Procedures (continued)

- A shareholder can serve a notice to the Company Secretary within the lodgement period of its intention to propose a resolution to elect a certain person as a director, without the Board's recommendation or the Nomination Committee's nomination, other than those candidates set out in the shareholder circular in accordance with bye-law no. 88 of the Company. The particulars of the candidates so proposed will be sent to all shareholders for information by a supplementary circular, if necessary.
- A candidate is allowed to withdraw his candidature at any time before the general meeting by serving a notice in writing to the Company Secretary.
- The Board shall have the final decision on all matters relating to its recommendation of candidates to stand for election at any general meeting.

The Nomination Committee will monitor and review the Nomination Policy, as appropriate, to ensure that the Nomination Policy remains relevant to the Company's needs and reflects both current regulatory requirements and good corporate governance practice.

(i) Board composition

The Board comprises 8 Directors as at the date of this report. The Board members are as follows:

| Name | Position |
|--|------------------------------------|
| Mr. Albert Chuang Ka Pun* ("Mr. Albert Chuang") | Chairman |
| Miss Ann Li Mee Sum ("Miss Ann Li") | Deputy Chairman |
| Mr. Edwin Chuang Ka Fung* ("Mr. Edwin Chuang") | Managing Director |
| Mr. Geoffrey Chuang Ka Kam* ("Mr. Geoffrey Chuang") | Executive Director |
| Mr. Dominic Lai | Non-Executive Director |
| Mr. Abraham Shek Lai Him ("Mr. Abraham Shek") | Independent Non-Executive Director |
| Mr. Andrew Fan Chun Wah ("Mr. Andrew Fan") | Independent Non-Executive Director |
| Dr. Ng Kit Chong ("Dr. Johnny Ng") | Independent Non-Executive Director |

^{*} Mr. Albert Chuang, Mr. Edwin Chuang and Mr. Geoffrey Chuang are siblings.

(A) The Board (continued)

(i) Board composition (continued)

The composition of the Board is well balanced with each Director having sound knowledge, experience and/or expertise relevant to the business of the Group. The Board has on a regular basis reviewed the composition of the Board and the skills and experience required for all the Executive, Non-Executive and Independent Non-Executive Directors of the Board, in the context of the business and strategies of the Company. Each of the Directors' respective biographical details are set out in the section headed "Biographical Details of Directors and Senior Management" of this annual report.

(ii) Appointment, re-election and removal of Directors

There are formal, considered and transparent procedures for the appointment and removal of Directors. All Directors newly appointed to fill a casual vacancy are subject to election at the first general meeting after their appointment. Every Director is subject to retirement by rotation and re-election in annual general meeting at least once every three years.

(iii) Nomination Committee

A Nomination Committee was established by the Company with clear terms of reference. The Nomination Committee currently comprises three Independent Non-Executive Directors, Mr. Abraham Shek, Mr. Andrew Fan and Dr. Johnny Ng. The committee met once during the year to review the structure, size and composition of the Board and to assess the independence of each Independent Non-Executive Director.

The attendance record of each committee member is as follows:

| | No. of meeting |
|-------------------|----------------|
| Name | attended/held |
| Mr. Abraham Shek* | 1/1 |
| Mr. Andrew Fan | 1/1 |
| Dr. Johnny Ng | 1/1 |

^{*} Chairman of the Nomination Committee

(A) The Board (continued)

(iv) Board meetings

The Board held four regular board meetings during the year. Arrangements were in place to ensure that sufficient notice and adequate information were given to each Director prior to the regular meetings. The Chairman, together with the Deputy Chairman and the Managing Director, established the agendas for the meetings. Other Directors were invited to include items in the agendas. Minutes of the meetings were kept in sufficient details to reflect the decisions made in the meetings.

The attendance record of each of the current Directors in Board meetings is as follows:

| Name | Position | No. of meetings attended/held |
|---------------------|------------------------------------|----------------------------------|
| Mr. Albert Chuang | Chairman | 4/4 |
| Miss Ann Li | Deputy Chairman | 4/4 |
| Mr. Edwin Chuang | Managing Director | 4/4 |
| Mr. Geoffrey Chuang | Executive Director | 4/4 |
| Mr. Dominic Lai | Non-Executive Director | 3/4 |
| Mr. Abraham Shek | Independent Non-Executive Director | 4/4 |
| Mr. Andrew Fan | Independent Non-Executive Director | 4/4 |
| Dr. Johnny Ng | Independent Non-Executive Director | 4/4 |

(v) Chairman and Chief Executive Officer

The roles of Chairman and Chief Executive Officer are separated. Currently, Mr. Albert Chuang is the Chairman and Mr. Edwin Chuang, the Managing Director, is the Chief Executive Officer.

(vi) Responsibilities of Directors

Each Director of the Company is required to keep abreast of his/her responsibilities as a Director of the Company and each Director is provided in a timely manner with appropriate information of the Group to enable him/her to make an informed decision and to discharge his/her duties and responsibilities as a Director of the Company. On appointment, new Directors will be given a comprehensive induction to the Group's business.

(vii) Directors' dealings in securities

The Company has adopted the Model Code for Securities Transactions by Directors of Listed Issuers (the "Model Code") contained in Appendix C3 of the Listing Rules. Having made specific enquiries of all Directors of the Company, the Company received confirmations from all Directors that they have complied with the required standard as set out in the Model Code.

(viii) Independence of Independent Non-Executive Directors

The Company has received, from each of the Independent Non-Executive Directors, an annual confirmation of his independence pursuant to Rule 3.13 of the Listing Rules. The Company considers all of the Independent Non-Executive Directors are independent.

(A) The Board (continued)

(ix) Directors' training

According to the code provision C.1.4 of the CG Code, all Directors should participate in a programme of continuous professional development to develop and refresh their knowledge and skills to ensure that their contribution to the Board remains informed and relevant. The Company should be responsible for arranging and funding training, placing an appropriate emphasis on the roles, functions and duties of the Directors of the Company.

During the year, the Company had arranged seminar and provided reading materials to the Directors that are relevant to their duties and responsibilities. A summary of the training record of each of the current Directors received by the Company is as follows:

| | | | Attending in-house seminar(s) or seminar(s) organized by | |
|---------------------|--|---|---|--|
| Name | Reading regulatory updates relating to the director's duties and responsibilities or information relevant to the Group or its business | Reading newspapers, journals and updates relating to the economy, environment and social issues or the director's duties and responsibilities | external professional institution(s) or attending conference(s) relevant to the director's duties and responsibilities or reading materials of such seminar(s) or conference(s) | |
| Mr. Albert Chuang | √ | / | | |
| Miss Ann Li | ✓ | ✓ | ✓ | |
| Mr. Edwin Chuang | ✓ | ✓ | ✓ | |
| Mr. Geoffrey Chuang | ✓ | ✓ | ✓ | |
| Mr. Dominic Lai | ✓ | ✓ | ✓ | |
| Mr. Abraham Shek | ✓ | ✓ | ✓ | |
| Mr. Andrew Fan | ✓ | ✓ | ✓ | |
| Dr. Johnny Ng | ✓ | ✓ | ✓ | |

(B) Remuneration of Directors and senior management

(i) Remuneration policy of Executive Directors and senior management

The Group's remuneration policy seeks to provide a fair market remuneration so as to attract, retain and motivate high quality staff. The Group will set levels of remuneration to ensure comparability and competitiveness with companies competing within a similar talent pool.

(ii) Fees paid to Non-Executive Directors

The former Chairman was appointed as the Honorary Chairman and, being an Independent Non-Executive Director, entitles to an annual fee of HK\$430,000. Each of the other Non-Executive Directors of the Company entitles to an annual fee of HK\$200,000. In determining such fee, the Board has taken into account the current market conditions. The Board is authorized to fix the remuneration of the Directors by the shareholders in annual general meetings.

(iii) Remuneration Committee

A Remuneration Committee was established by the Company with clear terms of reference and is responsible for making recommendations to the Board on the Company's policy and structure for all Directors' and senior management's remuneration and on the Company's establishment of a formal and transparent procedure for developing remuneration policy.

The Remuneration Committee comprises three Independent Non-Executive Directors, Mr. Abraham Shek, Mr. Andrew Fan and Dr. Johnny Ng who was appointed as a member of the committee on 26 March 2024 to replace Dr. Eddy Li Sau Hung ("Dr. Eddy Li") who passed away on 25 March 2024. The committee met once during the year to review the remuneration policy of the Group and the management's remuneration proposals with reference to the Board's corporate goals and objectives. The committee performs an advisory role to the Board with the Board retaining the final authority to approve the remuneration packages of Directors and senior management and the model (c)(ii) as stipulated in code provision E.1.2 of the CG Code was adopted. The committee performs the reviewing and/or approving matters, if any, relating to share option scheme as stipulated in code provision E.1.2 (i) of the CG Code.

The attendance record of each committee member is as follows:

| Name | No. of meeting attended/held |
|--------------------------------|------------------------------|
| Mr. Abraham Shek* | 1/1 |
| Mr. Andrew Fan | 1/1 |
| Dr. Eddy Li | 1/1 |
| (passed away on 25 March 2024) | |

^{*} Chairman of the Remuneration Committee

(C) Accountability and audit

(i) Financial reporting

The Board acknowledges that it is its responsibility to prepare the consolidated financial statements and to present a balanced, clear and comprehensive assessment of the performance, position and prospects of the Group in the interim and annual reports of the Group.

The reporting responsibility of the Company's auditor on the consolidated financial statements of the Group is set out in the "Independent Auditor's Report" on pages 90 to 97 of this annual report.

(ii) Risk management and internal control

(a) Responsibilities of the Board and management

The Board acknowledges that it is responsible for maintaining an appropriate and effective risk management and internal control systems in the Group and reviewing the systems effectiveness to safeguard the Group's assets and shareholders' interests. These risk management and internal control systems can only reasonably, but do not absolutely ensure the non-occurrence of material misstatement, significant loss, error or fraud and they are designed to manage, rather than eliminate the risk of failure in the Group's operational systems to achieve its business objectives.

Management of the Company is responsible for designing, implementing and monitoring the risk management and internal control systems; and providing confirmation to the Audit Committee on the systems effectiveness through the completion of controls self-assessment on key business processes in the Group.

(b) Risk Management

To provide sound and effective risk management, the Board has established an enterprise risk management framework which includes the following key features:

o Risk Governance Structure

The Group's risk governance structure comprises of day-to-day operational management and control, risk and compliance oversight, and independent assurance. The Group has developed a risk management policy which outlines the principles and procedures for the Group to manage its risks and also clearly defines roles and responsibilities of each of the multiple layers of the structure, including the Board, the Audit Committee, department heads, staff at operational levels and the internal audit, in order to achieve the Group's strategic and operational goals and objectives.

(C) Accountability and audit (continued)

(ii) Risk management and internal control (continued)

- (b) Risk Management (continued)
 - o Risk Management Process

A robust risk management process is developed to identify, evaluate and manage significant risks. The risk management process includes the following elements:

- Risk identification Identify the risks faced by the Group.
- Risk assessment and prioritization Analyze the identified risks based on two dimensions: potential impact and likelihood of occurrence; prioritize key risks and confirm top risks.
- Risk treatment Select an appropriate risk treatment and develop the relevant risk management strategies for identified key risks.
- Control activities Controls must be designed, evaluated and implemented on the identified risks.
- Risk monitoring Perform ongoing and periodic monitoring of risks to ensure the risk management strategies are operating effectively.
- Risk reporting Consolidate the results from the risk assessment; establish detailed action plan; and report to management and the Audit Committee in a timely manner.

The Group maintains a risk register, which includes information of key enterprise-level risks, their potential consequences, likelihood, impact and overall risk rating. Risk owners will execute risk mitigation actions and respond to their assigned risks in the risk register based on the Board's risk tolerance. On an annual basis, the risks in the risk register are reevaluated, with consideration of potential new or emerging risks. Also, depending on changes in circumstances and the external environment, risk tolerances and risk responses are adjusted accordingly.

(C) Accountability and audit (continued)

(ii) Risk management and internal control (continued)

c) Internal Control

The Group has implemented an internal control system in accordance with an integrated internal control framework established by the COSO (Committee of Sponsoring Organizations of the Treadway Commission), which comprises five main features and principal components of internal control: the control environment, risk assessment, control activities, information and communication, and monitoring activities.

The Group has an Internal Audit Department which used a risk-based approach to derive an internal audit plan and it is approved by the Audit Committee on an annual basis to assess the adequacy, effectiveness, efficiency and reliability of internal control procedures over financial, operational and compliance activities of the Group. The results of the independent reviews together with the recommended remedial actions, in the form of internal audit reports, are submitted to the Audit Committee and management on a regular basis. Follow-up reviews are performed to ensure that all identified issues have been resolved satisfactorily.

The Head of the Internal Audit Department reports directly to the Audit Committee. During the year, the Internal Audit Department conducted reviews and reported the status of implementation of follow-up actions on control deficiencies. Relevant recommendations reported by the Internal Audit Department will be implemented by management to enhance the Group's internal control policies, procedures and practices, and to resolve material internal control deficiencies in a timely manner.

The Group has also developed an Inside Information Disclosure Policy and internal controls for the handling and dissemination of inside information to ensure consistent and timely disclosure, and fulfilment of the Group's disclosure obligations. The Group has also established and implemented procedures to guide its staff on how to report, escalate and handle inside information, and strictly prohibit them from any unauthorized use of inside information.

The Board also established a whistleblowing policy and system for employees and those who deal with the Company and a code of conduct that promotes and supports anti-corruption laws and regulations.

(C) Accountability and audit (continued)

(ii) Risk management and internal control (continued)

(d) Review of Systems Effectiveness

Through the Audit Committee, the Board had conducted an annual review of the effectiveness and adequacy of the risk management and internal control systems by reviewing the work performed by the Internal Audit Department and the controls self-assessment on key business processes performed by management for the year ended 31 March 2024. The review covered all material controls, including financial, operational and compliance controls, and risk management functions. The scope and quality of ongoing monitoring of risks and the internal control systems have been assessed. The changes in the nature and extent of significant risks faced by the Group and response plans have been evaluated. The Board considered that the risk management and internal control systems are functioning effectively and adequately.

During the review, the Board also assessed and was satisfied with the adequacy of the resources, staff qualification and experience, training programmes and budget of the Group's accounting, financial reporting and internal audit functions. Qualified personnel throughout the Group maintains and monitors these internal control procedures on an ongoing basis.

The Board is satisfied that the Group has fully complied with the code provisions D.2 on risk management and internal control set out in the CG Code as set forth in the Appendix C1 of the Listing Rules for the year ended 31 March 2024.

(C) Accountability and audit (continued)

(iii) Audit Committee

An Audit Committee was established by the Company with clear terms of reference to review and supervise the financial reporting process, and the risk management and internal control of the Group. The Audit Committee comprises three Independent Non-Executive Directors, Mr. Abraham Shek, Mr. Andrew Fan and Dr. Johnny Ng who was appointed as a member of the committee on 26 March 2024 to replace Dr. Eddy Li who passed away on 25 March 2024. The committee held four meetings during the year to discuss the relationship with the external auditor, to review the consolidated interim financial information for the six months ended 30 September 2023 and the consolidated annual financial statements for the year ended 31 March 2024 of the Group, and to evaluate the risk management and internal control systems of the Group.

The attendance record of each committee member is as follows:

| Name | No. of meetings attended/held |
|--------------------------------|-------------------------------|
| Mr. Abraham Shek* | 4/4 |
| Mr. Andrew Fan | 4/4 |
| Dr. Eddy Li | 4/4 |
| (passed away on 25 March 2024) | |

^{*} Chairman of the Audit Committee

(iv) Auditor's remuneration

During the year, the remuneration paid or payable to the principal auditor, PricewaterhouseCoopers, is set out as follows:

| Services rendered | HK\$'000 |
|----------------------------------|----------|
| Audit and audit related services | 2,226 |

(D) Delegation by the Board

(i) Board Committees

The Company has established four committees, namely Audit Committee, Nomination Committee, Remuneration Committee and Corporate Governance Committee (the "CG Committee"). These committees were formed with specific clear written terms of reference which deal clearly with the committees' authorities and duties.

(D) Delegation by the Board (continued)

(ii) Management function

The Board has determined which matters are to be retained by the full Board sanction and which matters are to be delegated to the executive management. The executive management has been given clear terms of reference, in particular, circumstances where the executive management should report to and obtain prior approval from the Board. All delegations to executive management are reviewed periodically to ensure that they remain appropriate.

(E) Corporate Governance

The Board delegated the corporate governance functions to the CG Committee which was established with clear terms of reference and is responsible for developing and reviewing the Company's policies and practices on corporate governance. The CG Committee is also delegated the responsibility to review any potential inside information of the Group and to make recommendations to the Board for any disclosure requirement or actions required.

The CG Committee comprises three Executive Directors, Mr. Albert Chuang, Miss Ann Li and Mr. Edwin Chuang. The committee met twice during the year to review the corporate governance matters of the Company to ensure that the Company has complied with the principles and applicable code provisions of the CG Code.

The attendance record of each committee member is as follows:

| Name | No. of meetings attended/held |
|--------------------|----------------------------------|
| Mr. Albert Chuang* | 2/2 |
| Miss Ann Li | 2/2 |
| Mr. Edwin Chuang | 2/2 |

^{*} Chairman of the CG Committee

(F) Communication with shareholders

The Company has established a shareholders communication policy with the objectives of enabling its shareholders to exercise their rights in an informed manner and to allow the shareholders and the investment communities to engage actively with the Company. The Board has the responsibility to review the policy regularly to ensure its effectiveness. A summary of the policy is set out below:

(i) General meetings

The Board regards annual general meeting as the principal opportunity to meet the shareholders of the Company. All Directors attended the 2023 annual general meeting of the Company (the "2023 AGM") either in person or through the telecommunication facilities to answer questions raised by the shareholders.

The attendance records of each of the current Directors in 2023 AGM are as follows:

| | | Attendance | |
|---------------------|------------------------------------|-------------------------------------|--|
| Name | Position | 2023 AGM on 15 September 2023 | |
| Mr. Albert Chuang | Chairman | Yes | |
| Miss Ann Li | Deputy Chairman | Yes | |
| Mr. Edwin Chuang | Managing Director | Yes | |
| Mr. Geoffrey Chuang | Executive Director | Yes | |
| Mr. Dominic Lai | Non-Executive Director | Yes | |
| Mr. Abraham Shek | Independent Non-Executive Director | Yes | |
| Mr. Andrew Fan | Independent Non-Executive Director | Yes | |
| Dr. Johnny Ng | Independent Non-Executive Director | Yes | |

(ii) Significant issues

The Company has ensured that any significant issue to be dealt with in general meetings had been proposed as a separate resolution.

(F) Communication with shareholders (continued)

(iii) Voting by poll

Pursuant to Rule 13.39(4) of the Listing Rules, votes of shareholders in all general meetings of the Company have been taken by poll and results of the poll have been announced in accordance with the procedures prescribed under Rule 13.39(5) of the Listing Rules.

(iv) Corporate documents available in websites of the Company and the Stock Exchange

The Company has placed on the websites of the Company and the Stock Exchange the announcements, circulars, annual/interim reports, notices of general meetings and other information of the Company as required by the Listing Rules.

(v) Shareholders' enquiries

Shareholders of the Company may direct their questions about their shareholdings to the Company's share registrar and all other questions to the Board.

(G) Shareholders' rights

(i) Convening a special general meeting

Pursuant to bye-law no. 57 of the Company, shareholders holding at the date of deposit of the requisition not less than one-tenth of the paid up capital of the Company carrying the right of voting at general meetings of the Company shall at all times have the right, by written requisition to the Board or the secretary of the Company, to require a special general meeting ("SGM") to be called by the Board for the transaction of any business specified in such requisition and add resolutions to a meeting agenda; and such meeting to be convened pursuant to the requisition by the shareholders shall be held in the form of a physical meeting only and within two (2) months after the deposit of such requisition. If within twenty-one (21) days of such deposit the Board fails to proceed to convene such meeting, the requisitionists, or any of them representing more than one half of the total voting rights of all of them, may themselves convene a physical meeting, but any meeting so convened shall not be held after the expiration of three months from the said date. The written requisition must state the purposes of the general meeting and is signed by the shareholder(s) concerned and may consist of several documents in like form, each signed by one or more of those shareholders.

If the requisition is in order, the secretary of the Company will ask the Board to convene a SGM by serving sufficient notice in accordance with the statutory requirements to all the shareholders. On the contrary, if the requisition is invalid, the shareholders concerned will be advised of this outcome and accordingly, a SGM will not be convened as requested.

(G) Shareholders' rights (continued)

(ii) Enquiries to the Board

Shareholders of the Company will have the opportunity to ask questions to the Board in general meetings. Shareholders of the Company may also make enquires to the Board at their discretion. Such enquiries shall be made in writing directed to "The Board of Directors, Chuang's China Investments Limited" by one of the following means:

• By mail to : 25th Floor, Alexandra House, 18 Chater Road,

Central, Hong Kong

• By email to : china-board@chuangs.com.hk

• By facsimile to : (852) 2810 6213

The Board will respond promptly to proper enquiries raised by the shareholders.

(iii) Putting forward proposals at shareholders' meetings

- (a) Shareholders may put forward proposals relating to the election of Directors in general meetings as follows:
 - Pursuant to bye-law no. 88 of the Company, a shareholder (not being the person to be proposed) duly qualified to attend and vote at the meeting of the Company may propose a person for election as a Director at any general meeting of the Company by giving the secretary of the Company a notice in writing:
 - of his/their intention to propose such person for election; and
 - signed by the person to be proposed of his willingness to be elected.

(G) Shareholders' rights (continued)

(iii) Putting forward proposals at shareholders' meetings (continued)

- (a) (continued)
 - Any notice given for such proposal must include such person's information as may from time to time be required to be disclosed under Rule 13.51(2) of the Listing Rules in the event that such person is elected as a Director or any other applicable laws, rules and regulations which the Company may be subject to. Currently, the following information are required:
 - Full name and age;
 - Positions held with the Company and other members of the Group (if any);
 - Experience including (i) other directorships held in the last three years in public companies, the securities of which are listed on any securities market in Hong Kong or overseas, and (ii) other major appointments and professional qualifications;
 - Length or proposed length of service with the Company;
 - Relationships with any Directors, senior management or substantial or controlling shareholders of the Company;
 - His interests in shares of the Company within the meaning of Part XV of the Securities and Futures Ordinance (Cap. 571) of the Laws of Hong Kong;
 - Amount of the Director's, supervisor's or chief executive's emoluments and the basis
 of determining the Director's, supervisor's or chief executive's emoluments and how
 much of these emoluments are covered by a service contract; and
 - A declaration by the nominated person stating that he is not and has not been subject to any of the events provided for under Rule 13.51(2)(h) to (w) of the Listing Rules, or if any one or more of these provisions are applicable to him, full details thereof.

- (G) Shareholders' rights (continued)
 - (iii) Putting forward proposals at shareholders' meetings (continued)
 - (a) (continued)
 - Any notice given for this purpose shall be directed to "The secretary, Chuang's China Investments Limited" by one of the following means:

• By mail to : 25th Floor, Alexandra House, 18 Chater Road,

Central, Hong Kong

• By email to : chuangs@chuangs.com.hk

• By facsimile to : (852) 2810 6213

- Any such shareholder(s) shall be one(s) that is/are entitled to attend and vote at the meeting for which such notice is given.
- The minimum length of the period, during which such notice(s) are given, shall be at least seven (7) days and that the period for lodgement of such notice(s) shall commence no earlier than the day after the despatch of the notice of the general meeting appointed for such election and end no later than seven (7) days prior to the date of such general meeting. If the notice is received less than fifteen (15) business days prior to that general meeting, the Company will need to consider adjournment of the general meeting in order to (i) assess the suitability of the proposed candidate; and (ii) publish an announcement or circulate a supplementary circular in relation to the proposal to the shareholders at least fourteen (14) clear days prior to the general meeting.
- (b) Except for proposals relating to the election of Directors which should follow the procedures mentioned in (a) above, shareholders may put forward proposals at general meetings by following the requirements and procedures as set out in sections 79 and 80 of the Companies Act 1981 of Bermuda (the "Act"). Specifically, such shareholders should:
 - Collectively hold not less than one-twentieth of the total voting rights of all shareholders of the Company having at the date of the requisition the right to vote at the meeting to which the requisition relates, or constitute not less than 100 shareholders.
 - Submit a written request stating the resolution intended to be moved at the AGM, or a statement of not more than 1,000 words with respect to the matter referred to in any proposed resolution or business to be dealt with at that general meeting.

- (G) Shareholders' rights (continued)
 - (iii) Putting forward proposals at shareholders' meetings (continued)
 - (b) (continued)
 - The written request/statement must be signed by such shareholders, or two more copies which between them contain the signatures of all such shareholders, and deposited at the registered office of the Company at Clarendon House, 2 Church Street, Hamilton, HM 11, Bermuda and its principal office in Hong Kong at 25th Floor, Alexandra House, 18 Chater Road, Central, Hong Kong, for the attention of the secretary of the Company:
 - In the case of a requisition requiring notice of a resolution, not less than six weeks before the meeting; and
 - In the case of any other requisition, not less than one week before the meeting, provided that if, after a copy of the requisition requiring notice of a resolution has been deposited at the registered office of the Company, an AGM is called for a date six weeks or less after the copy has been deposited, the copy though not deposited within the time required by section 80 of the Act shall be deemed to have been properly deposited for the purposes thereof.
 - old If the written request is in order, the secretary will ask the Board (i) to include the resolution in the agenda for the AGM; or (ii) to circulate the statement for the general meeting, provided that the shareholder(s) concerned have deposited a sum of money reasonably determined by the Board sufficient to meet the Company's expenses in serving the notice of the resolution and/or circulating the statement submitted by the shareholder(s) concerned in accordance with the statutory requirements to all the registered shareholders. On the contrary, if the requisition is invalid or the shareholder(s) concerned have failed to deposit sufficient money to meet the Company's expenses for the said purposes, the shareholder(s) concerned will be advised of this outcome and accordingly, the proposed resolution will not be included in the agenda for the AGM; or the statement will not be circulated for the general meeting.
 - Any questions relating to putting forward proposals at shareholders' meetings should be directed in writing to "The Board of Directors, Chuang's China Investments Limited" by one of the following means:

• By mail to : 25th Floor, Alexandra House, 18 Chater Road,

Central, Hong Kong

By email to : china-board@chuangs.com.hk

• By facsimile to : (852) 2810 6213

(H) Amendments to constitutional documents of the Company

No amendment had been made to the constitutional documents of the Company during the year ended 31 March 2024.

Conclusion

Except as mentioned above, the Company has complied with the code provisions of the CG Code for the year ended 31 March 2024.

On behalf of the Board of

Chuang's China Investments Limited

Edwin Chuang Ka Fung

Managing Director

Hong Kong, 26 June 2024





Environmental, Social and Governance Report

About This Report

This Environmental, Social and Governance ("ESG") report covers the Company and its subsidiaries (collectively as the "Group") which are principally engaged in property development, investment and trading, hotel operation and management, development and operation of cemetery, sales of goods and merchandises, and securities investment and trading.

The Group is committed to the long-term sustainability of its businesses, which is one of the key focuses of the Group's development and growth strategy, and is committed to developing initiatives that will merit value and positive impact for the betterment of its stakeholders and the communities within which it operates and serves. This report places emphasis on the ESG achievements and challenges as well as initiatives undertaken for the financial year ended 31 March 2024 in respect of the Group's key business operations, namely property development and investment businesses in Hong Kong, the People's Republic of China (the "PRC") and Malaysia, as well as cemetery business of the Group in the PRC. The reporting scope remains the same as in the previous reporting year.

The ESG report is prepared in accordance with the ESG Reporting Guide under Appendix C2 of the Main Board Listing Rules (the "Listing Rules") issued by The Stock Exchange of Hong Kong Limited (the "Stock Exchange").

The preparation of this ESG report adopts the following four reporting principles stated in the ESG Reporting Guide:

| Materiality | Senior management conducted materiality review of ESG topics to identify ESG issues | | |
|-------------|---|--|--|
| | material to our husiness operations and stakeholders | | |

| Quantitative | Quantitative metrics are collected and regularly monitored to review the progress and |
|--------------|---|
| | evaluate the effectiveness of our ESG initiatives. |

| Balance | ESG accomplishments are highlighted while areas for improvement are also drawn attention |
|---------|--|
| | to, providing an unbiased picture of our ESG performance. |

Consistency Consistent methodologies are adopted to provide meaningful comparison of our ESG

Approach to Sustainability

Beyond delivering quality products and service excellence, we strive to create long-term value for our key stakeholders by keeping close communication with them and operating in a sustainable and responsible manner. While sustainability is believed to be one of the keys for the Group's development and growth strategy, we are committed to developing initiatives that will merit value and positive impact through our operations to our stakeholders. Through the implementation of ESG management systems and initiatives, we incorporate sustainability considerations in the way we grow and develop. The Group recognizes the importance of establishing a robust governance structure to facilitate effective management across our business operations, further ensuring compliance with applicable laws and regulations. To this end, the Group adopts a top-down approach to involve all levels of personnel in the Group in driving our sustainability visions into action.

Board Statement

The board of Directors (the "Board") is responsible for overseeing the business and strategies of the Group, in which ESG-related risks are also assessed. The Board also reviews the material ESG topics (including ESG risks) annually to ensure important issues are dealt with according to their priorities. Moreover, the Group's ESG targets are reviewed and approved by the Board. Day-to-day operations are managed by corresponding operation sites and departments according to the policies and management approaches set out by the Group. Senior management reviews and monitors the on-going ESG performance of the Group, reviews the progress made against the Group's ESG targets set during the reporting year and reports to the Board to ensure effective ESG risk management and internal control system are in place.

Approach to Sustainability (continued)

Stakeholder Engagement

As we strive to create long-term value for our stakeholders, on-going communications with stakeholders is essential to understand their expectations and feedback, while identifying opportunities for continuous improvement. To maintain effective communication with our stakeholders and incorporate their feedback into our decision-making process, we conduct regular engagement exercises with different stakeholder groups through appropriate communication channels.

| Stakeholder Group | Engagement Approaches |
|----------------------------|--|
| Employees | EmailInternal memoMeetingSurvey |
| Shareholders and investors | Regular announcementsAnnual general meeting |
| Customers | Service hotlinesEmailMeeting |
| Suppliers/Contractors | EmailCommunication at siteMeetingSurvey |
| Industry associations | EmailMeeting |
| Media | Press releaseAnnual general meetingEmail |

Approach to Sustainability (continued)

Material Topics on Environmental, Social and Governance

To effectively manage ESG topics and determine appropriate management approach, we analyzed ESG topics that matter most to our stakeholders and our business operations through our on-going stakeholder engagement process. A materiality assessment was conducted in previous years in the form of a survey to identify material ESG topics, where both internal and external stakeholders were invited to participate. The material ESG topics were then reviewed and approved by senior management and the Board during the reporting year to ensure the relevancy and materiality to the Group. The list of material topics has been reviewed according to the assessment result and is summarized as follows. Moreover, the Group has been taking steps to enhance the process of collecting resource consumption data so that a more comprehensive picture of the Group's ESG performance can be provided.

| Material ESG Topics | Our Responses |
|---|--|
| Environmental Climate change, energy consumption and carbon emissions | Buildings account for a significant amount of cities' electricity consumption. Through optimizing resource efficiency, acting on climate change and leveraging on innovative solutions, the Group seeks to contribute to building sustainable cities and communities. |
| Green buildings and green finance | The Group supports green building development and green loan financing as part of our strategy. Pledging to enhance our green building and green loan commitment, the Group has achieved or targets to achieve green building certification on our projects and to obtain green loan and make green deposit. For further details, please refer to the sections headed "Green Building Initiatives" and "Green Finance" below. |
| Social Employee welfare and benefits | Adopting fair and lawful labour practices are key to attracting and retaining top talents and safeguarding the rights and interests of our employees. |
| Occupational health and safety | Occupational health and safety of workers is significant to the Group's operations, in particular to property development projects. By prioritizing occupational health and safety, the Group is actively mitigating these risks and creating a safer working environment for employees and contractors. This not only helps in preventing accidents and injuries but also promotes a culture of care and responsibility within the Group. |
| Corporate governance | Our robust corporate governance strategies and policies are the foundations of our sustainable development in safeguarding against the risk of corruption in our property development and investment businesses. We consider compliance with anti-corruption laws to manage such risks to be an important part of our operation. |

Environmental

The Group is mindful of minimizing our impact on the environment and use of natural resources. We have established environmental protection policies that include both emissions reduction and energy saving policies in order to achieve such an objective. The Group also has procedures in place to ensure we have an up-to-date understanding of the environmental protection regulations set out by respective environmental protection bureaus of countries in which we operate.

The Group strictly adheres to all relevant environmental laws and regulations in Hong Kong, the PRC and Malaysia, including Waste Disposal Ordinance (Cap. 354), Air Pollution Control Ordinance (Cap. 311), Water Pollution Control Ordinance (Cap. 358), Noise Control Ordinance (Cap. 400) of the Laws of Hong Kong, the Environmental Protection Law of the PRC and Solid Waste and Public Cleansing Management Act 2007 (Act 672) of Malaysia, which cover regulations on controlling pollution to air, water and land during property development and construction stages. During the reporting year, the Group was not aware of any material non-compliance with the environmental laws and regulations.

Green Strategies

Green Building Initiatives

To achieve decarbonization, the Group has implemented green building initiatives through constructing certified green buildings and optimizing energy performance of existing buildings. Our development properties have achieved notable success in green certifications. For instance, The Esplanade at Tuen Mun, Hong Kong and ARUNA at Ap Lei Chau, Hong Kong have attained a "Final Silver" rating and a "Provisional Silver" rating under BEAM Plus respectively.

Green Finance

The Group is committed to integrating sustainability considerations into our financing mechanisms. During the reporting year, we participated in the Corporate Green Deposits Scheme launched by the Bank of Communications (Hong Kong) Limited. The deposits will be used to finance environmental projects, including renewable energy, green buildings as well as water and waste management. The Group targets to engage more green finance for our projects and properties in the future to enhance the green and sustainability initiatives.

Emissions

Air and Greenhouse Gas ("GHG") Emissions

The Group is committed in promoting a green environment and reducing GHG emissions. The Group has implemented strict policies and procedures to fulfil the commitments which include:

- Developing and promoting the culture of an environmentally responsible company;
- Ensuring that environmental protection objectives and targets are achieved by allocating adequate and appropriate resources; and
- Educating, training and encouraging employees to participate in environmental protection initiatives to cultivate a spirit of corporate social responsibility.

During project planning, design and construction stages of the Group's property development projects, the Group consistently incorporates industry best practices to construct green buildings wherever feasible. The Group applies different sustainability considerations, such as taking into account energy consumption and GHG emissions to different projects according to their locations and customers' requirements. For example, the following measures have been included in our projects:

- Seasonal wind direction is considered and applied in residential architecture design to improve natural ventilation;
- Tinted and/or insulating glass curtain walls are double glazed and made with low emissive glass to increase visibility and control natural lighting which could save energy and/or reduce solar heat radiation;
- The oxide film of the surface area is used to minimize the reflectivity of the glass; and
- Natural, energy efficient and automatic control light systems are installed in its buildings to reduce the energy needed for lighting and to reduce overall running cost.

Emissions (continued)

Air and GHG Emissions (continued)

Moreover, during the planning and design stages, the Group would ensure that our buildings can be seamlessly integrated into the neighbourhood and environment. The Group embeds our commitment to being environmentally responsible into its day-to-day business activities. For example, as part of the procurement process, the Group prioritizes the selection of greener or environmentally-friendly materials and products to minimize carbon footprint. Some of the factors considered include:

- Use of materials and products with high reusability and proportion of recycled content;
- Business conduct which fosters the sustainable use of the earth's resources by minimizing waste and mitigating any adverse environmental impacts; and
- Use of "greener" alternatives and adoption of, or investment in, energy efficient practices and technologies.

The Group also encourages employees to participate in environmental protection initiatives. For example, the Group reduces energy use and GHG emissions by adopting energy efficient technologies and by switching off office lights, computers and photocopiers whenever they are not required after work. Building external lights, stair lights, floor corridor lights, certain lifts are also switched off and car parks are closed during off-peak hours. To enhance our environmental performance, we target to replace existing lighting with energy-efficient lighting for our commercial and office buildings in order to reduce electricity consumption and GHG emission. We will continuously keep track of our target progress. On the other hand, we will consider and explore quantitative targets setting in the future.

Waste Management

For hazardous waste, we understand the importance of minimizing waste and mitigating any adverse environmental impacts; and recognize the benefits of doing so. Hence, we consider environmental responsibility throughout the procurement process and have assigned vendors to collect and recycle the empty toners and electronic wastes. While paper and other office materials are our major non-hazardous waste sources, waste papers are collected daily by the management office of the building where the principal office of the Group in Hong Kong is located. We have implemented waste-reduction measures ranging from using double-sided printing, issuing memos in electronic form across offices; collecting and recycling used ink cartridges.

Use of Resources

The Group strives to drive sustainable business growth through effective and efficient utilization of the resources, including energy, water and other raw materials. This objective is made aware of across our management and staffs, and a number of "green office practices" have been implemented.

Eco-friendly measures are being introduced to a substantial portfolio of properties that the Group managed. Such measures include but not limited to the reduction in the use of paper. Examples on how we reduce the use of paper include closely monitoring total amount of paper printed by every employee, enforcing the use of recycled paper and use of electronic memo across offices. In addition, Wisma Chuang has installed a smart gadget on the wash basins of all restrooms in the property and adopted ticketless parking solution to reduce excessive use of water and paper respectively.

To further reduce the negative environmental impacts associated with our businesses, our cemetery operation is taking steps to reduce waste generation. We actively encourage visitors to minimize waste disposal such as those respective offerings while honouring and commemorating the ancestors.

Climate Change

Climate change is being recognized globally as an emerging risk potentially impacting all businesses and communities. As a responsible corporate organization, we are conscious of the environmental impact of our operations and seek to identify and mitigate the significant climate-related issues relevant to our business. In previous years, the Group engaged a third-party consultant to identify the material climate-related risks, including physical and transition risks, for our major properties in Hong Kong, the PRC and Malaysia.

Physical Risks

Among the relevant acute and chronic climate hazards, extreme wind events, such as typhoon, have been identified as the most material physical risk to our operations considering both likelihood and impact, especially to our properties in Hong Kong and Xiamen, the PRC. Extreme wind events could potentially impact the safety of our employees and tenants while they commute to work and cause damages to our properties, resulting in operation disruption and financial loss. To minimize such risk, the Group has put in place countermeasures, including flexible working arrangements and precautions in the event of severe or extreme weather conditions, as well as taking out insurance policies against property loss and damage.

Climate Change (continued)

Transition Risks

In line with the targets committed by the governments of Hong Kong and Malaysia to achieve carbon neutrality by 2050, and in 2060 for the PRC, the Group anticipates regulatory, technological and market changes resulting from the transition to a low carbon economy. The vision of carbon neutrality may lead to amendments to national policies and the Listing Rules and the introduction of environmental-related taxes, potentially incurring additional compliance costs. To address the policy and legal risks, the Group continuously monitors any changes in laws or regulations and global trends in climate change to avoid increased costs, fines for non-compliance, or reputational risks. In addition, the Group has implemented comprehensive environmental measures, including measures aimed at reducing GHG emissions, to achieve relevant targets set.

During the reporting year, the Group had engaged a third-party consultant to conduct climate scenario analysis and financial impact assessment. Therefore, we plan to enhance climate disclosures by aligning with the recommendations of the Task Force on Climate-Related Financial Disclosure in the future.

Social

Employment and Labour Practices

The Group is an equal opportunity employer, offering equal employment and advancement opportunities to all candidates and employees as well as implementing fair and consistent human resource policies and programmes in relation to recruitment, compensation and dismissal, promotion, working hours, resting periods, equal opportunity, diversity and anti-discrimination. We adhere to all applicable labour laws and regulations including the Employment Ordinance (Cap. 57) and anti-discrimination legislation of the Laws of Hong Kong, the Labour Law and the Labour Contract Law of the PRC, and the relevant employment laws in Malaysia¹. The Group dismisses employees and compensates them in accordance with the relevant laws and regulations including the Employees' Compensation Ordinance (Cap. 282) and Minimum Wage Ordinance (Cap. 608) of the Laws of Hong Kong, the Labour Law and the Labour Contract Law of the PRC, and the Minimum Wages Order of Malaysia.

As of 31 March 2024, the Group had 89 employees in total under the reporting boundary, including 15 employees in Hong Kong, 61 in the PRC, and 13 in Malaysia. The Group believes that its human resource is the most valuable asset as it is the driving force of business growth and success. One of the measures the Group takes to achieve the goal of retaining and empowering talent is by providing a safe and healthy working environment. This commitment serves as a recognition of workforce satisfaction and contributes to the overall success of the organization.

The major employment regulations in Malaysia include Employment Act 1955, Minimum Wages Order, Children and Young Persons (Employment) Act 1966, Employment Regulations 2010, Industrial Relations Act 1967, Employees Provident Fund Act 1991, Employees' Social Security Act 1969 and Employment Insurance System 2017.

Employment and Labour Practices (continued)

As part of its core strategy to create an open and harmonious workplace, the Group seeks to provide its employees with the most competitive compensation and benefits. These include:

- Entitlement to paid leaves beyond those required by the law including marriage leave, birthday leave and compassionate leave;
- Financial allowance for external training, as well as entitlement to training leave for eligible employees to pursue their learning and development;
- To allow better work-life balance, employees can apply to leave the workplace early to handle their family affairs; and
- Early retirement schemes for eligible employees.

To maintain a strong and diverse workforce, the Group nurtures its employees through its retention policy:

- Excellent culture: The Group advocates an open and trusting working relationship amongst its employees.
- Competitive package: The Group offers full-time employees compensation such as discretionary bonus, double pay, contributory provident fund, share options and medical insurance to employees and their family members.
- Emotional care: The Group understands the importance of family values and culture and encourages celebration of international and national holidays and events such as Chinese New Year, Dragon Boat Festival, Mid-Autumn Festival and Christmas, and complement these festivities with gift packages to the staff, lunch gatherings and early leave.
- Employee referral programme: The Group uses various recruitment channels to attract and retain talents. It
 launched an employee referral programme to encourage its employees to refer talents to the Group to
 maintain its culture and would provide employee referral rewards for the successful cases.

Furthermore, the Group emphasizes in building employee engagement, striving to enrich both their work and personal lives. Various kinds of activities ranging from movie nights, yoga classes to bread-spread-making classes were regularly organized for employees for enjoyment and relaxation and promoting teambuilding and bonding.

Labour Standards

The Group is against and prohibits the employment of child and forced labour and strictly adheres to applicable laws and regulations. Our human resources department shall adhere to our standard protocols to verify the identification documents of all candidates during the interview process to ensure their eligibility for lawful hiring. Upon commencement of their respective employments in Hong Kong, new hires are required to provide their original HKID Card for copy for official record. In the unlikely event that child and forced labour are discovered, immediate action would be taken to terminate the employment, seek legal advice and, if necessary, report the case to relevant authorities. Additionally, we also conduct a thorough investigation to identify any loopholes and implement more stringent steps to prevent similar incident from happening in the future. During the reporting year, there were no incidents of child or forced labour.

Health and Safety

The Group is committed to providing a safe and secure workplace for employees, contractors and site staff across its entire operations. With its core businesses in property development, safety at construction sites is of utmost importance. We adhere to all applicable laws and regulations including the Occupational Safety and Health Ordinance (Cap. 509) of the Laws of Hong Kong, the Labour Law of the PRC, Production Safety Law of the PRC, Law of the PRC on the Prevention and Control of Occupational Diseases and Occupational Safety and Health Act 1994 of Malaysia, as well as industry best practices to maintain a safe and healthy working environment. Over the past three reporting years, zero cases of work-related fatalities have been reported.

To achieve this, the Group has adopted a number of health and safety initiatives and requirements, including:

- Fulfilment of all relevant and applicable legal obligations;
- Systematic framework for identifying and reviewing safety responsibilities;
- Management of the health and safety risks arising from work activities;
- Communication of relevant policies and procedures to employees and other stakeholders as appropriate;
- Adequate and sufficient personal protective equipment and tools required for the job;
- Adequate training and motivation of team members to observe health and safety preventive measures at workplace;
- Communication of applicable health and safety requirements to employees and contractors;
- Regular fire drills and emergency evacuation simulations in place to prepare employees for handling real emergencies;

Health and Safety (continued)

- Corporate flu vaccination programme offered on a free of charge basis to employees to promote a safe and healthy workplace; and
- Continuous improvement of corporate policies, procedures, programmes and work performance.

Development and Training

The Group believes that the development of employees and enhancement of their skills and knowledge will contribute significantly to the growth and success of the business. As such, the Group is committed to developing and implementing a number of comprehensive training programmes for its people. These programmes seek to advance the employees' professional development based on identified areas of growth, while ensuring that the credibility of the Group's workforce meets current business needs. The Group's commitment to this is demonstrated through the following programmes:

- On boarding programme this programme seeks to enable employees, especially new hires to learn and understand about the mission, vision, values and service culture of the Group;
- Compliance programme this programme is designed for all staff, such as anti-corruption training in order to avoid bribery, extortion and fraud activities;
- Operations and job skills programme the aim of this programme is to develop employees to obtain the
 essential skills and competencies required for their jobs. In addition to participation in on-the-job training
 programmes, employees are also encouraged to attend external seminars and workshops to keep
 themselves on the cutting edge of the industry development; and
- Manager and leadership programme this includes the accelerated development programme and leader programme, which assists employees in creating personal management plans to progress their careers and achieve higher levels of responsibility. For the directors of the Group, they are offered various programmes for continuous development to constantly enhance their skills and knowledge in leading the Group. With an emphasis on developing the directors' understanding of their roles, functions and duties, their contribution to the Group can be assured to be informed and relevant.

During the reporting year, the Group had organized Directors and Management Professional Training Programme in collaboration with a law firm. The programme focused on the latest developments concerning directors' duties, compliance requirements related to listed company transactions, and changes to the Listing Rules. Through these programmes, the Group ensures that all employees receive full support in their development and progress in the Group. These initiatives differentiate the Group to attract, retain, and prepare the workforce for greater personal and organizational success while achieving employee satisfaction and gratification.

Supply Chain Management

The Group has a diverse range of supply chain relationships. The Group recognizes the critical role supply chain management plays in running an efficient business operation and to provide quality services in accordance with the highest ethical, social and environmental standards. The Group is committed to being a responsible corporation to include a good management of its suppliers so as to maintain the high standard of products delivered to its customers.

The Group is committed to develop initiatives in managing environmental and social risks of the supply chain. This includes the implementation of strict standards and policies to select and provide services, adhering to and exceeding where practicable, all relevant legal obligations and codes of practice ensuring that, where possible:

- Minimal to negligible adverse impact on the environment; and
- Prevention of pollution, reduction of waste production and efficient utilization of resources.

Embedded within its supplier selection process, the Group considers the following key aspects:

- The environmental values and commitments of suppliers;
- The environmental certification and memberships of suppliers;
- Supplier's compliance with international environmental laws and regulations; and
- Supplier's commitment to meeting the Group's environmental specification.

The Group's policy also encourages contractors to use locally manufactured materials to reduce the environmental impacts arising from transportation. Specifically on timber resources, the Group has set up clear guidance on using certified wood for contractors in order to avoid using virgin forest products and tropical hardwood.

The Group remains in close contact with its suppliers, monitoring their performance to ensure alignment with its commitments.

Product Responsibility

As part of the Group's operating practices, we employ group-wide quality assurance procedures to protect the health and safety of its employees, contractors and customers while providing high quality products and services.

These are strictly imposed across all business operations, employees and third parties under the Group. For example, to ensure high quality service delivery and performance, all new employees must undergo:

- Induction training which instils the mission and vision of the Group;
- Training in relation to proper product knowledge and customer service standards;
- Buddy training in order to identify areas for improvement of the new team member; and
- Refresher and additional training to develop in areas of improvement

The Group commits to providing high quality products and services to customers. The Group keeps good relationships and maintains effective communication mechanisms with its customers. This is to ensure that the Group is well aware of all customers' requirements or feedbacks on a timely basis and provide high quality services to its customers.

The Group believes that providing accurate and complete information about its products and services is vital for customers to make informed decisions. To ensure compliance with the Residential Properties (First-hand Sales) Ordinance (Cap. 621) of the laws of Hong Kong, the Law of the PRC on Protection of Consumer Rights and Interests, and Standards of Malaysia Act 1996 (Act 549) of Malaysia, products are required to be labelled and advertised with due care for the sake of customer interest.

The Group pays high attention to privacy, protecting the data of its customers, staff and potential recruits. All job applicants had agreed to the personal information collection statement, while the data the Group collected from all employees would not be released to any third party without the prior consent from the employees. All customers' and employees' data are protected by the Personal Data (Privacy) Ordinance (Cap. 486) of the laws of Hong Kong, whereas in the other countries the Group followed all relevant local and national regulations. Well-established procedures and training programmes are in place to guide employees on how to handle customer personal information.

Anti-corruption

The Group embraces and enforces rules, regulations and procedures in accordance with the Group's code of business conduct to ensure that the business is conducted in full compliance with all applicable laws and regulations including the Prevention of Bribery Ordinance (Cap. 201) of the laws of Hong Kong, Unfair Competition Law of the PRC, the Criminal Law of the PRC, the Anti-Money Laundering, Anti-Terrorism Financing and Proceeds of Unlawful Activities Act 2001 and the Malaysian Anti-Corruption Commission (Amendment) Act 2018 of Malaysia. In recognition of the importance of anti-corruption, a 'Code of Conduct' which includes strict standards and policies, is in place to prevent bribery, corruption, extortion, money laundering and fraud. These standards and practice expectations are imposed on all employees, contracted independent third parties, as well as the Group's business partners. Training on relevant laws and regulations is also provided to directors and senior management in an ongoing basis.

The Group has maintained a whistle-blowing system to allow whistle-blowers to disclose information in relation to any misconduct, malpractice or irregularity through a confidential reporting channel. All reported cases would be investigated in a fair and proper manner by the Audit Committee of the Company. The Audit Committee classifies the reported cases according to their nature and reports the cases directly to the Board on a regular basis. In previous years, the Group's directors and management had participated in anti-corruption training organized by the Group, including but not limited to the topics of anti-money laundering and counter-terrorist financing requirements.

Community

Community Investments

The Group advocates the philosophy of "what is taken from the community is to be used for the good of the community". It continuously aims to incorporate this idea as part of its business strategy in helping to meet the needs of society.

Staff members are encouraged to play an active role in charity projects, organized either by the Group or other organizations. The Group is dedicated to foster volunteerism as part of its corporate culture of giving back to the community. During the reporting year, the Group donated a total of approximately HK\$959,000 to a large variety of organizations, including but not limited to The Chinese Manufacturers' Association of Hong Kong and The Hong Kong Federation of Youth Groups. Among others, the Group donated a total of about HK\$423,000 to the Customs and Excise Department ("C&ED") to support youth education in the "Customs YES" programme. This programme raises youth's awareness about the ordinances enforced by C&ED and fosters their positive values and sense of belonging towards society via education-oriented activities.

During the reporting year, the Group also participated in different charitable events. In December 2023, we supported the Love Teeth Day organized by The Community Chest of Hong Kong as a Group event to promote oral health care and raised funds to support the needy.

Performance Data Summary

| Environmental Performance ² | Unit | 2024 | 2023 |
|--|--------------------------|------------------|--------|
| Air Emissions ³ | | | |
| NO _x Emissions | kg | 13.70 | 16.17 |
| SO _x Emissions | kg | 0.26 | 0.27 |
| PM Emissions | kg | 0.90 | 0.96 |
| Greenhouse gas (GHG) emissions ⁴ | | | |
| Direct GHG emissions (Scope 1) | tonnes CO ₂ e | 146 ⁵ | 47 |
| Indirect GHG emissions (Scope 2) | tonnes CO ₂ e | 1,419 | 1,567 |
| Total GHG emissions (Scope 1 and 2) | tonnes CO ₂ e | 1,565 | 1,614 |
| Total GHG emissions per GFA m ² | kg CO₂e/m² | 11.54 | 11.91 |
| Energy consumption | | | |
| Electricity purchased | MWh | 2,208 | 2,874 |
| Unleaded petrol consumption for vehicle ⁶ | MWh | 107 | 169 |
| Total energy consumption | MWh | 2,315 | 3,043 |
| Total energy consumption per GFA m ² | MWh/m² | 0.02 | 0.02 |
| Resource consumption | | | |
| Total paper consumption | kg | 519 | 673 |
| Total water consumption | m^3 | 44,614 | 49,290 |
| Total water consumption per GFA m ² | m^3/m^2 | 0.33 | 0.36 |

Reporting boundary covers environmental activities in Hong Kong, Xiamen, Anshan, Changsha, Dongguan, Chengdu, and Fortune Wealth Memorial Park in the PRC, and Wisma Chuang in Malaysia.

It refers to air emissions from vehicles calculated with reference to How to Prepare an ESG Report Appendix 2: Reporting guidance on Environmental KPIs, published by the Stock Exchange.

Direct GHG emissions (Scope 1) refers to the emissions from combustion of unleaded petrol for vehicles. Indirect GHG emissions (Scope 2) refers to emissions derived from the purchase of electricity. The GHG emissions calculation method and emission factors for Scope 1 emissions are with reference to "Guideline to Account for and Report on Greenhouse Gas Emissions and Removals for Buildings (Commercial, Residential or Institutional Purposes) in Hong Kong", and that of emission factors of Scope 2 emissions are taken from the data released by CLP Power Hong Kong Limited, The Hongkong Electric Company Limited, and the National Emission Factors for the PRC issued by The Ministry of Ecology and Environment of the PRC in 2022 in this reporting year.

⁵ During the reporting period, The Esplanade Place had refilled with refrigerant, so there is significant increase in direct GHG emissions (Scope 1).

⁶ Conversion factors for unleaded petrol: 0.0095 MWh/litre.

Performance Data Summary (continued)

| Social performance ⁷ | Unit | 2024 | 2023 |
|---|---------------|------|------|
| Employee profile (as of 31 March 2024/2023) | | | |
| Total workforce | no. of people | 89 | 104 |
| Total workforce by employment type | | | |
| Full-time | no. of people | 89 | 104 |
| Part-time | no. of people | 0 | 0 |
| Total workforce by employee category | | | |
| Senior management | no. of people | 5 | 4 |
| Middle management | no. of people | 23 | 25 |
| General staff | no. of people | 61 | 75 |
| Total workforce by gender | | | |
| Male | no. of people | 56 | 62 |
| Female | no. of people | 33 | 42 |
| Total workforce by age group | | | |
| 30 or under | no. of people | 6 | 8 |
| 31–50 | no. of people | 50 | 56 |
| Above 51 | no. of people | 33 | 40 |
| Total workforce by geographic region | | | |
| Hong Kong | no. of people | 15 | 14 |
| The PRC | no. of people | 61 | 76 |
| Malaysia | no. of people | 13 | 14 |
| Employee turnover rate by gender | | | |
| Male | percentage | 27% | 34% |
| Female | percentage | 45% | 20% |
| Employee turnover rate by age group | | | |
| 30 or under | percentage | 33% | 15% |
| 31–50 | percentage | 26% | 31% |
| Above 51 | percentage | 45% | 25% |
| Employee turnover rate by geographical region | | | |
| Hong Kong | percentage | 7% | 50% |
| The PRC | percentage | 41% | 22% |
| Malaysia | percentage | 31% | 38% |

⁷ Reporting boundary covers employees directly employed by the Group limited to those engaging in property development, investment and management businesses as well as cemetery operation business across Hong Kong, the PRC and Malaysia.

Performance Data Summary (continued)

| Social performance ⁷ | Unit | 2024 | 2023 | | |
|--|---------------|---------|-----------|--|--|
| Occupational health and safety | | | | | |
| Total number of work-related fatalities | no. of people | 0 | 0 | | |
| Work related injury cases | no. of cases | 0 | 0 | | |
| Lost days due to work injury | days | 0 | 0 | | |
| Development and training | | | | | |
| Average training hours | | | | | |
| Total training hours | hours | 27 | 38 | | |
| Average training hours | hours | 0.3 | 0.4 | | |
| Average training hours per employee by gender | | | | | |
| Male | hours | 0.1 | 0.4 | | |
| Female | hours | 0.7 | 0.4 | | |
| Average training hours per employee by employee category | | | | | |
| Senior management | hours | 0.2 | 0.2 | | |
| Middle management | hours | 1.1 | 2 | | |
| General staff | hours | 0 | 0 | | |
| Percentage of employees trained by gender | | | | | |
| Male | percentage | 20% | 40% | | |
| Female | percentage | 80% | 60% | | |
| Percentage of employees trained by employee category | | | | | |
| Senior management | percentage | 20% | 20% | | |
| Middle management | percentage | 80% | 80% | | |
| General staff | percentage | 0% | 0% | | |
| Community investments | | | | | |
| Total amount of cash donations and sponsorships | HK\$ | 959,000 | 1,225,000 | | |

References to the Stock Exchange ESG Reporting Guide

| Subject Areas, Aspects, General Disclosures and KPIs | | Reference/Remarks |
|--|--|---|
| A. Enviror | | |
| Aspect A1 | | |
| General D | isclosure | Environmental |
| | | Emissions |
| KPI A1.1 | The types of emissions and respective | Green strategies Performance Data Summary |
| | The types of emissions and respective emissions data. | · |
| KPI A1.2 | Direct (Scope 1) and energy indirect (Scope 2) greenhouse gas emissions (in tonnes) and, where appropriate, intensity. | Performance Data Summary |
| KPI A1.3 | Total hazardous waste produced (in tonnes) and, where appropriate, intensity. | Operations within the reporting boundary did not generate significant quantity of hazardous waste during the reporting year. |
| KPI A1.4 | Total non-hazardous waste produced (in tonnes) and, where appropriate, intensity. | Operations within the reporting boundary generated insignificant quantity of non-hazardous waste during the reporting year. The Group's paper consumption is disclosed under Performance Data Summary. |
| KPI A1.5 | Description of emissions target(s) set and steps taken to achieve them. | Emissions |
| KPI A1.6 | Description of how hazardous and non- | Emissions |
| | hazardous wastes are handled, and a | Use of Resources |
| | description of reduction target(s) set and steps taken to achieve them. | As waste management was not identified as a material topic for the Group, waste disposal targets are considered not relevant. |
| Aspect A2 | Use of Resources | |
| General Disclosure | | Environmental |
| | | Use of Resources |
| KPI A2.1 | Directed and/or indirect energy consumption by type in total (kWh in '000s) and intensity. | Performance Data Summary |
| KPI A2.2 | Water consumption in total and intensity. | Performance Data Summary |
| KPI A2.3 | Description of energy use efficiency target(s) | Emissions |
| | set and steps taken to achieve them. | Use of Resources |
| KPI A2.4 | Description of whether there is any issue in sourcing water that is fit for purpose, water efficiency target(s) set and steps taken to achieve them. | The Group's operations did not encounter water sourcing issues. As water was not identified as a material topic for the business, water efficiency targets are considered not relevant. |
| KPI A2.5 | Total packaging material used for finished products (in tonnes) and, if applicable, with reference to per unit produced. | Not disclosed. Operations within the reporting boundary do not use packaging material for finished products. |

References to the Stock Exchange ESG Reporting Guide (continued)

| Subject A | reas, Aspects, General Disclosures and KPIs | Reference/Remarks | |
|--------------------|--|---------------------------------|--|
| A. Enviror | nmental (continued) | | |
| Aspect A3 | The Environment and Natural Resources | | |
| General Disclosure | | Environmental | |
| | | Emissions | |
| KPI A3.1 | Description of the significant impacts of activities on the environment and natural resources and the actions taken to manage them. | Environmental | |
| Aspect A4 | Climate Change | | |
| General D | isclosure | Climate Change | |
| KPI A4.1 | Description of the significant climate-related issues which have impacted, and those which may impact, the issuer, and the actions taken to manage them. | Climate Change | |
| B. Social | | | |
| Employm | ent and Labour Practices | | |
| Aspect B1 | Employment | | |
| General Disclosure | | Employment and Labour Practices | |
| KPI B1.1 | Total workforce by gender, employment type, age group and geographical region. | Performance Data Summary | |
| KPI B1.2 | Employee turnover rate by gender, age group and geographical region. | Performance Data Summary | |
| Aspect B2 | Health and Safety | | |
| General Disclosure | | Health and Safety | |
| KPI B2.1 | Number and rate of work-related fatalities | Health and Safety | |
| | occurred in each of the past three years including the reporting year. | Performance Data Summary | |
| KPI B2.2 | Lost days due to work injury. | Performance Data Summary | |
| KPI B2.3 | Description of occupational health and safety measures adopted, how they are implemented and monitored. | Health and Safety | |

References to the Stock Exchange ESG Reporting Guide (continued)

| Subject Areas, Aspects, General Disclosures and KPIs | | Reference/Remarks | | |
|--|---|--|--|--|
| B. Social (| continued) | | | |
| Employm | ent and Labour Practices (continued) | | | |
| Aspect B3 | Development and Training | | | |
| General D | isclosure | Development and Training | | |
| KPI B3.1 | The percentage of employees trained by gender and employee category. | Performance Data Summary | | |
| KPI B3.2 | The average training hours completed per employee by gender and employee category. | Performance Data Summary | | |
| Aspect B4 | Labour Standards | | | |
| General D | isclosure | Employment and Labour Practices, Labour Standards | | |
| KPI B4.1 | Description of measures to review employment practices to avoid child and forced labour. | Employment and Labour Practices, Labour Standards | | |
| KPI B4.2 | Description of steps taken to eliminate such practices when discovered. | Employment and Labour Practices, Labour Standards | | |
| Operating | g Practices | | | |
| Aspect B5 | Supply Chain Management | | | |
| General D | isclosure | Supply Chain Management | | |
| KPI B5.1 | Number of suppliers by geographical region. | All suppliers for operations within the reporting boundary are based in Hong Kong, the PRC and Malaysia. The Group is enhancing the data collection system to disclose more detailed data on the geographical distribution of suppliers. | | |
| KPI B5.2 | Description of practices relating to engaging suppliers, number of suppliers where the practices are being implemented, how they are implemented and monitored. | Supply Chain Management | | |
| KPI B5.3 | Description of practices used to identify environmental and social risks along the supply chain, and how they are implemented and monitored. | Supply Chain Management | | |
| KPI B5.4 | Description of practices used to promote environmentally preferable products and services when selecting suppliers, and how they are implemented and monitored. | Supply Chain Management | | |

References to the Stock Exchange ESG Reporting Guide (continued)

| Subject A | reas, Aspects, General Disclosures and KPIs | Reference/Remarks |
|-------------|--|--|
| B. Social (| (continued) | |
| Operating | g Practices (continued) | |
| Aspect B6 | Product Responsibility | |
| General D | pisclosure | Product Responsibility |
| KPI B6.1 | Percentage of total products sold or shipped subject to recalls for safety and health reasons. | This indicator is not applicable to the operations within the reporting boundary. No physical goods were produced under the reported business segments. |
| KPI B6.2 | Number of products and services related complaints received and how they are dealt with. | No critical products and service-related complaints were received within the reporting year. |
| KPI B6.3 | Description of practices relating to observing and protecting intellectual property rights. | Intellectual property rights are not considered a material topic to the operations within the reporting boundary. |
| KPI B6.4 | Description of quality assurance process and recall procedures. | Product Responsibility |
| KPI B6.5 | Description of consumer data protection and privacy policies, how they are implemented and monitored. | Product Responsibility |
| Aspect B7 | Anti-corruption | |
| General D | visclosure | Anti-Corruption |
| KPI B7.1 | Number of concluded legal cases regarding corrupt practices brought against the issuer or its employees during the reporting period and the outcomes of the cases. | There were no cases regarding corrupt practices brought against the Group during the reporting year. |
| KPI B7.2 | Description of preventive measures and whistle-blowing procedures, how they are implemented and monitored. | Anti-Corruption |
| KPI B7.3 | Description of anti-corruption training provided to directors and staff. | Anti-Corruption |

References to the Stock Exchange ESG Reporting Guide (continued)

| Subject Areas, Aspects, General Disclosures and KPIs | Reference/Remarks |
|--|--------------------------|
| B. Social (continued) | |
| Community | |
| Aspect B8 Community Investment | |
| General Disclosure | Community Investments |
| KPI B8.1 Focus areas of contribution. | Community Investments |
| KPI B8.2 Resources contributed to the focus area. | Performance Data Summary |

On behalf of the Board of


Chuang's China Investments Limited

Edwin Chuang Ka Fung

Managing Director

Hong Kong, 26 June 2024

Report of the Directors



Report of the Directors

The board of Directors (the "Board") presents the report of the Directors together with the audited consolidated financial statements of the Company and its subsidiaries (collectively as the "Group") for the year ended 31 March 2024

Business review

The review of the business of the Group during the year including discussion of the principal risks and uncertainties facing the Group, particulars of important events affecting the Group that have occurred during and subsequent to the year ended 31 March 2024, and an indication of likely future developments in the Group's business are provided in the Chairman's Statement as set out on pages 2 to 20 of this report. Financial risks of the Group are shown in note 3 to the consolidated financial statements. The key financial and business performance indicators of the Group included revenues, gross profit/loss, profit/loss attributable to equity holders of the Company, shareholders' funds, net debt to equity ratio and segment information. Details of these indicators are provided in the Chairman's Statement and Summary of Financial Information as set out on pages 2 to 20 and page 192 of this report respectively, and note 6 to the consolidated financial statements.

In addition, discussions on the Group's environmental policies and performance and the key relationships with its employees, customers, suppliers and others that have significant impact on the Group are provided in the Environmental, Social and Governance Report as set out on pages 51 to 74 of this report.

Principal activities and geographical analysis of operations

The principal activity of the Company is investment holding and those of its principal subsidiaries are set out in note 41 to the consolidated financial statements.

Analysis of the performance of the Group for the year by business lines and geographical segments is set out in note 6 to the consolidated financial statements.

Results and appropriations

The consolidated results of the Group for the year are set out in the consolidated income statement on page 98.

In order to maintain a stronger cash position under the current uncertain business environment, the Board does not recommend the payment of a final dividend (2023: Nil) for the year ended 31 March 2024. No interim dividend had been paid during the year (2023: Nil).

Dividend policy

The Company strives for generating steady returns to the shareholders of the Company (the "Shareholders"). It is the policy of the Company, in considering the payment of dividends, to allow the Shareholders to participate in the Company's profits whilst retaining adequate reserves for the Group's future growth.

The dividend payout ratio shall be determined by the Board at its absolute discretion after taking into account of, among others, the following factors:

- the Group's financial performance;
- retained earnings and distributable reserves of the Company and each of the subsidiaries of the Group;
- the Group's working capital requirements, capital expenditure requirements and future expansion plans;
- the Group's liquidity position;
- general economic environment; and
- other factors that the Board deems relevant.

The payment of the dividend by the Company is also subject to any restrictions under the applicable laws and regulations, including the Companies Act 1981 of Bermuda (as amended from time to time) and the memorandum of association and bye-laws of the Company.

Donations

During the year, the Group made charitable donations and sponsorships amounting to approximately HK\$959,000.

Pre-emptive rights

No pre-emptive rights exist in Bermuda being the jurisdiction in which the Company is incorporated.

Reserves

Movements in reserves of the Group and the Company during the year are set out in note 32 and note 40(a) to the consolidated financial statements respectively. Total distributable reserves of the Company amounted to approximately HK\$2,248,154,000 as at 31 March 2024.

Particulars of principal properties

Particulars of principal properties held by the Group as at 31 March 2024 are set out on pages 187 to 188.

Summary of financial information

A summary of financial information of the Group for the last five financial years is set out on page 192.

Directors

The Directors of the Company during the year and up to the date of this report are as follows:

Mr. Albert Chuang Ka Pun

Miss Ann Li Mee Sum

Mr. Edwin Chuang Ka Fung

Mr. Geoffrey Chuang Ka Kam

Mr. Dominic Lai

Mr. Abraham Shek Lai Him

Mr. Andrew Fan Chun Wah

Dr. Ng Kit Chong

Dr. Eddy Li Sau Hung (passed away on 25 March 2024)

In accordance with the Company's bye-law nos. 86(1) and 86(2), and Appendix C1 of the Rules Governing the Listing of Securities (the "Listing Rules") on The Stock Exchange of Hong Kong Limited (the "Stock Exchange"), Mr. Albert Chuang Ka Pun, Miss Ann Li Mee Sum and Mr. Geoffrey Chuang Ka Kam will retire from the Board at the forthcoming annual general meeting of the Company and, being eligible, will offer themselves for re-election.

Biographical details of Directors and senior management

Biographical details of the Directors and senior management as at the date of this report are set out on pages 25 to 29 of this report.

Directors' rights to acquire shares or debentures

Other than the share option scheme adopted by the Company as disclosed in the section headed "Share option scheme" below and the share option scheme adopted by Chuang's Consortium International Limited ("CCIL"), at no time during the year was the Company, any of its holding companies, its subsidiaries and fellow subsidiaries or its other associated corporations a party to any arrangements to enable the Directors of the Company to acquire benefits by means of the acquisition of shares in, or debentures of, the Company, its specified undertaking or any of its associated corporations.

Directors' interests and short positions in shares, underlying shares and debentures

As at 31 March 2024, the interests and short positions of the Directors and chief executive of the Company in the shares, underlying shares and debentures of the Company and its associated corporations (within the meaning of Part XV of the Securities and Futures Ordinance (the "SFO")) which had been notified to the Company and the Stock Exchange pursuant to the provisions of Divisions 7 and 8 of Part XV of the SFO (including interests and short positions which any such Directors and chief executive of the Company would be taken or deemed to have under such provisions of the SFO) or which were required, pursuant to Section 352 of Part XV of the SFO, to be entered in the register referred to therein or which were required, pursuant to the Model Code for Securities Transactions by Directors of Listed Issuers (the "Model Code"), to be notified to the Company and the Stock Exchange were as follows:

Interests in associated corporations

(i) Evergain Holdings Limited ("Evergain")

| Name of Director | Number of shares | Capacity | Percentage of shareholding |
|--|---------------------|------------------|----------------------------|
| Mr. Albert Chuang Ka Pun ("Mr. Albert Chuang") | 1 | Beneficial owner | 10.00 |
| Mr. Edwin Chuang Ka Fung ("Mr. Edwin Chuang") | 1 | Beneficial owner | 10.00 |
| Mr. Geoffrey Chuang Ka Kam ("Mr. Geoffrey Chuang") | 1 | Beneficial owner | 10.00 |

(ii) CCIL

| Name of Director | Number of shares | Capacity | Percentage of Capacity shareholding | |
|-------------------|---------------------|------------------|-------------------------------------|--|
| Mr. Albert Chuang | 1,299,678 | Beneficial owner | 0.08 | |

Save as disclosed, during the year under review, none of the Directors and chief executive of the Company nor their spouses or children under 18 years of age were granted or had exercised any right to subscribe for any securities of the Company, its specified undertaking or any of its associated corporations.

Directors' interests and short positions in shares, underlying shares and debentures (continued)

Other than as disclosed herein, as at 31 March 2024, none of the Directors and chief executive of the Company had any interests or short positions in shares, underlying shares and debentures of the Company or any of its associated corporations (within the meaning of Part XV of the SFO) which had to be notified to the Company and the Stock Exchange pursuant to the provisions of Divisions 7 and 8 of Part XV of the SFO (including interests and short positions which they were taken or deemed to have under such provisions of the SFO) or which were required, pursuant to Section 352 of Part XV of the SFO, to be entered in the register referred to therein or which were required, pursuant to the Model Code, to be notified to the Company and the Stock Exchange.

Directors' service contracts

None of the Directors has any service contract with the Company or any of its subsidiaries not terminable by the employing company within one year without payment of compensation (other than statutory compensation).

Directors' material interests in transactions, arrangements and contracts that are significant in relation to the Group's business

Save as disclosed, no transactions, arrangements and contracts of significance in relation to the Group's business to which the Company, any of its holding companies or its subsidiaries and fellow subsidiaries was a party and in which a Director of the Company and the Director's connected party had a material interest, whether directly or indirectly, subsisted at the end of the year or at any time during the year.

Directors' interests in competing business

Pursuant to Rule 8.10 of the Listing Rules, the Company discloses that during the year ended 31 March 2024, Mr. Albert Chuang, Mr. Edwin Chuang and Mr. Geoffrey Chuang held directorships in CCIL and held equity interests and directorships in certain private companies. Miss Ann Li Mee Sum ("Miss Ann Li") is also a director of CCIL. The principal activities of CCIL include property development and investment in Hong Kong and securities investment and trading, whereas the principal activities of the private companies include securities investment and trading. As the properties owned by CCIL are of different types and/or in different locations from those of the Group, and the compositions of the respective boards of directors of CCIL and the private companies are different from that of the Group, the Group operates its businesses independently of, and at arm's length from, the businesses of CCIL and the private companies.

Management contracts

No contracts concerning the management and administration of the whole or any substantial part of the business of the Company were entered into or existed during the year.

Substantial shareholders

So far as is known to any Directors or chief executive of the Company and save as disclosed in the section headed "Directors' interests and short positions in shares, underlying shares and debentures" above, as at 31 March 2024, the interests and short positions of person in the shares and underlying shares of the Company which would fall to be disclosed to the Company pursuant to the provisions of Divisions 2 and 3 of Part XV of the SFO or which were required, pursuant to Section 336 of Part XV of the SFO, to be entered in the register referred to therein were as follows:

| Name of Shareholder | Number of shares | Capacity | Percentage of shareholding |
|--|------------------|------------------|----------------------------|
| - Traine of Shareholder | — or the company | Capacity | |
| Profit Stability Investments Limited ("PSI") | 1,435,314,923 | Beneficial Owner | 61.15 |
| CCIL | 1,435,314,923 | Note 1 | 61.15 |
| Evergain | 1,435,314,923 | Note 1 | 61.15 |
| Mr. Alan Chuang Shaw Swee | 1,435,314,923 | Note 1 | 61.15 |
| ("Mr. Alan Chuang") | | | |
| Mrs. Chong Ho Pik Yu | 1,435,314,923 | Note 2 | 61.15 |

Note 1: Interests in 1,435,314,923 shares owned by PSI. PSI is a wholly-owned subsidiary of CCIL. Mr. Alan Chuang is entitled to exercise or control the exercise of one third or more of the voting power in general meetings of CCIL through Evergain which is 60% beneficially owned by Mr. Alan Chuang. Mr. Albert Chuang, Mr. Edwin Chuang and Mr. Geoffrey Chuang are directors of CCIL and directors and shareholders of Evergain, and Mr. Albert Chuang is also a director of PSI. Miss Ann Li is also a director of CCIL.

Note 2: Such interests arose by attribution through her spouse, Mr. Alan Chuang.

Save as disclosed above, as at 31 March 2024, there was no other person who was recorded in the register of the Company as having interests and short positions in the shares or underlying shares of the Company which would fall to be disclosed to the Company under the provisions of Divisions 2 and 3 of Part XV of the SFO or which was required, pursuant to Section 336 of Part XV of the SFO, to be entered in the register referred to therein.

Controlling shareholder's interests in contracts

There was no contract of significance between the Company or any of its subsidiaries and the controlling shareholder or any of its subsidiaries at the balance sheet date or at any time during the year and up to the date of this report.

Purchase, sale or redemption of the Company's listed securities

The Company had not redeemed any of its shares during the year. Neither the Company nor any of its subsidiaries had purchased or sold any of the Company's listed shares during the year.

Major suppliers and customers

The aggregate purchases attributable to the largest supplier and five largest suppliers of the Group accounted for approximately 83% and 89% of the total purchases of the Group for the year respectively.

The aggregate revenues attributable to the largest customer and five largest customers of the Group accounted for approximately 44% and 65% of the total revenues of the Group for the year respectively.

None of the Directors, their associates, or any shareholder (which to the knowledge of the Directors owns more than 5% of the share capital of the Company) had any interest in the five largest suppliers and five largest customers of the Group respectively.

Relationships with suppliers and customers

The Group establishes long-term cooperation relationships with reputable suppliers within the industries. The Group implements a series of procurement management systems and control procedures so as to select suppliers in a prudent manner.

The Group keeps good relationship and maintains effective communication mechanisms with its customers. This is to ensure that the Group is well aware of all customers' requirements or feedbacks on a timely basis and provides high quality services to its customers.

Compliance with the relevant laws and regulations

During the year under review, the Group had complied with all the relevant laws and regulations that have significant impacts on the businesses and operations of the Group. As far as the Board and management are aware, there was no material breach of or non-compliance with the applicable laws and regulations by the Group that has a significant impact on the businesses and operations of the Group.

Retirement schemes

Details of retirement schemes of the Group are set out in note 9 to the consolidated financial statements.

Permitted indemnity provision

Under bye-law no. 166(1) of the Company's bye-laws, the Directors for the time being acting in relation to any of the affairs of the Company, shall be indemnified and secured harmless out of the assets and profits of the Company from and against all actions, costs, charges, losses, damages and expenses which they or any of them, their or any of their heirs, executors or administrators, shall or may incur or sustain by or by reason of any act done, concurred in or omitted in or about the execution of their duty, or supposed duty, in their respective offices or trusts, provided that this indemnity shall not extend to any matter in respect of any wilful negligence, wilful default, fraud or dishonesty which may attach to any of said persons. During the year under review, the Company had taken out and maintained an insurance in respect of the Directors' liabilities.

Share option scheme

Pursuant to the ordinary resolution passed in the annual general meeting of the Company held on 2 September 2022, a share option scheme (the "Scheme") has been adopted.

Summary of the Scheme is set out as follows:

| 1. | Purpose: | To give incentive to Directors and employees of the Group and any other party as approved under the Scheme |
|----|--|---|
| 2. | Participants: | Including, inter alia, Directors and employees of the Group |
| 3. | Total number of shares available for issue under the Scheme and percentage of the issued share capital that it represents as at the date of the annual report: | 234,703,531 shares are available for issue under the Scheme, representing approximately 10% of the issued share capital as at the date of this report |
| 4. | Maximum entitlement of each participant: | 1% of the maximum aggregate number of shares that may be issued within 12 months pursuant to the Scheme |
| 5. | Period within which the shares must be taken up under an option: | Not applicable. No share option has been granted since the date of adoption of the Scheme on 2 September 2022 |
| 6. | Amount payable on acceptance of an option and the period within which payments shall be made: | HK\$1.00 payable to the Company upon acceptance of the option which should be taken up within 28 days from the date of offer for option ("Offer Date") (which must be a trading day) |
| 7. | The basis of determining the exercise price: | No less than the highest of (i) the closing price of the shares as stated in the Stock Exchange's daily quotation sheet on the Offer Date (which must be a trading day); (ii) the average closing price of the shares as stated in the Stock Exchange's daily quotation sheets for the five (5) trading days immediately preceding the Offer Date (which must be a trading day); and (iii) the nominal value of a share |
| 8. | The remaining life of the Scheme: | Valid until 1 September 2032 unless otherwise terminated under the terms of the Scheme |

The Scheme adopted by the Company on 2 September 2022 is for a period of 10 years expiring on 1 September 2032. As at the date of this report, the Company did not have any share option scheme other than the Scheme and there were no options granted under the Scheme which remained valid or exercisable.

Update on information of Directors pursuant to Rule 13.51B(1) of the Listing Rules

Save as disclosed in other sections of this annual report, other changes in the information of Directors during the year and up to the date of this report which are required to be disclosed pursuant to Rule 13.51B(1) of the Listing Rules are set out below:

- (a) Mr. Dominic Lai had resigned as a non-executive director of NWS Holdings Limited with effect from 1 January 2024, the shares of this company are listed on the Stock Exchange.
- (b) Mr. Abraham Shek Lai Him was the chairman and an executive director of Goldin Financial Holdings Limited ("Goldin"), the shares of Goldin had been delisted on the Stock Exchange with effect from 31 October 2023. He is an independent non-executive director of China Resources Cement Holdings Limited ("CRCH"), CRCH changed its name to China Resources Building Materials Technology Holdings Limited with effect from 3 November 2023. He had also resigned as an independent non-executive director of Country Garden Holdings Company Limited ("CGHC") with effect from 15 March 2024. The shares of both CRCH and CGHC are listed on the Stock Exchange.
- (c) Mr. Andrew Fan Chun Wah was appointed as an independent non-executive director of China Unicom (Hong Kong) Limited with effect from 10 April 2024. He had resigned as an independent non-executive director of Culturecom Holdings Limited with effect from 6 May 2024. The shares of both companies are listed on the Stock Exchange.
- (d) Dr. Ng Kit Chong had resigned as the co-chairman and a non-executive director of Walnut Capital Limited with effect from 24 May 2024, the shares of this company are listed on the Stock Exchange. He was appointed as an independent director of China United Network Communications Limited with effect from 28 May 2024, the shares of this company are listed on the Shanghai Stock Exchange.

Continuing connected transactions

(a) On 19 January 2017, a joint venture of the Group ("Xiamen JV") as landlord entered into a tenancy agreement with Lujiang Hotel, a non-wholly-owned subsidiary of the joint venture partner of Xiamen JV at that time, as tenant for the lease of a hotel for a term of nearly ten years from 24 March 2017 to 19 January 2027 with rental at RMB9 million per annum for years 1 to 5 and RMB10 million per annum for years 6 to 10. Details of the continuing connected transaction were announced by the Company on 19 January 2017. The tenancy agreement was subsequently assigned by Lujiang Hotel to its wholly-owned subsidiary, Xiamen Mingjia Lujiang Hotel Limited ("Mingjia Lujiang Hotel").

On 30 April 2018, Xiamen JV as landlord entered into another tenancy agreement with Mingjia Lujiang Hotel as tenant for the lease of the additional three villas situated right next to the hotel for a term of nearly 8.7 years from 1 May 2018 to 19 January 2027 (coterminous with the tenancy agreement of hotel) with rental at RMB159,348 per month for years 1 to 5 and RMB175,282.8 per month for year 6 onwards. Details of the transaction were announced by the Company on 30 April 2018.

- (b) On 15 October 2021, Xiamen JV as landlord entered into (i) another tenancy agreement with Mingjia Lujiang Hotel as tenant for the lease of additional sixteen villas for a term of 10 years from 15 October 2021 to 14 October 2031 with rental at RMB380,900 per month for years 1 to 3, RMB399,945 per month for years 4 to 6, RMB419,942 per month for years 7 to 9, and RMB440,933 per month for year 10; and (ii) an amendment agreement to amend certain terms of the tenancy agreements for the existing leases of the hotel and three villas situated right next to the hotel as follows: (1) the monthly rental for the hotel was reduced from RMB750,000 to RMB480,000 for the period from 20 October 2021 to 19 January 2022; and from approximately RMB833,333 to approximately RMB533,333 for the period from 20 March 2022 to 19 December 2023; and (2) the monthly rental for the three villas was reduced from approximately RMB159,348 to approximately RMB101,983 for the period from 1 November 2021 to 30 April 2023; and from approximately RMB175,283 to approximately RMB112,181 for the period from 1 May 2023 to 31 January 2024. For the remaining periods thereafter up to 19 January 2027, monthly rental for the hotel and three villas will resume to the original level. Details of these transactions were announced by the Company on 15 October 2021 and 20 October 2021 respectively.
- (c) On 26 January 2022, Xiamen JV as landlord entered into another tenancy agreement with Mingjia Lujiang Hotel as tenant for the lease of additional four villas for a term of 10 years from 1 February 2022 to 31 January 2032 with rental at RMB128,000 per month for years 1 to 3, RMB134,400 per month for years 4 to 6, RMB141,120 per month for years 7 to 9, and RMB148,176 per month for year 10. Details of the transaction were announced by the Company on 26 January 2022.

Continuing connected transactions (continued)

(d) On 26 June 2023, Xiamen JV as landlord entered into the second amendment agreement with Mingjia Lujiang Hotel as tenant to amend certain terms of the tenancy agreement for the existing lease of the hotel and three villas situated right next to the hotel as follows: (i) the monthly rental for the hotel was reduced from approximately RMB833,333 to approximately RMB691,667 for the period from 20 December 2023 (the date immediately after the end date of the respective rental reduction period under the first amendment agreement) to the month when the road access is resumed by the relevant authority, which is expected to be in February 2025; (ii) the monthly rental for the three villas was reduced from approximately RMB175,283 to approximately RMB145,485 for the period from 1 February 2024 (the date immediately after the end date of the respective rental reduction period under the first amendment agreement) to the month when the road access is resumed by the relevant authority, which is expected to be in February 2025; (iii) for the remaining periods thereafter from March 2025 up to January 2027, monthly rental for the hotel and three villas will resume to the original level; and (iv) during the rental concession period as stated in (i) and (ii) above, Mingjia Lujiang Hotel will pay 17% of its annual audited net profit (if any) to Xiamen JV as rental income, but such amount will not exceed the total amount of rental reduction during such rental concession period. Details of the transaction were announced by the Company on 26 June 2023.

The aggregate annual cap of the above transactions for the year ended 31 March 2024 is RMB16,392,000. The aggregate value for the year ended 31 March 2024 per books and records of Xiamen JV is RMB15,907,000.

The Independent Non-Executive Directors have reviewed and confirmed that the above continuing connected transactions have been entered into in the ordinary and usual course of business of the Group, on normal commercial terms and in accordance with the relevant agreements governing such transactions on terms that are fair and reasonable and in the interests of the Company and its shareholders as a whole.

Pursuant to Rule 14A.56 of the Listing Rules, the auditor of the Company was engaged to report on the Group's continuing connected transactions in accordance with Hong Kong Standard on Assurance Engagements 3000 (Revised) "Assurance Engagements Other than Audits or Reviews of Historical Financial Information" and with reference to Practice Note 740 (Revised) "Auditor's Letter on Continuing Connected Transactions under the Hong Kong Listing Rules" issued by the Hong Kong Institute of Certified Public Accountants. The auditor has issued their unqualified letter containing his findings and conclusions in respect of the disclosed continuing connected transactions, confirming that (i) nothing has come to their attention that causes the auditor to believe that the disclosed continuing connected transactions have not been approved by the Board; (ii) for transactions involving the provision of goods or services by the Group, nothing has come to their attention that causes the auditor to believe that the transactions were not, in all material respects, in accordance with the pricing policies of the Group; (iii) nothing has come to their attention that causes the auditor to believe that the transactions were not entered into, in all material respects, in accordance with the relevant agreements governing such transactions; and (iv) with respect to the aggregate amounts of the disclosed continuing connected transactions, nothing has come to their attention that causes the auditor to believe that the amounts have exceeded the annual caps as disclosed in the annual capes at disclosed in the annual cape and disclosed in the annual cape a

Sufficiency of public float

Based on the information that is publicly available to the Company and within the knowledge of the Directors, the Company has maintained a sufficient public float of the Company's securities as required under the Listing Rules throughout the year ended 31 March 2024 and up to the date of this report.

Auditor

The consolidated financial statements have been audited by PricewaterhouseCoopers who retire and, being eligible, offer themselves for re-appointment.

On behalf of the Board of


Chuang's China Investments Limited

Edwin Chuang Ka Fung

Managing Director

Hong Kong, 26 June 2024





Independent Auditor's Report



羅兵咸永道

To the Shareholders of Chuang's China Investments Limited (Incorporated in Bermuda with limited liability)

Opinion

What we have audited

The consolidated financial statements of Chuang's China Investments Limited (the "Company") and its subsidiaries (the "Group"), which are set out on pages 98 to 186, comprise:

- the consolidated balance sheet as at 31 March 2024;
- the consolidated income statement for the year then ended;
- the consolidated statement of comprehensive income for the year then ended;
- the consolidated cash flow statement for the year then ended;
- the consolidated statement of changes in equity for the year then ended; and
- the notes to the consolidated financial statements, comprising material accounting policy information and other explanatory information.

Our opinion

In our opinion, the consolidated financial statements give a true and fair view of the consolidated financial position of the Group as at 31 March 2024, and of its consolidated financial performance and its consolidated cash flows for the year then ended in accordance with Hong Kong Financial Reporting Standards ("HKFRSs") issued by the Hong Kong Institute of Certified Public Accountants ("HKICPA") and have been properly prepared in compliance with the disclosure requirements of the Hong Kong Companies Ordinance.

Basis for Opinion

We conducted our audit in accordance with Hong Kong Standards on Auditing ("HKSAs") issued by the HKICPA. Our responsibilities under those standards are further described in the Auditor's Responsibilities for the Audit of the Consolidated Financial Statements section of our report.

We believe that the audit evidence we have obtained is sufficient and appropriate to provide a basis for our opinion.

Independence

We are independent of the Group in accordance with the HKICPA's Code of Ethics for Professional Accountants ("the Code"), and we have fulfilled our other ethical responsibilities in accordance with the Code.

 $\label{lem:price} Price waterhouse Coopers, 22/F, Prince's Building, Central, Hong Kong \\ T: +852\ 2289\ 8888, F: +852\ 2810\ 9888, www.pwchk.com$

Key Audit Matters

Key audit matters are those matters that, in our professional judgment, were of most significance in our audit of the consolidated financial statements of the current period. These matters were addressed in the context of our audit of the consolidated financial statements as a whole, and in forming our opinion thereon, and we do not provide a separate opinion on these matters.

Key audit matters identified in our audit are summarized as follows:

- Valuation of investment properties; and
- Recoverability of properties for/under development, properties for sale and cemetery assets.

Key Audit Matter

Valuation of investment properties

Refer to Notes 4(a), 16, and 21 to the consolidated financial statements

As at 31 March 2024, the investment properties held by the Group's subsidiaries were carried at fair value of HK\$1,063 million and the Group's proportionate share of fair value of investment properties was HK\$246 million in the interest in a joint venture. Net fair value change in investment properties held by subsidiaries amounting to loss of HK\$76 million was recorded in the consolidated income statement during the year ended 31 March 2024. The Group's investment property portfolio comprises commercial and residential properties in Hong Kong, the People's Republic of China and Malaysia.

How our audit addressed the Key Audit Matter

Our procedures in relation to the key assumptions used in management's valuation of investment properties held by the Group's subsidiaries and a joint venture included:

- Understanding management's controls and processes for determining the valuation of investment properties and assessing the inherent risk of material misstatement by considering the degree of estimation uncertainty and the judgments involved in determining assumptions to be applied.
- Evaluating the independent valuers' competence, capabilities and objectivity.
- Obtaining the valuation reports and meeting with the independent valuers to discuss the valuation methodologies applied.
- Checking the accuracy of the input data used by the independent valuers in the valuation of properties, on a sample basis, including rental rates and lease terms from existing tenancies, by agreeing them to underlying agreements with the tenants and management's record.

Key Audit Matters (continued)

Key Audit Matter

Valuation of investment properties (continued)

Management has engaged independent valuers to determine the valuation of the Group's investment properties held by the Group's subsidiaries and a joint venture as at 31 March 2024.

The valuation was arrived at using the income capitalization method by considering the capitalized income derived from existing tenancies and the reversionary potential, including capitalization rates and prevailing market rents, of the properties, and wherever appropriate, the direct comparison method by reference to market evidence of recent transaction prices of comparable properties.

Due to the existence of inherent estimation uncertainty on significant judgments and estimates of the assumptions involved in the valuation of investment properties held by the Group's subsidiaries and a joint venture, we considered this a key audit matter.

How our audit addressed the Key Audit Matter

- Assessing the appropriateness of the key assumptions used in the valuation of properties by comparing prevailing market yields for capitalization rates, prevailing market rents of leasing transactions of comparable properties and recent market transaction prices of properties with comparable locations, where appropriate.
- Involving our internal valuation expert in assessing the valuations and the key assumptions of certain selected investment properties with the valuers.
- Evaluating the appropriateness of the related disclosures made in the consolidated financial statements.

Based on the procedures performed, we found the key assumptions used in management's valuation of investment properties were supported by the available evidence.

Key Audit Matters (continued)

Key Audit Matter

Recoverability of properties for/under development, properties for sale and cemetery assets

Refer to Notes 4(c), 18, 19 and 24 to the consolidated financial statements

The Group had HK\$136 million, HK\$652 million and HK\$990 million of properties for/under development, properties for sale and cemetery assets respectively as at 31 March 2024.

Management assessed the recoverability of properties for/under development, properties for sale and cemetery assets based on an estimation of the net realizable value of the underlying properties and cemetery assets. This involves estimation of anticipated costs to completion based on existing plans for properties for/under development and cemetery assets and applicable variable selling expenses and expected future sales prices based on prevailing market conditions such as current market prices of properties and cemetery assets with comparable conditions and locations or reference to the valuation reports from the independent valuers, if applicable.

If the actual net realizable values of the underlying stock of properties and cemetery assets are significantly different from those values estimated as a result of changes in market condition and/or significant variation in the budgeted development costs, material reversal of or provision for net realizable value may result.

How our audit addressed the Key Audit Matter

Our procedures in relation to management's assessment of recoverability of properties for/under development, properties for sale and cemetery assets (the "properties") included:

- Understanding management's controls and processes for determining the net realizable value of the properties and assessing the inherent risk of material misstatement by considering the degree of estimation uncertainty and the judgments involved in determining key assumptions to be applied.
- Testing the key controls around the construction cycle of the properties with particular focus on, but not limited to, controls over cost budgeting and periodic review, sources of net realizable value assessment data and calculation of provision.
- Evaluating the independent valuers' competence, capabilities and objectivity, where applicable.
- Obtaining the valuation reports and meeting with the independent valuers to discuss the valuation methodologies for properties, where applicable.

Key Audit Matters (continued)

Key Audit Matter

Recoverability of properties for/under development, properties for sale and cemetery assets (continued)

Due to the existence of inherent estimation uncertainty on the net realizable values and management judgment, we considered this a key audit matter.

How our audit addressed the Key Audit Matter

- Assessing the reasonableness of key assumptions and estimates in management's assessment, on a sample of properties selected, including:
 - expected future sales prices which we compared to contracted sales prices of the underlying properties or current market prices of properties with comparable locations, where applicable;
 - anticipated costs to completion which we compared to latest approved budgets on total construction costs and checked to supporting documentation such as quantity surveyor reports and signed contracts, where applicable.
- Evaluating the appropriateness of the related disclosures made in the consolidated financial statements.

Based on the procedures performed, we found the key assumptions used in management's assessment of recoverability of the properties were supported by the available evidence.

Other Information

The directors of the Company are responsible for the other information. The other information comprises all of the information included in the annual report other than the consolidated financial statements and our auditor's report thereon.

Our opinion on the consolidated financial statements does not cover the other information and we do not express any form of assurance conclusion thereon.

In connection with our audit of the consolidated financial statements, our responsibility is to read the other information and, in doing so, consider whether the other information is materially inconsistent with the consolidated financial statements or our knowledge obtained in the audit, or otherwise appears to be materially misstated.

If, based on the work we have performed, we conclude that there is a material misstatement of this other information, we are required to report that fact. We have nothing to report in this regard.

Responsibilities of Directors and the Audit Committee for the Consolidated Financial Statements

The directors of the Company are responsible for the preparation of the consolidated financial statements that give a true and fair view in accordance with HKFRSs issued by the HKICPA and the disclosure requirements of the Hong Kong Companies Ordinance, and for such internal control as the directors determine is necessary to enable the preparation of consolidated financial statements that are free from material misstatement, whether due to fraud or error.

In preparing the consolidated financial statements, the directors are responsible for assessing the Group's ability to continue as a going concern, disclosing, as applicable, matters related to going concern and using the going concern basis of accounting unless the directors either intend to liquidate the Group or to cease operations, or have no realistic alternative but to do so.

The audit committee is responsible for overseeing the Group's financial reporting process.

Auditor's Responsibilities for the Audit of the Consolidated Financial Statements

Our objectives are to obtain reasonable assurance about whether the consolidated financial statements as a whole are free from material misstatement, whether due to fraud or error, and to issue an auditor's report that includes our opinion. We report our opinion solely to you, as a body, in accordance with Section 90 of the Companies Act 1981 of Bermuda, and for no other purpose. We do not assume responsibility towards or accept liability to any other person for the contents of this report. Reasonable assurance is a high level of assurance, but is not a guarantee that an audit conducted in accordance with HKSAs will always detect a material misstatement when it exists. Misstatements can arise from fraud or error and are considered material if, individually or in the aggregate, they could reasonably be expected to influence the economic decisions of users taken on the basis of these consolidated financial statements.

As part of an audit in accordance with HKSAs, we exercise professional judgment and maintain professional scepticism throughout the audit. We also:

- Identify and assess the risks of material misstatement of the consolidated financial statements, whether due to fraud or error, design and perform audit procedures responsive to those risks, and obtain audit evidence that is sufficient and appropriate to provide a basis for our opinion. The risk of not detecting a material misstatement resulting from fraud is higher than for one resulting from error, as fraud may involve collusion, forgery, intentional omissions, misrepresentations, or the override of internal control.
- Obtain an understanding of internal control relevant to the audit in order to design audit procedures that
 are appropriate in the circumstances, but not for the purpose of expressing an opinion on the effectiveness
 of the Group's internal control.
- Evaluate the appropriateness of accounting policies used and the reasonableness of accounting estimates and related disclosures made by the directors.
- Conclude on the appropriateness of the directors' use of the going concern basis of accounting and, based on the audit evidence obtained, whether a material uncertainty exists related to events or conditions that may cast significant doubt on the Group's ability to continue as a going concern. If we conclude that a material uncertainty exists, we are required to draw attention in our auditor's report to the related disclosures in the consolidated financial statements or, if such disclosures are inadequate, to modify our opinion. Our conclusions are based on the audit evidence obtained up to the date of our auditor's report. However, future events or conditions may cause the Group to cease to continue as a going concern.
- Evaluate the overall presentation, structure and content of the consolidated financial statements, including the disclosures, and whether the consolidated financial statements represent the underlying transactions and events in a manner that achieves fair presentation.

Auditor's Responsibilities for the Audit of the Consolidated Financial Statements (continued)

Obtain sufficient appropriate audit evidence regarding the financial information of the entities or business
activities within the Group to express an opinion on the consolidated financial statements. We are
responsible for the direction, supervision and performance of the group audit. We remain solely
responsible for our audit opinion.

We communicate with the audit committee regarding, among other matters, the planned scope and timing of the audit and significant audit findings, including any significant deficiencies in internal control that we identify during our audit.

We also provide the audit committee with a statement that we have complied with relevant ethical requirements regarding independence, and to communicate with them all relationships and other matters that may reasonably be thought to bear on our independence, and where applicable, actions taken to eliminate threats or safeguards applied.

From the matters communicated with the audit committee, we determine those matters that were of most significance in the audit of the consolidated financial statements of the current period and are therefore the key audit matters. We describe these matters in our auditor's report unless law or regulation precludes public disclosure about the matter or when, in extremely rare circumstances, we determine that a matter should not be communicated in our report because the adverse consequences of doing so would reasonably be expected to outweigh the public interest benefits of such communication.

The engagement partner on the audit resulting in this independent auditor's report is Tsang Nga Kwan.

PricewaterhouseCoopers

Certified Public Accountants

Hong Kong, 26 June 2024

(If there is any inconsistency between the English and Chinese versions of this independent auditor's report, the English version shall prevail.)

Consolidated Income Statement

For the year ended 31 March 2024

| | Note | 2024 HK\$'000 | 2023 HK\$'000 |
|---|------|------------------|------------------|
| Revenues | 5 | 110,499 | 63,010 |
| Cost of sales | | (207,558) | (104,111) |
| Gross loss | | (97,059) | (41,101) |
| Other income and net loss | 7A | (57,329) | (65,822) |
| Loss on disposal of subsidiaries | 7B | - | (45,739) |
| Selling and marketing expenses | | (25,344) | (12,782) |
| Administrative and other operating expenses | | (82,677) | (82,798) |
| Change in fair value of investment properties | 16 | (76,084) | (78,875) |
| Operating loss | 8 | (338,493) | (327,117) |
| Finance costs | 10 | (6,170) | (23,414) |
| Share of result of a joint venture | 21 | 11,609 | 43 |
| Loss before taxation | | (333,054) | (350,488) |
| Taxation credit | 12 | 10,011 | 17,822 |
| Loss for the year | | (323,043) | (332,666) |
| Attributable to: | | | |
| Equity holders | | (320,738) | (328,687) |
| Non-controlling interests | | (2,305) | (3,979) |
| | | (323,043) | (332,666) |
| | | HK cents | HK cents |
| Loss per share (basic and diluted) | 14 | (13.67) | (14.00) |

Consolidated Statement of Comprehensive Income

For the year ended 31 March 2024

| | 2024 HK\$'000 | 2023 HK\$'000 |
|---|----------------------------|--------------------------------|
| Loss for the year | (323,043) | (332,666) |
| Other comprehensive income: Items that had been/may be reclassified subsequently to profit and loss: | | |
| Net exchange differences Share of exchange reserve of a joint venture Realization of exchange reserve upon disposal of subsidiaries | (120,065) (13,178) – | (180,471) (18,123) 6,002 |
| Total other comprehensive loss that had been/may be reclassified subsequently to profit and loss | (133,243) | (192,592) |
| Item that may not be reclassified subsequently to profit and loss: Change in fair value of financial assets at fair value through other comprehensive income | (19,744) | (11,522) |
| Total other comprehensive loss for the year | (152,987) | (204,114) |
| Total comprehensive loss for the year | (476,030) | (536,780) |
| Total comprehensive loss attributable to: Equity holders Non-controlling interests | (465,323) (10,707) | (516,287) (20,493) |
| | (476,030) | (536,780) |

Consolidated Balance Sheet

As at 31 March 2024

| | | 2024 | 2023 |
|---|-------|-----------|-----------|
| | Note | HK\$'000 | HK\$'000 |
| Non-current assets | | | |
| Property, plant and equipment | 15 | 23,337 | 31,152 |
| Investment properties | 16 | 1,062,744 | 1,210,926 |
| Right-of-use assets | 17(a) | 1,335 | 3,243 |
| Properties for/under development | 18 | 135,750 | 143,442 |
| Cemetery assets | 19 | 273,033 | 291,099 |
| Joint venture | 21 | 319,645 | 321,678 |
| Financial assets at fair value through other comprehensive income | 22 | 123,226 | 143,017 |
| Loans and receivables and other deposits | 23 | 219,910 | 233,633 |
| | | 2,158,980 | 2,378,190 |
| Current assets | | | |
| Properties for sale | 24 | 652,354 | 672,257 |
| Cemetery assets | 19 | 716,846 | 752,954 |
| Inventories | 25 | 49,795 | 49,795 |
| Debtors and prepayments | 26 | 26,830 | 52,299 |
| Financial assets at fair value through profit or loss | 27 | 159,261 | 234,418 |
| Cash and bank balances | 28 | 920,141 | 1,239,494 |
| | | 2,525,227 | 3,001,217 |
| Investment property held for sale | 29 | 10,780 | _ |
| | | 2,536,007 | 3,001,217 |
| Current liabilities | | | |
| Creditors and accruals | 30 | 246,642 | 244,015 |
| Current portion of long-term bank borrowings | 33 | 494,473 | 482,941 |
| Taxation payable | | 33,294 | 36,008 |
| | | 774,409 | 762,964 |
| Liability held for sale | 29 | 1,860 | - |
| | | 776,269 | 762,964 |
| Net current assets | | 1,759,738 | 2,238,253 |
| Total assets less current liabilities | | 3,918,718 | 4,616,443 |

| | | 2024 | 2023 |
|---|------|-----------|-----------|
| | Note | HK\$'000 | HK\$'000 |
| Equity | | | |
| Share capital | 31 | 117,352 | 117,352 |
| Reserves | 32 | 3,226,868 | 3,692,191 |
| Shareholders' funds | | 3,344,220 | 3,809,543 |
| Non-controlling interests | | 84,736 | 95,443 |
| Total equity | | 3,428,956 | 3,904,986 |
| Non-current liabilities | | | |
| Long-term bank borrowings | 33 | 157,788 | 343,299 |
| Deferred taxation liabilities | 34 | 252,911 | 287,270 |
| Loans and payables with non-controlling interests | 35 | 45,141 | 44,912 |
| Other non-current liabilities | | 33,922 | 35,976 |
| | | 489,762 | 711,457 |
| | | 3,918,718 | 4,616,443 |

Albert Chuang Ka Pun Director

Ann Li Mee Sum Director

Consolidated Cash Flow Statement

For the year ended 31 March 2024

| | Note | 2024 HK\$'000 | 2023 HK\$'000 |
|--|-------|------------------|------------------|
| Cash flows from operating activities | | | |
| Cash (used in)/from operations | 38(a) | (149,405) | 247,169 |
| Interest paid | . , | (41,764) | (49,287) |
| Tax paid | | (6,423) | (3,048) |
| Net cash (used in)/from operating activities | | (197,592) | 194,834 |
| Cash flows from investing activities | | | |
| Interest income received | | 38,147 | 27,824 |
| Dividend income received from financial assets | | | |
| at fair value through other comprehensive income | | 7,366 | 7,366 |
| Purchase of property, plant and equipment | | (137) | (3,274) |
| Additions to investment properties | | _ | (26) |
| Proceeds from disposal of financial assets at fair value | | | |
| through other comprehensive income | | _ | 39 |
| Proceeds from disposal of property, plant and equipment | | 673 | 220 |
| Net proceeds from disposal of subsidiaries, | | | |
| net of cash and bank balances disposed of | 38(d) | - | 144,638 |
| Decrease in amount due from a joint venture | | 352 | 366 |
| Increase in bank deposits maturing more than three months | | | |
| from date of placement | | (68,040) | (46,199) |
| Net cash (used in)/from investing activities | | (21,639) | 130,954 |
| Cash flows from financing activities | | | |
| New bank borrowings | 38(b) | 86,766 | 223,106 |
| Repayment of bank borrowings | 38(b) | (251,745) | (646,731) |
| Dividends paid to shareholders | | - | (234,704) |
| Change in loans and payables with non-controlling interests, net | 38(b) | 65 | 70 |
| Lease payments | 38(b) | (1,847) | (3,650) |
| Net cash used in financing activities | | (166,761) | (661,909) |
| Net decrease in cash and cash equivalents | | (385,992) | (336,121) |
| Cash and cash equivalents at the beginning of the year | | 1,188,639 | 1,520,273 |
| Exchange difference on cash and cash equivalents | | (1,401) | 4,487 |
| Cash and cash equivalents at the end of the year | 38(c) | 801,246 | 1,188,639 |

Consolidated Statement of Changes in Equity

For the year ended 31 March 2024

| | Attributable to equity holders of the Company | | | | | |
|--|---|-------------------------------|---------------------------------|------------------------------------|--|--------------------------|
| | Share capital HK\$'000 | Other reserves HK\$'000 | Retained profits HK\$'000 | Shareholders' funds HK\$'000 | Non- controlling interests HK\$'000 | Total HK\$'000 |
| At 1 April 2022 | 117,352 | 2,367,044 | 2,076,138 | 4,560,534 | 115,936 | 4,676,470 |
| Loss for the year | - | - | (328,687) | (328,687) | (3,979) | (332,666) |
| Other comprehensive income: Net exchange differences Share of exchange reserve of | - | (166,675) | - | (166,675) | (13,796) | (180,471) |
| a joint venture Realization of exchange reserve upon | _ | (15,405) | - | (15,405) | (2,718) | (18,123) |
| disposal of subsidiaries (note 38(d)) Change in fair value of financial assets at fair value through other | - | 6,002 | - | 6,002 | - | 6,002 |
| comprehensive income | _ | (11,522) | - | (11,522) | - | (11,522) |
| Total comprehensive loss for the year Realization of investment revaluation reserve upon disposal of financial assets at fair value through other | _ | (187,600) | (328,687) | (516,287) | (20,493) | (536,780) |
| comprehensive income Transactions with owners: | - | (11) | 11 | - | - | - |
| 2022 final dividend paid 2022 second special dividend paid | - | - | (46,941) (187,763) | (46,941) (187,763) | - | (46,941) (187,763) |
| At 31 March 2023 | 117,352 | 2,179,433 | 1,512,758 | 3,809,543 | 95,443 | 3,904,986 |
| Loss for the year Other comprehensive income: | _ | - | (320,738) | (320,738) | (2,305) | (323,043) |
| Net exchange differences Share of exchange reserve of | - | (113,640) | - | (113,640) | (6,425) | (120,065) |
| a joint venture Change in fair value of financial assets at fair value through other | - | (11,201) | - | (11,201) | (1,977) | (13,178) |
| comprehensive income | _ | (19,744) | - | (19,744) | - | (19,744) |
| Total comprehensive loss for the year | _ | (144,585) | (320,738) | (465,323) | (10,707) | (476,030) |
| At 31 March 2024 | 117,352 | 2,034,848 | 1,192,020 | 3,344,220 | 84,736 | 3,428,956 |

Notes to the Consolidated Financial Statements

For the year ended 31 March 2024

1. **General information**

Chuang's China Investments Limited (the "Company") is a limited liability company incorporated in Bermuda and listed on the Main Board of The Stock Exchange of Hong Kong Limited (the "Stock Exchange"). The address of its registered office is Clarendon House, 2 Church Street, Hamilton, HM 11, Bermuda and its principal place of business in Hong Kong is 25th Floor, Alexandra House, 18 Chater Road, Central.

As at 31 March 2024, the Company was a 61.15% owned subsidiary of Profit Stability Investments Limited, a company incorporated in the British Virgin Islands which is a wholly-owned subsidiary of Chuang's Consortium International Limited ("CCIL"), a limited liability company incorporated in Bermuda and listed on the Main Board of the Stock Exchange. The board of Directors (the "Board") regards CCIL as the ultimate holding company.

The principal activities of the Company and its subsidiaries (collectively as the "Group") are property development, investment and trading, hotel operation and management, development and operation of cemetery, sales of goods and merchandises (including art pieces), and securities investment and trading.

Summary of material accounting policies 2.

The material accounting policies adopted for the preparation of the consolidated financial statements are set out below, which have been consistently applied to all the years presented, unless otherwise stated.

Basis of preparation (a)

The consolidated financial statements have been prepared under the historical cost convention, as modified by the revaluation of investment properties, financial assets at fair value through other comprehensive income and financial assets at fair value through profit or loss at fair value, and in accordance with all applicable Hong Kong Financial Reporting Standards ("HKFRSs") issued by the Hong Kong Institute of Certified Public Accountants.

The preparation of the consolidated financial statements in conformity with HKFRSs requires the use of certain critical accounting estimates. It also requires management to exercise its judgment in the process of applying the accounting policies of the Group. The areas involving a higher degree of judgment or complexity, or areas where assumptions and estimates are significant to the consolidated financial statements, are disclosed in note 4.

Summary of material accounting policies (continued) 2.

Basis of preparation (continued) (a)

(i) Effect of adopting new standard, amendments to standards and practice statement

For the year ended 31 March 2024, the Group adopted the following new standard, amendments to standards and practice statement that are effective for the accounting periods beginning on or after 1 April 2023 and relevant to the operations of the Group:

HKAS 1 and HKFRS Practice Statement 2 (Amendments)

Disclosure of Accounting Policies

HKAS 8 (Amendment) HKAS 12 (Amendment) Definition of Accounting Estimates Deferred Tax related to Assets and Liabilities Arising

from a Single Transaction

HKAS 12 (Amendment)

International Tax Reform - Pillar Two Model Rules

HKFRS 17 and HKFRS 17

Insurance Contracts

(Amendment)

(Amendments)

(2020)

The Group has assessed the impact of the adoption of these new standard, amendments to standards and practice statement and considered that there was no significant impact on the Group's results and financial position nor any substantial changes in the Group's accounting policies and presentation of the consolidated financial statements.

(ii) Amendments to standards and interpretation that are not yet effective

The following amendments to standards and interpretation have been published which are mandatory for the Group's accounting periods beginning on or after 1 April 2024, but have not been early adopted by the Group:

Classification of Liabilities as Current or Non-current HKAS 1 (Amendment)

(effective from 1 January 2024)

HKAS 1 (Amendment) Non-current Liabilities with Covenants

(effective from 1 January 2024)

HKAS 7 and HKFRS 7 Supplier Finance Arrangements (Amendments) (effective from 1 January 2024) HKAS 21 (Amendment)

Lack of Exchangeability

(effective from 1 January 2025)

HKFRS 10 and HKAS 28 Sale or Contribution of Assets between an Investor

> and its Associate or Joint Venture (no mandatory effective date)

HKFRS 16 (Amendment) Lease Liability in a Sale and Leaseback

(effective from 1 January 2024)

Presentation of Financial Statements -Hong Kong Interpretation 5

Classification by the Borrower of a Term Loan that

Contains a Repayment on Demand Clause

(effective from 1 January 2024)

Summary of material accounting policies (continued) 2.

Basis of preparation (continued)

Amendments to standards and interpretation that are not yet effective (continued)

The Group will adopt the above amendments to standards and interpretation as and when they become effective. The Group has commenced a preliminary assessment of the likely impact of adopting the above amendments to standards and interpretation and expects the adoption will have no significant impact on the Group's results and financial position or any substantial changes in the Group's accounting policies and presentation of the consolidated financial statements. The Group will continue to assess the impact in more detail.

(b) Consolidation

The consolidated financial statements include the financial statements of the Company and its subsidiaries made up to 31 March and include the share of post-acquisition results and reserves of its associated companies and joint ventures attributable to the Group.

Results attributable to subsidiaries, associated companies and joint ventures acquired or disposed of during the financial period are included in the consolidated income statement from the date of acquisition or up to the date of disposal as applicable.

The gain or loss on disposal of subsidiaries, associated companies or joint ventures is calculated by reference to the share of net assets at the date of disposal including the attributable amount of goodwill not yet written off.

Subsidiaries (c)

A subsidiary is an entity (including a structured entity) over which the Group has control. The Group controls an entity when the Group is exposed to, or has rights to, variable returns from its involvement with the entity and has the ability to affect those returns through its power over the entity.

Subsidiaries are fully consolidated from the date on which control is transferred to the Group and are de-consolidated from the date that control ceases.

Intra-group transactions, balances and unrealized gains on transactions between group companies are eliminated. Unrealized losses are also eliminated unless the transaction provides evidence of an impairment of the transferred assets. When necessary, amounts reported by subsidiaries have been adjusted to conform with the Group's accounting policies.

Summary of material accounting policies (continued) 2.

(c) Subsidiaries (continued)

(i) **Business combinations**

The Group uses the acquisition method of accounting to account for business combinations. The consideration transferred for the acquisition of a subsidiary is the fair values of the assets transferred, the liabilities incurred to the former owners of the acquiree and the equity interests issued by the Group. The consideration transferred includes the fair value of any asset or liability resulting from a contingent consideration arrangement. Acquisition-related costs are expensed as incurred. Identifiable assets acquired and liabilities and contingent liabilities assumed in a business combination are measured initially at their fair values at the acquisition date. The Group recognizes any non-controlling interest in the acquiree on an acquisition-by-acquisition basis. Non-controlling interests in the acquiree that are present ownership interests and entitle their holders to a proportionate share of the entity's net assets in the event of liquidation are measured at either fair value or the present ownership interests' proportionate share in the recognized amounts of the acquiree's identifiable net assets. All other components of non-controlling interests are measured at their acquisition date fair values, unless another measurement basis is required by HKFRS.

If the business combination is achieved in stages, the acquisition-date carrying value of the acquirer's previously held equity interest in the acquiree is re-measured to fair value at the acquisition date; any gains or losses arising from such remeasurement are recognized in the consolidated income statement.

Any contingent consideration to be transferred by the Group is recognized at fair value at the acquisition date. Subsequent changes to the fair value of the contingent consideration that is deemed to be an asset or liability is recognized in accordance with HKFRS 9 either in the consolidated income statement or as a change to other comprehensive income. Contingent consideration that is classified as equity is not remeasured, and its subsequent settlement is accounted for within equity.

The excess of the consideration transferred, the amount of any non-controlling interest in the acquiree and the acquisition-date fair value of any previous equity interest in the acquiree over the fair value of the identifiable net assets acquired is recorded as goodwill. If the total of consideration transferred, non-controlling interest recognized and previously held interest measured is less than the fair value of the net assets of the subsidiary acquired in the case of a bargain purchase, the difference (negative goodwill) is recognized directly in the consolidated income statement.

Subsidiaries (continued)

(ii) Disposal of subsidiaries

When the Group ceases to have control, any retained interest in the subsidiary is remeasured to its fair value at the date when control is lost, with the change in carrying amount recognized in the consolidated income statement. The fair value is the initial carrying amount for the purpose of subsequently accounting for the retained interest as an associated company, a joint venture or a financial asset. In addition, any amounts previously recognized in other comprehensive income in respect of that subsidiary are accounted for as if the Group had directly disposed of the related assets or liabilities. This means that amounts previously recognized in other comprehensive income are reclassified to the consolidated income statement or transferred to another category of equity as specified/ permitted by applicable HKFRSs.

Separate financial statements

In the balance sheet of the Company, investments in subsidiaries are carried at cost less impairment losses. The results of subsidiaries are accounted for by the Company on the basis of dividend received and receivable.

Impairment testing of the investments in subsidiaries is required upon receiving a dividend from these investments if the dividend exceeds the total comprehensive income of the subsidiary in the period the dividend is declared or if the carrying amount of the investment in the separate financial statements exceeds the carrying amount in the consolidated financial statements of the investee's net assets including goodwill.

(d) Changes in ownership interests in subsidiaries without change of control

Transactions with non-controlling interests that do not result in a loss of control are accounted for as equity transactions - that is, as transactions with the owners of the subsidiary in their capacity as owners. The difference between the fair value of any consideration paid and the relevant share acquired of the carrying value of net assets of the subsidiary is recorded in equity. Gains or losses on disposals to non-controlling interests are also recorded in equity.

(e) Associated companies

An associated company is an entity over which the Group has significant influence but not control, generally accompanying a shareholding of between 20% and 50% of the voting rights.

Investments in associated companies are accounted for under the equity method of accounting. Under the equity method, the investments are initially recognized at cost, and the carrying amount is increased or decreased to recognize the investor's share of the profit or loss of the investee after the date of acquisition. The Group's investments in associated companies include goodwill identified on acquisition. Upon the acquisition of the ownership interest in an associated company, any difference between the cost of the associated company and the Group's share of the net fair value of the associated company's identifiable assets and liabilities is accounted for as goodwill.

If the ownership interest in an associated company is reduced but significant influence is retained, only a proportionate share of the amounts previously recognized in other comprehensive income are reclassified to the consolidated income statement where appropriate.

The share of post-acquisition profits or losses of associated companies attributable to the Group is recognized in the consolidated income statement, and the share of post-acquisition movements in other comprehensive income is recognized in other comprehensive income. The cumulative postacquisition movements are adjusted against the carrying amount of the investment. When the share of losses of the Group in an associated company equals or exceeds its interest in the associated company (which includes any long-term interests that, in substance, form part of the Group's net investment in the associated company), the Group does not recognize further losses, unless it has incurred legal or constructive obligations or made payments on behalf of the associated company.

The Group determines at each balance sheet date whether there is any objective evidence that the investment in associated company is impaired. If this is the case, the Group calculates the amount of impairment as the difference between the recoverable amount of the associated company and its carrying value and recognizes the amount adjacent to "share of results of associated companies" in the consolidated income statement.

Unrealized gains on transactions between the Group and its associated companies are eliminated to the extent of the interest in the associated companies held by the Group. Unrealized losses are also eliminated unless the transaction provides evidence of an impairment of the asset transferred. Accounting policies of associated companies have been changed where necessary to ensure consistency with the accounting policies adopted by the Group. Dilution gains and losses arising from investments in associated companies are recognized in the consolidated income statement.

(f) Joint arrangements

Investments in joint arrangements are classified as either joint operations or joint ventures depending on the contractual rights and obligations of each investor, rather than the legal structures of the joint arrangements. The Group has assessed the nature of its joint arrangements and applied HKFRS 11 in preparing the consolidated financial statements.

Joint operation

A joint arrangement which does not involve the establishment of a separate entity but involves the joint control and ownership by the Group and other parties of assets contributed to, or acquired for the purpose of, the joint arrangement is accounted for as a joint operation. The Group's share of joint operation and any liabilities incurred jointly with other joint operation partners are recognized and classified according to the nature of the relevant items. Income from the sale or use of the Group's share of the output of joint operation is recognized when it is probable that the economic benefits associated with the transaction will flow to the Group, while the Group's share of expenses in respect of joint operation is recognized as incurred.

Joint venture

Under the equity method of accounting, interests in joint ventures are initially recognized at cost and adjusted thereafter to recognize the Group's share of the post-acquisition profits or losses and movements in other comprehensive income. The Group's investments in joint ventures include goodwill identified on acquisition. Upon the acquisition of the ownership interest in a joint venture, any difference between the cost of the joint venture and the Group's share of the net fair value of the joint venture's identifiable assets and liabilities is accounted for as goodwill. When the Group's share of losses in a joint venture equals or exceeds its interest in the joint venture (which includes any long-term interests that, in substance, form part of the Group's net investment in the joint venture), the Group does not recognize further losses, unless it has incurred obligation or made payments on behalf of the joint venture.

Unrealized gains on transactions between the Group and its joint venture are eliminated to the extent of the interest in the joint venture held by the Group. Unrealized losses are also eliminated unless the transaction provides evidence of an impairment of the asset transferred. Accounting policies of joint venture have been changed where necessary to ensure consistency with the accounting policies adopted by the Group.

(a) Goodwill

Goodwill represents the excess of the cost of an acquisition over the fair value of the share of the net identifiable assets of the acquired subsidiaries, associated companies or joint ventures attributable to the Group at the effective date of acquisition, and in respect of an increase in holding in a subsidiary, it is regarded as a transaction with non-controlling interest. The cost of an acquisition is measured at the fair value of the assets given, equity instruments issued and liabilities incurred or assumed at the date of exchange.

Goodwill on acquisitions of subsidiaries is included in intangible assets while goodwill on acquisitions of associated companies or joint ventures is included in investments in associated companies or joint ventures respectively. If the cost of acquisition is less than the fair value of the net assets acquired, the difference is recognized directly in the consolidated income statement.

Goodwill is tested for impairment at least annually and whenever there is an indication for impairment, and is carried at cost less accumulated impairment losses. Impairment losses on goodwill are not reversed. Goodwill is allocated to cash-generating units for the purpose of impairment testing. The allocation is made to those cash-generating units or groups of cashgenerating units that are expected to benefit from the business combination in which the goodwill arose has been identified according to operating segment.

Impairment testing of the investments in subsidiaries, associated companies and joint ventures is required upon receiving dividends from these investments if the dividend exceeds the total comprehensive income of the subsidiaries, associated companies and joint ventures in the period the dividend is declared or if the carrying amount of the investments in the separate financial statements exceeds the carrying amount in the consolidated financial statements of the investee's net assets including goodwill.

(h) Property, plant and equipment

Property, plant and equipment are stated at historical cost less accumulated depreciation and impairment losses. Historical cost includes expenditure that is directly attributable to the acquisition of the assets. Subsequent costs are included in the carrying amount of the asset or recognized as a separate asset, as appropriate, only when it is probable that future economic benefits associated with the asset will flow to the Group and the cost of the asset can be measured reliably. The carrying amount of the replaced part is derecognized. All other repairs and maintenance costs are expensed in the consolidated income statement during the financial period in which they are incurred.

Depreciation of property, plant and equipment is calculated using the straight-line method to allocate their costs to their residual values over their estimated useful lives at the following annual rates:

Buildings 2% to 5% Furniture and fixtures 10% to 30% Other assets 10% to 30%

The residual values and useful lives of the assets are reviewed, and adjusted if appropriate, at each balance sheet date. Where the estimated recoverable amounts have declined below their carrying amounts, the carrying amounts are written down to their estimated recoverable amounts.

Gain or loss on disposal is determined as the difference between the net sales proceeds and the carrying amount of the relevant assets, and is recognized in the consolidated income statement.

(i) Investment properties

Properties that are held for long-term rental yields or for capital appreciation or both, and that are not occupied by the Group, are classified as investment properties. Investment properties also include properties that are being constructed or developed for future use as investment properties.

All leases that meet the definition of investment properties are classified as investment properties and measured at fair value.

Investment property is measured initially at its cost, including related transaction costs and borrowing costs. Borrowing costs incurred for the purpose of acquiring, constructing or producing a qualifying investment property are capitalized as part of its cost. Borrowing costs are capitalized while acquisition or construction is actively underway and will be ceased once the asset is substantially completed, or suspended if the development of the asset is suspended.

Investment properties (continued) (i)

Investment property that is obtained through a lease is measured initially at the lease liability amount adjusted for any lease payments made at or before the commencement date (less any lease incentives received), and any initial direct costs incurred by the Group.

After initial recognition, investment property is carried at fair value. Fair value is based on valuations carried out by professional valuers who hold recognized and relevant professional qualifications and have recent experience in the location and category of the investment property being valued. These valuations form the basis of the carrying amounts in the consolidated financial statements. Investment property that is being redeveloped for continuing use as investment property or for which the market has become less active continues to be measured at fair value.

Fair value measurement on property under construction is only applied if the fair value is considered to be reliably measurable.

It may sometimes be difficult to determine reliably the fair value of the investment property under construction. In order to evaluate whether the fair value of an investment property under construction can be determined reliably, management considers the following factors, among others:

- The provisions of the construction contract
- The stage of completion
- Whether the project/property is standard (typical for the market) or non-standard
- The level of reliability of cash inflows after completion
- The development risk specific to the property
- Past experience with similar constructions
- Status of construction permits

The fair value of investment property reflects, among other things, rental income from current leases and assumptions about rental income from future leases in the light of current market conditions. The fair value also reflects, on a similar basis, any cash outflows that could be expected in respect of the property. Some of those outflows are recognized as liabilities, including lease liabilities in respect of right-of-use assets classified as investment property; others, including contingent rent payments, are not recognized in the consolidated financial statements. The fair value of investment property also reflects the market values of comparable properties which have been recently transacted, adjusted for any qualitative differences that may affect the price such as location, floor area, quality and the finishes of the building and other related factors.

Investment properties (continued) (i)

Subsequent expenditure is capitalized to the carrying amount of the property only when it is probable that future economic benefits associated with the property will flow to the Group and the cost can be measured reliably. All other repairs and maintenance costs are expensed in the consolidated income statement during the financial period in which they are incurred.

Changes in fair values of investment properties are recognized in the consolidated income statement. Investment property is derecognized either when it has been disposed of or when the investment property is permanently withdrawn from use and no future economic benefit is expected from its disposal.

Investment properties under construction have been valued at the balance sheet date. All fair value gains or losses are recognized in the consolidated income statement as fair value gains or losses.

If an investment property becomes owner-occupied, it is reclassified as property, plant and equipment. Its fair value at the date of reclassification becomes its cost for subsequent accounting purposes.

Where an investment property undergoes a change in use, evidenced by commencement of development with a view to sale, the property is transferred to inventories. A property's deemed cost for subsequent accounting as inventories is its fair value at the date of change in use.

If an owner-occupied property becomes an investment property because its use has changed, any difference resulting from the carrying amount and the fair value of this property at the date of transfer is recognized in other comprehensive income as revaluation reserve of property, plant and equipment. However, if the fair value gives rise to a reversal of a previous impairment, this amount is recognized in the consolidated income statement. This revaluation reserve shall remain and be transferred to retained profits upon disposal of this property.

If a property for/under development or a property for sale becomes an investment property when there is a change in use, any difference resulting from the fair value of the property at that date and its previous carrying amount is recognized in the consolidated income statement.

The investment properties are classified under non-current assets except for those properties which are expected to be disposed of within one year and are classified under current assets. Investment properties are reclassified as assets of disposal group held for sale when their carrying amount is to be recovered principally through a sale transaction and a sale is considered highly probable.

(j) Cemetery assets

Cost of cemetery assets comprises right-of-use assets and costs of development expenditures incurred for the grave plots and niches for cremation urns. Cemetery assets are classified as current assets unless the construction period of the relevant grave plots or niches for cremation urns is expected to complete beyond the normal operating cycle.

Grave plots and niches for cremation urns are stated at the lower of cost and net realizable value. Net realizable value represents the estimated selling price for cemetery assets less all estimated costs of completion and applicable variable selling expenses.

(k) Properties for/under development

Properties for/under development are stated at the lower of cost and net realizable value. Costs include right-of-use assets, development and construction expenditures incurred and any borrowing costs capitalized and other direct costs attributable to the development. Net realizable value is determined on the basis of anticipated sales proceeds less applicable variable selling expenses and costs to complete.

Properties for/under development are classified as properties for sale under current assets unless the construction period of the relevant development project is expected to complete beyond the normal operating cycle.

(|)Properties for sale

Properties for sale which include properties under development (note 2(k)) and completed properties are classified under current assets and comprise right-of-use assets, development and construction expenditures, any borrowing costs capitalized and other direct costs attributable to the development. Properties for sale are carried at the lower of cost and net realizable value. Net realizable value is determined on the basis of anticipated sales proceeds less applicable variable selling expenses and costs to complete.

(m) Financial assets

Classification (i)

The Group classifies its financial assets in the measurement categories of those to be measured subsequently at fair value (either through other comprehensive income ("OCI") or through profit or loss) and those to be measured at amortized cost.

The classification depends on the Group's business model for managing the financial assets and the contractual terms of the cash flows.

For assets measured at fair value, gains and losses will either be recorded in OCI or profit or loss. For investments in equity instruments that are not held for trading, this will depend on whether the Group has made an irrevocable election at the time of initial recognition to account for the equity investment at fair value through other comprehensive income ("FVOCI").

The Group reclassifies debt investments when and only when its business model for managing those assets changes.

Recognition and derecognition (ii)

Regular purchases and sales of financial assets are recognized on trade-date, the date on which the Group commits to purchase or sell the asset. Financial assets are derecognized when the rights to receive cash flows from the financial assets have expired or have been transferred and the Group has transferred substantially all the risks and rewards of ownership.

(iii) Measurement

At initial recognition, the Group measures a financial asset at its fair value plus, in the case of a financial asset not at fair value through profit or loss ("FVPL"), transaction costs that are directly attributable to the acquisition of the financial asset. Transaction costs of financial assets carried at FVPL are expensed in consolidated income statement.

Financial assets with embedded derivatives are considered in their entirety when determining whether their cash flows are solely payment of principal and interest.

(m) Financial assets (continued)

(iii) Measurement (continued)

Debt instruments

Subsequent measurement of debt instruments depends on the Group's business model for managing the asset and the cash flow characteristics of the asset. There are three measurement categories into which the Group classifies its debt instruments:

- Amortized cost: Assets that are held for collection of contractual cash flows where those cash flows represent solely payments of principal and interest are measured at amortized cost. Interest income from these financial assets is included in the consolidated income statement using the effective interest rate method. Any gain or loss arising on derecognition is recognized directly in consolidated income statement and presented in other income and net gains/losses together with foreign exchange gains and losses. Impairment losses, if material, are presented as separate line item in the consolidated income statement.
- FVOCI: Assets that are held for collection of contractual cash flows and for selling the financial assets, where the assets' cash flows represent solely payments of principal and interest, are measured at FVOCI. Movements in the carrying amount are taken through OCI, except for the recognition of impairment gains or losses, interest income and foreign exchange gains and losses which are recognized in consolidated income statement. When the financial asset is derecognized, the cumulative gain or loss previously recognized in OCI is reclassified from equity to profit or loss and recognized in other income and net gains/losses. Interest income from these financial assets is included in other income and net gains/losses using the effective interest rate method. Foreign exchange gains and losses are presented in other income and net gains/losses and impairment losses, if material, are presented as separate line item in the consolidated income statement.
- FVPL: Assets that do not meet the criteria for amortized cost or FVOCI are measured at FVPL. A gain or loss on a debt investment that is subsequently measured at FVPL is recognized in consolidated income statement.

Equity instruments

The Group subsequently measures all equity investments at fair value. Where the Group's management has elected to present fair value gains and losses on equity investments in OCI, there is no subsequent reclassification of fair value gains and losses to profit or loss following the derecognition of the investment. Dividends from such investments continue to be recognized in consolidated income statement when the Group's right to receive payments is established.

(n) Impairment of financial assets

The Group assesses on a forward looking basis the expected credit losses ("ECL") associated with its debt instruments carried at amortized cost and FVOCI. The impairment methodology applied depends on whether there has been a significant increase in credit risk.

For trade debtors, the Group applies the simplified approach permitted by HKFRS 9, which requires expected lifetime losses to be recognized from initial recognition of the receivables.

The Group's other financial assets carried at amortized cost include loans and receivables, other receivables and amount due from a joint venture. The impairment loss of other financial assets carried at amortized cost is measured based on twelve months expected credit loss. The twelve months expected credit loss is the portion of lifetime expected credit loss that results from default events on a financial instrument that are possible within twelve months after the reporting date. However, when there has been a significant increase in credit risk since origination, the allowance will be based on the lifetime expected credit loss.

(o) Offsetting financial instruments

Financial assets and liabilities are offset and the net amount is reported in the balance sheet when there is a legally enforceable right to offset the recognized amounts and there is an intention to settle on a net basis or realize the asset and settle the liability simultaneously. The legally enforceable right must not be contingent on future events and must be enforceable in the normal course of business and in the event of default, insolvency or bankruptcy of the company or the counterparty.

(p) Inventories

Inventories, which mainly comprise merchandises and art pieces, are stated at the lower of cost and net realizable value. Cost is calculated on the specific identification basis. The cost of inventory includes expenditure that is directly attributable to the acquisition of the asset. Net realizable value is the estimated selling price in the ordinary course of business less applicable variable selling expenses.

(g) Trade and other debtors

Trade and other debtors are amounts due from customers for properties and goods and merchandises sold or services performed in the ordinary course of business. If collection of trade and other debtors is expected within one year or less (or in the normal operating cycle of the business if longer), they are classified as current assets. If not, they are presented as non-current assets.

Trade and other debtors are recognized initially at the amount of consideration that is unconditional and subsequently measured at amortized cost using the effective interest method, less provision for impairment, as the Group holds the trade and other debtors with the objective to collect the contractual cash flows and those cash flows represent solely payments of principal and interest. The Group's impairment policies are set out in note 2(n). The carrying amount of trade and other debtors is reduced through the use of an allowance account and the amount of the provision is recognized in the consolidated income statement within administrative and other operating expenses. When a debtor is uncollectible, it is written off against the allowance account for trade and other debtors. Subsequent recoveries of amounts previously written off are credited in the consolidated income statement.

(r) Impairment of non-financial assets

Assets are reviewed for impairment whenever events or changes in circumstances indicate that the carrying amount may not be recoverable. An impairment loss is recognized for the amount by which the carrying amount of the asset exceeds its recoverable amount, which is the higher of the fair value of an asset less costs to sell and value-in-use. For the purpose of assessing impairment, assets are grouped at the lowest levels for which there are separately identifiable cash flows (cashgenerating units). Assets other than goodwill that suffered an impairment are reviewed for possible reversal of the impairment at each balance sheet date.

Creditors and accruals (s)

Creditors and accruals are obligations to pay for goods or merchandises or services that have been acquired in the ordinary course of business from suppliers. Creditors and accruals are classified as current liabilities if payment is due within one year or less (or in the normal operating cycle of the business if longer). If not, they are presented as non-current liabilities.

Creditors and accruals are recognized initially at fair value and subsequently measured at amortized cost using the effective interest method.

(t) **Provisions**

Provisions are recognized when there is a present legal or constructive obligation as a result of past events, and it is probable that an outflow of resources will be required to settle the obligation, and a reliable estimate of the amount can be made. Where a provision is expected to be reimbursed, the reimbursement is recognized as a separate asset but only when the reimbursement is virtually certain. Restructuring provisions comprise lease termination penalties and employee termination payments. Provisions are not recognized for future operating losses.

Where there are a number of similar obligations, the likelihood that an outflow will be required in settlement is determined by considering the class of obligations as a whole. A provision is recognized even if the likelihood of an outflow with respect to any one item included in the same class of obligations may be small.

Provisions are measured at the present value of the expenditures expected to be required to settle the obligation using a pre-tax rate that reflects current market assessments of the time value of money and the risks specific to the obligation. The increase in the provision due to passage of time is recognized as interest expense.

(u) Share capital

Ordinary shares are classified as equity.

Incremental costs directly attributable to the issue of new shares or options are shown in equity as a deduction, net of tax, from the proceeds.

Where any group company purchases the Company's equity share capital, the consideration paid, including any directly attributable incremental costs (net of income taxes) is deducted from equity attributable to owners of the Company. Where such ordinary shares are subsequently reissued, any consideration received, net of any directly attributable incremental transaction costs and the related income tax effects, is included in equity attributable to owners of the Company.

(v) Borrowings

Borrowings are recognized initially at fair value, net of transaction costs incurred. Transaction costs are incremental costs that are directly attributable to the acquisition, issue or disposal of a financial liability, including fees and commissions to agents, advisers, brokers and dealers, levies by regulatory agencies and securities exchanges, and transfer taxes and duties. Borrowings are subsequently stated at amortized cost; any difference between the proceeds, net of transaction costs, and the redemption value is recognized in the consolidated income statement over the period of the borrowings using the effective interest method.

Fees paid on the establishment of loan facilities are recognized as transaction costs of the loan to the extent that it is probable that some or all of the facilities will be drawn down. In this case, the fee is deferred until the drawdown occurs. To the extent there is no evidence that it is probable that some or all of the facilities will be drawn down, the fee is capitalized as a prepayment for liquidity services and amortized over the period of the facility to which it relates.

Borrowings are classified as current liabilities unless the Group has an unconditional right to defer settlement of the liability for at least twelve months after the balance sheet date.

(w) Current and deferred taxation

The tax expenses for the year comprise current and deferred taxes. Tax is recognized in the consolidated income statement, except to the extent that it relates to items recognized in other comprehensive income or directly in equity. In this case, the tax is also recognized in other comprehensive income or directly in equity respectively.

The current income tax charge is calculated on the basis of the tax laws enacted or substantively enacted at the balance sheet date in the countries where the Group, its associated companies and joint ventures operate and generate taxable income. Management periodically evaluates positions taken in tax returns with respect to situations in which applicable tax regulation is subject to interpretation. It establishes provisions where appropriate on the basis of amounts expected to be payable to the tax authorities.

Deferred taxation is recognized, using the liability method, on temporary differences arising between the tax bases of assets and liabilities and their carrying amounts in the consolidated financial statements. However, deferred taxation liabilities are not recognized if they arise from the initial recognition of goodwill, the deferred taxation is not accounted for if it arises from initial recognition of an asset or liability in a transaction other than a business combination that at the time of the transaction affects neither accounting nor taxable profit or loss. Deferred tax is determined using tax rates and laws that have been enacted or substantively enacted at the balance sheet date and are expected to apply when the related deferred income tax asset is realized or the deferred income tax liability is settled.

(w) Current and deferred taxation (continued)

Deferred taxation assets are recognized to the extent that it is probable that future taxable profit will be available against which the temporary differences can be utilized.

Deferred taxation liabilities are provided on taxable temporary differences arising from investments in subsidiaries, associated companies and joint arrangements, except for deferred taxation liability where the timing of the reversal of the temporary difference is controlled by the Group and it is probable that the temporary difference will not reverse in the foreseeable future.

Deferred taxation assets are recognized on deductible temporary differences arising from investments in subsidiaries, associated companies and joint arrangements only to the extent that it is probable the temporary difference will reverse in the future and there is sufficient taxable profit available against which the temporary difference can be utilized.

Deferred taxation assets and liabilities are offset when there is a legally enforceable right to offset current tax assets against current tax liabilities and when the deferred taxation assets and liabilities relate to income taxes levied by the same taxation authority on either the taxable entity or different taxable entities where there is an intention to settle the balances on a net basis.

(x) Leases

Leases are recognized as a right-of-use asset and a corresponding liability at the date at which the leased asset is available for use by the Group.

Assets and liabilities arising from a lease are initially measured on a present value basis. Lease liabilities include the net present value of fixed payments (including in-substance fixed payments), less any lease incentives receivables.

The lease payments are discounted using the lessee's incremental borrowing rate.

Lease payments are allocated between the principal and finance cost. The finance cost is charged to the consolidated income statement over the lease period so as to produce a constant period rate of interest on the remaining balance of the liability for each period.

Right-of-use assets are measured at cost comprising the following:

- the amount of the initial measurement of lease liability, and
- any lease payments made at or before the commencement date less any lease incentives received.

(x) Leases (continued)

Right-of-use assets are generally depreciated over the shorter of the asset's useful life and the lease term on a straight-line basis.

When right-of-use assets meet the definition of investment properties, they are presented in investment properties, and are initially measured at cost and subsequently measured at fair value, in accordance with the Group's accounting policy.

The Group also has interests in land use rights for use in its operations. Lump sum payments were made upfront to acquire these land interests from their previous registered owners or governments in the jurisdictions where the land is located. There are no ongoing payments to be made under the term of the land leases, other than insignificant lease renewal costs or payments based on rateable value set by the relevant government authorities. These payments are stated at cost and are amortized over the term of the lease which includes the renewal period if the lease can be renewed by the Group without significant cost.

Payments associated with short-term leases are recognized on a straight-line basis as an expense in the consolidated income statement. Short-term leases are leases with a lease term of twelve months or less.

Lease liabilities are classified as non-current liabilities unless payments are made within twelve months from the end of the reporting period.

Rental income from operating leases where the Group is a lessor is recognized as income on a straight-line basis over the lease term (note 2(y)). Initial direct costs incurred in obtaining an operating lease are added to the carrying amount of the underlying asset and recognized as expense over the lease term on the same basis as rental income. The respective leased assets are included in the consolidated balance sheet based on their nature.

Revenue and income recognition

Revenue comprises the fair value of the consideration received or receivable for goods supplied, and is shown, net of value-added taxes, returns, rebates and discounts, allowances for credit and other revenue reducing factors.

Revenue is recognized when it is probable that future economic benefits will flow to the Group and specific criteria for each of the Group's activities as described below have been met. Estimates are based on historical results, taking into consideration the type of customers, the type of transactions and the specifics of each arrangement.

Revenue from sales of properties is recognized when or as the control of the asset is (i) transferred to the customer. Depending on the terms of the contract and laws that apply to the contract, control of the properties under development may transfer over time or at a point in time. If properties have no alternative use to the Group contractually and the Group has an enforceable right to payment from the customers for performance completed to date, the Group satisfies the performance obligation over time and therefore, recognizes revenue over time in accordance with the input method for measuring progress. Otherwise, revenue is recognized at a point in time when the customer obtains control of the completed property.

For property development and sales contract for which the control of the property is transferred at a point in time, revenue is recognized when the customer obtains the physical possession or the legal title of the completed property and the Group has present right to payment and the collection of the consideration is probable.

In determining the transaction price, the Group adjusts the promised amount of consideration for the effect of a financing component if it is significant.

Contract acquisition costs incurred to obtain contracts are capitalized and amortized when the related revenue is recognized.

- (ii) Rental income, net of incentives given to lessees, is recognized on a straight-line basis over the period of the respective leases.
- (iii) Sales of cemetery assets are recognized when the control of the asset is transferred to the customer, which are when the customer obtains the physical possession or the legal title of the relevant cemetery assets and the Group has present right to payment and the collection of the consideration is probable.

Revenue and income recognition (continued) (v)

- (iv) Sales of goods and merchandises are recognized when the control of the asset is transferred to the customer, which generally coincide with the time when goods and merchandises are delivered to the customers and legal title has been passed.
- (v) Gain or loss from securities investment and trading is recognized on the transaction date when the relevant sale and purchase contracts are entered into.
- Service and management fees are recognized when the services are rendered. (vi)
- Interest income is recognized on a time proportion basis, using the effective interest (vii) method, taking into account the principal amounts outstanding and the interest rates applicable.
- Dividend income is recognized when the right to receive payment is established. (viii)

Borrowing costs (Z)

Interest and related costs on borrowings attributable to the construction or acquisition of an asset that necessarily takes a substantial period of time to complete and prepare for its intended use or sale are capitalized as part of the cost of their assets. All other borrowing costs are charged to the consolidated income statement in the financial period in which they are incurred.

Investment income earned on the temporary investment of specific borrowings pending their expenditure on qualifying assets is deducted from the borrowing costs eligible for capitalization.

(aa) Employee benefits

Contributions to defined contribution retirement schemes such as the Mandatory Provident Fund Scheme in Hong Kong and the respective government employee retirement benefit schemes in the People's Republic of China (the "PRC") and other countries are charged to the consolidated income statement in the financial period to which the contributions relate. The Group has no further payment obligations once the contributions have been paid. Prepaid contributions are recognized as an asset to the extent that a cash refund or a reduction in the future payments is available.

Employee entitlements to annual leaves are recognized when they accrue to employees. A provision is made for the estimated liability for annual leave as a result of services rendered by employees up to the balance sheet date. Employee entitlements to sick and maternity leaves are not recognized until the time of leaves.

Provisions for bonus entitlements are recognized when the Group has a present legal or constructive obligation as a result of services rendered by employees and a reliable estimate of the obligation can be made. Such bonuses are payable within twelve months from the balance sheet date.

(ab) Cash and cash equivalents

Cash and cash equivalents comprise cash and bank balances, deposits with banks and financial institutions with maturity within three months from the date of placement.

(ac) Translation of foreign currencies

Transactions included in the financial statements of each of the entities of the Group are measured using the currency of the primary economic environment in which the entity operates (the "functional currency"). The consolidated financial statements are presented in Hong Kong dollar, which is the functional and presentation currency of the Company.

Foreign currency transactions are translated into the functional currency using the exchange rates prevailing at the dates of the transactions. Foreign exchange gains and losses resulting from the settlement of such transactions and from the translation of monetary assets and liabilities denominated in foreign currencies at the exchange rates ruling at the balance sheet date are recognized in the consolidated income statement.

(ac) Translation of foreign currencies (continued)

The results and financial position of all the entities in the Group that have a functional currency different from the presentation currency are translated into the presentation currency as follows:

- (i) assets and liabilities for each balance sheet presented are translated at the rate of exchange ruling at the date of that balance sheet;
- (ii) income and expenses for each income statement are translated at average exchange rates unless this average is not a reasonable approximation of the cumulative effect of the rates prevailing on the transaction dates, in which case income and expenses are translated at the dates of the transactions; and
- (iii) all resulting exchange differences are recognized in other comprehensive income.

Goodwill and fair value adjustments arising on the acquisition of a foreign entity are treated as assets and liabilities of the foreign entity and translated at the rate of exchange ruling at the balance sheet date. Exchange differences arising are recognized in other comprehensive income.

On the disposal of a foreign operation (that is, a disposal of the Group's entire interest in a foreign operation, or a disposal involving loss of control over a subsidiary that includes a foreign operation), all of the exchange differences accumulated in equity in respect of that operation attributable to the equity holders of the Company are reclassified to the consolidated income statement.

In the case of a partial disposal that does not result in the Group losing control over a subsidiary that includes a foreign operation, the proportionate share of accumulated exchange differences are re-attributed to non-controlling interests and are not recognized in the consolidated income statement.

(ad) Segment reporting

Operating segments are reported in a manner consistent with the internal reporting provided to the chief operating decision maker (the "CODM"). The CODM, who is responsible for allocating resources and assessing performance of the operating segments, has been identified as the Executive Directors and senior management.

(ae) Dividend distribution

Dividend distribution to the shareholders of the Company is recognized as a liability in the consolidated financial statements in the financial period in which the dividends are approved by the Company's shareholders or Directors as applicable.

(af) Financial guarantee liabilities

The Group provides financial guarantees to banks for mortgage loans made by the banks to certain purchasers of the Group's properties in the PRC.

Financial guarantees are recognized as a financial liability at the time the guarantee is issued. The liability is initially measured at fair value and subsequently at the higher of (1) the amount determined in accordance with the expected credit loss model under HKFRS 9; and (2) the amount initially recognized less, where appropriate, the cumulative amount of income recognized in accordance with the principles of HKFRS 15.

The fair value of financial guarantees is determined based on the present value of the difference in cash flows between the contractual payments required under the debt instrument and the payments that would be required without the guarantee, or the estimated amount that would be payable to a third party for assuming the obligations.

Where guarantees in relation to loans or other payables of associated companies or joint ventures are provided for no compensation, the fair values are accounted for as contributions and recognized as part of the cost of the investment.

(ag) Government grants

Grants from governments are recognized at fair value when there is a reasonable assurance that the grant will be received and the Group will comply with all attached conditions.

Government grants relating to costs are deferred and recognized in the consolidated income statement over the period necessary to match them with costs that are intended to compensate and offset with related expenses.

(ah) Non-current assets (or disposal groups) held for sale

Non-current assets (or disposal groups) are classified as held for sale if their carrying amount will be recovered principally through a sale transaction rather than through continuing use and a sale is considered highly probable. They are measured at the lower of their carrying amount and fair value less costs to sell, except for assets such as deferred tax assets, assets arising from employee benefits and investment property that are carried at fair value, which are specifically exempted from their requirement.

An impairment loss is recognized for any initial or subsequent write-down of the asset (or disposal group) to fair value less costs to sell. A gain is recognized for any subsequent increases in fair value less costs to sell of an asset (or disposal group), but not in excess of any cumulative impairment loss previously recognized. A gain or loss not previously recognized by the date of the sale of the noncurrent asset (or disposal group) is recognized at the date of derecognition.

Non-current assets (including those that are part of a disposal group) are not depreciated or amortized while they are classified as held for sale. Interest and other expenses attributable to the liabilities of disposal group classified as held for sale continue to be recognized.

Non-current assets classified as held for sale and the assets of a disposal group classified as held for sale are presented separately from the other assets in the balance sheet. The liabilities of a disposal group classified as held for sale are presented separately from other liabilities in the balance sheet.

Financial risk management 3.

(a) Financial risk factors

The activities of the Group expose it to a variety of financial risks including credit risk, liquidity risk, cash flow and fair value interest rate risk, foreign exchange risk and price risk. The overall risk management programme of the Group focuses on the unpredictability of financial markets and seeks to minimize potential adverse effects on the financial performance of the Group.

Financial risk management is carried out by the finance department under policies approved by the Board. The Board provides principles for overall risk management, as well as written policies covering specific areas.

Financial risk factors (continued)

(i) Credit risk

The maximum exposure to credit risk is represented by the carrying amount of each financial assets after deducting any impairment provision in the consolidated balance sheet. The Group's exposure to credit risk arising from debtors is set out in note 26. For financial guarantees provided by the Group, the maximum amount of guarantees under the respective contract is disclosed in note 37.

Credit risk of the Group is primarily attributable to deposits with banks and financial institutions and non-current loans and receivables, as well as credit exposures to customers and other debtors. The Group has credit policies in place and exposures to these credit risks are monitored on an ongoing basis.

The Group applies the HKFRS 9 simplified approach in measuring expected credit losses which uses a lifetime expected loss allowance for all trade debtors.

To measure the expected credit losses, trade debtors are grouped based on shared credit risk characteristics and the days past due. The expected loss rates are based on the historical payment profiles and the corresponding historical credit losses. The historical loss rates are adjusted to reflect current and forward-looking information on macroeconomic factors and industry trends affecting the ability of the debtors to settle the outstanding balance.

Management considered the credit risk of loans and receivables, other receivables and amount due from a joint venture is low, as counterparties have a strong capacity to meet their contractual cash flow obligations in the near term, except for other receivables relating to amounts which are non-response to collection activities, they are assessed individually for impairment allowance which have taken into account the expected recoveries from the collateral, if any. The Group has assessed that the expected credit losses for these loans and receivables, other receivables and amount due from a joint venture were HK\$7,898,000 (2023: nil) under 12 months expected losses method and provision of HK\$7,898,000 (2023: nil) was recognized.

The Group manages its deposits with banks and financial institutions by monitoring credit ratings and only places deposits with banks and financial institutions which have credit ratings of at least investment grade. As at 31 March 2024, the monies placed with banks and financial institutions in Hong Kong, the PRC and other countries amounted to approximately HK\$839 million (2023: HK\$1,147 million), HK\$77 million (2023: HK\$89 million) and HK\$4 million (2023: HK\$3 million), respectively.

Financial risk factors (continued) (a)

(i) Credit risk (continued)

In respect of credit exposures to customers, the Group normally receives deposits or progress payments from customers prior to the completion of sales of properties or goods or merchandises transactions. Customers are assessed and rated individually based on the credit quality by taking into account their financial position, credit history and other factors. Rentals in respect of investment properties are payable in advance by tenants in accordance with the lease agreements. The Group has policies in place to ensure that rental deposits are required from tenants prior to commencement of leases. Loans and receivables are generally supported by the respective underlying assets.

In addition, the Group has other monitoring procedures to ensure that follow up action is taken to recover overdue debts. The Group reviews regularly the recoverable amount of each individual debtor to ensure that adequate impairment provision are made for irrecoverable amounts. The Group has no significant concentrations of credit risk as the receivables consist of a large number of customers.

In respect of the other debtors, amount due from a joint venture and loans and receivables, the Group monitors the recovery of the balances closely and ensures that adequate impairment provision has been made for the estimated irrecoverable amounts.

The Group has provided guarantees in respect of mortgage loans made by certain banks to certain purchasers of the Group's properties in the PRC. Since the Group is able to retain the purchasers' deposits and sell the properties to recover any amounts paid by the Group to the banks, the management considers that the Group's credit risk is minimal (see also note 37).

(ii) Liquidity risk

Liquidity risk is the risk that the Group is unable to meet its current obligations when they fall due. The Group measures and monitors its liquidity through the maintenance of prudent ratios regarding the liquidity structure of the overall assets, liabilities, loans and commitments of the Group. The Group has put in place a policy of obtaining long-term banking facilities to match its long-term investments in Hong Kong, the PRC and other countries. The Group also maintains a conservative level of liquid assets to ensure the availability of sufficient cash flows to meet any unexpected and material cash requirements in the ordinary course of business. In addition, as at 31 March 2024, the Group has standby banking facilities to provide contingent liquidity support which amounted to approximately HK\$357 million (2023: HK\$382 million). Details of the bank borrowings are disclosed in note 33.

Financial risk factors (continued)

(ii) Liquidity risk (continued)

The table below analyzes the Group's financial liabilities that will be settled in relevant maturity groupings based on the remaining period at the balance sheet date to the contractual maturity date. Specifically, bank borrowings with a repayment on demand clause are included in the earliest time band regardless of the probability of the banks choosing to exercise their rights. The amounts disclosed in the table are the contractual undiscounted cash flows including interest payment.

| Within the | | Within | | |
|--------------|--|---|---|---|
| first year | Within the | the third to | After the | |
| or on demand | second year | fifth years | fifth year | Total |
| HK\$'000 | HK\$'000 | HK\$'000 | HK\$'000 | HK\$'000 |
| | | | | |
| | | | | |
| 246,603 | - | _ | - | 246,603 |
| 41 | 9 | _ | - | 50 |
| 510,180 | 106,201 | 65,841 | - | 682,222 |
| | | | | |
| - | - | _ | 45,141 | 45,141 |
| | | | | |
| - | - | - | 33,913 | 33,913 |
| 756,824 | 106,210 | 65,841 | 79,054 | 1,007,929 |
| 4,396 | - | - | - | 4,396 |
| 761,220 | 106,210 | 65,841 | 79,054 | 1,012,325 |
| | | | | |
| | | | | |
| 242,172 | - | _ | - | 242,172 |
| 1,849 | 44 | 7 | - | 1,900 |
| 511,482 | 241,255 | 111,811 | - | 864,548 |
| | | | | |
| - | - | _ | 44,912 | 44,912 |
| | | | | |
| - | - | - | 35,926 | 35,926 |
| 755,503 | 241,299 | 111,818 | 80,838 | 1,189,458 |
| 6,116 | - | - | - | 6,116 |
| 761,619 | 241,299 | 111,818 | 80,838 | 1,195,574 |
| | first year or on demand HK\$'000 246,603 41 510,180 - 756,824 4,396 761,220 242,172 1,849 511,482 - 755,503 6,116 | first year or on demand HK\$'000 246,603 | first year or on demand HK\$'000 HK\$'000 HK\$'000 246,603 | first year or on demand or on demand HK\$'000 Within the second year HK\$'000 the third to fifth years HK\$'000 After the fifth year HK\$'000 246,603 |

Financial risk factors (continued) (a)

(iii) Cash flow and fair value interest rate risk

Interest rate risk is the risk that the position of the Group may be adversely affected by the changes in market interest rate. The policy of the Group involves close monitoring of interest rate movements and replacing and entering into new banking facilities when favourable pricing opportunities arise.

The interest rate risk of the Group mainly arises from interest-bearing loans and receivables, bank deposits, bank borrowings, and bond investments in the financial assets at fair value through profit or loss. Loans and receivables, bank deposits and bank borrowings issued at variable rates expose the Group to cash flow interest rate risk. Bond investments at fixed rates expose the Group to fair value interest rate risk. The Group currently does not have any interest rate hedging policy in relation to interest rate risk. The Board monitors the Group's exposure on an ongoing basis and will consider hedging interest rate risk should the need arise.

As at 31 March 2024, in respect of cash flow interest rate risk, if interest rates had been 0.5% (2023: 0.5%) higher/lower with all other variables held constant, the pre-tax result of the Group would have increased/decreased by approximately HK\$4,851,000 (2023: HK\$4,342,000).

(iv) Foreign exchange risk

Foreign exchange risk arises on monetary assets and liabilities being denominated in a currency that is not the functional currency; differences resulting from the translation of financial statements into the presentation currency of the Group are not taken into consideration.

The Group mainly operates in Hong Kong, the PRC and Malaysia. The Group has no significant foreign exchange risk due to limited foreign currency transactions other than the functional currencies of the respective entities.

As at 31 March 2024, if Hong Kong dollar had strengthened or weakened by 5% (2023: 5%) against Renminbi, with all other variables held constant, the pre-tax result of the Group would have decreased/increased by approximately HK\$11.6 million (2023: HK\$12.2 million) mainly as a result of foreign exchange losses/gains arising from cash and bank balances.

Financial risk factors (continued)

(v) Price risk

The Group is exposed to equities and bonds investments price risk because investments held by the Group are classified as financial assets at fair value through other comprehensive income and financial assets at fair value through profit or loss. Unrealized gains and losses arising from the change in the fair value of financial assets at fair value through other comprehensive income and financial assets at fair value through profit or loss are recognized in other comprehensive income and the consolidated income statement respectively. To manage its price risk arising from investments in equities and bonds investments, the Group diversifies its portfolio. Diversification of the portfolio is done in accordance with the limits set by the Group.

The table below summarizes the impact of increase/decrease of the market price of the Group's publicly-traded investments by 5% (2023: 5%) with all other variables held constant:

| | Impact on investm | | | |
|---------------------------|-------------------|---------------|------------|-----------|
| | Impact on p | re-tax result | revaluatio | n reserve |
| | 2024 | 2023 | 2024 | 2023 |
| | HK\$'000 | HK\$'000 | HK\$'000 | HK\$'000 |
| 5% change in market price | 934 | 4,902 | 6,160 | 7,101 |

(b) Capital risk management

The objectives of the Group when managing capital are to safeguard the ability of the Group to continue as a going concern in order to provide returns for shareholders and benefits for other stakeholders and to maintain an optimal capital structure to reduce the cost of capital.

In order to maintain or adjust the capital structure, the Group may adjust the amount of dividends paid to shareholders, issue new shares or sell assets to reduce debt.

The Group monitors capital on the basis of the net debt to equity ratio. This ratio is calculated as net debt divided by total capital. Net debt is calculated as total bank borrowings (including shortterm and long-term bank borrowings as shown in the consolidated balance sheet) less cash and bank balances and listed bonds and listed equity investments of financial assets at fair value through profit or loss. Total capital represents shareholders' funds as shown in the consolidated balance sheet. As at 31 March 2024, the Group had net cash of HK\$286.5 million (2023: HK\$511.3 million) and the calculation of net debt to equity ratio was therefore not applicable.

Fair value estimation (c)

The fair value of financial instruments traded in active markets is based on quoted market prices at the balance sheet date. The quoted market price used for financial assets held by the Group is the current price within the bid-ask spread which is the most representative of the fair value in the given circumstances.

The fair values of long-term loans and receivables and bank borrowings are estimated using the expected future payments discounted at market interest rates. The carrying values of the long-term loans and receivables and bank borrowings approximate their fair values since they are floating interest rate loans and receivables and borrowings.

The carrying values less any estimated credit adjustments for financial assets and liabilities with a maturity of less than one year, including debtors and prepayments, cash and bank balances, creditors and accruals and current bank borrowings approximate their fair values.

The Group adopted the amendment to HKFRS 7 for financial instruments that are measured in the balance sheet at fair value. This requires disclosure of fair value measurements by level in the following fair value measurement hierarchy:

- Quoted prices (unadjusted) in active markets for identical assets or liabilities (level 1)
- Inputs other than quoted prices included within level 1 that are observable for the asset or liability, either directly (that is, as prices) or indirectly (that is, derived from prices) (level 2)
- Inputs for the asset or liability that are not based on observable market data (that is, unobservable inputs) (level 3)

Fair value estimation (continued)

The following table presents the Group's financial assets that are measured at fair value at 31 March 2024 and 2023. The investment properties are measured at fair value and disclosed in note 16.

| | Level 1 HK\$'000 | Level 2 HK\$'000 | Level 3 HK\$'000 | Total HK\$'000 |
|---|----------------------------|----------------------------|----------------------------|-------------------|
| | HK\$ 000 | HK\$ 000 | HK\$ 000 | HK\$ 000 |
| 2024 | | | | |
| Assets | | | | |
| Financial assets at fair value through | | | | |
| other comprehensive income | | | | |
| Listed equity investments | 123,194 | _ | _ | 123,194 |
| – Unlisted equity investment | _ | _ | 32 | 32 |
| | 123,194 | - | 32 | 123,226 |
| Financial assets at fair value through | | | | |
| profit or loss | | | | |
| - Listed equity investments | 360 | _ | _ | 360 |
| – Listed debt investments – bonds | _ | 18,317 | _ | 18,317 |
| – Unlisted investments | - | _ | 140,584 | 140,584 |
| | 360 | 18,317 | 140,584 | 159,261 |
| Total assets | 123,554 | 18,317 | 140,616 | 282,487 |
| 2023 | | | | |
| Assets | | | | |
| Financial assets at fair value through | | | | |
| other comprehensive income | | | | |
| – Listed equity investments | 142,023 | _ | _ | 142,023 |
| – Unlisted equity investment | - | _ | 994 | 994 |
| | 142,023 | _ | 994 | 143,017 |
| Financial assets at fair value through | | | | |
| profit or loss | | | | |
| – Listed debt investments – bonds | 98,047 | _ | _ | 98,047 |
| – Unlisted investments | _ | - | 136,371 | 136,371 |
| | 98,047 | _ | 136,371 | 234,418 |
| | | | | |

(c)Fair value estimation (continued)

The fair value of financial instruments traded in active markets is based on quoted market prices at the balance sheet date. A market is regarded as active if quoted prices are readily and regularly available from an exchange, dealer, broker, industry group, pricing service or regulatory agency, and those prices represent actual and regularly occurring market transactions on an arm's length basis. The quoted market price used for these financial assets held by the Group, which are listed equity investments, is the current price within the bid-ask spread in stock market. These instruments are included in level 1 which comprise primarily listed equity investments classified as financial assets at fair value through other comprehensive income and financial assets at fair value through profit or loss respectively.

The fair value of financial instruments that are not traded in an active market (for example, over-thecounter derivatives) is determined by using valuation techniques. These valuation techniques maximize the use of observable market data where it is available and rely as little as possible on entity specific estimates. If all significant inputs required to fair value an instrument are observable, the instrument is included in level 2, which comprises primarily listed debt investments classified as financial assets at fair value through profit or loss.

If one or more of the significant inputs is not based on observable market data, the instrument is included in level 3 which comprises primarily unlisted investments classified as financial assets at fair value through other comprehensive income and financial assets at fair value through profit or loss respectively.

Specific valuation techniques used to value financial instruments include:

- Quoted market prices or dealer quotes for similar instruments
- Other techniques, such as market approach and discounted cash flow analysis, are used to determine fair value for the remaining financial instruments

Investments in unlisted investment funds that are not traded in an active market are valued based on information derived from individual fund reports, or audited reports received from respective fund managers and adjusted by other relevant factors if deemed necessary. For other investments in unlisted investments, the Group establishes the fair value by using valuation techniques including the use of recent arm's length transactions, reference to other instruments that are substantially the same, and discounted cash flow analysis, making maximum use of market inputs and relying as little as possible on entity-specific inputs.

Fair value estimation (continued)

The key assumptions adopted in the valuation models include market multiples and discount rates which are based on historical patterns and industry trends of comparable companies. The fair values of these level 3 instruments may differ significantly if there are material changes to the underlying assumptions applied in the relevant valuation models. The main level 3 input used by the Group for the valuations of unlisted investments pertains to the use of recent arm's length transactions, indexing and price/sales multiples, and reference to other listed instruments that are substantially the same.

Except for the listed debt investments under financial assets at fair value through profit or loss which were transferred from level 1 to level 2 during the year ended 31 March 2024 due to lack of active market transactions during the year, there was no other transfer of financial assets among fair value hierarchy classifications for the years ended 31 March 2024 and 2023.

The following table presents the changes in level 3 instruments of the Group for the years ended 31 March 2024 and 2023.

| Changes in fair value recognized in consolidated income statement Changes in exchange rates At 31 March 2024 | (47) | 8,553 (3,504) 140,584 |
|--|--|--|
| Additions Disposals Changes in fair value recognized in other comprehensive income | - - (915) | 6,199 (7,035) – |
| At 31 March 2023 | 994 | 136,371 |
| Changes in fair value recognized in consolidated income statement Changes in exchange rates | (680) | (30,224) (5,593) |
| Additions Changes in fair value recognized in other comprehensive income | - (7,360) | 11,628 - |
| At 1 April 2022 | 9,034 | 160,560 |
| | Financial assets at fair value through other comprehensive income HK\$'000 | Financial assets at fair value through profit or loss HK\$'000 |

As at 31 March 2024, if the significant unobservable inputs applied in the valuation technique such as indexing and price/sales multiples increase, the fair value of unlisted investment increases.

4. **Critical accounting estimates and judgments**

Estimates and judgments used in preparing the consolidated financial statements are continually evaluated and are based on historical experience and other factors, including expectations of future events that are believed to be reasonable under the circumstances. The Group makes estimates and assumptions concerning the future. The estimates and assumptions that may have a significant effect on the carrying values of assets and liabilities are discussed below:

Estimate of fair value of investment properties (a)

The valuation of investment properties is mainly performed in accordance with "The HKIS Valuation Standards 2020" published by the Hong Kong Institute of Surveyors and other prevailing international valuation standards. Details of the judgment and assumptions have been disclosed in note 16.

(b) Classification of investment properties

In making the judgment to determine whether a property qualifies as investment property, the Group considers whether the property (land or building) is held to earn rental or for capital appreciation rather than for use in the production or supply of goods and services or sale and the Group has the financing capability to hold the property for long-term strategic investment.

To transfer a property to an investment property, there must be a change in use. To conclude if a property has changed its use, management assesses whether the property meets the definition of investment property as aforementioned and the change must be supported by evidence.

In addition, in making the judgment to determine whether a completed investment property was qualified as asset of disposal group held for sale, the Group considered whether the sale transaction was highly probable (i.e. the sale should be expected to qualify for recognition as a completed sale within one year from the date of classification).

The Group considers each property separately in making its judgment.

Critical accounting estimates and judgments (continued)

Recoverability of properties for/under development, properties for sale and cemetery assets

The Group assesses the carrying values of properties for/under development, properties for sale and cemetery assets according to their estimated recoverable amounts or net realizable values based on assessment of the realizability of these properties/assets, taking into account costs to completion and applicable variable selling expenses based on past experience and net sales value based on prevailing market conditions. Provision for impairment is made when events or changes in circumstances indicate that the carrying values may not be realized. The assessment requires the use of judgment and estimates.

For recoverability assessment purpose, the valuation of certain properties for/under development, properties for sale and cemetery assets is mainly performed in accordance with "The HKIS Valuation Standards 2020" published by the Hong Kong Institute of Surveyors and other prevailing international valuation standards.

(d) Income taxes, land use taxes, land appreciation taxes and deferred taxes

The Group is subject to income taxes, land use taxes, land appreciation taxes and deferred taxes mainly in Hong Kong, the PRC and other countries. Significant judgment is required in determining the provision for taxation for each entity of the Group. There are transactions and calculations for which the ultimate tax determination is uncertain during the ordinary course of business. Where the final tax outcome of these estimates is different from the amounts that are initially recorded, such differences will impact the current and deferred taxation in the financial period in which such determination is made.

The Group has rebutted the presumption that the carrying amount of the investment properties located in the PRC measured at fair value will be recovered entirely through sale. These investment properties are held within a business model whose objective is to consume its economic benefit over time.

Deferred taxation assets relating to tax losses are recognized when management considers to be probable that future taxation profit will be available against which the tax losses can be utilized. The outcome of their actual utilization may be different.

Critical accounting estimates and judgments (continued) 4.

Fair value of unlisted investments (e)

The fair value of unlisted investments classified as financial assets at fair value through profit or loss is determined by using valuation techniques. The Group uses its judgment to select a variety of methods and determine the fair values primarily based on the recent transaction price, net asset value and taking into account of the analysis of the investees' financial trends and results, risk profile, prospects, industry trends and other factors. The key assumptions adopted in the valuation are disclosed in note 3(c).

5. Revenues

Revenues recognized during the year are as follows:

| | 2024 | 2023 |
|---|----------|----------|
| | HK\$'000 | HK\$'000 |
| Sales of properties | 49,723 | 1,350 |
| Rental income and management fees | 19,579 | 23,435 |
| Sales of cemetery assets | 18,307 | 23,180 |
| Interest and other income from financial assets at fair value | | |
| through profit or loss | 22,890 | 15,045 |
| | 110,499 | 63,010 |

6. Segment information

Segment information by business lines (a)

The CODM has been identified as the Executive Directors and senior management. The CODM reviews the Group's internal reporting in order to assess performance and allocate resources. Management has determined the operating segments based on these reports.

The CODM considers the business from a business perspective, including property development, investment and trading, development and operation of cemetery, securities investment and trading and others (including hotel operation and management and sales of goods and merchandises). The CODM assesses the performance of the operating segments based on the measure of segment result.

Segment information (continued)

Segment information by business lines (continued)

The segment information by business lines is as follows:

| | Property development, investment and trading HK\$'000 | Cemetery HK\$'000 | Securities investment and trading HK\$'000 | Others and corporate HK\$'000 | 2024 Total HK\$'000 |
|---|---|----------------------|---|-------------------------------|--------------------------------|
| Revenues from contracts with customers: - Recognized at a point in time - Recognized over time | 49,723 1,763 | 18,307 – | - - | - - | 68,030 1,763 |
| Revenues from other sources | 17,816 | _ | 22,890 | - | 40,706 |
| Revenues | 69,302 | 18,307 | 22,890 | _ | 110,499 |
| Other income and net gain/(loss) | 3,856 | 423 | (90,034) | 28,426 | (57,329) |
| Operating loss Finance costs Share of result of a joint venture | (252,848) (6,170) 11,609 | (3,568) - - | (68,104) - - | (13,973) - - | (338,493) (6,170) 11,609 |
| Loss before taxation Taxation credit/(charge) | (247,409) 13,413 | (3,568) (828) | (68,104) (2,574) | (13,973) - | (333,054) 10,011 |
| Loss for the year | (233,996) | (4,396) | (70,678) | (13,973) | (323,043) |
| Segment assets Joint venture Investment property held for sale | 2,283,415 319,645 10,780 | 1,030,435 - - | 193,118 - - | 857,594 - - | 4,364,562 319,645 10,780 |
| Total assets | 2,613,840 | 1,030,435 | 193,118 | 857,594 | 4,694,987 |
| Segment liabilities Liability held for sale | 941,109 1,860 | 253,504 – | 35,109 – | 34,449 - | 1,264,171 1,860 |
| Total liabilities | 942,969 | 253,504 | 35,109 | 34,449 | 1,266,031 |
| Other segment items are as follows: Capital expenditure Depreciation of property, plant | 171,825 | 11,000 | - | - | 182,825 |
| and equipment Depreciation of right-of-use assets Provision for impairment of | 540 1,709 | 458 95 | - | 5,702 - | 6,700 1,804 |
| properties for sale Provision for impairment of trade debtors | 154,756 365 | - 3,940 | - | - | 154,756 4,305 |
| Provision for impairment of other receivables Fair value loss of investment | 7,898 | - | - | - | 7,898 |
| properties | 76,084 | | | _ | 76,084 |

Segment information (continued) 6.

Segment information by business lines (continued)

| | Property | | | | |
|---|--------------|-----------|-------------|------------|-----------|
| | development, | | Securities | | |
| | investment | | investment | Others and | 2023 |
| | and trading | Cemetery | and trading | corporate | Total |
| | HK\$'000 | HK\$'000 | HK\$'000 | HK\$'000 | HK\$'000 |
| Revenues from contracts with customers: | | | | | |
| – Recognized at a point in time | 1,350 | 23,180 | _ | _ | 24,530 |
| - Recognized over time | 1,292 | _ | _ | _ | 1,292 |
| Revenues from other sources | 22,143 | - | 15,045 | - | 37,188 |
| Revenues | 24,785 | 23,180 | 15,045 | - | 63,010 |
| Other income and net gain/(loss) | 2,016 | 594 | (94,492) | 26,060 | (65,822) |
| Loss on disposal of subsidiaries | (45,739) | _ | _ | _ | (45,739) |
| Operating loss | (220,690) | (1,278) | (80,327) | (24,822) | (327,117) |
| Finance costs | (23,390) | _ | (24) | _ | (23,414) |
| Share of result of a joint venture | 43 | - | - | - | 43 |
| Loss before taxation | (244,037) | (1,278) | (80,351) | (24,822) | (350,488) |
| Taxation credit/(charge) | 14,302 | (718) | 4,238 | - | 17,822 |
| Loss for the year | (229,735) | (1,996) | (76,113) | (24,822) | (332,666) |
| Segment assets | 2,374,186 | 1,099,858 | 235,069 | 1,348,616 | 5,057,729 |
| Joint venture | 321,678 | - | - | - | 321,678 |
| Total assets | 2,695,864 | 1,099,858 | 235,069 | 1,348,616 | 5,379,407 |
| Total liabilities | 1,153,932 | 271,511 | 24 | 48,954 | 1,474,421 |
| Other segment items are as follows: Capital expenditure | 80,906 | 19,138 | - | 2,317 | 102,361 |
| Depreciation of property, plant and equipment | 530 | 471 | _ | 5,880 | 6,881 |
| Depreciation of right-of-use assets | 3,417 | 96 | _ | _ | 3,513 |
| Provision for impairment of | 5, | , , | | | 0,010 |
| properties for sale | 80,688 | _ | _ | _ | 80,688 |
| Provision for impairment of trade | | | | | , |
| debtors | 351 | 3,916 | _ | _ | 4,267 |
| Fair value loss of investment | | | | | |
| properties | 78,875 | - | _ | - | 78,875 |

Segment information (continued)

(b) Geographical segment information

The business of the Group operates in different geographical areas. Revenues are presented by the countries where the customers are located. Non-current assets, total assets and capital expenditure are presented by the countries where the assets are located. The segment information by geographical area is as follows:

| | Revenues | | Capital expenditure | |
|-----------|----------|----------|---------------------|----------|
| | 2024 | 2023 | 2024 | 2023 |
| | HK\$'000 | HK\$'000 | HK\$'000 | HK\$'000 |
| Hong Kong | 30,150 | 20,779 | 171,756 | 80,489 |
| The PRC | 19,836 | 27,949 | 11,000 | 21,119 |
| Malaysia | 12,090 | 14,282 | 69 | 753 |
| France | 48,423 | _ | - | - |
| | 110,499 | 63,010 | 182,825 | 102,361 |

| | Non-current assets (note) | | Total | assets |
|-----------------|---------------------------|-----------|-----------|-----------|
| | 2024 | 2023 | 2024 | 2023 |
| | HK\$'000 | HK\$'000 | HK\$'000 | HK\$'000 |
| Hong Kong | 187,370 | 198,858 | 1,935,273 | 2,343,034 |
| The PRC | 1,364,866 | 1,511,684 | 2,491,514 | 2,707,823 |
| Malaysia | 263,608 | 290,998 | 268,200 | 296,216 |
| Other countries | - | _ | - | 32,334 |
| | 1,815,844 | 2,001,540 | 4,694,987 | 5,379,407 |

Note: Non-current assets in geographical segment represent non-current assets other than financial assets at fair value through other comprehensive income, and loans and receivables and other deposits.

7A. Other income and net loss

| | 2024 HK\$'000 | 2023 HK\$'000 |
|--|------------------|------------------|
| Interest income from bank deposits | 38,539 | 31,128 |
| Dividend income from financial assets at fair value through | | |
| other comprehensive income | 7,366 | 7,366 |
| Net loss of financial assets at fair value through profit or loss (note) | (91,159) | (94,716) |
| Net gain on disposal of property, plant and equipment | 89 | 199 |
| Net exchange loss | (13,446) | (10,556) |
| Others | 1,282 | 757 |
| | (57,329) | (65,822) |

Note: The amount comprises of net gain on disposal of HK\$76.0 million (2023: HK\$22.7 million) and net fair value loss of HK\$167.2 million (2023: HK\$117.4 million) for financial assets at fair value through profit or loss.

7B. Loss on disposal of subsidiaries

On 5 August 2022, a direct wholly-owned subsidiary of the Company entered into a sale and purchase agreement with an independent third party to dispose of the property holding subsidiaries which held a property in Changan, Dongguan, the PRC, at a consideration of approximately RMB132.1 million (equivalent to approximately HK\$149.7 million) (the "Changan Disposal"). Details of the Changan Disposal were announced by the Company on 5 August 2022. The transaction was completed on 5 September 2022, and a loss on disposal of subsidiaries of approximately HK\$45.7 million was recorded in the year ended 31 March 2023, taking into account the net assets disposed of approximately HK\$189.1 million, the realization of a negative exchange reserve upon disposal of approximately HK\$6.0 million and the related transaction costs. Details of the Changan Disposal are shown in note 38(d).

Operating loss

| | 2024 HK\$'000 | 2023 HK\$'000 |
|---|------------------|------------------|
| Operating loss is stated after crediting: | | |
| Gross rental income from properties | 17,816 | 22,143 |
| and after charging: | | |
| Auditors' remuneration – Audit and audit related services | 2,328 | 2,806 |
| Cost of properties sold | 32,110 | 678 |
| Cost of cemetery assets sold | 7,369 | 9,334 |
| Depreciation of property, plant and equipment | 6,700 | 6,881 |
| Depreciation of right-of-use assets | 1,804 | 3,513 |
| Short-term lease expenses | 1,572 | 1,740 |
| Outgoings in respect of properties | 13,323 | 13,411 |
| Provision for impairment of properties for sale (notes a and 24(e)) | 154,756 | 80,688 |
| Provision for impairment of trade debtors | 4,305 | 4,267 |
| Provision for impairment of other receivables | 7,898 | _ |
| Staff costs, including Directors' emoluments | | |
| Wages and salaries (note b) | 32,092 | 35,462 |
| Retirement benefit costs (note 9) | 2,182 | 2,341 |

Notes:

The amount has been included in cost of sales for the years ended 31 March 2024 and 2023. (a)

Government grants amounting to HK\$607,000 had been recognized and deducted in wages and salaries expenses for (b) the year ended 31 March 2023.

Some corporate costs, including staff costs and general administrative expenses, were shared at cost from the Company's holding company to the Group in the current year and prior year in respect of the general services shared and provided by the larger group to the Group.

Employee retirement benefits 9.

The Group participates in defined contribution schemes in Hong Kong for all eligible employees. Contributions to these schemes are calculated based on certain percentages of the applicable payroll costs or pre-determined fixed sums. The assets of the schemes are held separately from those of the Group in independently administered funds. Among these schemes, one scheme allows contributions to it to be reduced by contributions forfeited by those employees who leave that scheme prior to vesting fully in those contributions.

The Group participates in respective government retirement benefit schemes in the PRC and Malaysia pursuant to the relevant regulations whereby the Group is required to contribute to the schemes to fund the retirement benefits of the eligible employees. Contributions made to the schemes are calculated either based on certain percentages of the applicable payroll costs or fixed sums as stipulated under the requirements in the PRC and Malaysia. The governments of the respective countries are responsible for the entire retirement benefit obligations payable to the retired employees. The Group has no other obligations apart from making ongoing contributions under the schemes.

The retirement benefit costs represent the contributions by the Group to the above schemes. During the year, no contributions forfeited (2023: nil) were utilized by the Group in Hong Kong, and the balance of forfeited contributions as at 31 March 2024 was nil (2023: nil).

10. Finance costs

| | 2024 | 2023 |
|---|----------|----------|
| | HK\$'000 | HK\$'000 |
| Interest expenses of | | |
| Bank borrowings | 41,937 | 49,406 |
| Lease liabilities | 7 | 49 |
| | 41,944 | 49,455 |
| Amounts capitalized into properties under development | (35,774) | (26,041) |
| | 6,170 | 23,414 |

The capitalization rates applied to funds borrowed for the development of properties ranged from 5.89% to 6.31% (2023: from 3.78% to 5.53%) per annum.

11. Directors', five highest paid individuals' and senior management's emoluments

(a) Directors' emoluments

| | (note i) | | (note ii) | | |
|---|-------------------------|----------------------|-------------------------------|---|-------------------|
| Name of Director | Fees HK\$'000 | Salaries HK\$'000 | Other benefits HK\$'000 | Retirement scheme contributions HK\$'000 | Total HK\$'000 |
| 2024 | | | | | |
| Mr. Albert Chuang Ka Pun | 40 | - | - | - | 40 |
| Miss Ann Li Mee Sum | 30 | 1,974 | 600 | 178 | 2,782 |
| Mr. Edwin Chuang Ka Fung | 30 | - | - | - | 30 |
| Mr. Geoffrey Chuang Ka Kam | 30 | - | - | _ | 30 |
| Mr. Dominic Lai ² | 200 | - | - | _ | 200 |
| Mr. Abraham Shek Lai Him ¹ | 430 | - | - | _ | 430 |
| Mr. Andrew Fan Chun Wah ¹ | 200 | - | - | - | 200 |
| Dr. Eddy Li Sau Hung ^{1, 4} | 200 | - | - | - | 200 |
| Dr. Ng Kit Chong ¹ | 200 | - | - | - | 200 |
| | 1,360 | 1,974 | 600 | 178 | 4,112 |
| 2023 | | | | | |
| Mr. Albert Chuang Ka Pun | 40 | - | - | - | 40 |
| Miss Ann Li Mee Sum | 30 | 1,974 | 600 | 178 | 2,782 |
| Mr. Edwin Chuang Ka Fung | 30 | _ | - | - | 30 |
| Mr. Geoffrey Chuang Ka Kam | 30 | _ | - | - | 30 |
| Mr. Neville Charles Kotewall ³ | 19 | 1,511 | 321 | 12 | 1,863 |
| Mr. Dominic Lai ² | 200 | - | - | _ | 200 |
| Mr. Abraham Shek Lai Him¹ | 430 | _ | - | _ | 430 |
| Mr. Andrew Fan Chun Wah ¹ | 200 | _ | - | _ | 200 |
| Dr. Eddy Li Sau Hung ¹ | 200 | - | - | - | 200 |
| Dr. Ng Kit Chong ¹ | 200 | _ | - | _ | 200 |
| | 1,379 | 3,485 | 921 | 190 | 5,975 |

The Independent Non-Executive Directors

The Non-Executive Director

Resigned on 18 November 2022

Passed away on 25 March 2024

11. Directors', five highest paid individuals' and senior management's emoluments (continued)

Directors' emoluments (continued) (a)

- (i) The amounts represented emoluments paid or receivable in respect of a person's service as a Director, whether of the Company or its subsidiary undertakings.
- (ii) The amounts represented emoluments paid or receivable in respect of a Director's other services in connection with the management of the affairs of the Company or its subsidiary undertakings.
- (iii) There was no arrangement under which a Director waived or agreed to waive any emoluments during the years ended 31 March 2024 and 2023.
- (iv)During the year, no emoluments, retirement benefits, payments or benefits in respect of termination of Directors' services were paid or made, directly or indirectly, to the Directors, nor are any payable (2023: nil). No consideration was provided to or receivable by third parties for making available Directors' services (2023: nil).
- (v) There are no loans, quasi-loans or other dealings in favour of Directors, their controlled bodies corporate and connected entities (2023: none).
- (vi) The Directors represent key management personnel of the Company having authority and responsibility for planning, directing and controlling the activities of the Group.
- (vii) The emoluments paid to the Independent Non-Executive Directors and the Non-Executive Director amounted to HK\$1,030,000 (2023: HK\$1,030,000) and HK\$200,000 (2023: HK\$200,000) respectively.
- (viii) In addition to the Directors' remuneration disclosed above, certain Executive Directors are not paid directly by the Company but receive remuneration from the Company's holding company, in respect of their services to the larger group which includes the Company and its subsidiary undertakings. No apportionment has been made for the current year and the prior year as the Directors are of the opinion that it is impracticable to apportion the amounts between their services to the Company and its subsidiary undertakings and the larger group.

11. Directors', five highest paid individuals' and senior management's emoluments (continued)

(b) Directors' material interests in transactions, arrangements or contracts

No significant transactions, arrangements and contracts in relation to the Group's business to which the Company was a party and in which a Director of the Company had a material interest, whether directly or indirectly, subsisted at the end of the year or at any time during the year (2023: none).

(c) Five highest paid individuals' emoluments

The five highest paid individuals in the Group include one (2023: two) Directors during the year ended 31 March 2024. Details of the total emoluments paid to the four (2023: three) individuals, whose total emoluments were the five highest in the Group and who were not Directors as at 31 March 2024, are set out below:

| | 2024 | 2023 |
|---------------------------------|----------|----------|
| | HK\$'000 | HK\$'000 |
| Salaries and other benefits | 4,432 | 3,509 |
| Retirement scheme contributions | 54 | 36 |
| | 4,486 | 3,545 |

The emoluments of the individuals fall within the following band:

| | Number of individuals | | |
|--------------------------------|-----------------------|------|--|
| Emolument band | 2024 | 2023 | |
| HK\$1,000,001 to HK\$1,500,000 | 4 | 3 | |

(d) Senior management's emoluments

The emoluments of senior management whose profiles are included in the section "Biographical Details of Directors and Senior Management" of this report fall within the following bands:

| | Number of individuals | | |
|--------------------------------|-----------------------|------|--|
| Emolument bands | 2024 | 2023 | |
| HK\$1,000,000 or below | 5 | 5 | |
| HK\$1,000,001 to HK\$1,500,000 | 1 | 1 | |
| | 6 | 6 | |

12. Taxation credit

| | 2024 HK\$'000 | 2023 HK\$'000 |
|--|------------------|------------------|
| Current taxation | | |
| Hong Kong profits tax | _ | (31) |
| PRC corporate income tax | 1,986 | 3,139 |
| PRC withholding corporate income tax (note 7B) | _ | 3,441 |
| Overseas profit tax | 3,782 | 95 |
| Deferred taxation (note 34) | (15,779) | (24,466) |
| | (10,011) | (17,822) |

No provision for Hong Kong profits tax has been made as the Group has either sufficient tax losses brought forward to set off against the estimated assessable profits for the year or has no estimated assessable profits for the year (2023: Nil). PRC corporate income tax and overseas profits tax have been calculated on the estimated assessable profits for the year at the rates of taxation prevailing in the PRC and the countries in which the Group operates respectively. PRC withholding corporate income tax represents the relevant tax on disposal of subsidiaries arising from the Changan Disposal as mentioned in note 7B.

Share of current taxation charge of the joint venture for the year ended 31 March 2024 of HK\$731,000 (2023: HK\$336,000, and share of deferred taxation credit arising from the fair value loss of the investment properties of the joint venture of HK\$4,570,000) is included in the consolidated income statement as "Share of result of a joint venture".

12. Taxation credit (continued)

The taxation credit of the loss before taxation of the Group differs from the theoretical amount that would arise using the taxation rate of Hong Kong as follows:

| | 2024 HK\$'000 | 2023 HK\$'000 |
|---|------------------|------------------|
| Loss before taxation | (333,054) | (350,488) |
| Share of result of a joint venture | (11,609) | (43) |
| | (344,663) | (350,531) |
| Taxation credit at the rate of 16.5% (2023: 16.5%) | (56,869) | (57,838) |
| Effect of different taxation rates in other countries | (4,519) | (7,865) |
| Income not subject to taxation | (11,902) | (7,942) |
| Expenses not deductible for taxation purposes | 19,796 | 17,150 |
| Utilization of previously unrecognized tax losses | (904) | (560) |
| Tax losses not recognized and others | 44,387 | 35,792 |
| PRC withholding corporate income tax (note 38(d)) | - | 3,441 |
| Taxation credit | (10,011) | (17,822) |

13. Dividends

On 26 June 2024, the Board had resolved not to recommend the payment of a final dividend for the year ended 31 March 2024 (2023: Nil). No interim dividend had been paid for the year ended 31 March 2024 (2023: Nil).

14. Loss per share

The calculation of the loss per share is based on the loss attributable to equity holders of HK\$320,738,000 (2023: HK\$328,687,000) and the weighted average number of 2,347,035,316 (2023: 2,347,035,316) shares in issue during the year.

The diluted loss per share is equal to the basic loss per share since there are no dilutive potential shares in issue during the years.

15. Property, plant and equipment

| | | Furniture | | |
|------------------------------|-----------|-----------|----------|----------|
| | | and | Other | |
| | Buildings | fixtures | assets | Total |
| | HK\$'000 | HK\$'000 | HK\$'000 | HK\$'000 |
| Cost | | | | |
| At 1 April 2022 | 15,137 | 22,094 | 136,413 | 173,644 |
| Changes in exchange rates | (1,274) | (611) | (444) | (2,329) |
| Additions | _ | 821 | 2,453 | 3,274 |
| Disposals | _ | (30) | (2,119) | (2,149) |
| At 31 March 2023 | 13,863 | 22,274 | 136,303 | 172,440 |
| Changes in exchange rates | (777) | (508) | (333) | (1,618) |
| Additions | _ | 69 | 68 | 137 |
| Disposals | _ | - | (1,289) | (1,289) |
| At 31 March 2024 | 13,086 | 21,835 | 134,749 | 169,670 |
| Accumulated depreciation and | | | | |
| provision for impairment | | | | |
| At 1 April 2022 | 5,533 | 20,066 | 112,385 | 137,984 |
| Changes in exchange rates | (530) | (498) | (421) | (1,449) |
| Charge for the year | 603 | 340 | 5,938 | 6,881 |
| Disposals | _ | (12) | (2,116) | (2,128) |
| At 31 March 2023 | 5,606 | 19,896 | 115,786 | 141,288 |
| Changes in exchange rates | (281) | (359) | (310) | (950) |
| Charge for the year | 577 | 358 | 5,765 | 6,700 |
| Disposals | _ | - | (705) | (705) |
| At 31 March 2024 | 5,902 | 19,895 | 120,536 | 146,333 |
| Net book value | | | | |
| At 31 March 2024 | 7,184 | 1,940 | 14,213 | 23,337 |
| At 31 March 2023 | 8,257 | 2,378 | 20,517 | 31,152 |
| | | | | |

⁽a) The buildings are situated on land in the PRC. Other assets comprise computer equipment, motor vehicles and yachts.

⁽b) Depreciation has been included in administrative and other operating expenses (2023: Same).

16. Investment properties

| | | Completed properties HK\$'000 |
|---|-----------|-------------------------------|
| At 1 April 2022 | | 1,601,355 |
| Changes in exchange rates | | (96,461) |
| Additions | | 26 |
| Disposals | | (215,119) |
| Change in fair value | | (78,875) |
| At 31 March 2023 | | 1,210,926 |
| Changes in exchange rates | | (61,318) |
| Reclassified as investment property held for sale (note 29) | | (10,780) |
| Change in fair value | | (76,084) |
| At 31 March 2024 | | 1,062,744 |
| (a) Investment properties of the Group are located: | | |
| | 2024 | 2023 |
| | HK\$'000 | HK\$'000 |
| In Hong Kong | 173,530 | 177,030 |
| Outside Hong Kong | 889,214 | 1,033,896 |
| | 1,062,744 | 1,210,926 |

16. Investment properties (continued)

- Investment properties in Hong Kong, the PRC and Malaysia were revalued at 31 March 2024 on an open market value basis by Colliers International (Hong Kong) Limited ("Colliers"), Cushman & Wakefield Limited and JS Valuers Property Consultants Sdn. Bhd., independent professional property valuers, respectively.
- (c)Investment properties of HK\$435,995,000 (2023: HK\$289,426,000) have been pledged as securities for the borrowing facilities granted to the Group (note 33).

(d) Valuation processes of the Group

The Group's investment properties were revalued at 31 March 2024 by independent professional valuers who hold recognized relevant professional qualifications and have recent experience in the locations and segments of the investment properties valued. For all investment properties, their current use equates to the highest and best use.

The Group's finance department and property department review the valuations performed by the independent valuers for financial reporting purposes and report directly to the senior management of the Group. Discussions of valuation processes and results are held between the management and valuers at least once every six months, in line with the Group's interim and annual reporting processes. The finance department and property department:

- verify all major inputs to the independent valuation reports;
- assess property valuation movements when compared to the prior period valuation reports;
- hold discussions with the independent valuers.

16. Investment properties (continued)

(e) Valuation techniques

Fair value of completed properties in Hong Kong, the PRC and Malaysia is generally derived using the income capitalization method or direct comparison method, wherever appropriate and for cross-checking. Income capitalization method is based on the capitalization of the net income and reversionary potential by adopting appropriate capitalization rates, which are derived from analysis of sale transactions and valuers' interpretation of prevailing investor requirements or expectations. The prevailing market rents adopted in the valuation have reference to recent lettings, within the subject properties and other comparable properties. Direct comparison method is based on comparing the property to be valued directly with other comparable properties, which have recently transacted. However, given the heterogeneous nature of real estate properties, appropriate adjustments are usually required to allow for any qualitative differences that may affect the price likely to be achieved by the property under consideration.

There were no changes to the valuation techniques during the years.

The Group's policy is to recognize transfers into and transfers out of fair value hierarchy levels as of the date of the event or change in circumstances that caused the transfer.

(f) Significant unobservable inputs used to determine fair value

Prevailing market rents are estimated based on valuers' view of recent lettings, within the subject properties and other comparable properties. The lower the rents, the lower the fair value. Capitalization rates are estimated by valuers based on the risk profile of the investment properties being valued. The higher the rates, the lower the fair value.

The following rental values and capitalization rates are used in the income capitalization method for the completed commercial properties in respective locations:

| | Hong Kong | The PRC | Malaysia |
|----------------------------------|-----------|---------|----------|
| 2024 | | | |
| Rental value (HK\$/sq. m./month) | 196 | 43 | 103–178 |
| Capitalization rates | 3.3% | 4.5% | 4.5% |
| 2023 | | | |
| Rental value (HK\$/sq. m./month) | 200 | 46 | 111–191 |
| Capitalization rates | 3.3% | 4.5% | 4.5% |

17. Right-of-use assets and lease liabilities

Right-of-use assets

| | 2024 | 2023 |
|-------------------------------|----------|----------|
| | HK\$'000 | HK\$'000 |
| Land use rights | 1,289 | 1,443 |
| Office premises and show flat | 46 | 1,800 |
| | 1,335 | 3,243 |

- Land use rights of the Group are held under medium-term leases. The Group leases various (i) office premises and show flat and rental contracts are typically made for fixed periods of 2 to 3 years. Lease terms are negotiated on an individual basis and contain different terms and conditions.
- (ii) Right-of-use assets of the Group are located:

| | 2024 | 2023 |
|-------------------|----------|----------|
| | HK\$'000 | HK\$'000 |
| In Hong Kong | _ | 1,709 |
| Outside Hong Kong | 1,335 | 1,534 |
| | 1,335 | 3,243 |

- (iii) For the year ended 31 March 2024, in respect of office premises and show flat of right-of-use assets, there is no addition (2023: HK\$126,000) and total cash outflows of leases are HK\$1,847,000 (2023: HK\$3,650,000) (note 38(b)).
- (iv) Depreciation of right-of-use assets for land use rights and office premises and show flat are HK\$55,000 (2023: HK\$58,000) and HK\$1,749,000 (2023: HK\$3,455,000) respectively. Depreciation of HK\$1,709,000 (2023: HK\$3,417,000) and HK\$95,000 (2023: HK\$96,000) have been included in selling and marketing expenses and administrative and other operating expenses, respectively.

17. Right-of-use assets and lease liabilities (continued)

(b) Lease liabilities

| | 2024 HK\$'000 | 2023 HK\$'000 |
|---|------------------|------------------|
| Lease liabilities: | | |
| Current portion included in creditors and accruals (note 30) | 39 | 1,843 |
| Non-current portion included in other non-current liabilities | 9 | 50 |
| | 48 | 1,893 |

18. Properties for/under development

| | 2024 | 2023 |
|------------------------------|----------|----------|
| | HK\$'000 | HK\$'000 |
| At the beginning of the year | 143,442 | 154,113 |
| Changes in exchange rates | (7,692) | (10,671) |
| At the end of the year | 135,750 | 143,442 |

Properties for/under development of the Group are the prepayment made for acquisition of right-of-use assets in the PRC.

19. Cemetery assets

| | 2024 HK\$'000 | 2023 HK\$'000 |
|--|----------------------|------------------------|
| Total cemetery assets Current portion included in current assets | 989,879 (716,846) | 1,044,053 (752,954) |
| · · · · · · · · · · · · · · · · · · · | 273,033 | 291,099 |

As at 31 March 2024, cemetery assets classified as current assets amounting to approximately HK\$711,688,000 (2023: HK\$746,095,000) are expected to be realized after more than twelve months from the balance sheet date.

20. Associated company

Since the share of losses of the Group in the associated company had been equal to its interest in the associated company since the year ended 31 March 2022, the Group will not recognize further losses of the associated company thereafter as the Group has not incurred legal or constructive obligations nor made payments on behalf of the associated company. The accumulated losses that have not been recognized by the Group amounted to HK\$182,000 as at 31 March 2024 (2023: HK\$197,000).

Particulars of the associated company are set out below:

| Name | Place of incorporation/ operation | Registered capital/issued capital | | e interest he Group | Principal activities |
|---|--------------------------------------|---|-------|------------------------|----------------------|
| | | | 2024 | 2023 | |
| Treasure Auctioneer International Limited | British Virgin Islands/ Hong Kong | US\$1,000,000 with 1,000,000 shares | 25.0% | 25.0% | Auction services |

The associated company is not material to the Group for both years.

21. Joint venture

| | 2024 HK\$'000 | 2023 HK\$'000 |
|---|------------------|------------------|
| Share of net assets Amount due from a joint venture | 318,047 1,598 | 319,616 2,062 |
| | 319,645 | 321,678 |

The movements of the carrying amounts of the joint venture are analyzed as follows:

| | 2024 | 2023 |
|---|----------|----------|
| | HK\$'000 | HK\$'000 |
| At the beginning of the year | 321,678 | 340,314 |
| Decrease in amount due from a joint venture | (352) | (366) |
| Change in exchange rate for amount due from a joint venture | (112) | (190) |
| Share of result | 11,609 | 43 |
| Share of exchange reserve | (13,178) | (18,123) |
| At the end of the year | 319,645 | 321,678 |

Particulars of the joint venture are set out below:

| | Place of | | | | |
|---------------------|---------------|------------------------|-----------------|------------------|----------------------|
| | incorporation | 1/ | Inte | rest | |
| Name | operation | Registered capital | held by t | he Group | Principal activities |
| | | | 2024 | 2023 | |
| Xiamen Mingjia | PRC | RMB184,830,000 | 70.0% | 70.0% | Property and hotel |
| Binhai Resort | | (2023: RMB150,000,000) | (effective in | nterest held | development and |
| Company Limited | | | by the Group is | 59.5% for both | investment |
| ("Xiamen Mingjia")* | | | 2024 ar | nd 2023) | |

Sino-foreign cooperative joint venture enterprise

Share of profit of a joint venture of HK\$11,609,000 (2023: HK\$43,000) in the consolidated income statement included the share of result of a joint venture (2023: included the share of fair value loss of the investment properties of joint venture of HK\$18,281,000, with net share amount of HK\$13,711,000 after deducting the related deferred taxation).

21. Joint venture (continued)

As at 31 March 2024, the investment properties held by the joint venture were carried at fair value of RMB383,200,000 (equivalent to approximately HK\$413,090,000) (2023: RMB383,200,000 (equivalent to approximately HK\$437,614,000)) and the Group's effective proportionate share of fair value of these investment properties was approximately HK\$245,789,000 (2023: HK\$260,380,000). The rental values (per sq. m. per month) and capitalization rates used in the income capitalization method for the valuation of these investment properties ranged from approximately HK\$75 to HK\$144 (2023: HK\$80 to HK\$153) and was 5.5% (2023: 5.5%) respectively as at 31 March 2024. Details of the valuation processes and techniques are set out in note 16.

Amount due from a joint venture is unsecured, interest free and not receivable within the next twelve months from the balance sheet date.

The Group's share of the revenues and results of its joint venture for the years, and the related assets and liabilities, are as follows (excluding the balances with the Group):

| | 2024 | 2023 |
|---------------------|----------|----------|
| | HK\$'000 | HK\$'000 |
| Revenues | 14,892 | 16,644 |
| Profit for the year | 11,609 | 43 |
| Assets | 375,562 | 382,451 |
| Liabilities | (57,515) | (62,835) |
| | 318,047 | 319,616 |

On 19 January 2017, Xiamen Mingjia as landlord entered into a tenancy agreement with Lujiang Hotel, a non-wholly-owned subsidiary of the joint venture partner at that time and a related party of the Group, as tenant for the lease of the hotel held by Xiamen Mingjia for a term of nearly ten years from 24 March 2017 to 19 January 2027 with rental at RMB9 million per annum for years 1 to 5 and RMB10 million per annum for years 6 to 10. Details of the transaction were announced by the Company on 19 January 2017. The tenancy agreement was subsequently assigned by Lujiang Hotel to its wholly-owned subsidiary, Xiamen Mingjia Lujiang Hotel Limited ("Mingjia Lujiang Hotel").

On 30 April 2018, additional three villas situated right next to the hotel were leased to Mingjia Lujiang Hotel for a term of nearly 8.7 years from 1 May 2018 to 19 January 2027 (coterminous with the tenancy agreement of hotel) with rental at RMB159,348 per month for years 1 to 5 and RMB175,282.8 per month for years 6 onwards. Details of the transaction were announced by the Company on 30 April 2018.

21. Joint venture (continued)

On 15 October 2021, additional sixteen villas were leased to Mingjia Lujiang Hotel for a term of 10 years from 15 October 2021 to 14 October 2031 with rental at RMB380,900 per month for years 1 to 3, RMB399,945 per month for years 4 to 6, RMB419,942 per month for years 7 to 9 and RMB440,933 per month for year 10. Furthermore, certain terms of the tenancy agreement for the lease of the hotel and three villas situated right next to the hotel were amended as follows: (i) the monthly rental for the hotel was reduced from RMB750,000 to RMB480,000 for the period from 20 October 2021 to 19 January 2022; and from approximately RMB833,333 to approximately RMB533,333 for the period from 20 March 2022 to 19 December 2023 (in which the period from 20 January 2022 to 19 March 2022 remained as rent-free period); and (ii) the monthly rental for the three villas was reduced from approximately RMB159,348 to approximately RMB101,983 for the period from 1 November 2021 to 30 April 2023 (in which the period from 1 May 2022 to 31 July 2022 remained as rent-free period); and from approximately RMB175,283 to approximately RMB112,181 for the period from 1 May 2023 to 31 January 2024. For the remaining periods thereafter up to 19 January 2027, monthly rental for the hotel and three villas will resume to the original level. Details of these transactions were announced by the Company on 15 October 2021 and 20 October 2021 respectively.

On 26 January 2022, additional four villas were leased to Mingjia Lujiang Hotel for a term of 10 years from 1 February 2022 to 31 January 2032 with rental at RMB128,000 per month for years 1 to 3, RMB134,400 per month for years 4 to 6, RMB141,120 per month for years 7 to 9, and RMB148,176 per month for year 10. Details of the transaction were announced by the Company on 26 January 2022.

On 26 June 2023, certain terms of the tenancy agreement for the lease of the hotel and three villas situated right next to the hotel were further amended as follows: (i) the monthly rental for the hotel was reduced from approximately RMB833,333 to approximately RMB691,667 for the period from 20 December 2023 (the date immediately after the end date of the respective rental reduction period under the first amendment agreement) to the month when the road access is resumed by the relevant authority, which is expected to be in February 2025; (ii) the monthly rental for the three villas was reduced from approximately RMB175,283 to approximately RMB145,485 for the period from 1 February 2024 (the date immediately after the end date of the respective rental reduction period under the first amendment agreement) to the month when the road access is resumed by the relevant authority, which is expected to be in February 2025; (iii) for the remaining periods thereafter from March 2025 up to January 2027, monthly rental for the hotel and three villas will resume to the original level; and (iv) during the rental concession period as stated in (i) and (ii) above, Mingjia Lujiang Hotel will pay 17% of its annual audited net profit (if any) to Xiamen Mingjia as rental income, but such amount will not exceed the total amount of rental reduction during such rental concession period. Details of the transaction were announced by the Company on 26 June 2023.

Thus total rental income received by Xiamen Mingjia from Mingjia Lujiang Hotel for the year ended 31 March 2024 amounted to approximately HK\$17,317,000 (2023: HK\$18,596,000) and was included in the "Share of result of a joint venture" in the consolidated income statement.

22. Financial assets at fair value through other comprehensive income

| | 2024 HK\$'000 | 2023 HK\$'000 |
|---|------------------|------------------|
| Listed equity investments in Hong Kong Unlisted equity investment | 123,194 32 | 142,023 994 |
| | 123,226 | 143,017 |

(a) The movements of the financial assets at fair value through other comprehensive income of the Group are analyzed as follows:

| | 2024 | 2023 |
|---|----------|----------|
| | HK\$'000 | HK\$'000 |
| At the beginning of the year | 143,017 | 155,258 |
| Changes in exchange rates | (47) | (680) |
| Disposals | - | (39) |
| Change in fair value recognized in other comprehensive income | (19,744) | (11,522) |
| At the end of the year | 123,226 | 143,017 |

The listed equity investments in Hong Kong are denominated in Hong Kong dollar, whereas the (b) unlisted equity investment is denominated in Renminbi. The listed equity investments in Hong Kong represent the Group's interests in listed companies in Hong Kong. The unlisted equity investment represents the Group's interest in a PRC company established for investments in various long-term projects in the PRC. Both listed and unlisted equity investments are designated at fair value through other comprehensive income.

23. Loans and receivables and other deposits

| | 2024 HK\$'000 | 2023 HK\$'000 |
|--|------------------|------------------|
| Loans receivable (note a) | 14,559 | 16,312 |
| Other deposits (note b) | 178,791 | 189,465 |
| Deferred consideration from the disposal of Panyu project (note c) | 26,950 | 28,550 |
| | 220,300 | 234,327 |
| Current portion of loans receivable included in debtors and | | |
| prepayments (note a and note 26(b)) | (390) | (694) |
| Loans and receivables and other deposits | 219,910 | 233,633 |

- Loans receivable are mortgage loans provided to the independent third parties to purchase the (a) Group's properties in Hong Kong. The mortgage loans are secured by the aforesaid properties.
- (b) Other deposits are the deposits paid for acquisition of right-of-use assets in the PRC.
- (c) Pursuant to the sale and purchase agreement of the disposal of the property projects in Panyu, the PRC as announced by the Company on 11 February 2021 and 14 May 2021, there is a deferred consideration which represented a deferred tax receivable capped at RMB25 million (equivalent to approximately HK\$27.0 million (2023: HK\$28.6 million)) as at 31 March 2024 which shall be settled by the purchaser when the underlying tax losses are utilized, and any unpaid portion of the deferred tax receivable shall be settled within four years from the date at completion on 14 May 2021.

24. Properties for sale

| | 2024 HK\$'000 | 2023 HK\$'000 |
|---|------------------|------------------|
| Completed properties | 56,632 | 91,201 |
| Properties for/under development (notes a, d and e) | 595,722 | 581,056 |
| | 652,354 | 672,257 |

The movements of the properties for/under development of the Group are analyzed as follows: (a)

| | 2024 | 2023 |
|---|-----------|----------|
| | HK\$'000 | HK\$'000 |
| At the beginning of the year | 581,056 | 584,473 |
| Changes in exchange rates | (2,334) | (2,883) |
| Property development expenditure | 135,982 | 54,113 |
| Interest expenses capitalized (note 10) | 35,774 | 26,041 |
| Provision for impairment (note e) | (154,756) | (80,688) |
| At the end of the year | 595,722 | 581,056 |

Properties for sale of the Group are located at: (b)

| | 2024 HK\$'000 | 2023 HK\$'000 |
|--------------------------------|-------------------|--------------------|
| In Hong Kong Outside Hong Kong | 573,228 79,126 | 556,905 115,352 |
| | 652,354 | 672,257 |

Properties for sale of HK\$559,000,000 (2023: HK\$542,000,000) have been pledged as securities for (c) the borrowing facilities granted to the Group (note 33).

24. Properties for sale (continued)

- (d) As at 31 March 2024, properties for/under development amounting to approximately HK\$36,722,000 (2023: HK\$581,056,000) are expected to be completed after more than twelve months from the balance sheet date.
- (e) In view of the respective market conditions, the management performed impairment assessment on properties for sale and a provision for impairment of HK\$154,756,000 (2023: HK\$80,688,000) was recorded for properties under development for the year ended 31 March 2024. The recoverable amount was determined with reference to the valuation performed by Colliers (2023: Colliers), independent professional property valuers.

25. Inventories

| | 2024 | 2023 |
|---------------------------------|----------|----------|
| | HK\$'000 | HK\$'000 |
| Finished goods and merchandises | 49,795 | 49,795 |

26. Debtors and prepayments

| | 2024 | 2023 |
|--|----------|----------|
| | HK\$'000 | HK\$'000 |
| Trade debtors (note a) | 108 | 5,080 |
| Other debtors and prepayments (note b) | 23,201 | 27,939 |
| Utility and other deposits | 3,521 | 19,280 |
| | 26,830 | 52,299 |

Receivables from sales of properties and cemetery assets are settled in accordance with the terms (a) of respective contracts. Rental income and management fees are received in advance.

Trade debtors of the Group mainly represent the receivables from sales of properties and cemetery assets as well as rental income and management fees from investment properties. The aging analysis of the trade debtors of the Group is as follows:

| | 2024 HK\$'000 | 2023 HK\$'000 |
|---------------|------------------|------------------|
| Below 30 days | 50 | 541 |
| 31 to 60 days | 54 | 358 |
| 61 to 90 days | _ | 119 |
| Over 90 days | 4 | 4,062 |
| | 108 | 5,080 |

The Group applies the HKFRS 9 simplified approach to measure expected credit losses which use a lifetime expected loss allowance for all trade debtors. Trade debtors are grouped based on shared credit risk characteristics and the days past due as follows:

| | 2024 HK\$'000 | 2023 HK\$'000 |
|---------------|------------------|------------------|
| Below 30 days | 27 | 76 |
| 31 to 60 days | 48 | 59 |
| 61 to 90 days | _ | 21 |
| Over 90 days | 4 | 4,062 |
| | 79 | 4,218 |

26. Debtors and prepayments (continued)

(a) (continued)

The Group determines the provision for expected credit losses by grouping together trade debtors with similar credit risk characteristics and collectively assessing them for likelihood of recovery, taking into account prevailing economic conditions. For trade debtors relating to amounts which are long overdue with significant amounts or known insolvencies or non-response to collection activities, they are assessed individually for impairment allowance. During the year ended 31 March 2024, trade debtors of HK\$393,000 (2023: nil) had been written off against impairment allowance provision. As at 31 March 2024, trade debtors of HK\$8,179,000 (2023: HK\$4,267,000) were impaired but not yet written off.

- (b) Other debtors of the Group include receivables of HK\$390,000 (2023: HK\$694,000) from the current portion of the mortgage loans provided to the purchasers of the Group's properties in Hong Kong (note 23(a)).
- The maximum exposure to credit risk at the balance sheet date is the carrying value of each class of (c) receivable mentioned above.

Debtors and prepayments are mainly denominated in Hong Kong dollar, Renminbi and Malaysian Ringgit ("MYR"). The carrying values of debtors and prepayments approximate their fair values.

27. Financial assets at fair value through profit or loss

| | 2024 | 2023 |
|---------------------------------|----------|----------|
| | HK\$'000 | HK\$'000 |
| Listed equity investments | 360 | _ |
| Listed debt investments – bonds | 18,317 | 98,047 |
| Listed investments | 18,677 | 98,047 |
| Unlisted equity investments | 122,721 | 125,088 |
| Unlisted investment funds | 17,863 | 11,283 |
| Unlisted investments | 140,584 | 136,371 |
| | 159,261 | 234,418 |

- The listed equity investments are denominated in Hong Kong dollar, the listed debt investments (a) are denominated in United States dollar, and the unlisted equity investments and investment funds are denominated in Renminbi and United States dollar.
- (b) The unlisted equity investments and investment funds represent the Group's interests in various companies and funds with investments in various long-term projects.

28. Cash and bank balances

| | 2024 | 2023 |
|--------------------------|----------|-----------|
| | HK\$'000 | HK\$'000 |
| Cash at bank and in hand | 128,476 | 142,909 |
| Bank deposits | 791,665 | 1,096,585 |
| | 920,141 | 1,239,494 |

The effective interest rates on bank deposits range from 2.00% to 5.31% (2023: 1.85% to 3.96%) per annum and these deposits have maturities ranging from 7 to 185 days (2023: 7 to 182 days).

28. Cash and bank balances (continued)

Cash and bank balances are denominated in the following currencies:

| | 2024 HK\$'000 | 2023 HK\$'000 |
|----------------------|------------------|------------------|
| Hong Kong dollar | 597,978 | 929,767 |
| Renminbi | 282,771 | 303,963 |
| United States dollar | 35,158 | 1,813 |
| MYR | 3,581 | 3,427 |
| Others | 653 | 524 |
| | 920,141 | 1,239,494 |

Cash and bank balances of approximately HK\$77 million (2023: HK\$89 million) are held in the PRC and subject to local exchange control regulations. These local exchange control regulations restrict capital remittance from the country, other than through normal dividend distribution.

29. Investment Property and Liability Held For Sale

On 30 March 2024, an indirect wholly-owned subsidiary of the Company entered into a sale and purchase agreement with an independent third party to dispose of a residential investment property in Panyu, the PRC, at a consideration of RMB10.0 million (equivalent to approximately HK\$10.8 million). Deposit of RMB500,000 (equivalent to approximately HK\$539,000) had been received before 31 March 2024. The transaction was completed in May 2024. As such, the investment property and its related deferred taxation liability were reclassified as 'Investment property held for sale" and "Liability held for sale" respectively as at 31 March 2024.

30. Creditors and accruals

| | 2024 HK\$'000 | 2023 HK\$'000 |
|---|------------------|------------------|
| Trade creditors (note a) | 1,292 | 1,525 |
| Other creditors and accrued expenses (note b) | 228,096 | 221,561 |
| Amounts payable to non-controlling interests (note c) | 10,484 | 10,514 |
| Lease liabilities – current portion (note 17(b)) | 39 | 1,843 |
| Tenant and other deposits | 6,731 | 8,572 |
| | 246,642 | 244,015 |

The aging analysis of the trade creditors of the Group is as follows: (a)

| | 2024 | 2023 |
|---------------|----------|----------|
| | HK\$'000 | HK\$'000 |
| Below 30 days | 1,254 | 1,514 |
| 31 to 60 days | 38 | 2 |
| Over 60 days | _ | 9 |
| | 1,292 | 1,525 |

- (b) Other creditors and accrued expenses of the Group include the construction cost payables and accruals of HK\$131,152,000 (2023: HK\$139,830,000) for the property and cemetery projects of the Group.
- (c) Amounts payable to non-controlling interests are unsecured, interest free and repayable on demand.
- (d) Creditors and accruals are mainly denominated in Hong Kong dollar, Renminbi and Malaysian Ringgit. The carrying values of creditors and accruals approximate their fair values.

31. Share capital

| | 2024 HK\$'000 | 2023 HK\$'000 |
|--|---------------------|--------------------|
| Authorized: 18,000,000,000 shares of HK\$0.05 each | 900,000 | 900,000 |
| | Number of shares | Amount HK\$'000 |
| Issued and fully paid at HK\$0.05 each: At 1 April 2022 and 31 March 2023 and 2024 | 2,347,035,316 | 117,352 |

- (a) All new shares rank pari passu with the existing shares.
- The share option scheme adopted by the Company on 31 August 2012 for a period of 10 years had (b) expired on 30 August 2022, and no options had been granted under the scheme since its adoption.

On 2 September 2022, a new share option scheme for a period of 10 years expiring 1 September 2032 (the "New Share Option Scheme") was adopted by the Company pursuant to the annual general meeting of the Company held on the same date. Under the New Share Option Scheme, the Directors may grant options to the eligible persons as defined in the New Share Option Scheme to subscribe for shares in the Company under the terms and conditions stipulated therein. The maximum number of shares in respect of which options may be granted under the New Share Option Scheme shall not exceed 10% of the issued share capital of the Company as at the adoption date which is 2 September 2022. No options have been granted under the New Share Option Scheme since its adoption.

32. Reserves

| | | Capital | | | Investment | Property, plant and equipment | | | |
|---|------------------------------|---|-----------------|----------------------------------|------------------------------------|-------------------------------------|---------------------|---------------------------|-------------------|
| | Share premium HK\$'000 | reserve on consolidation HK\$'000 | Capital reserve | Statutory reserve HK\$'000 | revaluation reserve HK\$'000 | revaluation reserve HK\$'000 | reserve HK\$'000 | Retained profits HK\$'000 | Total HK\$'000 |
| At 1 April 2022 | 1,679,086 | 97,703 | 403,446 | 2,898 | 36,814 | 11,876 | 135,221 | 2,076,138 | 4,443,182 |
| Loss for the year | - | - | - | - | - | - | - | (328,687) | (328,687) |
| Net exchange differences | - | - | - | - | - | - | (166,675) | - | (166,675) |
| Share of exchange reserve | | | | | | | | | |
| of a joint venture | - | - | - | - | - | - | (15,405) | - | (15,405) |
| Realization of exchange reserve upon disposal of subsidiaries | | | | | | | | | |
| (note 38(d)) | - | - | - | - | - | - | 6,002 | - | 6,002 |
| Change in fair value of financial assets at fair value through | | | | | | | | | |
| other comprehensive income | - | - | - | - | (11,522) | - | - | - | (11,522) |
| Realization of investment revaluation reserve upon disposal of financial assets | | | | | | | | | |
| at fair value through other | | | | | | | | | |
| comprehensive income | _ | _ | _ | _ | (11) | _ | _ | 11 | _ |
| 2022 final dividend paid | _ | _ | _ | _ | (11) | _ | _ | (46,941) | (46,941) |
| 2022 second special dividend paid | - | - | - | - | - | - | - | (187,763) | (187,763) |
| At 31 March 2023 | 1,679,086 | 97,703 | 403,446 | 2,898 | 25,281 | 11,876 | (40,857) | 1,512,758 | 3,692,191 |
| Loss for the year | _ | _ | - | _ | _ | _ | _ | (320,738) | (320,738) |
| Net exchange differences | _ | _ | _ | _ | _ | _ | (113,640) | - | (113,640) |
| Share of exchange reserve of | | | | | | | | | |
| a joint venture | - | - | - | - | _ | - | (11,201) | _ | (11,201) |
| Change in fair value of financial assets at fair value through | | | | | | | | | |
| other comprehensive income | - | - | - | - | (19,744) | - | - | - | (19,744) |
| At 31 March 2024 | 1,679,086 | 97,703 | 403,446 | 2,898 | 5,537 | 11,876 | (165,698) | 1,192,020 | 3,226,868 |

Statutory reserve represents enterprise expansion fund and general reserve fund set aside by subsidiaries in accordance with the relevant laws and regulations in the PRC.

33. Borrowings

| | 2024 HK\$'000 | 2023 HK\$'000 |
|--|------------------|------------------|
| Unsecured long-term bank borrowings | 230,711 | 474,052 |
| Secured long-term bank borrowings | 421,550 | 352,188 |
| Total bank borrowings | 652,261 | 826,240 |
| The long-term bank borrowings are analyzed as follows: | 2024 | 2023 |
| | HK\$'000 | HK\$'000 |
| Long-term bank borrowings | 652,261 | 826,240 |
| Current portion included in current liabilities: | | |
| Portion due within one year | (494,473) | (402,230) |
| Portion due after one year which contains a repayment | | |
| on demand clause | - | (80,711) |
| | (494,473) | (482,941) |
| | 157,788 | 343,299 |

The bank borrowings of the Group are secured by certain assets including investment properties and properties for sale with an aggregate carrying value of HK\$994,995,000 (2023: HK\$831,426,000). Bank borrowings of HK\$421,550,000 (2023: HK\$352,188,000) are also secured by the assignment of rental income from the investment properties and other properties of the Group. As at 31 March 2024, bank borrowings of HK\$356,550,000 (2023: HK\$352,188,000) are guaranteed by the Company, HK\$80,711,000 (2023: HK\$115,302,000) are guaranteed by CCIL, and HK\$215,000,000 (2023: HK\$358,750,000) are guaranteed by both the Company and CCIL.

33. Borrowings (continued)

The bank borrowings are repayable in the following periods based on the agreed scheduled repayment dates set out in the loan agreements:

| | 2024 HK\$'000 | 2023 HK\$'000 |
|---------------------------------|------------------|------------------|
| Within the first year | 494,473 | 402,230 |
| Within the second year | 100,588 | 314,592 |
| Within the third to fifth years | 57,200 | 109,418 |
| | 652,261 | 826,240 |

The effective interest rates of the bank borrowings at the balance sheet date range from 4.54% to 6.31% (2023: 3.78% to 5.53%) per annum. The fair values of the bank borrowings, based on the cash flows discounted at the borrowing rates of 4.54% to 6.31% (2023: 3.78% to 5.53%) per annum, approximate their carrying values and are within level 2 of the fair value hierarchy. The exposure of the bank borrowings to interest rate changes and the contractual repricing dates are 6 months or less.

The bank borrowings are denominated in the following currencies:

| | 2024 | 2023 |
|------------------|----------|----------|
| | HK\$'000 | HK\$'000 |
| Hong Kong dollar | 530,703 | 699,044 |
| MYR | 121,558 | 127,196 |
| | 652,261 | 826,240 |

34. Deferred taxation

The net movements of the deferred taxation liabilities of the Group are as follows:

| At 31 March 2024 | 252,911 |
|---|----------|
| Reclassified as liability held for sale (note 29) | (1,860) |
| Credited to the consolidated income statement (note 12) | (15,779) |
| Changes in exchange rates | (16,720) |
| At 31 March 2023 | 287,270 |
| Disposal of subsidiaries (note 38(d)) | (24,991) |
| Credited to the consolidated income statement (note 12) | (24,466) |
| Changes in exchange rates | (26,846) |
| At 1 April 2022 | 363,573 |
| | HK\$'000 |

The movements in deferred taxation assets and liabilities of the Group (prior to offsetting of balances within the same taxation jurisdiction) during the year are as follows:

Deferred

| | | Deferi | red taxation lia | bilities | | Deferred taxation assets | |
|---|---------------------------------|---|--|------------------------------|-------------------|--------------------------------|--|
| _ | Fair value gains HK\$'000 | Revaluation of investment properties HK\$'000 | Revaluation of financial assets at fair value through profit or loss HK\$'000 | Accelerated tax depreciation | Total HK\$'000 | Tax losses HK\$'000 | |
| At 1 April 2022 | 238,865 | 120,190 | 4,518 | 3,332 | 366,905 | (3,332) | |
| Changes in exchange rates | (17,998) | (8,568) | (280) | _ | (26,846) | _ | |
| (Credited)/charged to the consolidated | | | | | | | |
| income statement | (1,539) | (18,689) | (4,238) | (574) | (25,040) | 574 | |
| Disposal of subsidiaries (note 38(d)) | - | (24,991) | - | - | (24,991) | - | |
| At 31 March 2023 | 219,328 | 67,942 | _ | 2,758 | 290,028 | (2,758) | |
| Changes in exchange rates | (12,868) | (3,830) | (22) | _ | (16,720) | _ | |
| (Credited)/charged to the consolidated | | | | | | | |
| income statement | (1,159) | (17,194) | 2,574 | (971) | (16,750) | 971 | |
| Reclassified as liability held for sale (note 29) | - | (1,860) | - | - | (1,860) | - | |
| At 31 March 2024 | 205,301 | 45,058 | 2,552 | 1,787 | 254,698 | (1,787) | |

34. Deferred taxation (continued)

Deferred taxation liabilities for the fair value gains represent the deferred taxation on the differences between the carrying values of the properties and other assets as included in the consolidated financial statements and the carrying values of these properties and other assets as included in the financial statements of the relevant subsidiaries. The values were based on the date of acquisition of those subsidiaries by the Group.

Deferred taxation liabilities have been provided in full on temporary differences under the liability method using the applicable tax rates prevailing in the countries in which the Group operates and are expected to be settled after more than twelve months from the balance sheet date.

Deferred taxation assets of HK\$270.9 million (2023: HK\$244.5 million) arising from unused tax losses of HK\$1,627.0 million (2023: HK\$1,465.4 million) have not been recognized in the consolidated financial statements. These tax losses either have no expiry dates or will expire within five years for those from the PRC.

35. Loans and payables with non-controlling interests

Loans and payables with non-controlling interests of the Group are unsecured, interest free and not repayable within the next twelve months from the balance sheet date. The balances are denominated in Hong Kong dollar, Renminbi and Euro.

36. Commitments

(a) Capital commitments

| | 2024 | 2023 |
|---|----------|----------|
| | HK\$'000 | HK\$'000 |
| Contracted but not provided for in respect of: | | |
| Property projects and properties | 49,122 | 196,783 |
| Financial assets at fair value through profit or loss | 37,091 | 43,938 |
| | 86,213 | 240,721 |

36. Commitments (continued)

(b) Operating lease rental receivable

The future aggregate minimum lease rental income under non-cancellable operating leases in respect of properties is receivable in the following periods:

| | 2024 | 2023 |
|------------------------|----------|----------|
| | HK\$'000 | HK\$'000 |
| Within the first year | 11,586 | 15,314 |
| Within the second year | 5,070 | 9,911 |
| Within the third year | 1,506 | 3,239 |
| Within the fourth year | 565 | 581 |
| Within the fifth year | 581 | 598 |
| After the fifth year | 2,177 | 2,922 |
| | 21,485 | 32,565 |

The Group leases properties under various agreements which will be terminated between 2024 and 2032 (2023: 2023 and 2032).

37. Financial guarantees

| | 2024 | 2023 |
|--|----------|----------|
| | HK\$'000 | HK\$'000 |
| Guarantees for mortgage loans to purchasers of properties of the | | |
| Group in the PRC (note) | 4,396 | 6,116 |

Note: The financial guarantees provided by the Group represented the guarantees in respect of mortgage loans made by certain banks to certain purchasers of the Group's properties in the PRC. Pursuant to the terms of the guarantees, upon default in mortgage payments by these purchasers, the Group is responsible to repay the outstanding mortgage principals together with accrued interest and penalty owed by the defaulted purchasers to the banks and the Group is entitled to take over the legal title and possession of the related properties. Such guarantees will be terminated upon the earlier of (i) the issuance of the property ownership certificates which is generally available within six months to one year after the purchasers take possession of the relevant properties; or (ii) the satisfaction of mortgage loans by the purchasers of properties. Since the Group is able to retain the purchasers' deposits and sell the properties to recover any amounts paid by the Group to the banks, the estimated net amounts required to be settled by the Group and the fair value of the financial guarantees as calculated are not material and hence not recognized in the consolidated financial statements.

38. Note to the consolidated cash flow statement

Reconciliation of operating loss to cash (used in)/from operations (a)

| | 2024 HK\$'000 | 2023 |
|---|------------------|-----------|
| | | HK\$'000 |
| Operating loss | (338,493) | (327,117) |
| Interest income from bank deposits | (38,539) | (31,128) |
| Dividend income from financial assets at fair value | | |
| through other comprehensive income | (7,366) | (7,366) |
| Net loss of financial assets at fair value through profit or loss | 91,159 | 94,716 |
| Net gain on disposal of property, plant and equipment | (89) | (199) |
| Loss on disposal of subsidiaries | - | 45,739 |
| Change in fair value of investment properties | 76,084 | 78,875 |
| Depreciation of property, plant and equipment | 6,700 | 6,881 |
| Depreciation of right-of-use assets | 1,804 | 3,513 |
| Provision for impairment of properties for sale | 154,756 | 80,688 |
| Provision for impairment of trade debtors | 4,305 | 4,267 |
| Provision for impairment of other receivables | 7,898 | _ |
| Operating loss before working capital changes | (41,781) | (51,131) |
| Decrease in loans and receivables and other deposits | 1,411 | 687 |
| Increase in properties for/under development | | |
| and properties for sale | (103,872) | (53,424) |
| Increase in cemetery assets | (5,774) | (11,922) |
| Decrease in debtors and prepayments | 10,686 | 110,971 |
| (Increase)/decrease in financial assets at fair value | | |
| through profit or loss | (19,506) | 254,005 |
| Increase/(decrease) in creditors and accruals | 9,431 | (1,665) |
| Decrease in sales deposits received | - | (352) |
| Cash (used in)/from operations | (149,405) | 247,169 |

38. Note to the consolidated cash flow statement (continued)

(b) Reconciliation of liabilities arising from financing activities

| | | | Loans and pa | | | |
|----------------------------|-----------------------------|---------------------|-----------------------------|---------------------|----------------------------------|--------------------------|
| | Non- current HK\$'000 | Current HK\$'000 | Non- current HK\$'000 | Current HK\$'000 | Lease liabilities HK\$'000 | Total HK\$'000 |
| At 1 April 2022 | 719,918 | 535,057 | 44,626 | 10,557 | 5,367 | 1,315,525 |
| Cash inflows | 23,106 | 200,000 | 70 | _ | _ | 223,176 |
| Cash outflows | - | (646,731) | _ | - | (3,650) | (650,381) |
| Non-cash changes: | | | | | | |
| Exchange difference | (5,917) | 807 | 216 | (43) | 1 | (4,936) |
| New leases | _ | _ | _ | _ | 126 | 126 |
| Interest expenses of lease | | | | | | |
| liabilities (note 10) | - | - | - | - | 49 | 49 |
| Reclassifications | (393,808) | 393,808 | _ | _ | _ | _ |
| At 31 March 2023 | 343,299 | 482,941 | 44,912 | 10,514 | 1,893 | 883,559 |
| Cash inflows | 76,766 | 10,000 | 65 | _ | _ | 86,831 |
| Cash outflows | _ | (251,745) | - | _ | (1,847) | (253,592) |
| Non-cash changes: | | | | | | |
| Exchange difference | (8,094) | (906) | 164 | (30) | (5) | (8,871) |
| Interest expenses of lease | | | | | | |
| liabilities (note 10) | _ | _ | _ | _ | 7 | 7 |
| Reclassifications | (254,183) | 254,183 | _ | - | - | - |
| At 31 March 2024 | 157,788 | 494,473 | 45,141 | 10,484 | 48 | 707,934 |

(c) Analysis of cash and cash equivalents

| | 2024 | 2023 |
|---|-----------|-----------|
| | HK\$'000 | HK\$'000 |
| Cash and bank balances | 920,141 | 1,239,494 |
| Bank deposits maturing more than three months | | |
| from date of placement | (118,895) | (50,855) |
| Cash and cash equivalents | 801,246 | 1,188,639 |

38. Note to the consolidated cash flow statement (continued)

(d) Disposal of subsidiaries

| | Changan |
|---|----------|
| | Disposal |
| | 2023 |
| | HK\$'000 |
| Consideration | 149,700 |
| Less: Transaction costs and related expenses | (351) |
| Net proceeds | 149,349 |
| Details of net assets at the date of disposal: | |
| Investment properties | 215,119 |
| Debtors and prepayments | 167 |
| Cash and bank balances | 1,311 |
| Creditors and accruals | (1,456) |
| Taxation payable | (1,064) |
| Deferred taxation liabilities | (24,991) |
| Net assets disposed of | 189,086 |
| Realization of exchange reserve upon disposal | 6,002 |
| Loss on disposal of subsidiaries (note 7B) | (45,739) |
| | 149,349 |
| Analysis of loss on the disposal of subsidiaries: | |
| Loss on disposal of subsidiaries (note 7B) | (45,739) |
| Less: PRC withholding corporate income tax (note 12) | (3,441) |
| Net loss on the disposal of subsidiaries after taxation | (49,180) |
| Analysis of net cash inflow in respect of the disposal: | |
| Net cash consideration received | 149,349 |
| Less: Consideration receivable in debtors and prepayments | (3,400) |
| Cash and bank balances disposed of | (1,311) |
| Net cash inflow from the disposal | 144,638 |
| Represented by: | |
| Net proceeds from disposal of subsidiaries included | |
| in cash flows from investing activities | 144,638 |

39. Approval of the consolidated financial statements

The consolidated financial statements were approved by the Board on 26 June 2024.

40. Balance sheet and reserves movement of the Company

Balance sheet of the Company

As at 31 March 2024

| | | 2024 | 2023 |
|--|------|-----------|-----------|
| | Note | HK\$'000 | HK\$'000 |
| Non-current assets | | | |
| Subsidiaries | | 65,036 | 65,036 |
| Loans receivable from subsidiaries | | 194,882 | 185,339 |
| | | 259,918 | 250,375 |
| Current assets | | | |
| Debtors and prepayments | | 1,548 | 2,542 |
| Amounts due from subsidiaries | | 3,778,698 | 3,792,946 |
| Cash and bank balances | | 546,970 | 841,940 |
| | | 4,327,216 | 4,637,428 |
| Current liabilities | | | |
| Creditors and accruals | | 1,564 | 1,061 |
| Current portion of long-term bank borrowings | | 80,711 | 115,302 |
| Amount due to a subsidiary | | 2,475 | 15,238 |
| | | 84,750 | 131,601 |
| Net current assets | | 4,242,466 | 4,505,827 |
| Net assets | | 4,502,384 | 4,756,202 |
| Equity | | | |
| Share capital | 31 | 117,352 | 117,352 |
| Reserves | а | 4,385,032 | 4,638,850 |
| Total equity | | 4,502,384 | 4,756,202 |

The balance sheet of the Company was approved by the Board on 26 June 2024 and was signed on its behalf by:

Albert Chuang Ka Pun

Director

Ann Li Mee Sum

Director

40. Balance sheet and reserves movement of the Company (continued)

(a) Reserves movement of the Company

| | Share premium HK\$'000 | Capital reserve HK\$'000 | Retained profits HK\$'000 | Total HK\$'000 |
|--------------------------|------------------------------|--------------------------------|---------------------------------|--------------------------|
| At 1 April 2022 | 1,679,086 | 457,792 | 2,645,416 | 4,782,294 |
| Profit for the year | _ | _ | 91,260 | 91,260 |
| 2022 final dividend paid | _ | _ | (46,941) | (46,941) |
| 2022 second special | | | | |
| dividend paid | - | - | (187,763) | (187,763) |
| At 31 March 2023 | 1,679,086 | 457,792 | 2,501,972 | 4,638,850 |
| Loss for the year | _ | - | (253,818) | (253,818) |
| At 31 March 2024 | 1,679,086 | 457,792 | 2,248,154 | 4,385,032 |

Total distributable reserves of the Company amounted to HK\$2,248,154,000 (2023: HK\$2,501,972,000) as at 31 March 2024.

41. Principal subsidiaries

| Name | Place of incorporation/ operation | Registered capital/ issued capital | Effective interest held by the Group 2024 2023 | | Principal activities |
|---|---|--|--|--------|---|
| Anshan Chuang's Property Development Company Limited (note ii) | PRC | RMB470,000,000 | 100.0% | 100.0% | Property development and investment |
| Anshan Chuang's Real Estate Development Company Limited (note ii) | PRC | RMB210,000,000 | 100.0% | 100.0% | Property development and investment |
| Chengdu Chuang's Investment Services Limited (note ii) | PRC | HK\$80,000,000 | 100.0% | 100.0% | Property development and investment |
| China Art Exchange Limited | Hong Kong | HK\$1,000,000 with 10,000,000 shares | 100.0% | 100.0% | Trading of merchandises |
| China Cyberworld Limited (note i) | Hong Kong | HK\$2 with 2 shares | 100.0% | 100.0% | Property development and investment |
| Chinaculture.com Limited (note i) | British Virgin Islands/ Hong Kong | US\$1 with 1 share | 100.0% | 100.0% | Investment holding |
| Chuang's China Capital Limited | Hong Kong | HK\$1 with 1 share | 100.0% | 100.0% | Investment holding, securities investment and trading |
| Chuang's China Italia Plaza Limited | Hong Kong | HK\$2 with 2 shares | 100.0% | 100.0% | Investment holding and money lending |
| Chuang's China Realty Limited (note i) | Bermuda/ Hong Kong | HK\$100,000 with 2,000,000 shares | 100.0% | 100.0% | Investment holding |

41. Principal subsidiaries (continued)

| Name | Place of incorporation/operation | Registered capital/ issued capital | | terest held Group | Principal activities |
|--|---|--|--------|----------------------|--|
| | | | 2024 | 2023 | |
| Chuang's China Technology Limited (note i) | Hong Kong | HK\$117,622,779 with 458,310,965 shares | 100.0% | 100.0% | Investment holding, securities investment and trading |
| Chuang's China Treasury Limited (note i) | Cayman Islands/ Hong Kong | US\$1 with 1 share | 100.0% | 100.0% | Investment holding |
| Chuang's Properties (Central Plaza) Sdn. Bhd. | Malaysia | MYR5,000,000 with 5,000,000 shares | 100.0% | 100.0% | Property investment |
| Dragon Rich Investments Limited | Hong Kong | HK\$100 with 100 shares | 85.0% | 85.0% | Investment holding |
| Fortune Wealth Memorial Park (Si Hui) Limited (note iii) | PRC | HK\$183,760,000 | 86.0% | 86.0% | Development and construction of cemetery and provision of related management services in the PRC |
| Gold Capital Profits Limited | British Virgin Islands/ Hong Kong | US\$171 with 171 shares | 85.4% | 85.4% | Investment holding |
| Gold Prosperity Limited | Hong Kong | HK\$1 with 1 share | 100.0% | 100.0% | Property investment |
| Guangzhou Heng Yang Investment Services Limited (note ii) | PRC | RMB40,000,000 | 100.0% | 100.0% | Investment holding |

41. Principal subsidiaries (continued)

| | Place of incorporation/ | Registered capital/ | | iterest held | . |
|--|---|-------------------------------------|----------------|-------------------|-------------------------------------|
| Name | operation | issued capital | by the 2024 | Group 2023 | Principal activities |
| Hunan Han Ye Real Estate Development Company Limited (note iv) | PRC | RMB25,000,000 | 69.2% | 69.2% | Property development and investment |
| MD Limited | Hong Kong | HK\$1,000,000 with 1,000,000 shares | 100.0% | 100.0% | Securities investment and trading |
| Noble Century Investment Limited | Hong Kong | HK\$6,750,000 with 2,000,000 shares | 76.9% | 76.9% | Investment holding |
| Rich Joint Limited | Hong Kong | HK\$1 with 1 share | 100.0% | 100.0% | Securities investment and trading |
| Star Value Investments Limited | Hong Kong | HK\$1 with 1 share | 100.0% | 100.0% | Property development and investment |
| Versilcraft Holdings Limited | British Virgin Islands/ Hong Kong | US\$300 with 300 shares | 66.7% | 66.7% | Manufacture of yacht |
| Versilcraft International Limited | Hong Kong | HK\$1 with 1 share | 66.7% | 66.7% | Manufacture of yacht |

Notes:

Directly held by the Company (i)

⁽ii) Wholly foreign owned enterprise

⁽iii) Sino-foreign cooperative joint venture enterprise

⁽iv) Sino-foreign equity joint venture enterprise

Particulars of Principal Properties

The following list contains only properties held by the Group as at 31 March 2024 which are material to the Group as the Directors are of the opinion that a complete list will be of excessive length.

Investment properties 1.

| Location | Term | Usage | Group's interest |
|--|--------------|--|------------------|
| The People's Republic of China (the "PRC") Chuang's Mid-town, Anshan, Liaoning | | | |
| - Commercial podium | Medium lease | Commercial | 100.0% |
| – Twin tower (Block AB and C) | Medium lease | Residential/Serviced apartments/Offices | 100.0% |
| Hotel and resort villas, Xiamen, Fujian | Medium lease | Resort and villa | 59.5% |
| Commercial property, Shatian, Dongguan, Guangdong | Medium lease | Commercial | 100.0% |
| 1 villa, Phase II, Chuang's Le Papillon, Guangzhou, Guangdong (note 29) | Medium lease | Residential | 100.0% |
| Hong Kong The Esplanade Place, Yip Wong Road, Tuen Mun Town Lot No. 514, Tuen Mun, New Territories | Medium lease | Commercial/ Carparking spaces | 100.0% |
| Malaysia Wisma Chuang, No. 34 Jalan Sultan Ismail, 50250 Kuala Lumpur, Lot No. 1262, Section 57, Kuala Lumpur, Federal Territory | Freehold | Commercial/Offices/ Carparking spaces | 100.0% |

2. Property projects

| Location | Stage of completion | Expected completion date | Usage | Site area | Gross floor area | Group's |
|------------------------------|--------------------------------|--------------------------|------------------|-----------|---------------------|---------|
| | | | | | 41 | |
| Hong Kong | | | | (sq. | π.) | |
| ARUNA, | Completed | Completed | Residential/ | 4,320 | 40,994 | 100.0% |
| No. 8 Ping Lan Street, | | | Commercial | | | |
| Ap Lei Chau, | | | | | | |
| Aplichau Inland Lot No. 46 | | | | | | |
| Apriciad illiand Lot No. 40 | | | | | | |
| The PRC | | | | (sq. | m.) | |
| Chuang's Plaza, | Master planning in | N/A | Comprehensive | 39,449 | Pending | 100.0% |
| Anshan, Liaoning | progress | | development area | , | | |
| Anshan, Liaoning | progress | | development area | | | |
| Beverly Hills (also known as | Completed | Completed | Residential | 95,948 | 5,800 | 69.2% |
| Ju Hao Shan Zhuang), | | | | | -, | |
| • | C | N1/A | | | 11 500 | (0.00/ |
| Changsha, Hunan | Superstructure works completed | N/A | Commercial/Hotel | | 11,500 | 69.2% |

Particulars of Listed Corporate Bonds

The Group holds the following portfolio of listed corporate bonds as at 31 March 2024:

| Stock code Pand Sum S | | | | | | Percentage of market |
|--|--------------|--------|--|------------|--------|-------------------------|
| Stock code Sunar China Holdings Limited Sin cash/6.75% with PIK, due 2029 Sin cash/7.25% with PIK, due 2032 Sin a wholly-owned subsidiary of China Aoyuan Group Limited Sin cash/9.8% with PIK, due 2029 1,763 Sin cash/9.8% with PIK, due 2029 1,764 Sin cash/9.8% with PIK, due 2030 1,360 Sin cash/9.8% with PIK, due 2031 1,774 Sin cash/9.8% wit | | | | Face value | | |
| Stock code Bond suer held as at 31 March 2024 32 March 2024 32 March 2024 32 March 2025 32 | | | | | Market | |
| Stock code Bond | | | | | | • |
| Sunac China Holdings Limited Sunac China Holdings Limited | Stock code | Bond | issuer | | | |
| 1918 Sunac China Holdings Limited (a) 5% in cash/6% with payment-in-kind | | | | | | |
| (a) 5% in cash/6% with payment-in-kind | Restructurin | g exer | cises completed: | | | |
| ("PIK"), due 2025 (b) 5.25% in cash/6.25% with PIK, due 2026 (c) 5.5% in cash/6.5% with PIK, due 2027 (d) 5.75% in cash/6.75% with PIK, due 2028 (e) 6% in cash/7% with PIK, due 2029 (f) 6.25% in cash/7.25% with PIK, due 2030 (g) convertible, 1% with PIK, due 2032 3,588 Add Hero Holdings Limited, a wholly-owned subsidiary of China Aoyuan Group Limited (a) 7.5% in cash/9.5% with PIK, due 2030 (c) 8.8% in cash/9.8% with PIK, due 2031 China Aoyuan Group Limited (d) 5.5% with PIK, due 2031 China Aoyuan Group Limited (e) 5.5% with PIK, due 2031 China Aoyuan Group Limited (d) 5.5% with PIK, due 2031 691 | 1918 | Sunac | China Holdings Limited | | | |
| (c) 5.5% in cash/6.5% with PIK, due 2027 (d) 5.75% in cash/6.75% with PIK, due 2028 (e) 6% in cash/7.25% with PIK, due 2029 (f) 6.25% in cash/7.25% with PIK, due 2030 (g) convertible, 1% with PIK, due 2032 5,992 3,588 Add Hero Holdings Limited, a wholly-owned subsidiary of China Aoyuan Group Limited (a) 7.5% in cash/9.8% with PIK, due 2029 (b) 8% in cash/9.8% with PIK, due 2030 (c) 8.8% in cash/9.8% with PIK, due 2031 China Aoyuan Group Limited (d) 5.5% with PIK, due 2031 691 | | (a) | · · | 474 | | |
| (d) 5.75% in cash/6.75% with PIK, due 2028 (e) 6% in cash/7% with PIK, due 2029 (f) 6.25% in cash/7.25% with PIK, due 2030 (g) convertible, 1% with PIK, due 2032 5,992 3,588 Add Hero Holdings Limited, a wholly-owned subsidiary of China Aoyuan Group Limited (a) 7.5% in cash/9% with PIK, due 2029 (b) 8% in cash/9% with PIK, due 2030 (c) 8.8% in cash/9.8% with PIK, due 2031 1,774 China Aoyuan Group Limited (d) 5.5% with PIK, due 2031 691 | | (b) | 5.25% in cash/6.25% with PIK, due 2026 | 474 | | |
| (e) 6% in cash/7% with PIK, due 2029 (f) 6.25% in cash/7.25% with PIK, due 2030 (g) convertible, 1% with PIK, due 2032 571 5,992 3,588 0.076% 3883 Add Hero Holdings Limited, a wholly-owned subsidiary of China Aoyuan Group Limited (a) 7.5% in cash/8.5% with PIK, due 2029 (b) 8% in cash/9% with PIK, due 2030 (c) 8.8% in cash/9.8% with PIK, due 2031 1,774 China Aoyuan Group Limited (d) 5.5% with PIK, due 2031 691 | | (c) | 5.5% in cash/6.5% with PIK, due 2027 | 949 | | |
| (f) 6.25% in cash/7.25% with PIK, due 2030 (g) convertible, 1% with PIK, due 2032 571 5,992 3,588 0.076% 3883 Add Hero Holdings Limited, a wholly-owned subsidiary of China Aoyuan Group Limited (a) 7.5% in cash/8.5% with PIK, due 2029 (b) 8% in cash/9% with PIK, due 2030 (c) 8.8% in cash/9.8% with PIK, due 2031 1,774 China Aoyuan Group Limited (d) 5.5% with PIK, due 2031 691 | | (d) | 5.75% in cash/6.75% with PIK, due 2028 | 1,426 | | |
| (g) convertible, 1% with PIK, due 2032 571 5,992 3,588 0.076% 3883 Add Hero Holdings Limited, a wholly-owned subsidiary of China Aoyuan Group Limited (a) 7.5% in cash/8.5% with PIK, due 2029 (b) 8% in cash/9% with PIK, due 2030 (c) 8.8% in cash/9.8% with PIK, due 2031 China Aoyuan Group Limited (d) 5.5% with PIK, due 2031 691 | | (e) | 6% in cash/7% with PIK, due 2029 | 1,427 | | |
| 3883 Add Hero Holdings Limited, | | (f) | | 671 | | |
| Add Hero Holdings Limited, a wholly-owned subsidiary of China Aoyuan Group Limited (a) 7.5% in cash/8.5% with PIK, due 2029 1,763 (b) 8% in cash/9% with PIK, due 2030 1,360 (c) 8.8% in cash/9.8% with PIK, due 2031 1,774 China Aoyuan Group Limited (d) 5.5% with PIK, due 2031 691 | | (g) | convertible, 1% with PIK, due 2032 | 571 | _ | |
| a wholly-owned subsidiary of China Aoyuan Group Limited (a) 7.5% in cash/8.5% with PIK, due 2029 1,763 (b) 8% in cash/9% with PIK, due 2030 1,360 (c) 8.8% in cash/9.8% with PIK, due 2031 1,774 China Aoyuan Group Limited (d) 5.5% with PIK, due 2031 691 | | | | 5,992 | 3,588 | 0.076% |
| China Aoyuan Group Limited (a) 7.5% in cash/8.5% with PIK, due 2029 1,763 (b) 8% in cash/9% with PIK, due 2030 1,360 (c) 8.8% in cash/9.8% with PIK, due 2031 1,774 China Aoyuan Group Limited (d) 5.5% with PIK, due 2031 691 | 3883 | Add H | Hero Holdings Limited, | | | |
| (a) 7.5% in cash/8.5% with PIK, due 2029 1,763 (b) 8% in cash/9% with PIK, due 2030 1,360 (c) 8.8% in cash/9.8% with PIK, due 2031 1,774 China Aoyuan Group Limited (d) 5.5% with PIK, due 2031 691 | | a w | holly-owned subsidiary of | | | |
| (b) 8% in cash/9% with PIK, due 2030 1,360 (c) 8.8% in cash/9.8% with PIK, due 2031 1,774 China Aoyuan Group Limited (d) 5.5% with PIK, due 2031 691 | | Chi | na Aoyuan Group Limited | | | |
| (c) 8.8% in cash/9.8% with PIK, due 2031 1,774 China Aoyuan Group Limited (d) 5.5% with PIK, due 2031 691 | | (a) | | | | |
| China Aoyuan Group Limited (d) 5.5% with PIK, due 2031 691 | | (b) | | | | |
| (d) 5.5% with PIK, due 2031 691 | | (c) | 8.8% in cash/9.8% with PIK, due 2031 | 1,774 | | |
| | | China | Aoyuan Group Limited | | | |
| () () () () () () () () () () | | (d) | 5.5% with PIK, due 2031 | 691 | | |
| (e) perpetual, U% for the first 8 years 2,688 | | (e) | perpetual, 0% for the first 8 years | 2,688 | | |
| (f) mandatory convertible, 0%, due 2028 240 | | (f) | mandatory convertible, 0%, due 2028 | 240 | | |
| <u>8,516</u> 1,071 0.023% | | | | 8,516 | 1,071 | 0.023% |

| Stock code | Bond issuer | Face value of bonds held as at 31 March 2024 US\$'000 | Market value as at 31 March 2024 HK\$'000 | Percentage of market value to the Group's total assets as at 31 March 2024 |
|------------|---|---|---|--|
| Others: | | | | |
| 1233 | Times China Holdings Limited# | | | |
| | (a) 5.55%, due 2024 | 5,000 | | |
| | (b) 6.6%, due 2023 | 4,000 | _ | |
| | | 9,000 | 1,768 | 0.038% |
| 1638 | Kaisa Group Holdings Ltd.# | | | |
| | (a) 8.5%, due 2022 | 8,400 | | |
| | (b) 11.25%, due 2022 | 3,000 | _ | |
| | | 11,400 | 2,027 | 0.043% |
| 1777 | Fantasia Holdings Group Co., Limited# | | | |
| | (a) 11.75%, due 2022 | 10,000 | | |
| | (b) 12.25%, due 2022 | 2,000 | _ | |
| | | 12,000 | 1,713 | 0.036% |
| 1813 | KWG Group Holdings Limited# (7.4%, due 2024) | 5,000 | 2,787 | 0.059% |
| 2768 | Jiayuan International Group Limited# | | | |
| | (a) 12%, due 2022 | 1,000 | | |
| | (b) 12.5%, due 2023 | 2,000 | | |
| | | 3,000 | 250 | 0.005% |
| 2777 | Easy Tactic Limited, a wholly-owned subsidiary of Guangzhou R&F Properties Co., Ltd. (6.5% in cash/7.5% with PIK, due 2025) | 1,108 | 310 | 0.007% |

| Stock code | Bond issuer | Face value of bonds held as at 31 March 2024 US\$'000 | Market value as at 31 March 2024 HK\$'000 | Percentage of market value to the Group's total assets as at 31 March 2024 | | |
|------------|--|---|---|---|--|--|
| 3301 | Ronshine China Holdings Limited# | | | | | |
| | (a) 7.35%, due 2023 | 5,000 | | | | |
| | (b) 8.1%, due 2023 | 5,000 | | | | |
| | | 10,000 | 1,180 | 0.025% | | |
| 3333 | China Evergrande Group# | | | | | |
| | (a) 7.5%, due 2023 | 10,743 | | | | |
| | (b) 8.25%, due 2022 | 11,600 | | | | |
| | (c) 8.75%, due 2025 | 4,714 | | | | |
| | | 27,057 | 2,434 | 0.052% | | |
| 6158 | Zhenro Properties Group Limited# | | | | | |
| | (a) 8%, due 2023 | 2,000 | | | | |
| | (b) 9.15%, due 2023 | 3,000 | | | | |
| | | 5,000 | 306 | 0.007% | | |
| 600606 | Greenland Global Investment Limited, a wholly-owned subsidiary of Greenland Holdings Corporation Limited (6.125%, due 2029) | 950 | 883 | 0.019% | | |
| | | 99,023 | 18,317 | 0.390% | | |

Bonds of these issuers were in default as at the date of this report.

Note: Principal businesses of the bond issuers were stated in the latest annual reports of the respective bond issuers.

Summary of Financial Information

Results

| | 2020 HK\$'000 | 2021 HK\$'000 | 2022 HK\$'000 | 2023 HK\$'000 | 2024 HK\$'000 |
|--|------------------|------------------|------------------|------------------|------------------|
| Revenues | 177,523 | 1,779,654 | 204,540 | 63,010 | 110,499 |
| (Loss)/profit attributable to equity holders | (192,355) | 419,039 | 227,757 | (328,687) | (320,738) |
| (Loss)/earnings per share (HK cents) | (8.19) | 17.84 | 9.70 | (14.00) | (13.67) |
| Dividend per share (HK cents) | | | | | |
| Interim | _ | 1.50 | 2.00 | _ | - |
| Final | _ | 1.50 | 2.00 | _ | - |
| Special | _ | _ | 4.00 | _ | - |
| Second special | - | - | 8.00 | - | - |
| Total | _ | 3.00 | 16.00 | - | - |

Assets and Liabilities

| | 2020 HK\$'000 | 2021 HK\$'000 | 2022 HK\$'000 | 2023 HK\$'000 | 2024 HK\$'000 |
|----------------------------------|------------------|------------------|------------------|------------------|------------------|
| | 11K\$ 000 | 111/4 000 | 11/4 000 | 1110000 | ПК\$ 000 |
| Non-current assets | 3,766,338 | 2,871,343 | 2,860,458 | 2,378,190 | 2,158,980 |
| Current assets | 4,544,601 | 4,433,972 | 3,815,672 | 3,001,217 | 2,536,007 |
| Total assets | 8,310,939 | 7,305,315 | 6,676,130 | 5,379,407 | 4,694,987 |
| Total liabilities | (4,433,966) | (2,761,991) | (1,999,660) | (1,474,421) | (1,266,031) |
| Non-controlling interests | (107,319) | (123,571) | (115,936) | (95,443) | (84,736) |
| Shareholders' funds | 3,769,654 | 4,419,753 | 4,560,534 | 3,809,543 | 3,344,220 |
| Net asset value per share (HK\$) | 1.60 | 1.88 | 1.94 | 1.62 | 1.42 |

Net Debt to Equity Ratio

| | 2020 HK\$'M | 2021 HK\$'M | 2022 HK\$'M | 2023 HK\$'M | 2024 HK\$'M |
|---|----------------|----------------|----------------|----------------|----------------|
| Cash and bank balances and investments held for trading | 1,461.5 | 1.899.0 | 1.953.1 | 1,337.5 | 938.8 |
| (note) | , | | , | , | |
| Bank borrowings | 1,901.0 | 1,816.3 | 1,255.0 | 826.2 | 652.3 |
| Net debt to equity ratio (%) | 11.7 | N/A | N/A | N/A | N/A |

Note: Amount of investments held for trading since 2021 included listed bond and equities investments only.

Notice of Annual General Meeting

NOTICE IS HEREBY GIVEN that the annual general meeting of Chuang's China Investments Limited (the "Company") will be held via a virtual meeting online at https://spot-emeeting.tricor.hk/#/298 on Monday, 9 September 2024 at 2:30 p.m. for the following purposes:

- To receive and consider the audited consolidated financial statements and the reports of the Directors and the auditor for the year ended 31 March 2024.
- 2. To re-elect Mr. Albert Chuang Ka Pun as an executive Director.
 - (b) To re-elect Miss Ann Li Mee Sum as an executive Director.
 - To re-elect Mr. Geoffrey Chuang Ka Kam as an executive Director. (c)
 - (d)To authorize the board of Directors to fix the remuneration of the Directors.
- To re-appoint PricewaterhouseCoopers as the auditor and to authorize the board of Directors to fix its remuneration.
- To consider and, if thought fit, pass with or without amendments the following resolutions as ordinary resolutions:

Ordinary Resolutions

(A)"THAT:

- subject to paragraph (b) below, the exercise by the Directors of the Company during the Relevant Period (as defined below) of all the powers of the Company to repurchase shares of HK\$0.05 each (the "Shares") in the capital of the Company on The Stock Exchange of Hong Kong Limited (the "Stock Exchange"), subject to and in accordance with all applicable laws and the requirements of the Rules Governing the Listing of Securities on the Stock Exchange (the "Listing Rules") as amended from time to time, be and is hereby generally and unconditionally approved;
- the aggregate number of Shares of the Company to be repurchased by the Company pursuant to the approval in paragraph (a) above shall not exceed 10 per cent. of the number of issued Shares of the Company at the date of the passing of this Resolution, and the said approval shall be limited accordingly; and

- for the purpose of this Resolution, "Relevant Period" means the period from the date of the passing of this Resolution until whichever is the earliest of:
 - the conclusion of the next annual general meeting of the Company; (i)
 - the expiry of the period within which the next annual general meeting of the Company is required by the bye-laws of the Company or the Companies Act 1981 of Bermuda or any other applicable law of Bermuda to be held; or
 - the passing of an ordinary resolution by shareholders of the Company (the "Shareholders") in general meeting revoking, varying or renewing the authority given to the Directors of the Company by this Resolution."

"THAT: (B)

- subject to paragraph (c) below, the exercise by the Directors of the Company during the Relevant Period (as defined below) of all the powers of the Company to allot, issue and deal with unissued Shares in the capital of the Company and to make or grant offers, agreements, options and other rights, or issue warrants and other securities, which might require the exercise of such powers be and is hereby generally and unconditionally approved;
- (b) the approval in paragraph (a) above shall authorize the Directors of the Company during the Relevant Period to make or grant offers, agreements, options and other rights, and issue warrants and other securities, which might require the exercise of such powers after the end of the Relevant Period;
- the aggregate number of Shares allotted or to be allotted or agreed conditionally or unconditionally to be allotted or issued (whether pursuant to an option or otherwise) by the Directors of the Company pursuant to the approval in paragraph (a) above, otherwise than pursuant to or in consequence of:
 - a Rights Issue (as defined below); or (i)
 - the exercise of any option under any option scheme of the Company; or (ii)
 - an issue of Shares upon exercise of the subscription or conversion rights attaching to or under the terms of any warrants of the Company; or
 - (iv) any scrip dividend or similar arrangement in accordance with the bye-laws of the Company; or
 - a specific authority granted by the Shareholders in general meeting, (v)

shall not in aggregate exceed 20 per cent. of the number of issued Shares of the Company at the date of the passing of this Resolution, and the said approval shall be limited accordingly; and

for the purpose of this Resolution:

"Relevant Period" means the period from the date of the passing of this Resolution until whichever is the earliest of:

- the conclusion of the next annual general meeting of the Company; (i)
- (ii) the expiry of the period within which the next annual general meeting of the Company is required by the bye-laws of the Company or the Companies Act 1981 of Bermuda or any other applicable law of Bermuda to be held; or
- (iii) the passing of an ordinary resolution by Shareholders in general meeting revoking, varying or renewing the authority given to the Directors of the Company by this Resolution; and

"Rights Issue" means an offer of Shares in the Company, or an offer of warrants, options or other securities giving rights to subscribe for Shares, open for a period fixed by the Directors of the Company, to holders of Shares whose names appear on the register of members of the Company (and, where appropriate, to holders of other securities of the Company entitled to be offered to them) on a fixed record date in proportion to their then holdings of Shares (or, where appropriate, such other securities), subject in all cases to such exclusions or other arrangements as the Directors of the Company may deem necessary or expedient in relation to fractional entitlements or having regard to any restrictions or obligations under the laws of, or the requirements of any recognized regulatory body or any stock exchange in, any territory outside Hong Kong."

"THAT subject to the passing of Resolutions numbered 4(A) and 4(B), the general mandate granted to the Directors of the Company to allot, issue and deal with unissued Shares in the capital of the Company pursuant to Resolution numbered 4(B) be and is hereby extended by the addition thereto of the number of Shares of the Company repurchased by the Company under the authority granted pursuant to the general mandate to repurchase Shares (as referred to in Resolution numbered 4(A) set out in the notice convening this meeting), provided that such amount of securities so repurchased shall not exceed 10 per cent, of the number of the issued Shares of the Company at the date of the ordinary resolution approving the said general mandate to repurchase Shares."

> By order of the Board of Chuang's China Investments Limited Lee Wai Ching Company Secretary

Hong Kong, 25 July 2024

Notes:

- 1 Any member entitled to attend and vote at the annual general meeting of the Company (the "AGM") is entitled to appoint another person as his proxy to attend and vote instead of him. A proxy need not be a member of the Company.
- 2. To be valid, a proxy form, together with the power of attorney or other authority (if any) under which it is signed or a certified copy thereof, must be deposited at the Company's share registrar in Hong Kong, Tricor Progressive Limited, at 17/F., Far East Finance Centre, 16 Harcourt Road, Hong Kong, not less than 48 hours before the time appointed for holding the AGM or any adjournment thereof.
- For determining the entitlement to attend and vote at the AGM, the register of members of the Company will be closed from Wednesday, 4 September 2024 to Monday, 9 September 2024, both dates inclusive, during which period no transfer of shares will be effected. In order to be eligible to attend and vote at the AGM, all transfers of shares, accompanied by the relevant share certificates, must be lodged with the Company's share registrar in Hong Kong, Tricor Progressive Limited, at 17/F., Far East Finance Centre, 16 Harcourt Road, Hong Kong, for registration not later than 4:30 p.m. on Tuesday, 3 September 2024.
- Concerning Resolutions numbered 2 and 4 above, the information necessary to enable the Shareholders to make decisions on whether to vote for or against the Resolutions, as required by the Listing Rules, will be set out in a separate document from the Company to be enclosed with the 2024 Annual Report.
- The AGM will be conducted via a virtual meeting online through the e-Meeting system. The Shareholders may join the AGM through the e-Meeting system by visiting the website at https://spot-emeeting.tricor.hk/#/298 (the "e-Meeting System") by using their computers, tablet devices or smartphones. Shareholders attending the AGM using the e-Meeting System will be deemed to be present at, and will be counted towards the quorum of the meeting.

Registered Shareholders will be able to attend the AGM, vote, speak, and submit questions or comments online through the e-Meeting System to us and other Shareholders. Each registered Shareholder's personalized login and access code will be sent to him or her under separate copy around one week before the AGM. In the case of joint registered holders of any Share(s), only ONE PAIR of login and access code will be provided to the joint registered holders. Any one of such joint registered holders may attend or vote in respect of such share(s) as if he/she/it was solely entitled thereto.

Non-registered Shareholders whose shares are held in the Central Clearing and Settlement System through banks, brokers, custodians or Hong Kong Securities Clearing Company Limited may also be able to attend the AGM, vote, speak and submit questions or comments online through the e-Meeting System to us and other Shareholders. In this regard, they should consult directly with their banks, brokers or custodians (as the case may be) for the necessary arrangements.

For online voting at the AGM, the Shareholders can refer to our separate letter to be sent to you and the Online Meeting User Guide (by visiting the hyperlink or scanning the QR code as printed therein) for details. If you have any gueries on the above, please contact the Company's share registrar in Hong Kong, Tricor Progressive Limited, via their hotline at (852) 2975 0928 from 9:00 a.m. to 5:00 p.m. (Monday to Friday, excluding Hong Kong public holidays).

Shareholders who wish to attend the AGM and exercise their voting rights can be achieved in one of the following ways:

- attend the AGM via e-Meeting System which enables live streaming and interactive platform for questions and answers and submit their voting online; or
- appoint chairman of the AGM or other persons as your proxy to vote on your behalf.

Each registered Shareholder is requested to provide a valid email address of his or her proxy (except appointing "the Chairman of the Meeting" as proxy) for the proxy to receive the login and access code to view a live streaming webcast of the AGM, vote, speak and submit questions or comments online through the e-Meeting System. The proxy's authority and instruction will be revoked if the registered Shareholder attend and vote at the AGM via the e-Meeting system.

If Typhoon Signal No. 8 or above, or "extreme conditions" caused by super typhoons, or a "black" rainstorm warning is in effect any time and remains in force at 12:00 noon on the date of the AGM, the meeting will be postponed. The Company will post an announcement on the respective website of the Company and the Stock Exchange to notify Shareholders of the date and time of the rescheduled meeting as soon as practicable.

Chuang's China Investments Limited

(Incorporated in Bermuda with limited liability) Stock Code: 298

25th Floor, Alexandra House, 18 Chater Road, Central, Hong Kong

www.chuangs-china.com