IDG Energy Investment Limited IDG 能源投資有限公司

(Incorporated in Bermuda with limited liability) (於百慕達註冊成立之有限公司)

Stock Code 股份代號:650

IDG Energy Investment

Annual Report 年報 2022



CONTENTS目錄

CORPORATE INFORMATION	公司資料	2
CORPORATE PROFILE	公司概況	4
FINANCIAL SUMMARY	財務概要	7
OPERATING SUMMARY	營運概要	10
CHAIRMAN'S STATEMENT	主席報告	13
MANAGEMENT DISCUSSION AND ANALYSIS	管理層討論及分析	16
DIRECTORS' AND SENIOR MANAGEMENT'S BIOGRAPHIES	董事及高級管理人員簡介	75
REPORT OF THE DIRECTORS	董事會報告	83
CONTRACTUAL ARRANGEMENTS	合約安排	106
CORPORATE GOVERNANCE REPORT	企業管治報告	126
ENVIRONMENTAL, SOCIAL AND GOVERNANCE REPORT	環境、社會及管治報告	146
INDEPENDENT AUDITOR'S REPORT	獨立核數師報告	225
AUDITED CONSOLIDATED FINANCIAL STATEMENTS	經審核綜合財務報表	
CONSOLIDATED STATEMENT OF PROFIT OR LOSS	綜合損益表	233
CONSOLIDATED STATEMENT OF PROFIT OR LOSS AND OTHER COMPREHENSIVE INCOME	綜合損益及其他全面收益表	235
CONSOLIDATED STATEMENT OF FINANCIAL POSITION	綜合財務狀況表	236
CONSOLIDATED STATEMENT OF CHANGES IN EQUITY	綜合權益變動表	239
CONSOLIDATED CASH FLOW STATEMENT	綜合現金流量表	240
NOTES TO THE CONSOLIDATED FINANCIAL STATEMENTS	綜合財務報表附註	242

CORPORATE INFORMATION 公司資料

THE COMPANY IDG Energy Investment Limited (the "Company")

BOARD OF DIRECTORS

Executive Directors WANG Jingbo (Chairman) LIU Zhihai

Non-executive Directors

LIN Dongliang SHONG Hugo

Independent Non-executive Directors

GE Aiji SHI Cen CHAU Shing Yim David

AUDIT COMMITTEE

CHAU Shing Yim David (Chairman) SHI Cen LIN Dongliang

REMUNERATION COMMITTEE

CHAU Shing Yim David (Chairman) GE Aiji SHONG Hugo

NOMINATION COMMITTEE

GE Aiji (Chairman) SHI Cen WANG Jingbo

JOINT COMPANY SECRETARIES

TAN Jue (Chief Financial Officer)NG Sau Mei (Appointed on 31 May 2022)NG Tung Ching Raphael (Appointed on 28 March 2022)and resigned on 31 May 2022)KU Sau Shan Lawrence James (Resigned on 28 March 2022)

PRINCIPAL BANKERS

2

DBS Bank (Hong Kong) Limited China Everbright Bank, Tianjin Branch 本公司 IDG能源投資有限公司(「本公司」)

董事會 執行董事 王靜波(主席) 劉知海

非執行董事 林棟梁 熊曉鴿

獨立非執行董事 葛艾繼 石岑

周承炎

審核委員會 周承炎(主席) 石岑 林棟梁

薪酬委員會

周承炎(主席) 葛艾繼 熊曉鴿

提名委員會

葛艾繼(主席) 石岑 王靜波

聯席公司秘書

 譚崛(首席財務官)
 伍秀薇(於2022年5月31日獲委任)
 吳東澄(於2022年3月28日獲委任, 並於2022年5月31日辭任)
 顧受山(於2022年3月28日辭任)

主要往來銀行

星展銀行(香港)有限公司 中國光大銀行天津分行

CORPORATE INFORMATION 公司資料

PRINCIPAL SHARE REGISTRARS AND TRANSFER OFFICE

MUFG Fund Services (Bermuda) Limited 4th Floor North Cedar House 41 Cedar Avenue Hamilton HM 12 Bermuda

HONG KONG BRANCH SHARE REGISTRAR AND **TRANSFER OFFICE**

Computershare Hong Kong Investor Services Limited Shops 1712-1716 17th Floor, Hopewell Centre 183 Queen's Road East Wanchai Hong Kong

REGISTERED OFFICE

Clarendon House 2 Church Street Hamilton HM 11 Bermuda

PRINCIPAL PLACE OF BUSINESS IN HONG KONG

Unit 5507, 55/F, The Center 99 Queen's Road Central Hong Kong

LEGAL ADVISORS

Baker & McKenzie

AUDITOR

KPMG Public Interest Entity Auditor registered in accordance with the Financial Reporting Council Ordinance

STOCK CODE SEHK: 00650

WEBSITE http://www.idgenergyinv.com

主要股份過戶登記處

MUEG Fund Services (Bermuda) Limited 4th Floor North Cedar House 41 Cedar Avenue Hamilton HM 12 Bermuda

香港股份過戶登記分處

香港中央證券登記有限公司 香港 灣仔 皇后大道東183號 合和中心17樓 1712-1716室

註冊辦事處

Clarendon House 2 Church Street Hamilton HM 11 Bermuda

香港主要營業地點

香港 皇后大道中99號 中環中心55樓5507室

法律顧問

貝克 • 麥堅時律師事務所

核數師

畢馬威會計師事務所 於《財務匯報局條例》下的註冊公眾利益實體 核數師

股份代號 聯交所:00650

網址 http://www.idgenergyinv.com

CORPORATE PROFILE 公司概況

The Company is engaged in advanced manufacturing of productivitydriven equipment applied in semiconductor and solar power businesses. It also operates an oil and gas production project in China. The financial statements of the Company are reported by consolidating the financial results of its controlled portfolio companies, whereas the Company's interests in other non-controlling portfolio companies are mostly classified as financial assets at fair value through profit or loss in the Company's financial statements.

As at 31 March 2022, the Company has invested in several portfolio companies in China and abroad, which mainly include Productive Technologies (Shanghai) Limited* (上海普達特半導體設備有限公司) ("**PDT Shanghai**"), Productive Technologies (Xuzhou) Limited* (普達特半導體設備(徐州)有限公司) ("**PDT Xuzhou**"), and Xilin Gol League Hongbo Mining Development Company Limited* (錫林郭勒盟宏博礦 業開發有限公司) ("**Hongbo Mining**"). The principal business of the major portfolio companies are set out as below:

- PDT Shanghai and PDT Xuzhou, established on 14 January 2022 and 22 February 2022 respectively, are wholly-owned subsidiaries of the Company. They are engaged in the manufacturing and sales of equipment for (i) semiconductor, including but not limited to backside thinning equipment, bulk cleaning equipment, solvent equipment, SPM cleaning equipment with specifications of 6 inches, 8 inches and 12 inches and PECVD equipment; and (ii) solar power, including but not limited to cleaning equipment and copper plating equipment. On 18 April 2022, PDT Shanghai received a purchase order of two units of single wafer wet processing equipment (單片濕式處 理設備) (the "Cube Product" or "Product") which focuses on SiC backside clean application (the "PO") from a customer (the "Customer"), which is based in Guangdong Province.
- Hongbo Mining is a wholly-owned portfolio company acquired by the Company in 2016. It is an operating company engaged in exploration, development, production and sale of crude oil in China with its gross sales volume of approximately 285,759 barrels, and gross revenue from sales of approximately HK\$172.9 million for the year ended 31 March 2022. The Company holds 100% equity interest in Hongbo Mining and therefore its financial figures are fully consolidated to the Company's financial statements.

本公司從事應用於半導體及太陽能業務的生產 力驅動型設備的先進製造業,亦於中國經營一 項油氣生產項目。本公司的財務報表乃透過合 併受其控制的投資組合公司的財務業績進行呈 報,而本公司於其他非控股投資組合公司的權 益於本公司財務報表主要分類為透過損益按公 允價值列賬的金融資產。

於二零二二年三月三十一日,本公司已投資中 國以及海外的多家投資組合公司,主要包括上 海普達特半導體設備有限公司(「上海普達 特」)、普達特半導體設備(徐州)有限公司(「徐 州普達特」)及錫林郭勒盟宏博礦業開發有限公 司(「宏博礦業」)。主要投資組合公司的主要業 務載列如下:

- 上海普達特及徐州普達特分別於二零 二二年一月十四日及二零二二年二月 二十二日成立,均為本公司的全資附屬 公司,從事(i)半導體(包括但不限於背側 薄設備、批量清洗設備、溶劑設備、規 格為6吋、8吋及12吋的SPM清洗設備 及PECVD設備)及(ii)太陽能(包括但不 限於清洗設備及銅電鍍設備)設備的製造 及銷售。於二零二二年四月十八日,上 海普達特接獲一名廣東省客戶(「該客 戶」)專注於SiC背面清洗應用的兩組單 片濕式處理設備(「Cube產品」或「產品」) 的採購訂單(「採購訂單」)。
- 宏博礦業是本公司於二零一六年全資收 購的一家投資組合公司,該公司是一家 於中國從事勘探、開發、生產及銷售原 油的營運公司,於截至二零二二年三月 三十一日止年度,其總銷量約285,759 桶,銷售總收入約172,900,000港元。本 公司擁有宏博礦業100%的股權,因此 將其財務數據悉數合併到本公司的財務 報表。

CORPORATE PROFILE 公司概況

- Stonehold Energy Corporation ("Stonehold"), a portfolio company in the upstream oil sector invested by the Company in 2017, owns a world-class shale oil block in Eagle Ford, Texas of the United States (the "U.S."). The total net production and the revenue of Stonehold for FY2021 had reached approximately 572.315 boe and US\$29.2 million, respectively. The Company invested in Stonehold through the provision of a term loan, with a fixed annual interest rate of 8% (the "Term Loan"). In addition, the Company is also entitled to an amount equivalent to 92.5% of the net disposal proceeds upon disposal of the underlying assets. The investment in Stonehold (the "Stonehold **Investment**") is classified as a financial asset at fair value through profit or loss in the Company's financial statements. On 9 June 2022, the Company consented to the realization of the entire assets underlying the Stonehold Investment. The Company expects to receive an aggregated amount of HK\$501.8 million from the realization.
- Jiangxi Jovo Energy Company Limited* (江西九豐能源股份有限 公司) ("JOVO"), an LNG sector portfolio company invested by the Company in 2017, is a comprehensive clean energy service provider focusing on the mid-stream and terminal aspect of the gas industry. JOVO has subsequently completed the initial public offering application and review process (the "IPO"), and trading of its shares on the Shanghai Stock Exchange commenced on 25 May 2021 (stock code: 605090). JOVO offers a wide range of clean energy and related products, such as liquefied natural gas (LNG), liquefied petroleum gas (LPG) and methanol, and comprehensive solutions of international energy provision and integrated application. The Company holds a minority interest in JOVO and classified this investment as a financial asset at fair value through profit or loss in the Company's financial statements.
- Stonehold Energy Corporation (「Stonehold」)是本公司於二零一七年 在上游原油領域投資的一家投資組合公 司,其於美國(「美國」)德克薩斯鷹灘擁 有世界級頁岩油區塊。二零二一財年 Stonehold的總淨產量及收入分別達到約 572,315桶油當量及29,200,000美元。 本公司對 Stonehold 的投資為通過提供定 期貸款,固定年利率為8%(「定期貸 **款**」)。此外,相關資產出售時,本公司 亦有權獲得相當於出售所得款項淨額的 92.5%的金額。於Stonehold的投資 (「Stonehold 投資」)於本公司財務報表 分類為透過損益按公允價值列賬的金融 資產。於二零二二年六月九日,本公司 同意將Stonehold投資的全部相關資產變 現。本公司預計將自變現獲得總金額 501,800,000港元。
- 江西九豐能源股份有限公司(「九豐」)是本公司於二零一七年投資的一家LNG行業投資組合公司,該公司為一間專注於燃氣產業中游及終端領域的綜合清潔能源服務提供商。九豐其後完成首次公開發行申請及審議程序(「首次公開發行」),其股份於二零二一年五月二十五日在上海證券交易所開始買賣(股份代號:605090)。九豐提供廣泛的清潔能源及相關產品,例如液化天然氣(LNG)、液化石油氣(LPG)及甲醇,並為國際能源供應及整體應用提供全面解決方案。本公司擁有九豐的少數股權,並於本公司財務報表將該項投資分類為透過損益按公允價值列賬的金融資產。

CORPORATE PROFILE 公司概況

- JUSDA Energy Technology (Shanghai) Co. Ltd.* (準時達能源科技(上海)有限公司) ("JUSDA Energy"), an investment in LNG value chain made by the Company in 2018, is engaged in LNG logistics services using LNG ISO container model. JUSDA Energy started its business in 2019, and has been providing stable logistics services to its customers helping them to distribute LNG from domestic LNG receiving terminals or source LNG to the overseas markets by using ISO containers. The Company holds 39% equity interest upon completion of all equity contribution in JUSDA Energy and classified this investment as interest in an associate in the Company's financial statements.
- Weipin ("Weipin"), a mobility sector portfolio company acquired by the Company in 2019, is principally engaged in the online ridehailing services business in China. The Company effectively holds 35.5% equity interest in Weipin. With effect from 21 June 2021, the Company no longer controls the majority voting right of the board of directors of Weipin, and the financial results of Weipin have then ceased to be consolidated into the financial statements of the Company. Thereafter, the Company has classified the investment in Weipin as interest in an associate.
- Note: Terms used in this section have the same meanings as those defined in the subsequent sections of this annual report.

- 準時達能源科技(上海)有限公司(「**準時** 達能源」)是本公司於二零一八年於LNG 價值鏈上做出的投資,該公司使用LNG ISO集裝箱模式從事LNG物流服務。準 時達能源於二零一九年開始其業務,已 使用ISO集裝箱向其客戶提供穩定的物 流服務,以幫助彼等自國內LNG接收站 開展LNG分銷業務或向海外市場採購 LNG。準時達能源所有注資完成後,本 公司擁有其39%的股權,並於本公司財 務報表將該項投資分類為於一間聯營公 司的權益。
- Weipin(「Weipin」)是本公司於二零一九 年收購的一家出行行業投資組合公司, 該公司主要於中國從事網約車服務業 務。本公司實際持有Weipin 35.5%的股 權。自二零二一年六月二十一日起,本 公司不再控制Weipin董事會的大多數表 決權,而Weipin的財務業績隨後不再合 併到本公司的財務報表。此後,本公司 已將於Weipin的投資分類為於一間聯營 公司的權益。
- 附註:本節所用詞彙與本年報後續章節所定義者具有相同 含義。

FINANCIAL SUMMARY 財務概要

		Year Ended 31 March 截至三月三十一日止年度				
		2022	2021	2020	2019	2018
		二零二二年	二零二一年	二零二零年	二零一九年	二零一八年
		HK\$'000	HK\$'000	HK\$'000	HK\$'000	HK\$'000
		千港元	千港元	千港元	千港元	千港元
			(Restated)			
			(經重述)			
Revenue from sales and services	銷售和服務收入(附註1)					
(Note 1)		138,326	90,008	243,546	168,026	123,399
Investment (loss)/income (Note 2)	投資(虧損)/收益(附註2)	(328,640)	(297,577)	(244,018)	163,289	74,395
Total (loss)/income from principal	主要業務活動總(虧損)/					
business activities, net of cost	收益(扣除成本)(附註3)					
(Note 3)		(287,470)	(287,090)	(206,152)	237,956	106,576
EBITDA from continuing operations	來自持續經營業務之EBITDA	(410,889)	(300,112)	(210,978)	236,636	101,656
(Loss)/profit before taxation from	來自持續經營業務之除税前					
continuing operations	(虧損)/利潤	(475,100)	(359,156)	(303,843)	35,482	24,323
(Loss)/profit for the year from	來自持續經營業務之年度					
continuing operations (Note 4)	(虧損)/利潤(附註4)	(482,978)	(359,361)	(296,725)	27,379	14,493
Profit/(loss) for the year from	來自已終止經營業務之年度					
discontinued operations (Note 5)	利潤/(虧損)(附註5)	56,924	(77,105)	-	-	-
(Loss)/profit for the year	年度(虧損)/利潤	(426,054)	(436,376)	(296,725)	27,379	14,493
— Attributable to equity	— 本公司權益股東應佔					
shareholders of the Company		(403,761)	(386,701)	(276,790)	27,379	14,493
— Attributable to non-controlling	一 非控股權益應佔					
interests		(22,293)	(49,675)	(19,935)	-	-
Basic (loss)/earnings per share	每股基本(虧損)/盈利					
(HK\$ per share)	(每股港元)					
— Continuing and discontinued	一 持續及已終止經營業務					
operations		(5.830 cent 港仙)	(5.849 cent 港仙)	(4.499 cent 港仙)	0.437 cent 港仙	0.403 cent 港仙
— Continuing operations	一 持續經營業務	(6.974 cent 港仙)	(5.435 cent 港仙)	(4.499 cent 港仙)	0.437 cent 港仙	0.403 cent 港仙
— Discontinued operations	一已終止經營業務	1.144 cent 港仙	(0.414 cent 港仙)	n/a 不適用	n/a 不適用	n/a 不適用
Diluted (loss)/earnings per share	每股攤薄(虧損)/盈利					
(HK\$ per share)	(每股港元)					
— Continuing and discontinued	一 持續及已終止經營業務					
operations		(5.830 cent 港仙)	(5.849 cent 港仙)	(4.499 cent 港仙)	0.436 cent 港仙	0.294 cent 港仙
— Continuing operations	一 持續經營業務	(6.974 cent 港仙)	(5.435 cent 港仙)	(4.499 cent 港仙)	0.436 cent 港仙	0.294 cent 港仙
— Discontinued operations	一已終止經營業務	1.144 cent 港仙	(0.414 cent 港仙)	n/a 不適用	n/a 不適用	n/a 不適用

FINANCIAL SUMMARY 財務概要

				Asat31 March ∜三月三十一日		
		2022 二零二二年 HK\$'000 千港元	2021 二零二一年 HK\$′000 千港元	2020 二零二零年 HK\$'000 千港元	2019 二零一九年 HK\$′000 千港元	2018 二零一八年 HK\$'000 千港元
Non-current assets Current assets Total assets Current liabilities Non-current liabilities	非流動資產 流動資產 資產總值 流動負債 非流動負債	981,125 1,891,981 2,873,106 178,712 100,940	2,417,054 1,188,470 3,605,524 355,843 205,402	2,734,099 1,179,910 3,914,009 277,114 230,107	2,606,207 1,292,562 3,898,769 226,514 128,842	2,314,740 1,948,721 4,263,461 287,003 386,899
Total liabilities Net assets Total equity attributable to equity shareholders of the Company	負債總額 資產淨值 本公司權益股東應佔權益總額	279,652 2,593,454 2,593,454	561,245 3,044,279 2,904,233	507,221 3,406,788 3,229,711	355,356 3,543,413 3,543,413	673,902 3,589,559 3,589,559

Note 1: The revenue from sales represents the revenue generated from the net sales of crude oil produced by Hongbo Mining, a wholly-owned subsidiary of the Company. The increase in revenue was mainly due to the increase of the crude oil price.

The revenue from services represents the revenue from the online ride hailing services provided by Weipin.

- Note 2: According to accounting policy, the investment (loss)/income stated here mainly includes (i) interest income (interest at the rate of 8% per annum) and other fair value changes from the Term Loan granted to Stonehold; and (ii) the net of investment income and losses in the form of fair value gain or loss from other projects. The investment loss was mainly attributable to the fair value change from the Stonehold investment which resulted from the increased uncertainty in the shale oil investment and developments held through the Stonehold investment resulting from the burgeoning global promotion of carbon neutralization where the international community is acting decisively to combat climate change and limit global warming. Such acts have, directly and indirectly, promoted and induced the use of natural gas and other alternative renewable energy and consequently reduced the long-term demand for fossil fuels like crude oil and led to the expected low oil price in the long run.
- Note 3: The total (loss)/income from principal business activities, net of cost represents the above-mentioned revenue from sales and services and investment (loss)/ income, net of the cost of sales of crude oil and cost of rendering of mobility services. The loss was mainly due to the reasons stated above in Note 2.

附註1: 銷售收入指來自宏博礦業(本公司的全資附屬公司)生產原油的銷售淨額的收入。收入增加乃主要由於原油價格上漲所致。

服務收入指Weipin 提供的網約車服務收入。

- 附註2: 根據會計政策,此處所述之投資(虧損)/收益主 要包括(i)授予Stonehold的定期貸款的利息收益 (按年利率8%計息)以及其他公允價值變動;及 (ii)其他項目的公允價值收益或虧損所形成的投資 收益及虧損淨額。投資虧損主要是由於 Stonehold投資公允價值變動,其由於國際社會 正採取果斷行動應對氣候變化及限制全球變暖, 全球大力推廣碳中和導致透過Stonehold投資持 有的頁岩油投資及開發項目的不確定性增加。該 等行動直接及間接提倡及引導使用天然氣及其他 替代性可再生能源,因此減少對原油等化石燃料 的長期需求,導致油價預計將長期保持低位。
- 附註3: 主要業務活動總(虧損)/收益(扣除成本)指上文 所述的銷售和服務收入及投資(虧損)/收益(扣 除原油銷售成本及提供出行服務成本)。該虧損 主要是由於上文附註2所述的原因。

FINANCIAL SUMMARY 財務概要

- Note 4: The loss for FY2021 from continuing operations is primarily attributed to the following factors:
 - The loss from the fair value change of the Stonehold investment and the Symbio Infrastructure investment (formerly known as GNL Quebec investment); and
 - (ii) The loss shared from Weipin as an associate from 22 June 2021 to 31 March 2022.

Please refer to the Section 2.2.2 of the section headed "Management Discussion and Analysis — Business Review" of this annual report for further details of Symbio Infrastructure investment (formerly known as GNL Quebec investment).

Note 5: The Company ceased to consolidate the financial results of Weipin into the financial statements of the Company after the Company lost control on the board and any decision-making process of Weipin on 21 June 2021 (the "**Deconsolidation Date**"). The profit from discontinued operation during FY2021 includes the net loss recorded for the period between 1 April 2021 and the Deconsolidation Date for an amount of approximately HK\$34.3 million and the gain recorded on deemed disposal of Weipin on the Deconsolidation Date for an amount of approximately HK\$91.2 million. The comparative figures represent a loss of an amount of approximately HK\$77.0 million for the period between 1 April 2020 and 31 March 2021. Please refer to Note 12 to the consolidated financial statements for further information.

- 附註4: 二零二一財年持續經營業務之虧損乃主要由以下 因素所致:
 - (i) Stonehold投資及Symbio Infrastructure 投資(前稱GNL Quebec投資)的公允價 值變動虧損:及
 - (ii) 自二零二一年六月二十二日至二零二二
 年三月三十一日應佔Weipin(作為一間聯 營公司)的虧損。

有關Symbio Infrastructure 投資(前稱GNL Quebec 投資)的進一步詳情,請參閱本年報「管理層討 論及分析 — 業務回顧」第2.2.2節。

附註5: 本公司於二零二一年六月二十一日(「終止綜合入 賬日期」)不再擁有Weipin董事會及任何決策過 程的控制權後,Weipin之財務業績不再綜合併 入本公司的財務報表。於二零二一財年已終止經 營業務產生的利潤包括二零二一年四月一日至終 止綜合入賬日期期間錄得的虧損淨額,金額約為 34,300,000港元,及於終止綜合入賬日期錄得的 視作出售Weipin的收益,金額約為91,200,000 港元。比較數字指二零二零年四月一日至二零 二一年三月三十一日期間金額約77,000,000港 元的虧損。有關進一步資料請參閱綜合財務報表 附註12。

OPERATING SUMMARY 營運概要

		Year ended 31 March 截至三月三十一日止年度	
		2022	2021
		二零二二年	二零二一年
Continuing	Upstream oil and gas business from Hongbo Mining		
Operations -	來自宏博礦業的上游油氣業務		
	Gross production volume (barrels) (Note 1)	285,459	314,466
known as Global	總產量(桶)(附註1)		010 500
Energy Investment)	Gross sales volume (barrels) (Note 1)	285,759	319,522
计信应终光力	總銷量(桶)(附註1)	500 000	
持續經營業務 —	Net sales volume (barrels)	228,607	255,618
油氣(前稱全球能源	淨銷量(桶)	005	050
投資)	Average unit selling price (HK\$ per barrel) (Note 1)	605	352
	平均單位售價(每桶港元)(附註1)	700	074
	Average daily gross production volume (barrels)	793	874
	平均每日總產量(桶) Average unit production cost before depreciation and		
	amortisation (HK\$ per barrel) (Note 1)	148	102
	未計折舊及攤銷的平均單位生產成本(每桶港元)(附註1)	140	102
	ATT 皆及無明的下均単位生産成本(安備泡九八的正) Average unit production cost (HK\$ per barrel) (Note 1)	340	253
	平均單位生產成本(每桶港元)(附註1)	540	200
	イジーレニ 生産成本(安価/を)し(的社子) Wells drilled during the year		
	年度鑽探的油井		
	一 Dry holes (unit)	_	3
	— 乾井(口)	_	5
	- Oil producers (unit) (Note 2)	_	_
	 一 產油井(口)(附註2) 		
	Fracturing workover during the year (unit)	2	_
	年度壓裂維修(口)	_	
	Key investment (loss)/income	HK\$'000	HK\$'000
	主要投資(虧損)/收入	千港元	千港元
	Stonehold Investment (Notes 3 and 8)	(362,418)	(300,421)
	Stonehold 投資(附註3及8)		
	JOVO Investment (Notes 4 and 8)	144,631	30,629
	九豐投資(附註4及8)	·	•
	Symbio Infrastructure investment (formerly GNL Quebec		
	investment) (Notes 5 and 8)	(68,342)	(6,719)
	Symbio Infrastructure 投資(前稱GNL Quebec 投資)		
	(附註5及8)		

OPERATING SUMMARY 營運概要

		For the period from 1 April 2021 to 21 June 2021 自二零二一年 四月一日至 二零二一年 六月二十一日 期間	
Discontinued Operation — Mobility Service Businesses 已終止經營業務 — 出行服務業務	Mobility services businesses from Weipin Weipin 之出行服務業務 Total orders (Orders) (Notes 6, 7 and 8) 訂單總數(單)(附註6、7及8) Average daily order(s) (Notes 6, 7 and 8) 平均每日訂單數量(附註6、7及8) Average revenue per order (HK\$) (Notes 7 and 8) 平均每單收入(港元)(附註7及8)	31,349,364 344,499 24	65,373,216 179,597 26

- Note 1: Hongbo Mining is a subsidiary of the Company engaged in exploration, development, production and sale of crude oil in China. Hongbo Mining's gross production volume was used in the calculation of average unit production cost and average unit production cost before depreciation and amortisation which includes 20% of crude oil production volume as the entitlement for Shaanxi Yanchang Petroleum (Group) Company Limited (Yanchang Oil Mineral Administrative Bureau* (陝西延長石油(集團)有限責任公司(延長油礦管理局)) ("**Yanchang**"). The average unit selling price was calculated using the net sales amount and net sales volume which exclude Yanchang's 20% entitlement. Gross sales volume equals to the net sales volume plus Yanchang's 20% entitlement.
- Note 2: Since 2020, Hongbo Mining halted all drilling activities in response to the adverse effect of the COVID-19 pandemic and the imbalance of the oil supply and demand. In light of the current high oil price environment, Hongbo Mining has started drilling wells since April 2022 and has successfully completed 4 new wells as of the date of this annual report.
- Note 3: The loss from the Stonehold Investment was mainly attributable to the fair value change from the Stonehold Investment. The said loss was incurred as a result of the increased uncertainty in the development of shale oil resulting from the burgeoning global promotion of carbon neutralization where the international community is acting decisively to combat climate change and limit global warming. Such acts have, directly and indirectly, promoted and induced the use of natural gas and other alternative renewable energy and consequently reduced the long term demand for fossil fuels like crude oil and led to the expected low oil price in the long run.

- 附註1: 宏博礦業為本公司在中國從事原油勘探、開發、 生產及銷售的附屬公司。計算平均單位生產成本 及未計折舊及攤銷的平均單位生產成本時所用的 宏博礦業總產量包括陝西延長石油(集團)有限責 任公司(延長油礦管理局)(「**延長**])分佔原油產量 之20%份額。平均單位售價乃使用淨銷售額及淨 銷量(不包括延長20%的份額)計算。總銷量等於 淨銷量加上延長20%的份額。
- 附註2: 自二零二零年起,宏博礦業已停止所有鑽井活動, 以應對COVID-19疫情及石油供需不平衡的不利影響。面對當前高油價環境,宏博礦業自二零二二 年四月起開始鑽井。截至本年報日期,已成功完 鑽4口新井。
- 附註3: Stonehold投資的虧損主要是由於Stonehold投資 的公允價值變動所致。所述虧損乃由於國際社會 採取果斷行動應對氣候變化及限制全球變暖,在 全球範圍內大力推廣碳中和,導致頁岩油開發的 不明朗因素增加。有關行動直接及間接提倡及引 導使用天然氣及其他替代性可再生能源,因此減 少對原油等化石燃料的長期需求,故預期油價將 長期低迷。

OPERATING SUMMARY 營運概要

- Note 4: The investment gain from fair value change of JOVO investment was mainly due to the completion of its IPO and the commencement of trading of its shares on the Shanghai Stock Exchange on 25 May 2021.
- Note 5: The loss from Symbio Infrastructure investment (formerly known as GNL Quebec investment) was mainly resulted from the Quebec provincial government's unexpected decision of not approving environmental permits for Symbio Infrastructure's Terminal.
- Note 6: Weipin, which is engaged in the online car-hailing mobility business, ceased to be a subsidiary of the Company and became an associate with effect from 21 June 2021. The financial statements of Weipin are no longer consolidated into the financial statements of the Company.
- Note 7: Average revenue per order is calculated with reference to the total revenue generated from the mobility services businesses and the total number of orders during the periods indicated.
- Note 8: Please refer to Note 4 to the consolidated financial statements and the section headed "Management Discussion and Analysis Business Review" in this annual report for further information.

For the purpose of this annual report, unless otherwise indicated, exchange rates used are for the purpose of illustration only and do not constitute a representation that any amount has been, could have been or may be exchanged at such rate or any other rate or at all on the date or dates in question or any other date. In respect of information of exchange rates that have been previously disclosed in the Company's announcements, the same exchange rates as disclosed in the respective announcements have been used herein.

- 附註4: 九豐投資的公允價值變動產生的投資收益主要是 由於九豐完成其首次公開發行及其股份於二零 二一年五月二十五日開始在上海證券交易所開始 買賣。
- 附註5: Symbio Infrastructure投資(前稱GNL Quebec投資)的虧損主要是由於魁北克省政府意外決定其不 會批准向Symbio Infrastructure出口站授出環境許 可證。
- 附註6: Weipin從事網約車出行業務,自二零二一年六月 二十一日起不再為本公司附屬公司而成為聯營公 司。其業績不再綜合併入本公司的財務報表。
- 附註7: 平均每單收入乃參考所示期間出行服務業務產生 的總收入及訂單總數計算。
- 附註8: 有關進一步資料請參閱本年報綜合財務報表附註4 及「管理層討論及分析 — 業務回顧」一節。

就本年報而言,除非另有指明,否則所用匯率 僅供説明,並不構成任何金額於有關日期或任 何其他日期已按、應按或可按有關匯率或任何 其他匯率或任何匯率進行兑換之聲明。就本公 司公告過往已披露的匯率資料而言,本年報使 用的匯率與各公告所披露的匯率相同。

CHAIRMAN'S STATEMENT 主席報告

Dear shareholders,

On behalf of the board (the "**Board**") of directors (the "**Directors**") of the Company, I hereby report to you the annual results of the Company and its subsidiaries for FY2021.

Equipment business for semiconductor and solar power

This year the Company has expanded its footprints in the manufacturing of productivity-driven equipment for semiconductor and solar power which aims to minimize the total cost of ownership of the clients. I believe this is a remarkable milestone in the history of the Company:

- Semiconductor equipment. According to various reputable market intelligences, it is estimated that the global semiconductor market will reach US\$676 billion in 2022 and US\$900 billion by 2030, with mainland China accounting for more than 50% of the total global market. In line with growth of the semiconductor market, the global sales of semiconductor manufacturing equipment are forecast to reach US\$101.3 billion in 2022 comparing to US\$95.3 billion in 2021. However, semiconductor and semiconductor equipment made in mainland China account for very small proportions in the global market, with the self-sufficiency rates of approximately 20% and 2% respectively as of today. In the meanwhile, the rapid development of smaller chips and the slowing-down of Moore's law magnified the importance of equipment productivity.
- Solar power equipment. According to various reputable market intelligences, downward photovoltaic cost per KWH and carbon neutral actions are driving global installed photovoltaic capacity to increase faster, and mainland China is the biggest market. According to reputable market forecasts, the global solar module market is estimated to reach US\$56.2 billion in 2022 and US\$78.1 billion in 2030, and the corresponding market size of the solar cell equipment market will reach US\$5.6 billion in 2030 with mainland China accounting for 90% of the total global market. Solar power is a relatively mature industry in mainland China and manufacturers are mostly cost-sensitive.

各位股東,

本人謹此代表本公司董事(「董事」)會(「董事 會」)向 閣下呈報本公司及其附屬公司二零 二一財年的年度業績。

半導體和太陽能設備業務

今年,本公司擴大了其在半導體和太陽能的生 產力驅動型設備製造方面的版圖,旨在最大限 度地降低客戶的擁有權總成本。我相信這是公 司歷史上一個非凡的里程碑:

- 半導體設備。根據各種知名市場情報, 預計全球半導體市場將在二零二二年達 到676,000,000,000美元,到二零三零年 將達到900,000,000美元,其中中國 大陸佔全球市場總額的50%以上。隨著 半導體市場的增長,預計二零二二年全 球半導體象造設備的銷售額將達到 101,300,000,000美元,而二零二一年同 期為95,300,000,000美元。然而,中國 大陸製造的半導體和半導體設備在全球 市場的佔比很小。時至今日,自給率分 別約為20%和2%。與此同時,更小晶 片的快速發展和摩爾定律的放緩,放大 了設備生產力的重要性。
- 太陽能設備。根據各種知名市場情報, 每千瓦時光伏成本的下降和碳中和行動 正在推動全球光伏裝機容量快速增長, 而中國大陸是最大的市場。根據知名市 場預測,二零二二年全球太陽能元件市 場預計將達到56,200,000,000美元,二 零三零年將達到78,100,000,000美元,二 零三零年太陽能電池設備市場的相應 市場規模將達到5,600,000,000美元,其 中中國大陸佔全球市場的90%。太陽能 在中國大陸是相對成熟的產業,製造商 大多對成本敏感。

13

CHAIRMAN'S STATEMENT 主席報告

In order to develop the new businesses, the Company, on the one hand, has expanded its management expertise by introducing highly experienced new management members leading the new businesses. Dr. Liu Erzhuang ("Dr. Liu"), as the Company's Chief Executive Officer, is leading our new management team for the new business developments. The core team members for the new business have working experience in world-wide top-tier semiconductor related companies, such as Lam Research, TSMC and DNS with average length of work experience longer than 15 years. The majority of the team members hold a master's degree or above and possess outstanding technical and management expertise, abundant practical experiences in research and development, production, marketing, sales and operation of semiconductor equipment, and in-depth analysis and understanding of the market trends and customer needs. On the other hand, through collaboration with RENA, a world-wide leading manufacturer of wet processing equipment for semiconductor and solar power, the Company is able to apply established state-of-the-art technologies and management systems. Besides, the two businesses of semiconductor equipment and solar power equipment of the Company are highly synergized in the areas of product development, manufacturing management and supply chain, which will greatly increase the Company's overall competitive advantages in the market.

Looking forward, we aim to build the Company into a platform covering various types of equipment for semiconductor, solar power and adjacent industries. In the long-term, the Company's vision is to obtain: (i) a market share of 20% to 25% of the global cleaning equipment market for semiconductor; (ii) a market share of 10% to 15% of the global CVD equipment market for semiconductor; and (iii) a market share of 50% of the global cleaning equipment market for solar power.

為發展新業務,本公司一方面通過引進經驗豐 富的新管理人員領導新業務,擴大其管理專 長。劉二壯博士(「劉博士」)作為本公司的首席 執行官,正在帶領我們的新管理團隊進行新業 務的發展。新業務的核心團隊成員均在全球頂 級半導體相關公司工作,如泛林、台積電及 DNS等,平均工作年限超過15年。團隊成員 多數具有碩士以上學歷,具備卓越的技術和管 理能力,在半導體設備的研發、生產、行銷、 銷售及運營方面擁有豐富的實踐經驗,對市場 趨勢有深入的分析和理解以及客戶需求。另一 方面,通過與全球領先的半導體和太陽能濕法 加工設備製造商RENA的合作,本公司能夠應 用已建立的最先進技術和管理系統。此外,本 公司半導體設備和太陽能設備兩大業務在產品 研發、製造管理和供應鏈等領域的協同性強, 將大大提升本公司在市場上的整體競爭優勢。

展望未來,我們的目標是把本公司打造成為涵 蓋半導體、太陽能及周邊行業各類設備的平 台。從長遠來看,公司的願景是:(i)獲得全球 半導體清洗設備市場20%至25%的市場份額; (ii)佔全球半導體CVD設備市場10%至15%的 市場份額;及(iii)佔全球太陽能清潔設備市場 50%的市場份額。

CHAIRMAN'S STATEMENT 主席報告

Energy business

The past year has been one of the most challenging periods for the Company energy business as the trend of domestic and global lowcarbonization is irreversible. After experiencing the severe disruption to the crude oil market caused by the COVID-19 epidemic in 2020, the international crude oil market was more resilient in 2021. Brent crude oil futures prices rose steadily from \$70/barrel in the second guarter of 2021. In the first guarter of 2022, there was a continued upward trend especially due to the Russo-Ukrainian conflict, reaching US\$139/barrel. The rise in oil prices is mainly driven by the mismatch between supply and demand, and geopolitical factors. Therefore, in response to the oil market in 2021, Hongbo Mining, an upstream oil and gas investment portfolio, has deployed measures to stabilize production such as old well reconstruction and fracturing in 2021 to capture opportunities brought by short-term high oil prices, and engaged in crude oil hedging in 2022 to protect cash flow. Starting from April 2022, additional new wells have been deployed while cash flow is protected to improve profitability. Given the continued macroeconomic uncertainty, the Company remains cautious and focuses on managing liquidity through executing on initiatives such as reducing drilling activities and pullbacks in capital expenditure and growth projects.

In the end, I would like to take this opportunity to extend our appreciation to all fellow directors and employees for their invaluable efforts, dedication and commitment to the Company and its subsidiaries. I would also like to thank all shareholders and business associates for their continuous support. Although our energy business are faced with great challenges, I believe that the new equipment business for semiconductor and solar power will be a turnaround for the Company and maximize return for our stakeholders.

能源業務

過去一年是本公司能源業務最具挑戰的時期之 一,國內和全球低碳化趨勢不可逆轉。繼於二 零二零年遭受COVID-19疫情對原油市場的重 創後,國際原油市場於二零二一年韌性更強。 布倫特原油期貨價格自二零二一年第二季度的 70美元/桶以來穩步上漲。於二零二二年第一 季度,特別是由於俄烏沖突,出現了持續上升 的趨勢,達到139美元/桶。油價上漲主要由 於供需錯配及地緣政治因素。因此,為應對二 零二一年的石油市場,上游油氣投資組合宏博 礦業於二零二一年部署舊井重建及壓裂等穩產 措施,以抓住短期高油價帶來的機遇,並於二 零二二年參與原油套期保值以保護現金流量。 自二零二二年四月起,在保護現金流量以提高 盈利能力的同時,我們還開發了更多新井。鑒 於宏觀經濟的持續不確定性,本公司保持審慎 態度,專注於通過執行諸如減少鑽井活動以及 撤回資本支出及發展項目的舉措管理流動資 余。

最後,本人謹藉此機會感謝全體董事和員工為 本公司及其附屬公司作出的不懈努力、敬業奉 獻和克己奉公,同時亦感謝全體股東和業務夥 伴的持續支持。儘管我們的能源業務面臨巨大 挑戰,但本人相信半導體及太陽能新設備業務 將為本公司帶來轉機,並為我們的利益相關者 帶來最大的回報。

Wang Jingbo	主席
Chairman	王 靜波
Hong Kong	香港
29 June 2022	二零二二年六月二十九日

BUSINESS REVIEW

The principal activities of the Company and its subsidiaries

The Company is engaged in advanced manufacturing of productivitydriven equipment applied in semiconductor and solar power businesses. It also operates an oil and gas production project in China.

Summary of key investment portfolios

1. Investment in advanced manufacturing industry

The Company has evaluated and considered that the application of advanced manufacturing will be a major global development trend. The advanced manufacturing sector features a wide range of applications across different industries, and the Company has been reviewing semiconductor industry developments in China and the global market.

According to reputable market projections, it is estimated that the global semiconductor market will reach US\$676 billion in 2022, and will achieve US\$900 billion by 2030. The global sales of semiconductor manufacturing equipment by original equipment manufacturers are forecast to reach US\$101.3 billion in 2022 comparing to US\$95.3 billion in 2021. The rapid development of smaller chips is expected to comply with more stringent requirements and new solutions for fabrication equipment. To capitalise on these market developments, the Company plans to gradually further expand its investment in opportunities relating to semiconductor equipment. In addition to the semiconductor industry, the solar power industry is another major advanced manufacturing business that the Company is going to develop. According to Bloomberg New Energy Finance (BNEF), the LCOE (levelized cost of electricity) of solar power has decreased by more than 80% over the past 10 years, where China has reached grid parity in 2020, which would speed up the industry growth in the future. According to reputable market forecasts, the global solar module market is estimated to reach US\$56.2 billion in 2022 and US\$78.1 billion in 2030, and the corresponding market size of the solar cell equipment market will reach US\$5.6 billion in 2030.

業務回顧

本公司及其附屬公司主要業務活動

本公司從事應用於半導體及太陽能業務的生產 力驅動型設備的先進製造業,亦於中國經營一 項油氣生產項目。

主要投資組合概要

- 1. 先進製造業投資
 - 本公司經評估後認為先進製造的應用將 會成為全球發展主流。先進製造業涉及 廣泛的跨行業應用,本公司已審閱中國 及全球市場半導體產業的發展。

根據可靠的市場預測,預計於二零二二 年 全 球 半 導 體 市 場 將 達 到 676,000,000,000美元,並將於二零三零 年達到900.000.000.000美元。預計於二 零二二年全球原始設備製造商半導體製 造設備銷售將達到101,300,000,000美 元,而於二零二一年為95.300.000.000 美元。預期小型芯片的快速發展將符合 更嚴格的要求及製造設備的新解決方 案。為利用該等市場發展,本公司計劃 逐步擴大其對半導體設備相關業務機會 的投資。除半導體產業外,太陽能產業 是本公司將要發展的另一主要先進製造 業務。根據彭博新能源財經(BNEF)的數 據,過去10年太陽能的均化發電成本下 降超過80%,而中國於二零二零年已實 現電網等價,此將加速行業的未來增 長。根據可靠的市場預測,二零二二年 全球太陽能組件市場估計將達到 56,200,000,000美元,並於二零三零年 將達到78,100,000,000美元,於二零三 零年太陽能電池設備市場的相應市場規 模將達到5,600,000,000美元。

BUSINESS REVIEW (continued)

Summary of key investment portfolios (continued)

- 1. Investment in advanced manufacturing industry (continued)
 - 1.1 Advanced Manufacturing Fund Investment On 27 March 2021, Giant Charm Investments Limited (a wholly-owned subsidiary of the Company) ("Giant Charm"), Fortuna I SP and the partners of Soview International Fund LP (the "Fund") entered into an amended and restated limited partnership agreement (the "Amended and Restated Limited Partnership Agreement") for the admission of Giant Charm and Fortuna I SP as the limited partners into the Fund. Pursuant to the Amended and Restated Limited Partnership Agreement, the general partner of the Fund (the "General Partner") is targeting approximately US\$300 million (equivalent to approximately HK\$2,330.94 million) in capital commitments from all existing and potential limited partners. Currently, Giant Charm and Fortuna I SP, as the limited partners of the Fund, propose to make capital commitments of US\$105 million (equivalent to approximately HK\$815.83 million) and US\$80 million (equivalent to approximately HK\$621.59 million), respectively. The General Partner proposes to make capital commitments of US\$2 million (equivalent to approximately HK\$15.54 million). As at the date of this annual report, Giant Charm has not yet made any actual payment into the Fund.

The Fund primarily focuses on advanced manufacturing companies and businesses, including but not limited to those engaging in the research, development and application of new, innovative or other state-of-the-art technologies, know-hows, processes, techniques, tools, materials for the development and/or fabrication of oil and gas exploration or production equipment, new energy facilities, semiconductor devices and products. The investment objective of the Fund is to seek to generate long-term capital appreciation through such investments.

業務回顧(續)

主要投資組合概要(續)

- **1. 先進製造業投資**(續)
 - 1.1 先進製造業基金投資 於二零二一年三月二十七日, Giant Charm Investments Limited (「Giant Charm」,本公司之全資 附屬公司)、Fortuna I SP與Soview International Fund LP(「該基金」) 之合夥人就將Giant Charm及 Fortuna I SP(作為有限合夥人)納 入該基金而訂立經修訂及重列有限 合夥協議(「**經修訂及重列有限合夥** 協議」)。根據經修訂及重列有限合 夥協議,該基金之普通合夥人(「**普 通合夥人**」)計劃從所有現有及潛在 有限合夥人獲得認繳出資約 300,000,000美元(相當於約 2,330,940,000港元)。目前, Giant Charm及Fortuna I SP(作為該基金 之有限合夥人)擬分別認繳出資 105.000.000美元(相當於約 815,830,000港元)及80,000,000 美元(相當於約621,590,000港 元)。普通合夥人擬認繳出資 2,000,000美元(相當於約 15,540,000港元)。於本年報日 期, Giant Charm尚未向該基金作 出任何實際付款。

該基金主要集中於先進的製造業公 司及企業,包括但不限於從事用於 開發及/或製造油氣勘探或生產設 備、新能源設施、半導體裝置及產 品的新型、創新或其他尖端技術科 技、專門知識、流程、技術、工 具、原料的研發及應用。該基金的 投資目標是尋求通過該等投資創造 長期資本增值。

17

BUSINESS REVIEW (continued)

Summary of key investment portfolios (continued)

- 1. Investment in advanced manufacturing industry (continued)
 - 1.1 Advanced Manufacturing Fund Investment (continued) For details, please refer to the announcement of the Company dated 28 March 2021.
 - 1.2 Development in semiconductor and solar power equipment business

The advanced manufacturing business in cleaning equipment for semiconductor and solar power which focuses on technology and solutions providing high productivity to customers is a key area where the Company is now putting efforts and resources. In order to promote this new business development, the Company has expanded its management expertise by introducing highly experienced new management members leading the new advanced manufacturing in semiconductor and solar power businesses. Dr. Liu Erzhuang ("**Dr. Liu**") has been appointed as the President of the Company with effect from 1 December 2021, and subsequently as the Chief Executive Officer of the Company with effect from 13 May 2022.

業務回顧(續)

主要投資組合概要(續)

- **1. 先進製造業投資**(續)
 - 1.1 先進製造基金投資(續) 詳情請參閱本公司日期為二零二一 年三月二十八日的公告。
 - 1.2 半導體及太陽能設備業務發展

本公司現時投放精力及資源的關鍵 領域是半導體及太陽能清洗設備的 先進製造業務,側重於為客戶提供 高生產力的技術及解決方案。為促 進此新業務發展,本公司引進經驗 豐富的新管理層成員以擴大其專業 管理人員團隊,以領導新先進製造 業一半導體及太陽能業務。自二 零二一年十二月一日起,劉二壯博 士(「劉博士」)已獲委任為本公司總 裁,並隨後於二零二二年五月十三 日起獲委任為本公司首席執行官。

BUSINESS REVIEW (continued)

Summary of key investment portfolios (continued)

- 1. Investment in advanced manufacturing industry (continued)
 - 1.2 Development in semiconductor and solar power equipment business (continued)

Dr. Liu will be leading a management team for this new business development, aiming to build core competencies to synergize the equipment business in both semiconductor and solar cells. The core team members for the new business have working experience in top-tier companies in advanced manufacturing related upstream and downstream companies globally with average working experience in the industry of more than 15 years. The majority of the team members hold a master's degree or above and possess outstanding technical and management expertise, abundant practical experience in research and development, production and operation of semiconductor equipment, and in-depth analysis and understanding of the market and customer needs. The core management and technical team are expected to guickly establish a sound and stable talent team for facilitating the long-term development of this business.

On 27 January 2022, the Company entered into a manufacturing and supply agreement (the "**Manufacturing Agreement**") with the German partner, which is principally engaged in manufacturing wet processing equipment (the "**German Partner**"). Pursuant to the Manufacturing Agreement, the Company shall manufacture and supply to the German Partner the selected wet chemical and similar equipment (the "**Products**") for a term of five years commencing before February 2022. The German Partner will grant an exclusive and royalty-free license to the Company to use its manufacturing know-how for the purpose of manufacturing of the Products during the term of the Manufacturing Agreement.

業務回顧(續)

主要投資組合概要(續)

- 1. 先進製造業投資(續)
 - 1.2 半導體及太陽能設備業務發展(續)

劉博士將領導管理團隊發展該項新 業務,目標是建立核心能力,在半 導體及太陽能電池設備業務方面均 發揮協同效應。新業務的核心團隊 成員擁有國際優秀先進製造業公司 及相關上下游公司的工作經驗,平 均行業內工作經驗超過15年。大 多數團隊成員擁有碩士或以上學 位,並具備優秀的技術及管理專 長,在半導體設備的研發、製造及 營運方面具有豐富的實戰經驗,對 市場及客戶需求有深入分析及了 解。預期核心管理層及技術團隊將 迅速建立一支健全穩定的人才隊 伍,從而促進該項業務的長遠發 展。

於二零二二年一月二十七日,本公 司與一名主要從事製造濕法加工設 備的德國合作夥伴(「德國合作夥 伴」)訂立製造及供應協議(「製造協 議」)。根據製造協議,本公司將自 二零二二年二月前起計為期五年製 造並向德國合作夥伴供應選定濕化 學及類似設備(「該等產品」)。德國 合作夥伴將向本公司授予獨家及免 專利使用費許可,以便在製造協議 期限內運用其製造技術製造該等產 品。

BUSINESS REVIEW (continued)

Summary of key investment portfolios (continued)

- Investment in advanced manufacturing industry (continued) 1.
 - 1.2 Development in semiconductor and solar power equipment business (continued) On 4 February 2022, Valuevale Investment Limited ("Valuevale"), a wholly-owned subsidiary of the Company, entered into an investment agreement and related supplemental agreement (the "Investment Agreement") with Xuzhou National High-tech Industrial Development Zone Management Committee ("Xuzhou High-tech Zone"), in relation to the research, development and manufacturing project of semiconductor and pansemiconductor wet cleaning equipment (the "Project"). Pursuant to the Investment Agreement, the Company will set up a foreign-invested project company (the "Production Base") with a registered capital of US\$30 million within two months after the execution of the Investment Agreement, to engage in the construction of the semiconductor and solar cell cleaning equipment production lines. For the purpose of supporting the development of the Project, Xuzhou High-tech Zone will provide selected locations with usable area of approximately 21,600 square meters and other economic support and facilitation to the Production Base, including financial, rental, research and development, and housing to

the staff of the Production Base. The production lines were

put into operation in early May 2022 and the first solar cell wet processing equipment was rolled out on 2 June 2022.

業務回顧(續)

主要投資組合概要(續)

- 先進製造業投資(續) 1
 - 1.2 半導體及太陽能設備業務發展(續)

於二零二二年二月四日,本公司全 資附屬公司Valuevale Investment Limited (「**Valuevale**」) 與徐州國家 高新技術產業開發區管理委員會 (「徐州高新區」)訂立投資協議及相 關補充協議(「投資協議」),內容有 關半導體及泛半導體濕法清洗設備 的研發及製造項目(「該項目|)。根 據投資協議,本公司將於簽立投資 協議後兩個月內成立註冊資本為 30,000,000美元的外商投資項目公 司(「生產基地」),以從事半導體及 太陽能電池清洗設備生產線的建 設。為支持該項目的發展,徐州高 新區將為生產基地提供使用面積約 21.600平方米的選定地點,以及其 他財務、租賃、研發及針對生產基 地員工住房方面的經濟支持與便 利。該等生產線已於二零二二年五 月初投產,而第一台太陽能電池濕 法處理設備已於二零二二年六月二 日推出。

BUSINESS REVIEW (continued)

Summary of key investment portfolios (continued)

- 1. Investment in advanced manufacturing industry (continued)
 - 1.2 Development in semiconductor and solar power equipment business (continued)On 18 April 2022, PDT Shanghai, a wholly-owned subsidiary

of the Company, received the PO from the Customer, which is based in Guangdong Province. The Customer was co-founded with a domestic auto manufacture and is principally engaged in manufacturing and developing silicon carbide wafers in the automotive grade and industrial control fields. It also provides chip manufacturing foundry services for IDM, design companies, automotive and industrial end customers in the field of new energy vehicles and industrial control. Pursuant to the PO, the Customer agreed to buy two units Cube Product from PDT Shanghai. The Product focuses on SiC backside clean application. Compared with other similar products in the market, the key advantage of the Cube Product to be manufactured by PDT Shanghai is that it aims to maximize the productivity of semiconductor manufacturing by utilizing the superposition in chamber layout and hence provides an enlarged capacity and lower cost of ownership under the same footprint. Each unit is expected to be delivered to the Customer in the fourth guarter of 2022 and 2023, respectively.

On 13 June 2022 (after trading hours), the Company and Valuevale (the "**Purchaser**") entered into a sale and purchase agreement with the RENA Technologies GmbH (the "**Seller**"), pursuant to which the Purchaser has conditionally agreed to purchase, and the Seller has conditionally agreed to sell the entire equity interest in Shanghai Rena Trading Co., Ltd.* (上海瑞耐貿易有限責任 公司) and Rena Solar Technologies (Yiwu) Co., Ltd.* (瑞納太陽能科技(義烏)有限公司) at a consideration of EUR50 million (equivalent to approximately HK\$412.08 million). The completion has not taken place as at the date of this annual report.

業務回顧(續)

主要投資組合概要(續)

- **1.** 先進製造業投資(續)
 - 1.2 半導體及太陽能設備業務發展(續)

於二零二二年四月十八日,本公司 全資附屬公司上海普達特接獲一名 廣東省客戶的採購訂單。該客戶由 一名國內汽車製造商共同創立,主 要從事汽車級及工業控制領域的碳 化硅晶片的製造及開發。其亦為新 能源汽車及工業控制領域的IDM、 設計公司、汽車及工業終端客戶提 供芯片製造代工服務。根據採購訂 單,該客戶同意向上海普達特採購 Cube產品。該產品專注於SiC背面 清洗應用。與市場上其他類似產品 相比,上海普達特製造的Cube產 品的主要優勢在於其旨在透過利用 在腔體佈局的疊加性盡量提高半導 體製造的生產力,從而在相同的佔 地面積下提供更大容量和更低的擁 有成本。預計兩組設備將分別於二 零二二年及二零二三年第四季度交 付予該客戶。

於二零二二年六月十三日(交易時 段後),本公司及Valuevale(「**買** 方」)與RENA Technologies GmbH (「賣方」)訂立買賣協議,據此,買 方有條件同意購買而賣方有條件同 意出售上海瑞耐貿易有限責任公司 及瑞納太陽能科技(義烏)有限公司 之全部股權,代價為50,000,000歐 元(約合412,080,000港元)。於本 年報日期,該事項尚未完成。

21

BUSINESS REVIEW (continued)

Summary of key investment portfolios (continued)

- 1. Investment in advanced manufacturing industry (continued)
 - 1.2 Development in semiconductor and solar power equipment business (continued)
 Going forward, the Company will continue to execute the footprint of this new business in an expeditious manner with actions including, but not limited to the following:
 - Working closely with the German Partner to continue the manufacturing of the cleaning equipment for solar cell under the Manufacturing Agreement to achieve the production target of two tools per week after the ramp-up period;
 - Coordinating the Company's existing resources and those brought by the Proposed Acquisition in an effort to expedite the development of the Company's business segment of solar cell equipment and improve its profitability and the competitive advantages, fueling future growth;
 - Completing the manufacturing and delivery of the two units of single wafer wet processing equipment under the PO as well as the design and manufacturing of other products for semiconductor cleaning; and
 - Developing high-profile customers for both semiconductor cleaning equipment and solar cell cleaning equipment utilizing our current clientele as a foundation with strong financial background, independent innovation and dominating manufacturing capabilities.

業務回顧(續)

主要投資組合概要(續)

- 1. 先進製造業投資(續)
 - 1.2 半導體及太陽能設備業務發展(續)

展望未來,本公司將繼續加緊執行 新業務的計劃,採取的行動包括但 不限於以下各項:

- 與德國合作夥伴緊密合作, 根據製造協議持續製造太陽 能電池清洗設備,以於產能 提升期後達成每週兩台設備 的生產目標;
- 統籌本公司現有資源及收購
 兩間太陽能公司所賦資源,
 以加快本公司太陽能電池設備業務分部之發展,並提高
 其盈利能力及競爭優勢,帶
 動日後增長;
- 根據採購訂單完成製造及交 付兩組單片濕式處理設備以 及設計及製造其他半導體清 洗產品;及
- 利用我們的現有客戶群,以 強大的財務背景、獨立創新 及主導製造能力為基礎,開 發半導體清洗設備及太陽能 電池清洗設備的高質量客戶。

BUSINESS REVIEW (continued)

Summary of key investment portfolios (continued)

- 1. Investment in advanced manufacturing industry (continued)
 - 1.2 Development in semiconductor and solar power equipment business (continued)

The Board considers this diversification and expansion plan will allow the Company to enlarge its business portfolio into the rapidly developing areas of equipment manufacturing for semiconductor and solar cells, turning opportunity into business, diversifying and broadening its income stream and revenue base, which potentially leads to enhancing its financial performance by leveraging the expertise and networking of Dr. Liu and the other core team members. The Board considers that the new business development is in the best interests of the Company and the shareholders as a whole.

The current new business development represents another milestone initiative of the Company in developing this promising line of investment. The Company is in the process of identifying and evaluating good investment opportunities in this industry segment. The Company will issue further announcements as and when appropriate in accordance with the Rules Governing the Listing of Securities on The Stock Exchange of Hong Kong Limited (the "**Listing Rules**") for any significant investment and business development.

For details of development of new business, please refer to the announcements of the Company dated 1 December 2021, 28 January 2022, 4 February 2022, 19 April 2022, 30 May 2022, 2 June 2022 and 13 June 2022.

業務回顧(續)

主要投資組合概要(續)

- 1. 先進製造業投資(續)
 - 1.2 半導體及太陽能設備業務發展(續)

董事會認為,有關多元化擴展計劃 將讓本公司可擴大其業務組合,進 入迅速發展的半導體及太陽能電池 設備製造範疇,將機會轉化為業 務,多元化擴大其收入來源及收益 基礎,有望利用劉博士及其他核心 團隊成員的專業知識及人脈,提高 其潛在財務業績。董事會認為,新 業務發展符合本公司及股東的整體 最佳利益。

目前的新業務發展代表了本公司在 發展這一有前景的投資領域的又一 個里程碑式的舉措。本公司正物色 及評估有關該行業的利好投資機 會。本公司將適時根據香港聯合交 易所有限公司證券上市規則(「上市 規則」)規定就任何重大投資及業務 發展另行刊發公告。

有關新業務發展之詳情,請參閱本公 司日期為二零二一年十二月一日、 二零二二年一月二十八日、二零 二二年二月四日、二零二二年四月 十九日、二零二二年五月三十日、 二零二二年六月二日及二零二二年 六月十三日之公告。

23

BUSINESS REVIEW (continued)

Summary of key investment portfolios (continued)

2. Investment in global energy sector

2.1 Investment in upstream crude oil assets The Company made an acquisition of an upstream crude oil asset in 2016 at favourable costs and completed the investment in another upstream shale oil project in 2017.

After experiencing the severe disruption to the crude oil market caused by the COVID epidemic in 2020, the international crude oil market was more resilient in 2021. Brent crude oil futures prices rose steadily from US\$70/ barrel in the second guarter of 2021 to US\$139/barrel in the first quarter of 2022, showing a continued upward trend especially due to the Russo-Ukrainian conflict. The crude oil price is still highly fluctuating. The rise in oil prices is mainly driven by the mismatch between supply and demand sides as well as geopolitical factors. From the supply side, the increase in crude oil production by the Organization of Petroleum Exporting Countries (OPEC) was lower than anticipated, driving the price of the international crude oil market upward; from the demand side, the global COVID vaccination progress has been accelerated, and the impact of the epidemic has weakened, altogether driving a recovery of crude oil demand in the global market. According to publicly available data, the crude oil inventories are at the lowest level since 2015, and due to the influence of geopolitical factors, crude oil prices remain high. Despite a rebound in the oil and gas prices, it is high time that attention be paid to the impact of the adjustment of the energy industry structure in various countries around the world, the transition to low-carbon and new energy, and other factors on the oil price.

業務回顧(續)

主要投資組合概要(續)

- 2. 全球能源投資領域
 - 2.1 於上游原油資產的投資 本公司於二零一六年以低成本收購 了一項上游原油資產,並於二零 一七年完成對另一上游頁岩油項目 的投資。

經由二零二零年COVID疫情而產 生的原油市場嚴重干擾後,二零 二一年國際原油市場將更具韌性。 布倫特原油期貨價格自二零二一年 第二季度的70美元/桶以來穩步 上漲至二零二二年第一季度的139 美元/桶,尤其因俄烏衝突,價格 呈現持續走高勢頭。原油價格仍波 動較大。油價上漲主要由於供需側 錯配及地緣政治因素所致。就供給 側而言,石油輸出國組織(OPEC) 原油增產幅度低於預期,致使國際 原油市場價格上漲;就需求側而 言,全球COVID疫苗接種進程加快 及疫情影響下降共同帶動全球市場 原油需求恢復。根據公開可得數 據,原油庫存處於二零一五年以來 的最低水平,並由於地緣政治因素 的影響,原油價格居高不下。儘管 油氣價格出現反彈,但更需關注世 界各國能源產業結構調整、向低碳 及新能源轉型等因素對油價的影 響。

24

BUSINESS REVIEW (continued)

Summary of key investment portfolios (continued)

2. Investment in global energy sector (continued)

2.1 Investment in upstream crude oil assets (continued)

2.1.1 Hongbo Mining Investment

Hongbo Mining, one of the upstream oil and gas portfolio companies, is the Company's wholly-owned subsidiary and is engaged in exploration, development, production and sale of crude oil in China. The Company completed the acquisition of Hongbo Mining in July 2016 at the consideration of RMB558.88 million (equivalent to approximately HK\$652 million).

Under the exploration and production cooperation contract (the "EPCC") entered into between Hongbo Mining and Yanchang, Yanchang (as the mineral right owner) and Hongbo Mining (as the operator) cooperate to explore for crude oil in Block 212 and Block 378 which cover a combined region of 406 km² in Inner Mongolia; and Hongbo Mining and Yanchang are entitled to 80% and 20% of the sale proceeds (net of any sales related taxes), respectively. Block 212 obtained from the Ministry of Land and Resources of the People's Republic of China a 15year valid production permit covering Unit 2, Unit 19 and other areas in Block 212 in May 2017. Each of Block 212 and Block 378 has been subject to an exploration permit which is renewable for a term of two years after expiration. The current exploration permit for Block 212 expired on 3 April 2022 and the application for a renewal permit is being processed, whereas the exploration permit for Block 378 will expire on 20 February 2026.

業務回顧(續)

主要投資組合概要(續)

- 全球能源投資領域(續)
 - **2.1** 於上游原油資產的投資(續)
 - 2.1.1 宏博礦業投資

宏博礦業,本公司上游油氣 投資組合公司之一,乃本公 司的全資附屬公司,在中國 從事原油勘探、開發、生產 和銷售。本公司於二零一六 年七月完成收購宏博礦業, 代價為人民幣558,880,000元 (相當於約652,000,000港 元)。

根據宏博礦業與延長訂立的 合作開採協議(「**合作開採協 議**」),延長(作為礦權擁有 人)及宏博礦業(作為作業者) 合作勘探開發212區塊及378 區塊的原油,該兩個區塊位 於內蒙古自治區,面積共計 406平方公里;宏博礦業與延 長分別享有銷售所得款項(扣 除任何銷售相關税項)的80% 及20%。212區塊已於二零 一七年五月獲中華人民共和 國國土資源部頒發有效期為 15年的開採許可證(覆蓋212 區塊單元2、單元19及其他 區域)。212區塊及378區塊 各自的勘探許可證均可於到 期後續期兩年。212區塊的現 有勘探許可證已於二零二二 年四月三日到期,新的申請 正在受理,而378區塊的勘 探許可證將於二零二六年二 月二十日到期。

BUSINESS REVIEW (continued)

Summary of key investment portfolios (continued)

- 2. Investment in global energy sector (continued)
 - 2.1 Investment in upstream crude oil assets (continued)
 - 2.1.1 Hongbo Mining Investment (continued) In response to the adverse effects of the COVID-19 pandemic and the imbalance of the oil supply and demand, Hongbo Mining has quickly adjusted its production target by actively halting all its well drilling activities since 2020. In FY2021, Hongbo Mining carried out maintenance and fracturing work on existing production wells to ensure stable oil production. As of 31 March 2022, all the production wells, reserves and resources estimated by Hongbo Mining were located in Block 212. In light of the current high oil price environment, Hongbo Mining has started drilling wells since April 2022 and has successfully completed 4 new wells as of the date of this annual report.

As a result of the absence of new production wells, in FY2021, Hongbo Mining's oil production volume decreased by approximately 9.2% to 285,459 barrels; its gross and net oil sales volume decreased by approximately 10.6% to 285,759 barrels and 228,607 barrels, respectively. However, due to the increase of crude oil price, its gross revenue (equivalent to the net revenue from sale of crude oil plus the 20% crude oil entitlement for Yanchang) and net revenue from sales of crude oil increased by approximately 53.7% to approximately HK\$172.9 million and HK\$138.3 million, respectively, compared to those for the year ended 31 March 2021 ("**FY2020**").

業務回顧(續)

主要投資組合概要(續)

- **2.** 全球能源投資領域(續)
 - 2.1 於上游原油資產的投資(續)2.1.1 宏博礦業投資(續)

為應對COVID-19疫情及石油 供應對COVID-19疫情及石油 供需不平衡的不利影響,過 博確業自二零二零年已通速, 修止其所有鑽井活動。 整其生產目標。於二零二一 財年,宏博礦業已對現維修工 產井實施保養及壓裂維修工 確保原油產量穩定。截至二 零二二年三月三十一日,宏 博礦影皆位於212區塊。 對當前高油價環境,宏量 及資源皆位於212區塊。 對當前高油價環境,完量 及資源者在於212區塊。 對當前高油價環境,完量 於 之前高油價環境,是開始 鑽井。截至本年報日期,已 成功完鑽4口新井。

於二零二一財年,由於並無 新的生產井,宏博礦業的原 油產量減少約9.2%至 285,459桶;其總原油銷量及 淨原油銷量減少約10.6%, 分別至285,759桶及228,607 桶。然而,由於原油價格上 漲,與截至二零二一年三月 三十一日止年度(「**二零二零** 財年」)相比其原油銷售總收 入(等於原油銷售淨收入加上 延長分佔原油之20%份額) 及淨收入增加約53.7%,分 別至約172,900,000港元及 138,300,000港元。

BUSINESS REVIEW (continued)

Summary of key investment portfolios (continued)

- 2. Investment in global energy sector (continued)
 - 2.1 Investment in upstream crude oil assets (continued)
 - 2.1.1 Hongbo Mining Investment (continued) Due to natural production decline, and to ensure stable oil production against the backdrop of high oil prices, Hongbo Mining carried out maintenance and fracturing work on existing production wells, and as a result, the average unit production cost increased by HK\$87 per barrel, or approximately 34.6%, from HK\$253 per barrel (equivalent to US\$32.6 per barrel) in FY2020 to HK\$340 per barrel (equivalent to US\$43.7 per barrel) in FY2021. The average unit production cost before depreciation and amortisation increased by HK\$46 per barrel, or approximately 45.9%, from HK\$102 per barrel (equivalent to US\$13.1 per barrel) in FY2020 to HK\$148 per barrel (equivalent to US\$19.1 per barrel) in FY2021.

The following table provides a recap of Hongbo Mining's key operational metrics and product prices for the periods indicated.

業務回顧(續)

主要投資組合概要(續)

- 2. 全球能源投資領域(續)
 - 2.1 於上游原油資產的投資(續)
 - 2.1.1 宏博礦業投資(續)

由於產量自然下降,為在高 油價的環境下保持穩定的原 油產量,宏博礦業已對現有 生產井進行保養及壓裂維 修,致使平均單位生產成本 由二零二零財年的253港 元 / 桶(相 當 於32.6美 元/桶)增加87港元/桶或 約34.6%至二零二一財年的 340港元/桶(相當於43.7美 元/桶)。未計折舊及攤銷的 平均單位生產成本由二零二 零財年的102港元/桶(相當 於13.1美元/桶)增加46港 元/桶或約45.9%至二零 二一財年的148港元/桶(相 當於19.1美元/桶)。

下表載列宏博礦業於所示期 間的重要營運指標及產品價 格概述。

		Year ended 31 March 截至三月三十一日止年度	
		2022 二零二二年	2021 二零二一年
Average daily gross production volume (barrels)	平均每日總產量(桶)	793	874
Average daily gross sales volume (barrels)	平均每日總銷量(桶)	794	888
Average unit production cost before depreciation and	未計折舊及攤銷的平均單位 生產成本(每桶港元)		
amortisation (HK\$ per barrel) Average unit production cost	平均單位生產成本	148	102
(HK\$ per barrel) Average unit selling price	(每桶港元) 平均單位售價(每桶港元)	345	253
(HK\$ per barrel)		605	352

BUSINESS REVIEW (continued)

Summary of key investment portfolios (continued)

- 2. Investment in global energy sector (continued)
 - 2.1 Investment in upstream crude oil assets (continued)
 - 2.1.1 Hongbo Mining Investment (continued) The summary of Hongbo Mining's exploration and development expenditures incurred is as follows:

業務回顧(續)

主要投資組合概要(續)

- 2. 全球能源投資領域(續)
 - 2.1 於上游原油資產的投資(續)
 2.1.1 宏博礦業投資(續)
 宏博礦業所產生的勘探及開

發開支概要載列如下:

		Summary of expenditures incurred for the year ended 31 March 截至三月三十一日止年度 所產生之開支概要 2022 2021			
				202 二零二	
		Number	Cost	— ∢ — Number	Cost
		數量	成本 (HK\$′000) (千港元)	數量	成本 (HK\$'000) (千港元)
Wells drilled during the year	年度鑽探的油井				
Oil producers	產油井	-	-	-	-
Dry holes	乾井	-	-	3	13,321
Total	總計	_	-	3	13,321
Fracturing workover	壓裂維修	2	6,465	_	_
Geological and geophysical costs	地質及地球物理成本	-	822	_	2,292

BUSINESS REVIEW (continued)

Summary of key investment portfolios (continued)

- 2. Investment in global energy sector (continued)
 - 2.1 Investment in upstream crude oil assets (continued)
 - 2.1.1 Hongbo Mining Investment (continued) Based on the oil and gas reserves as at 31 March 2022 as estimated by independent technical consultants, the net 1P reserves of Hongbo Mining were 6.14 million barrels at stock tank conditions ("**MMstb**") and the net 2P reserves were 10.78 MMstb. Due to the challenges of the macro-economy such as highly volatile prices of oil and gas, the net 1P and 2P reserves decreased by 12.2% and 8.6%, respectively, as compared with those as at 31 March 2021.

The below are the summary and review of the reserves and resources of Hongbo Mining as at 31 March 2022 and 31 March 2021, as conducted by the independent technical consultants, Gaffney, Cline & Associates ("**GCA**"):

業務回顧(續)

主要投資組合概要(續)

- 2. 全球能源投資領域(續)
 - 2.1 於上游原油資產的投資(續)

8.6% °

2.1.1 宏博礦業投資(續) 基於經獨立技術顧問估計於 二零二二年三月三十一日的 油氣儲量,宏博礦業的1P淨 儲量為6.14百萬油罐桶(「百 萬油罐桶」),2P淨儲量為 10.78百萬油罐桶。由於油氣 價格波動較大等宏觀經濟因 素所致,1P和2P淨儲量較二 零二一年三月三十一日1P和 2P淨儲量分別下降12.2%和

> 下表為獨立技術顧問Gaffney, Cline & Associates(「GCA」) 概述及審閱的宏博礦業於二 零二二年三月三十一日及二 零二一年三月三十一日的儲 量及資源量情況:

		As at 31 March 2022 於二零二二年 三月三十一日		As at 31 Ma 於二零 三月三-	二一年
		Gross	Net	Gross	Net
		總儲量	淨儲量	總儲量	淨儲量
		(MMstb)	(MMstb)	(MMstb)	(MMstb)
		(百萬	(百萬	(百萬	(百萬
		油罐桶)	油罐桶)	油罐桶)	油罐桶)
Proved (1P)	證實儲量(1P)	7.67	6.14	8.74	6.99
Proved + Probable (2P)	證實+概略儲量(2P)	13.48	10.78	14.75	11.80
Proved + Probable +	證實+概略+可能				
Possible (3P)	儲量 (3P)	17.20	13.76	18.68	14.94
Contingent resources (1C)	後備資源量(1C)	3.60	2.88	3.92	3.13
Contingent resources (2C)	後備資源量(2C)	8.54	6.83	7.98	6.39
Contingent resources (3C)	後備資源量(3C)	14.21	11.37	12.80	10.24
Prospective resources	遠景資源	9.7	7.76	9.7	7.76

BUSINESS REVIEW (continued)

Summary of key investment portfolios (continued)

- 2. Investment in global energy sector (continued)
 - 2.1 Investment in upstream crude oil assets (continued)
 - 2.1.1 Hongbo Mining Investment (continued)
 - Note: The reserve estimates and the future net revenue have been prepared in accordance with generally accepted petroleum engineering and evaluation principles set forth in the Standards Pertaining to the Estimating and Auditing of Oil and Gas Reserves Information promulgated by the Society of Petroleum Engineers. Independent technical consultants used standard engineering and geosciences methods or a combination of methods, including performance analysis, volumetric analysis, and analogy, that it considered to be appropriate and necessary to classify, categorize, and estimate volumes in accordance with the 2007 PRMS (the Petroleum Resources Management System published by the Society of Petroleum Engineers, American Association of Petroleum Geologists, World Petroleum Council, and Society of Petroleum Evaluation Engineers in March 2007) definitions and guidelines. These reserve amounts are estimates only and should not be construed as exact quantities.

2.1.2 Stonehold Investment

The Company completed the investment in Stonehold in September 2017.

Stonehold holds certain world-class unconventional shale oil and gas assets (the "**Target Assets**"), covering approximately 30,887 gross acres (10,496 net acres) across Dimmit and La Salle counties in the Eagle Ford region of South Texas of the U.S.. The area of the Target Assets is liquid-rich, and the majority of the reserves are crude oil and natural gas liquid. Based on the information provided by Stonehold, the Target Assets consist of 218 producing wells currently, and the total net production and revenue of the Target Assets for the year 2021 were approximately 572,315 boe^{Note} and US\$29.2 million, respectively.

業務回顧(續)

主要投資組合概要(續)

- 全球能源投資領域(續)
 - 2.1 於上游原油資產的投資(續)
 - 2.1.1 宏博礦業投資(續)

附註: 儲量估算及未來淨收入乃根據 石油工程師學會頒佈的石油及 天然氣儲量估算及審計標準所 載普遍認可的石油工程及估值 原則編製。根據二零零七年石 油資源管理制度(該制度由石 油工程師學會、美國石油地質 學家協會、世界石油理事會及 石油評估工程師協會於二零零 七年三月發佈)的定義及指 引,獨立技術顧問採用了標準 工程和地球科學方法或綜合多 種方法,包括性能分析、儲量 分析及類比等被視為適用及必 要的方法對儲量進行分類、歸 類及估算。該等儲量僅屬估 算,不應被理解為準確數量。

2.1.2 Stonehold 投資

本公司於二零一七年九月成 功完成對Stonehold的投資。

Stonehold持有若干世界級非 常規頁岩油氣資產(「目標資 產」),覆蓋美國德克薩斯南 部鷹灘(Eagle Ford)地區迪米 特縣(Dimmit)及拉薩爾縣(La Salle)約30,887總 畝(10,496 淨畝)土地。目標資產所在區 域富含液態物質,且大部分 儲量為原油及天然氣凝析 液。根據Stonehold提供的資 料,目標資產目前包含218 口生產井,二零二一年目標 資產的總淨產量及收入分別 約為572,315桶油當量^{附註}及 29,200,000美元。

BUSINESS REVIEW (continued)

Summary of key investment portfolios (continued)

- 2. Investment in global energy sector (continued)
 - 2.1 Investment in upstream crude oil assets (continued)
 - 2.1.2 Stonehold Investment (continued)

On 14 August 2017 (local time in Houston, Texas, the U.S.), the Company and Think Excel Investments Limited ("Think Excel"), a wholly-owned subsidiary of the Company, entered into the credit agreement (the "Credit Agreement") with Stonehold, pursuant to which, the Company and Think Excel have conditionally agreed to grant the Term Loan to Stonehold for the purpose of financing the acquisition of the Target Assets and the subsequent operations of such assets by Stonehold. Stonehold is a company wholly owned and solely controlled by Breyer Capital L.L.C.. The principal amount of the Term Loan shall not exceed (i) the initial payment with an amount of US\$165.0 million (approximately HK\$1,291.1 million) on 26 September 2017; (ii) thereafter, US\$10 million (approximately HK\$78.3 million); and (iii) any guarantee payment made by the Company and Think Excel to Stonehold in respect of the senior debt to be obtained from commercial bank(s). The unpaid principal amount from time to time shall bear interest at the rate of 8% per annum (after the making of or the allocation of any applicable withholding tax), with an additional interest of an amount equal to 92.5% of the remainder of the disposal proceeds received or recovered by Stonehold in respect of disposal of the Target Assets after deducting outstanding principals and interests as well as relevant fees and expenses. The Term Loan shall be payable to the Company and Think Excel in full on the maturity date, which falls 10 years after 26 September 2017.

業務回顧(續)

主要投資組合概要(續)

- **2.** 全球能源投資領域(續)
 - 2.1 於上游原油資產的投資(續)
 2.1.2 Stonehold投資(續)

於二零一十年八月十四日(美 國德克薩斯州休斯頓當地時 間),本公司及本公司全資附 屬 公 司 Think Excel Investments Limited ([Think **Excel**))與Stonehold訂立信 貸協議(「**信貨協議**」),據 此,本公司及Think Excel有 條件同意向Stonehold授予定 期貸款,為Stonehold收購目 標資產及其後運營有關資產 提供資金。Stonehold是一家 由 Breyer Capital L.L.C. 全 資 擁有及獨家控制的公司。定 期貸款的本金額不得超過(i) 於二零一七年九月二十六日 的首筆付款165.000.000美元 (約1,291,100,000港元);(ii) 其後,10,000,000美元(約 78,300,000港元);及(iii)本 公 司 及Think Excel就 Stonehold從商業銀行獲得的 優先債務提供的任何保證 金。不時存在的未償還本金 額應按年利率8%計息(作出 或劃撥任何適當預扣税後), 額外利息金額相當於 Stonehold就處置目標資產已 收取或收回的出售所得款項 餘額(扣除未償還本金額及利 息以及相關費用及開支)的 92.5%。定期貸款應於到期 日(二零一七年九月二十六日 起計十年)全額償付給本公司 及Think Excel。

BUSINESS REVIEW (continued)

Summary of key investment portfolios (continued)

- 2. Investment in global energy sector (continued)
 - 2.1 Investment in upstream crude oil assets (continued) 2.1.2 Stonehold Investment (continued)

On the same date of the Credit Agreement, Stonehold entered into an acquisition agreement (the "Acquisition Agreement") with Stonegate Production Company, LLC ("Stonegate"), pursuant to which, Stonegate has conditionally agreed to sell and Stonehold has conditionally agreed to purchase the Target Assets. All Target Assets are non-operated oil and gas assets of Stonegate (the "Stonegate Acquisition").

On 26 September 2017 (local time in Houston, Texas, the U.S.), the initial payment of the Term Loan with an amount of US\$165.0 million (approximately HK\$1,291.1 million) under the Credit Agreement was released to Stonehold and the acquisition of the Target Assets by Stonehold from Stonegate was consummated in accordance with the terms of the Acquisition Agreement, and a subsequent payment of the Term Loan with an amount of US\$5.0 million (approximately HK\$39.0 million) has been released to Stonehold on 22 November 2017.

業務回顧(續)

主要投資組合概要(續)

- 2. 全球能源投資領域(續)
 - 2.1 於上游原油資產的投資(續)2.1.2 Stonehold投資(續)

於信貸協議簽署當日, Stonehold與Stonegate Production Company, LLC (「**Stonegate**」)訂立收購協 議(「收購協議」),據此, Stonegate有條件同意出售及 Stonehold有條件同意購買目 標資產。所有目標資產均為 Stonegate的非運營油氣資產 (「**Stonegate 收購事項**」)。

於二零一七年九月二十六日 (美國德克薩斯州休斯頓 當地時間),定期貸款的首 筆付款165,000,000美元(約 1,291,100,000港元)已根據 信貸協議發放予Stonehold, 而Stonehold已根據收購協議 條款成功從Stonegate收購 目標資產,且定期貸款的 後續付款5,000,000美元(約 39,000,000港元)已於二零 一七年十一月二十二日發放 予Stonehold。

BUSINESS REVIEW (continued)

Summary of key investment portfolios (continued)

- 2. Investment in global energy sector (continued)
 - 2.1 Investment in upstream crude oil assets (continued)
 - 2.1.2 Stonehold Investment (continued) The cumulative production for year 2021 was 348,431 barrels of oil equivalent, the annual average realized oil price was US\$67.5/barrel and the Company recorded a loss in the fair value of the Stonehold Investment amounting to US\$61 million in FY2021. The loss of fair value change from the Stonehold Investment resulted from the increased uncertainty in the development of shale oil from the burgeoning alobal promotion of carbon neutralization where the

global promotion of carbon neutralization where the international community is acting decisively to combat climate change and limit global warming. Such acts have, directly and indirectly, promoted and induced the use of natural gas and other alternative renewable energy and consequently reduced the long-term demand for fossil fuels like crude oil and led to the expected low oil price in the long run.

In March 2022, the Group received and accepted a memorandum of understanding from Stonehold and was advised that Stonehold would undertake a process for the sale of Target Assets as soon as reasonably practicable.

業務回顧(續)

主要投資組合概要(續)

- 2. 全球能源投資領域(續)
 - 2.1 於上游原油資產的投資(續)

2.1.2 Stonehold 投資(續) 二零二一年累計產量為 348.431 桶油當量,年平均實 現油價為67.5美元/桶,本 公司於二零二一財年錄得 Stonehold投資公允價值虧損 61,000,000美元。Stonehold 投資的公允價值變動虧損乃 由於國際社會採取果斷行動 應對氣候變化及限制全球變 暖,在全球範圍內大力推廣 碳中和導致葉岩油發展不確 定性增加。有關行動直接及 間接提倡及引導使用天然氣 及其他替代性可再生能源, 因此減少對原油等化石燃料 的長期需求,故預期油價將 長期低迷。

> 於二零二二年三月,本集團 收到及接納Stonehold發出的 一份諒解備忘錄,並獲告知 Stonehold將在合理切實可行 情況下盡快出售目標資產。

33

BUSINESS REVIEW (continued)

Summary of key investment portfolios (continued)

- 2. Investment in global energy sector (continued)
 - 2.1 Investment in upstream crude oil assets (continued)
 - 2.1.2 Stonehold Investment (continued) On 10 June 2022. Stonehold entered into a purchase and sale agreement with an independent third party buyer (the "Buyer"), pursuant to which Stonehold agreed to sell and assign to the Buyer all of its right, title and interest in the underlying assets (the "Disposal"). Stonehold shall, pursuant to the terms of the Credit Agreement, start to repay the entire outstanding principal and all accrued but unpaid interest of the Term Loan together with the additional interest, amounting to approximately HK\$501.8 million in total, to the Company and Think Excel as soon as reasonably practicable, and in any event by late July 2022. The Disposal is selected at a good timing given the strictening ESG policy resulting in uncertainty of traditional energy operations, and the favourable opportunistic window to realise the investment under the currently higher oil price environment which has been highly volatile. Stonehold has performed duly and diligently in the process of realising the value of the Target Assets under the volatile market environment, which helped achieve a reasonable recovery of the Company's interests in the Stonehold Investment with reference to the challenging and uncertain long-term development prospects.

For details of the Term Loan, the Credit Agreement and the Disposal, please refer to the announcements of the Company dated 15 August 2017, 27 September 2017, 28 February 2018 and 12 June 2022, and the circular of the Company dated 29 September 2017.

業務回顧(續)

主要投資組合概要(續)

- 2. 全球能源投資領域(續)
 - 2.1 於上游原油資產的投資(續)2.1.2 Stonehold投資(續)

於二零二二年六月十日, Stonehold與獨立第三方買方 (「買方」)訂立一份買賣協 議,據此,Stonehold同意出 售並轉讓其於相關資產中的 所有權利、所有權及權益予 買方(「**出售事項**」)。根據信 貸協議的條款,Stonehold應 於切實可行情況下盡快及無 論如何於二零二二年七月下 旬前開始向本公司及Think Excel償還定期貸款的全部未 償還本金及所有應計未付利 息連同額外利息合共約 501.800.000港元。經考慮環 境、社會及管治政策收緊導 致傳統能源業務的不確定 性,以及目前油價高企且劇 烈波動的環境為實現投資的 有利機會,是次出售事項選 擇了一個良好的時機。在動 盪的市場環境下,Stonehold 在實現目標資產價值的過程 中盡職盡責,在長期發展前 景充滿挑戰及不確定性的情 況下協助本公司合理回收於 Stonehold投資的利息。

有關定期貸款、信貸協議及 出售事項之詳情,請參閱本 公司日期為二零一七年八月 十五日、二零一七年九月 二十七日、二零一八年二月 二十八日及二零二二年六月 十二日之公告,及本公司日 期為二零一七年九月二十九 日之通函。

BUSINESS REVIEW (continued)

Summary of key investment portfolios (continued)

- 2. Investment in global energy sector (continued)
 - 2.1 Investment in upstream crude oil assets (continued)2.1.2 Stonehold Investment (continued)
 - Note: The barrel of oil equivalent, an energy unit based on the level of energy released by one barrel of crude oil.
 - 2.2 Investment regarding LNG business along the value chain

The Company, through its subsidiaries, has also made other investments in energy related business portfolio and business model in order to capture the energy market opportunities and dynamics.

With the epidemic under control and China's economic recovery, the apparent consumption of natural gas in 2021 reached 372.6 billion cubic meters, representing a year-onyear increase of 12.7%. During the same period, the domestic natural gas volume reached 205.2 billion cubic meters, representing a year-on-year increase of 8.2% only, and the external dependence reached 45%. Therefore, it is necessary to increase imports to meet the growing demand for natural gas. The annual natural gas import volume was 167.5 billion cubic meters, of which 108.9 billion cubic meters of LNG accounted for 65%, and the average price of LNG imports rose sharply compared with that of 2020. The upward pressure on natural gas prices comes from both the supply side and the demand side: on the one hand, the low inventory situation of natural gas since last winter has not been eased, and there exist hurdles for the increase of supply in the short term; on the other hand, the economic recovery of the world's major economies in the post-COVID-19 period brought about an increase in energy demand. The mismatch between the international natural gas supply and demand structure, coupled with geopolitics, has pushed the price of natural gas to continue to fluctuate. The Company's LNG investment portfolio was also affected by rising prices and the performance of which was under pressure.

業務回顧(續)

主要投資組合概要(續)

- 2. 全球能源投資領域(續)
 - 2.1 於上游原油資產的投資(續)
 2.1.2 Stonehold 投資(續)
 附註:桶油當量,按一桶原油所釋放的能量水平計算的能量單位。
 - 2.2 LNG業務價值鏈相關投資

本公司通過其附屬公司亦已合理擴 張能源相關業務組合及業務模式, 以把握能源市場機遇及動態。

隨著疫情受控和中國經濟復甦,二 零二一年的天然氣表觀消費量達 372,600,000立方米,同比增長 12.7%。 同期國內天然氣量達 250,200,000立方米,同比僅增長 8.2%,而對外依存度達45%。因 此,有必要增加進口量以滿足中國 日益增長的天然氣需求。全年天然 氣進口量為167,500,000立方米, 其中LNG進口量108,900,000立方 米,佔65%,LNG進口平均價格 較二零二零年大幅增長。天然氣價 格上漲的壓力來自供求兩個方面: 一方面,自去年冬季以來天然氣庫 存偏低的局面並未緩解,短期內增 加供應存在障礙;另一方面, COVID-19疫情進入后期階段,全 球主要經濟體的經濟逐漸復甦,帶 動能源需求增加。國際天然氣供需 結構錯配,加之地緣政治影響,推 動天然氣價格持續波動。本公司的 LNG投資組合亦受上述價格上漲影 響,面臨業績壓力。

35

BUSINESS REVIEW (continued)

Summary of key investment portfolios (continued)

- 2. Investment in global energy sector (continued)
 - 2.2 Investment regarding LNG business along the value chain (continued)
 - 2.2.1 JOVO Investment

On 28 July 2017, Valuevale, a wholly-owned subsidiary of the Company, completed the subscription of the shares allotted and issued by JOVO, which is principally engaged in clean energy businesses, including importing, processing and sale of LNG and LPG in China, at the consideration of RMB100 million (equivalent to approximately HK\$115.2 million).

On 25 May 2021, JOVO successfully completed its IPO and listed its shares on the Shanghai Stock Exchange (stock code: 605090). The Company holds approximately 2.06% of the enlarged share capital in JOVO after its IPO. JOVO has raised approximately RMB2.68 billion from the IPO and plans to utilize the proceeds for purchasing one state-of-the-art midsized LNG vessel and one LPG vessel, and supplementing its working capital in order to further expand its production capacity and improve its profitability.

業務回顧(續)

主要投資組合概要(續)

- 2. 全球能源投資領域(續)
 - 2.2 LNG業務價值鏈相關投資(續)

2.2.1 九豐投資

於二零一七年七月二十八 日,本公司全資附屬公司 Valuevale完成了對九豐配發 及發行股份的認購,代價為 人民幣100,000,000元(相當 於約115,200,000港元)。九 豐主要在中國從事清潔能源 業務,包括進口、加工及銷 售LNG及液化石油氣。

於二零二一年五月二十五 日,九豐成功完成首次公開 發行,其股份於上海證券交 易所上市(股份代號: 605090)。於首次公開發行 後,本公司持有九豐 2.06%經擴大股本。九豐已 從首次公開發行中籌得約人 民幣2,680,000,000元,並劃 將所得款項用於購置一艘 先進中型LNG船及一艘液化 石油氣船以及補充其營產能 及提高其盈利能力。

BUSINESS REVIEW (continued)

Summary of key investment portfolios (continued)

- 2. Investment in global energy sector (continued)
 - 2.2 Investment regarding LNG business along the value chain (continued)
 - 2.2.1 JOVO Investment (continued)

Subject to the substantial increase in international natural gas prices in 2021, JOVO's LNG procurement costs increased accordingly, resulting in a decrease in JOVO's LNG gross profit margin in the first three quarters. However, there was a steady growth in JOVO's LPG business. According to JOVO's financial accounts, during the year 2021, its operating income was RMB18.5 billion, representing a year-on-year increase of 107%, and the net profit attributable to the parent was RMB620 million, representing a yearon-year decrease of 19.27%; in the first quarter of 2022, its operating income was RMB7 billion, representing a year-on-year increase of 126%, and the net profit attributable to the parent was RMB393 million, representing a year-on-year increase of 40.66%. The performance in 2021 was affected by the considerable fluctuation of international LNG liquid source prices, therefore, JOVO has increased the replenishment of onshore gas resources and continued to create dual gas sources of "sea gas + land-based gas". Following the acquisition of an onshore LNG asset package with a capacity of 600,000 tons/year in 2021 at a consideration of RMB1.8 billion, JOVO acquired 28% of the equity of an LNG liquid plant with a capacity of 300,000 tons/ year on 11 April 2022 at a consideration of approximately RMB226 million. JOVO has paid to the Company an interim dividend of RMB1.793 (tax inclusive) for every 10 shares in the first half of 2021, representing a total cash dividend of RMB1.48 million; and a final dividend of RMB2.5 (tax inclusive) for every 10 shares in 2021, representing a total cash dividend of RMB2.29 million, and a capitalization of capital reserve of 4 shares for every 10 shares.

業務回顧(續)

主要投資組合概要(續)

- 2. 全球能源投資領域(續)
 - 2.2 LNG業務價值鏈相關投資(續)

2.2.1 九豐投資(續)

受制於二零二一年國際天然 氣價格大幅上漲,九豐LNG 採購成本相應增加,導致前 三季度九豐LNG毛利率有所 下降。然而,九豐的LPG業 務穩步增長。根據九豐的財 務賬目,於二零二一年,其 經營收入為人民幣 18,500,000,000元,同比增 長107%, 實現歸母淨利人民 幣620,000,000元,同比下降 19.27%;於二零二二年第一 季度,其經營收入為人民幣 7,000,000,000元,同比增長 126%, 實現歸母淨利人民幣 393.000.000元, 同比增長 40.66%。二零二一年的業績 受國際LNG源頭價格的大幅 波動影響,因此,九豐增加陸 上氣源補給,繼續打造[海氣 +陸氣」雙氣源。於二零二一 年以人民幣1,800,000,000元 的對價收購產量為600,000 噸/年的陸上LNG資產包後, 二零二二年四月十一日,九 豐以約人民幣226,000,000元 的對價收購產量為300,000 噸/年的LNG液體工廠28% 的股權。九豐於二零二一年 上半年向本公司派發中期股 息每10股人民幣1.793元(含 税),共計現金股息人民幣 1,480,000元;於二零二一年 派發末期股息每10股人民幣 2.5元(含税),共計現金股息 人民幣2,290,000元,並以資 本公積金每10股轉增4股。

BUSINESS REVIEW (continued)

Summary of key investment portfolios (continued)

- 2. Investment in global energy sector (continued)
 - 2.2 Investment regarding LNG business along the value chain (continued)
 - 2.2.1 JOVO Investment (continued)

The Company firmly believes that JOVO's business strategy is in line with the trend of a low-carbon economy, and the continuing high demand for natural gas supply in China will keep JOVO growing at a high speed. The investment in JOVO provides a valuable opportunity for the Company to participate in the rapidly growing natural gas market in China with a good prospect of investment return. The completion of the IPO shall drive JOVO to establish a more advanced corporate governance structure, and provide a platform to access more financial resources for its future development. The IPO also provides liquidity to the Company's investment in JOVO, which may help better reflect the market value of the Company's investment in JOVO.

As at 31 March 2022, the closing market price of JOVO was RMB27.94/share, and the Company held 9,160,306 shares in JOVO, the market value of which amounted to RMB255.9 million (equivalent to approximately HK\$315.6 million). After the capitalization of capital reserve of 4 shares for every 10 shares on 18 May 2022, the Company holds 12,824,428 shares in JOVO. According to JOVO's announcement dated 25 May 2022 published on the website of the Shanghai Stock Exchange, these shares have been available for trading upon expiry of the lock-up period since 30 May 2022.

業務回顧(續)

主要投資組合概要(續)

- 2. 全球能源投資領域(續)
 - 2.2 LNG業務價值鏈相關投資(續)

2.2.1 九豐投資(續)

於二零二二年三月三十一 日,九豐的收市價為人民幣 27.94元/股,本公司持有 9,160,306股九豐股份,市值 為人民幣255,900,000元(相 當於約315,600,000港元)。 於二零二二年五月十八日以 資本公積金每10股轉增4股 後,本公司持有12,824,428 股九豐股份。根據上海證券 交易所網站發佈的日期為二 零二二年五月二十五日的九 豐公告,該等股份自二零 二二年五月三十日禁售期結 束後可供交易。

BUSINESS REVIEW (continued)

Summary of key investment portfolios (continued)

- 2. Investment in global energy sector (continued)
 - 2.2 Investment regarding LNG business along the value chain (continued)
 - 2.2.2 Symbio Infrastructure (formerly GNL Quebec) Investment

On 30 November 2017, the Company, through its subsidiary, entered into an agreement of purchase and sale with an investment fund for purchasing its interests in Symbio Infrastructure investment (formerly known as GNL Quebec investment) at the purchase price of US\$3.15 million (equivalent to approximately HK\$24,633,000). On 26 July 2018, the Company made a subsequent investment of US\$1 million (equivalent to approximately HK\$7,800,000) to support the project's ongoing development. The Company held a minority interest in Symbio Infrastructure as at 31 March 2022.

業務回顧(續)

主要投資組合概要(續)

- 2. 全球能源投資領域(續)
 - 2.2 LNG業務價值鏈相關投資(續)
 - 2.2.2 Symbio Infrastructure (前稱 GNL Quebec)投資

於二零一七年十一月三十 日,本公司透過其附屬公司 與一項投資基金訂立了買賣 協議,以3,150,000美元(相 當於約24,633,000港元)的購 買 價 購 買 其 於Symbio Infrastructure投資(前稱GNL Quebec投資)中的權益。於 二零一八年七月二十六日, 本公司追加投資1,000,000美元(相當於約7,800,000港元) 以支持該項目的持續發展。 於二零二二年三月三十一 日,本公司於Symbio Infrastructure持有少數權益。

BUSINESS REVIEW (continued)

Summary of key investment portfolios (continued)

- 2. Investment in global energy sector (continued)
 - 2.2 Investment regarding LNG business along the value chain (continued)
 - 2.2.2 Symbio Infrastructure (formerly GNL Quebec) Investment (continued)

According to the information provided by Symbio Infrastructure, through its wholly-owned subsidiaries, it has been developing a state-of-the-art and lowcarbon-emission LNG exporting terminal (the "Terminal") project with a maximum nameplate liquefaction capacity of up to 11 million tons per annum, which has committed to net-zero emissions during the Terminal's construction and operations. Symbio Infrastructure's wholly-owned subsidiary is also developing a 780-km natural gas pipeline (the "Pipeline") to connect the Terminal to TC Energy's Canadian Mainline in Eastern Ontario (together the "Projects"). The Terminal is designed to receive, liquefy and export up to 1.55 billion standard cubic feet of natural gas per day (equivalent to approximately 15.4 billion cubic meters per year) from gas supply sources in Western Canada and is welllocated to deliver cost-competitive LNG to Asia, Europe and South America.

業務回顧(續)

主要投資組合概要(續)

- 全球能源投資領域(續)
 2.2 LNG業務價值鏈相關投資(續)
 - 2.2.2 Symbio Infrastructure(前稱 GNL Quebec)投資(續)

根據Symbio Infrastructure提 供 的 資 料,Symbio Infrastructure正透過其全資 附屬公司開發先進的低碳排 放LNG出口站(「出口站」)項 目,其額定液化產能最高達 每年11,000,000噸,並承諾 於出口站的建設及營運期間 實現淨零排放。Symbio Infrastructure的全資附屬公 司亦正在開發一條780公里 長的天然氣管道(「管道」)以 連接出口站與TC Energy在 安大略省東部的加拿大主管 道(統稱為「該等項目」)。出 口站乃設計用作接收、液化 及出口來自加拿大西部天然 氣供應源的天然氣,其日處 理量最高可達1,550,000,000 標準立方英尺(相當於約每年 15,400,000,000立方米),且 位於有利地點,可向亞洲、 歐洲及南美提供具成本競爭 力的LNG。

BUSINESS REVIEW (continued)

Summary of key investment portfolios (continued)

- 2. Investment in global energy sector (continued)
 - 2.2 Investment regarding LNG business along the value chain (continued)
 - 2.2.2 Symbio Infrastructure (formerly GNL Quebec) Investment (continued)

On 21 July 2021, the Quebec Provincial government announced that it would not approve environmental permits for Symbio Infrastructure's Terminal. On 7 February 2022, the Federal government also announced it would not approve the environmental permits for Symbio Infrastructure LP's Terminal. With the current geopolitical context and the energy crisis that Europe is facing, the Company believes that the Projects are still uniquely well-positioned to supply low-cost, low-emission LNG to LNG consumers around the world.

2.2.3 JUSDA Energy Investment

On 25 September 2018, the Company, through one of its wholly-owned subsidiaries, entered into an agreement for a joint venture (the "**JV Agreement**") with JUSDA Supply Chain Management International CO., LTD.* (準時達國際供應鏈管理有限公司) ("**JUSDA**") and the management team, in relation to the formation of JUSDA Energy, to be engaged in LNG logistics services. The Company made contributions of HK\$43,937,000 and HK\$17,462,200 to JUSDA Energy pursuant to the JV Agreement and the completion of such investments took place on 21 December 2018 and 8 January 2020 respectively. The Company holds 39% equity interest upon completion of all capital contribution in JUSDA Energy.

業務回顧(續)

主要投資組合概要(續)

- 2. 全球能源投資領域(續)
 - 2.2 LNG業務價值鏈相關投資(續)
 - 2.2.2 Symbio Infrastructure (前稱 GNL Quebec)投資(續)

於二零二一年七月二十一 日,魁北克省政府宣佈不批 准Symbio Infrastructure出口 站的環境許可。於二零二二 年二月七日,聯邦政府也宣 佈 將 不 批 准Symbio Infrastructure LP出口站的環 境許可。在當前的地緣政治 背景及歐洲面臨的能源危機 下,本公司相信該等項目仍 然具有獨特的優勢,可以向 世界各地的LNG消費者供應 低成本、低排放的LNG。

2.2.3 準時達能源投資

於二零一八年九月二十五 日,本公司通過一家全資附 屬公司,與準時達國際供應 鏈管理有限公司(「準時達」) 及管理團隊訂立合資協議 (「合資協議」),內容有關成 立 準時 達 能 源,其 將 從 事 LNG物流服務。本公司根據 合資協議向準時達能源出資 43,937,000港 元 及 17,462,200港元且該等投資 已分別於二零一八年十二月 二十一日及二零二零年一月 八日完成。於準時達能源所 有資本出資完成後,本公司 持有39%的股權。

BUSINESS REVIEW (continued)

Summary of key investment portfolios (continued)

- 2. Investment in global energy sector (continued)
 - 2.2 Investment regarding LNG business along the value chain (continued)
 - 2.2.3 JUSDA Energy Investment (continued)

After several years of steady preparations for the domestic project - Zhoushan project, the construction of key assets such as wharf renovation and yard construction has been completed, and assets such as cranes, tank containers, and ships have also been deployed. After reaching an agreement with clients, JUSDA Energy will start the project within the year 2022. For the overseas project - Japanese transshipment project, JUSDA Energy and the upstream liquid source have completed 2 batches of LNG transshipment volume of nearly 60,000 tons in the past 2 years. More than 90% of the transshipment volume adopts the mode of locking volume and price with upstream and downstream customers, and the remaining part of the transshipment volume is the company's retained trade volume. The third batch of transshipment contracts are currently being negotiated with upstream and downstream, and the shipment is expected to start in the second half of the year.

In addition, relying on the international market resources accumulated by the Company, JUSDA Energy is also identifying the opportunities in the natural gas market of emerging economies, and will replicate its business model in emerging markets as soon as possible. At the same time, JUSDA Energy is also advancing the development of storage yards and storage resources to support its business in emerging markets.

業務回顧(續)

主要投資組合概要(續)

- 2. 全球能源投資領域(續)
 - 2.2 LNG業務價值鏈相關投資(續)

2.2.3 準時達能源投資(續)

國內的舟山項目經過幾年的 穩步籌備,已經完成了碼頭 改造、堆場建設等關鍵資產 的建設,吊車、罐箱、船舶 等資產也已部署完畢。於與 客戶達成協議後,準時達能 源將於二零二二年內啟動該 項目。對於海外的日本轉運 項目,準時達能源與上游液 源公司在過去兩年中已經完 成了2批近60,000噸的LNG 轉運量。90%以上的轉運量 採用與上下游客戶鎖量鎖價 的模式,剩餘部分轉運量為 公司自留貿易量。目前正在 與上下游洽談第三批轉運合 同,預計下半年開始發運。

此外,依賴於本公司累積的 國際市場資源,準時達能源 亦尋找新興經濟體天然氣市 場的機會,並將盡快於新興 市場推廣其業務模式。同 時,準時達能源亦推進支持 其新興市場業務的儲藏場地 和庫容資源的開發。

BUSINESS REVIEW (continued)

Summary of key investment portfolios (continued)

- 2. Investment in global energy sector (continued)
 - 2.2 Investment regarding LNG business along the value chain (continued)
 - 2.2.3 JUSDA Energy Investment (continued)

At that time, JUSDA, as the sole logistics chain management platform under Foxconn Technology Group, has a wide container transportation network and strong bargaining power among the industry, which provides strong support to JUSDA Energy in improving its LNG logistics services and reducing relevant cost. JUSDA Energy will rely on its three transshipment and distribution bases in North China, East China and South China to connect overseas spot LNG sources with the domestic market and emerging markets, and gradually build itself into a leading LNG container operator focusing on transshipment of LNG and supported by the price different LNG markets and cycles.

For details of the above transactions, please refer to the Company's voluntary announcements dated 17 July 2017, 31 July 2017, 8 February 2018, 4 June 2018, 13 June 2018, 25 September 2018 and 24 December 2018.

業務回顧(續)

主要投資組合概要(續)

- 2. 全球能源投資領域(續)
 - 2.2 LNG業務價值鏈相關投資(續)

2.2.3 準時達能源投資(續)

有關上述交易之詳情,請參 閱本公司日期為二零一七年 七月十七日、二零一七年七 月三十一日、二零一八年二 月八日、二零一八年六月四 日、二零一八年六月十三 日、二零一八年九月二十五 日及二零一八年十二月 二十四日的自願性公告。

BUSINESS REVIEW (continued)

Summary of key investment portfolios (continued)

- 3. Investment in mobility services business
 - 3.1 Weipin Investment

On 15 November 2019, Triple Talents Limited ("**Triple Talents**"), a wholly-owned subsidiary of the Company, entered into a series of agreements with Weipin and its affiliates, pursuant to which Triple Talents has agreed to subscribe for certain shares in Weipin. Upon completion of this transaction with a total investment of approximately RMB200 million, the Company effectively holds 35.5% of the equity share of Weipin. Weipin is the holding company of the mobility services platform business. For more details of the Company's investment in Weipin, please refer to the voluntary announcement of the Company dated 25 November 2019.

業務回顧(續)

- 3. 出行服務業務投資
 - 3.1 Weipin 投資 於二零一九年十一月十五日,本公 司的全資附屬公司Triple Talents Limited(「**Triple Talents**」)與Weipin 及其聯屬人訂立一系列協議,據 此,Triple Talents已同意認購 Weipin的若干股份。於總投資約人 民幣200,000,000元的該交易完成 後,本公司實際持有Weipin權益 股份的35.5%。Weipin為出行服務 平台業務的控股公司。有關本公司 於Weipin的投資的更多詳情,請 參閱本公司日期為二零一九年十一 月二十五日的自願性公告。

BUSINESS REVIEW (continued)

Summary of key investment portfolios (continued)

- 3. Investment in mobility services business (continued)
 - 3.1 Weipin Investment (continued)

Prior to 21 June 2021, the Company controlled the majority voting right of the board of directors of Weipin, which was a subsidiary of the Company. On 21 June 2021, the shareholders of Weipin, including the Company, agreed to enter into an amended shareholders' agreement (the "Agreement") to, among other things, make adjustments to the structure of the board of Weipin in order to provide the management of Weipin with more flexibility in terms of decision-making over its operations. Pursuant to the Agreement, the Company agrees to lower its number of designated directors from 3 to 2 directors in the board of Weipin (the "Adjustment"). After the Adjustment, the total number of board members in Weipin has decreased from a total of 5 members to 4 members. Thus, the Company no longer has the majority voting right of the board of directors in Weipin and any decision-making power over the management and business activities of Weipin. The shareholding percentage held by the Company in Weipin remains unchanged at 35.5%, and Weipin was reclassified as an investment portfolio of the Company. Under the relevant regulatory requirements and accounting standards, the financial results of Weipin have ceased to be consolidated into the Company's financial statements, and the investment of Weipin is accounted as interest in an associate under the application of the equity method accounting with effect from 21 June 2021. For details, please refer to the announcement of the Company dated 21 June 2021.

業務回顧(續)

- 3. 出行服務業務投資(續)
 - 3.1 Weipin 投資(續) 於二零二一年六月二十一日前,本 公司控制Weipin董事會的多數投 票權,且Weipin為本公司附屬公 司。為了讓Weipin管理層就其營 運決策擁有更大的靈活性,於二零 二一年六月二十一日, Weipin 的股 東(包括本公司)同意訂立經修訂的 股東協議(「該協議」),以(其中包 括)就Weipin董事會的架構作出調 整。根據該協議,本公司同意將其 在Weipin董事會中指派董事的人 數由三名減少至兩名(「該調整」)。 於該調整後,Weipin董事會成員總 數由合共五名成員減少至四名成 員。因此,本公司不再擁有 Weipin 董事會的多數投票權及不再擁有任 何Weipin管理及業務活動的決策 權。本公司於Weipin的持股比例 保持不變(即35.5%), Weipin 重新 分類為本公司的一個投資組合。根 據有關監管要求及會計準則,自二 零二一年六月二十一日起,Weipin 的財務報表不再綜合併入本公司的 財務報表,Weipin的投資採用權益 會計法入賬列作於一間聯營公司的 權益。詳情請參閱本公司日期為二 零二一年六月二十一日之公告。

BUSINESS REVIEW (continued)

Summary of key investment portfolios (continued)

- 3. Investment in mobility services business (continued)
 - 3.1 Weipin Investment (continued)

Weipin, through its operation subsidiaries (the "Mobility **OPCOs**"), is committed to creating a fast and standardized mobility services system, connecting all participants in the mobility market, tapping into the market flow through the traffic platform in an aggregation mode, and generating synergies by optimizing vehicle energy costs. The aggregation mode has become the current trend of online car-hailing operations in China. The Mobility OPCOs, as transportation service providers, have access to large traffic in the aggregation platform and meet the needs of passengers through division of labor between the upstream and downstream of the industry chain. Under the aggregation mode, the online car-hailing services consist of providers represented by "Didi Chuxing", which generate online traffic of passengers, and drivers and vehicle providers represented by the Mobility OPCOs, which are responsible for executing the orders of passengers. The Mobility OPCOs rely on a high-quality driver management system and refined operating cost control to ensure that the online car-hailing orders imported through the aggregation traffic platforms are perfectly executed.

業務回顧(續)

- 3
- 出行服務業務投資(續) 3.1 Weipin 投資(續) 透過其營運附屬公司(「出行營運公 **司**」),Weipin致力於打造快捷、標 準化的出行服務體系, 連接出行市 場的各個參與方,通過聚合模式下 的流量平台接入市場流量,並在優 化車輛能源成本方面產生協同效 益。聚合模式已成為現在中國網約 車運作的發展趨勢。出行營運公司 作為運力服務供應商接入大流量的 聚合平台,通過上下游產業鏈的分 工協作滿足乘客的需求。聚合模式 下,網約車出行服務由「滴滴出行」 所代表的供應端及出行營運公司所 代表的司機及車輛供應商組成,分 別對接乘客線上流量以及負責執行 乘客訂單。出行營運公司依託優質 的司機管理體系和精細化的運營成 本控制,保證聚合流量平台所導入 的網約車出行訂單得到完美的執 行。

BUSINESS REVIEW (continued)

Summary of key investment portfolios (continued)

- 3. Investment in mobility services business (continued)
 - 3.1 Weipin Investment (continued)

The Mobility OPCOs have signed information service cooperation agreements with the major aggregation traffic platforms on the mobility market, including "Didi", "Baidu" and "Tong Cheng", etc.. The Mobility OPCOs take full advantage of the scale, traffic and reputation of the aggregation traffic platforms on the customer-end, participate in the operation on the business-end in a lightweight asset manner, and complete the orders from passengers with high quality. In the cooperation between the Mobility OPCOs and the aggregation traffic platforms, full fares paid by passengers are collected by the Mobility OPCOs. The aggregation traffic platforms collect a certain percentage of the platform charges from the Mobility OPCOs, and the remaining fares are controlled and allocated by the Mobility OPCOs. The software system of the Mobility OPCOs sets certain operating parameters to automatically calculate the proportion of fares payable to drivers, which include a fixed percentage of drivers' fees and the rules for determining drivers' incentives. Drivers can collect their confirmed payment on the driver application run by the Mobility OPCOs one week after an order is completed.

業務回顧(續)

- 3. 出行服務業務投資(續)
 - 3.1 Weipin 投資(續) 出行營運公司已分別與出行市場上 的主要聚合流量平台 [滴滴出行 | 、 「百度|及「同程|等簽訂信息服務 合作協議。出行營運公司充分借力 聚合流量平台等客戶端的用戶規 模、流量和口碑,以輕資產的方式 參與業務端運營,高質量完成乘客 的訂單。出行營運公司與聚合流量 平台的合作模式為由出行營運公司 收取乘客的全部付費。聚合流量平 台從出行營運公司收取一定比例的 平台收費,而餘下款項由出行營運 公司支配。出行營運公司的出行軟 件系統設定若干運營參數,以自動 計算歸屬於司機的費用比例,該等 參數包括司機費用固定比例、決定 司機補貼的規則等。司機在訂單完 成一周後可在出行營運公司的司機 端APP上提取歸屬於自己的收益。

BUSINESS REVIEW (continued)

Summary of key investment portfolios (continued)

- 3. Investment in mobility services business (continued)
 - 3.1 Weipin Investment (continued)

Weipin, through the Mobility OPCOs, is operating in 108 major cities of China, such as Guangzhou, Hangzhou and Suzhou, with a total of over 1 million registered car drivers. Due to the COVID-19 pandemic, the expected revenue and the daily order volume generated from the mobility services have been unable to reach full potential for FY2020. In the second half of 2020, people's enthusiasm for travelling and frequency for using travel services restored significantly, and the demand for online car-hailing services has continued to grow. The daily order volume of Weipin during FY2021 has recovered to about 200,000 orders with a peak volume over 350,000 orders. However, during the first quarter of 2022, there were many cities impacted by the new waves of COVID-19 pandemic and the guarantine rules significantly reduced the demand for inter-city mobility services. The entire industry is experiencing shrinking customer orders and increasing driver turnover rate. The Mobility OPCOs management team is working on expanding new traffic platform partners to secure more orders and adjusting the reward system to achieve better retention rate.

業務回顧(續)

- 3. 出行服務業務投資(續)
 - **3.1 Weipin 投資**(續)
 - 透過出行營運公司,Weipin已於中 國108個主要城市(如廣州、杭州 及蘇州)運營,共有逾1,000,000名 註冊司機。由於COVID-19疫情, 於二零二零財年出行服務之預期收 益及日單量未能發揮全部潛力。於 二零二零年下半年,人們的出遊熱 情和使用出行服務的頻率得到明顯 恢復, 並且網約車服務的需求持續 增長。於二零二一財年, Weipin 的 日單量已恢復至約200,000單,峰 值訂單量超過350,000單。然而, 於二零二二年第一季度,許多城市 受到新一輪COVID-19疫情的影 響,隔離規定大幅減少對城際交通 服務的需求。整個行業都在經歷客 戶訂單縮減和司機流失率上升的情 況。出行營運公司管理團隊正努力 拓展新的流量平台合作夥伴以確保 獲得更多訂單,並調整獎勵制度以 達致更高的留存率。

BUSINESS REVIEW (continued)

Summary of key investment portfolios (continued)

- 3. Investment in mobility services business (continued)
 - 3.1 Weipin Investment (continued)

On 2 July 2021, the National Cyber Security Review Office implemented a cyber security review of "Didi Chuxing". During the review period, "Didi Chuxing" suspended new users' registration. On 9 July 2021, due to serious violations of laws and regulations in the collection and use of personal information, the National Internet Information Office required all application stores to remove 25 apps such as "Didi Chuxing". On 16 July 2021, the National Cyberspace Office, together with 7 departments including the Ministry of Public Security, despatched relevant personnel to the office of Didi Chuxing Technology Co., Ltd. to conduct cyber security inspections.

"Didi Chuxing" is the main traffic aggregation platform that Weipin cooperates with. Its suspension of new user registration and application market delisting has directly affected the cooperation between the two parties. At the same time, Weipin's peer traffic service providers have increased subsidies at both ends of the driver and passenger, and strengthened the recruitment of channel companies and individual online ride-hailing drivers for online ride-hailing driver resources, resulting in a decrease in the average daily order volume of Weipin. In order to reduce the impact of the "Didi Chuxing" incident as much as possible. Weipin has taken actions to actively expand cooperation with new traffic platforms. Currently, on top of "Didi Chuxing", "Huaxiaozhu", "Baidu Map", and "Tencent Map", new partners such as "Caocao", "Tongcheng" and "Cloud Travel" have been added.

業務回顧(續)

主要投資組合概要(續)

- 3. 出行服務業務投資(續)
 - 3.1 Weipin投資(續) 於二零二一年七月二日,國家網絡 安全審查辦公室對「滴滴出行」實 施網絡安全審查。於審查期間, 「滴滴出行」停止新用戶註冊。於二 零二一年七月九日,因存在嚴重違 法違規收集使用個人信息問題,國 家互聯網信息辦公室要求各應用商 店下架「滴滴出行」等25款APP。 於二零二一年七月十六日,國家網 信辦會同公安部等7個部門派遣相 關人員進駐滴滴出行科技有限公 司,開展網絡安全審查。

「滴滴出行」是Weipin合作的主要 流量聚合平台,其暫停新用戶註冊 及應用市場APP下架,直接導致雙 方的合作受到影響。同時與Weipin 競爭的運力服務供應商加大司乘兩 端的補貼強度,加強招募網約車司 機的力度,導致Weipin日均單量 減少。為盡量減少「滴滴出行」單 件的影響,Weipin採取行動積極拓 展與新的流量平台的合作,目前已 在原「滴滴出行」、「花小豬」、「百 度地圖」、「騰訊地圖」的基礎上, 新增「曹操」、「同程」、「雲出行」 等合作方。

BUSINESS REVIEW (continued)

Summary of key investment portfolios (continued)

4. Use of proceeds from the Foxconn Subscription

On 22 January 2018, the Company received an aggregate subscription price of HK\$1,485 million from Foxconn Technology Pte. Ltd., High Tempo International Limited, World Trade Trading Limited, Q-Run Holdings Limited, and Q-Run Far East Corporation (collectively known as the "**Foxconn Subscribers**") and issued to each of the Foxconn Subscribers 297,000,000 subscription shares at the subscription price of HK\$1.00 per subscription share totalling 1,485,000,000 subscription shares in accordance with the terms and conditions of the subscription agreement (the "**Foxconn Subscription**").

For details of the Foxconn Subscription, please refer to the announcements of Company dated 13 December 2017 and 22 January 2018 and the circular of the Company dated 23 December 2017 (the "**Circular**").

The gross proceeds from the Foxconn Subscription are HK\$1,485 million. The net proceeds from the Foxconn Subscription (the "**Net Proceeds**") (after deducting the expenses incurred in the Foxconn Subscription) are approximately HK\$1,483 million.

On 24 June 2020, the Board resolved to change the intended use of unutilized Net Proceeds by allocating the unutilized Net Proceeds of HK\$200 million from investment or acquisition of targets in the natural gas industry in China and North America to general working capital as the Company required funds for general working capital purposes.

業務回顧(續)

主要投資組合概要(續)

a±康認購事項所得款項用途 於二零一八年一月二十二日,根據認購 協議的條款及條件,本公司從Foxconn Technology Pte. Ltd.、High Tempo International Limited、World Trade Trading Limited、Q-Run Holdings Limited及Q-Run Far East Corporation(統 稱「富士康認購人」)收到1,485,000,000 港元的總認購價並以每股認購股份1.00 港元的認購價向各富士康認購人發行 297,000,000股認購股份(「富士康認購 事項」)。

> 有關富士康認購事項之詳情,請參閱本公司 日期為二零一七年十二月十三日及二零 一八年一月二十二日之公告以及日期為 二零一七年十二月二十三日之通函(「該 通函」)。

> 富士康認購事項所得款項總額為 1,485,000,000港元。富士康認購事項所 得款項淨額(「**所得款項淨額**」)(於扣除富 士康認購事項產生的開支後)約為 1,483,000,000港元。

> 於二零二零年六月二十四日,董事會議 決更改未動用之所得款項淨額擬定用 途,將投資或收購中國及北美天然氣行 業的目標之未動用所得款項淨額 200,000,000港元分配為一般營運資金, 因本公司需要資金用作一般營運資金用 途。

BUSINESS REVIEW (continued)

Summary of key investment portfolios (continued)

4. Use of proceeds from the Foxconn Subscription (continued) The following table summarizes the intended use of proceeds and the actual use of proceeds as at 31 March 2022.

業務回顧(續)

主要投資組合概要(續)

4. 富士康認購事項所得款項用途(續) 下表概述於二零二二年三月三十一日所 得款項之擬定用途及所得款項之實際用 途。

		Intended use of	change as	Actual use of Net Proceeds	
		Net Proceeds	announced	as at	as at
		set out in the Circular	on 24 June 2020)		31 March 2022
		Girtuidi	, 所得款項 淨額之	於二零二二年	LULL
		該通函所載	(經二零二零年	三月三十一日	於二零二二年
		所得款項	六月二十四日	之所得款項	三月三十一日
		淨額之	公佈之	淨額之	之未動用
		擬定用途	變動後)	實際用途	所得款項淨額
		HK\$'000	HK\$'000	HK\$'000	HK\$'000
		千港元	千港元	千港元	千港元
Investment or acquisition of	投資或收購中國及				

Investment or acquisition of	投資或收購中國及				
targets in natural gas industry in	北美天然氣行業的目標				
China and in North America		1,100,000	900,000	399,000	501,000
Investment in upstream shale gas	投資上游頁岩氣及/或				
and/or shale oil assets or	頁岩油資產或海外項目				
projects overseas		300,000	300,000	_	300,000
Other investments for	未來發展的其他投資				
future development		83,000	83,000	83,000	-
General working capital	一般營運資金	-	200,000	98,000	102,000

As at 31 March 2022, an aggregate amount of HK\$580 million had been utilized pursuant to the revised intended use, and the unutilized Net Proceeds of HK\$903 million are expected to be utilized in accordance with the revised intended use by 31 December 2023. The expected timeline for the revised intended use of unutilized Net Proceeds, which is subject to future adjustments, if required, is based on the best estimation of the Company taking into account, among others, the prevailing and future market conditions and business developments and need. 於二零二二年三月三十一日,已根據經 修改擬定用途合共動用580,000,000港 元,未動用所得款項淨額903,000,000港 元預期將於二零二三年十二月三十一日 前根據經修改擬定用途使用。經修改的 未動用所得款項淨額擬定用途的預期時 間表(日後可於需要時作出調整)乃基於 本公司經考慮(其中包括)現時及未來市 況以及業務發展和需要的最佳估計而制 訂。

OUTLOOK

The Company has evaluated and considered that the application of advanced manufacturing will be a major global development trend. On 27 March 2021, Giant Charm, a wholly-owned subsidiary of the Company, entered into an amended and restated limited partnership agreement for its admission as a limited partner into a fund that primarily focuses on the advanced manufacturing sector.

The advanced manufacturing business in cleaning equipment for semiconductor and solar power which focuses on technology and solutions providing high productivity to customers is a key area where the Company now puts efforts and resources. The Company entered into the Manufacturing Agreement on 27 January 2022 with the German Partner, which is a leading enterprise in the global industry of wet processing equipment, to manufacture and supply to the German Partner the selected wet chemical and similar equipment for a term of five years commencing before February 2022. On 4 February 2022, Valuevale Investment Limited, a wholly-owned subsidiary of the Company, entered into the Investment Agreement with Xuzhou Hightech Zone, pursuant to which the Company will set up the Production Base with a registered capital of US\$30 million to engage in the construction of the semiconductor cleaning and solar cell equipment production lines. The production lines were put into operation in May 2022 and the first solar cell wet processing equipment was rolled out on 2 June 2022. On 18 April 2022, PDT Shanghai, a wholly-owned subsidiary of the Company, received the PO from the Customer, which is based in Guangdong Province and principally engaged in manufacturing and developing silicon carbide wafers in the automotive grade and industrial control fields, for two units Cube Products. The two units are expected to be delivered to the Customer in the fourth guarter of 2022 and 2023, respectively. Moreover, on 13 June 2022 (after trading hours), the Company and Valuevale entered into a sale and purchase agreement with RENA Technologies GmbH to purchase its two China subsidiaries entire equity interest conditionally at a consideration of EUR50 million.

展望

本公司經評估後認為,先進製造業的應用將會 成為全球發展主流。於二零二一年三月二十七 日,本公司之全資附屬公司Giant Charm訂立 一份經修訂及重列的有限合夥協議,以獲准成 為一家主要專注於先進製造業的基金的有限合 夥人。

專注於為客戶提供高生產力的技術及解決方案 的半導體及太陽能清洗設備的先進製造業務, 為本公司目前投入努力及資源的關鍵領域。於 二零二二年一月二十七日,本公司與全球濕法 加工設備行業的領先企業德國夥伴訂立製造協 議,自二零二二年二月前起計為期五年向德國 夥伴製造並供應選定的濕化學及類似設備。於 二零二二年二月四日,本公司全資附屬公司 Valuevale Investment Limited 與徐州高新區訂 立投資協議,據此,本公司將成立註冊資本為 30,000,000美元的生產基地,以從事半導體及 太陽能電池清洗設備生產線的建設。生產線於 二零二二年五月投產,首台太陽能電池濕法加 工設備於二零二二年六月二日推出。此外,於 二零二二年四月十八日,本公司全資附屬公司 上海普達特接獲一名廣東省客戶(主要從事汽 車級及工業控制領域的碳化硅晶片的製造及開 發)的採購訂單,採購兩組Cube產品。預計兩 組設備將分別於二零二二年及二零二三年第四 季度交付予該客戶。此外,於二零二二年六月 十三日(交易時段後),本公司及Valuevale與 RENA Technologies GmbH訂立買賣協議,以 代價50,000,000歐元有條件收購其兩家中國附 屬公司的全部股權。

OUTLOOK (continued)

The Directors considered that the milestones of the new business demonstrated the capability of the management team led by Dr. Liu, the Chief Executive Officer of the Company, and will maximize the financial return to the shareholders of the Company (the "**Shareholders**"). It is the Company's long term vision to become a leader in this market segment, aiming at building a capacity which will allow the Company and its subsidiaries to obtain significant market share of cleaning equipment in mainland China in the short to middle term and significant market share of the global cleaning equipment and PECVD equipment in the next decade.

In review of the crude oil market, in the short term, the expectation of insufficient supply caused by geopolitical factors will support high oil price. Even if the subsequent Russo-Ukrainian conflict eases, regions and countries such as Europe and the United States will probably continue to implement Russian oil export restrictions. In addition, after the oil price plummeted in 2020, OPEC sharply cut production and reduced capital expenditure, resulting in some countries continuing to increase production lower than the target since the second half of 2021, and production has declined, making it difficult to return to preepidemic levels. Although Saudi Arabia, the United Arab Emirates and other countries have the ability to increase production, they have insufficient willingness to increase production. They have repeatedly rejected requests from oil consuming countries to increase production, and have repeatedly stated that they cannot make up for the decline in Russian supply. At the same time, commercial and strategic crude oil inventories in the United States and major OPEC countries are also at historically low levels, and releasing inventories cannot solve the longterm shortage of crude oil supply due to insufficient capital expenditures. Demand has picked up, but it is an irreversible fact that the supply pattern has been disrupted due to the above-mentioned sanctions. The shortage of crude oil supply caused by insufficient capital expenditure is a problem that cannot be solved in the near future. Short-term oil prices will remain high due to the mismatch between supply and demand. Although market expectations are optimistic, from the perspective of production operation, risk control and response to extreme events, the Company will consider further purchasing hedging instruments securing a floor selling price for upstream oil and gas assets. At the same time, the Company will focus on maintaining asset liquidity and increasing future production under the expectation of subsequent short terms high oil prices.

展望(續)

董事認為,新業務的里程碑證明了本公司首席 執行官劉博士所領導管理團隊的能力,並將最 大限度為本公司股東(「**股東**」)帶來財務回報。 本公司的長期願景是成為該細分市場的領導 者,旨在建立能力,使本公司及其附屬公司能 於中短期取得中國內地清洗設備的較大市場份 額,並於未來十年取得全球清洗設備及 PECVD設備的較大市場份額。

回顧原油市場,短期內,地緣政治因素導致的 預期供應不足將推高油價。即使俄烏衝突其後 緩和,歐美等地區和國家也很可能將繼續實施 對俄羅斯石油出口的限制。此外,二零二零年 油價暴跌後,OPEC大幅減產及減少資本支 出,導致部分國家自二零二一年下半年以來增 產持續低於目標,產量下降,難以恢復到疫情 前水平。沙特阿拉伯、阿聯酋及其他國家雖有 能力增產,但增產意願不足。其多次拒絕石油 消費國的增產要求, 並一再表示不能彌補缺少 俄羅斯供應而造成的短缺。與此同時,美國和 OPEC主要國家的商業戰略原油儲備也處於歷 史低位,即使動用儲備,也不能解決資本支出 不足造成的原油供應短缺問題。儘管需求有所 回升,但供應格局遭上述制裁打亂已既成事 實。資本支出不足造成的原油供應短缺近期內 將無法解決。供需錯配將造成短期內油價居高 不下。儘管市場預期樂觀,但從生產運營、風 險控制及應對極端事件的角度來看,本公司將 考慮進一步為上游油氣資產購置保底對沖工 具。同時,本公司將專注於維持資產流動性, 在後續短期高油價預期下提高未來產量。

OUTLOOK (continued)

In review of the LNG market, domestic natural gas demand is mainly satisfied by LNG imports, but LNG prices are subject to a mismatch between supply and demand and sanctions, and prices will continue to highly fluctuate. First, the epidemic has had a great impact on global energy supply, while energy demand has gradually recovered. Second, in the context of carbon neutrality, clean energy has become a preference for the international community, the popularization of which, however, entails long-term energy infrastructure construction. Natural gas that can achieve carbon neutrality standards in the short and medium term is favored. Third, the current global shipping capacity is tight, the shipping price has repeatedly hit new highs, the LNG fleet is relatively insufficient, and the supply chain bottleneck is prominent. Fourth, the global supply chain is more dependent on China under the epidemic, and the surge in short-term industrial product demand has led to a rise in energy consumption, including LNG demand, but LNG supply is limited by the infrastructure construction cycle. Fifth, geopolitical tensions prompted Europe to increase LNG purchases in the international market in lieu of part of Russia's natural gas supply. The above factors will support the high cost of LNG procurement, which requires market participants to increase access to domestic onshore LNG liquid sources, balance procurement costs, and use financial tools to hedge the risk of rising costs. In addition, in the case of the opening of the national pipeline network, LNG suppliers such as JOVO are urged to be deeply bound with users such as urban gas and power plants, and tailor-made gas supply services to meet the gas demand of different customers, and effectively through the growth of gas sales to cope with the pressure on performance brought about by rising LNG prices.

展望(續)

回顧LNG市場,國內天然氣需求主要由進口 LNG滿足,但LNG價格受制於供需失衡及制 裁影響,價格將繼續大幅波動。一是疫情對全 球能源供給產生了較大影響,而能源需求則逐 步恢復。二是碳中和背景下清潔能源已成為國 際社會的首撰,但其普及需要長期的能源基礎 設施建設,中短期看能達到碳中和標準的天然 氣備受青睞。三是當前全球海運能力緊張,海 運價格屢創新高,LNG船隊運力相對不足,供 應鏈瓶頸突顯。四是疫情下全球供應鏈對中國 的依賴度更高,短期工業品需求激增導致包括 LNG需求在內的能源消耗上升,但LNG供給 則受制於基礎設施的建設週期。五是地緣政治 的緊張局勢促使歐洲在國際市場上增加採購 LNG,以代替俄羅斯供應的部分天然氣。以上 因素將支撐LNG採購的高成本,這就要求市 場參與者增加國內陸上LNG液化來源的准入, 平衡採購成本,並使用金融工具對沖成本上漲 的風險。此外,在國家管網開放的情況下,敦 促九豐等LNG供應商與城燃、電廠等用戶深 度綁定,量身定制供氣服務,滿足不同客戶的 用氣需求,通過天然氣銷售的增長來有效應對 LNG價格上漲帶來的業績承壓。

OUTLOOK (continued)

In addition, the Company has been closely engaged in the operation and supervision of the mobility services platform. The entire mobility sector has experienced a strong recovery during the second guarter of 2021, with average daily orders (including ridesharing, online taxi orders and chauffeuring services) surpassing 32 million. The market continues to grow in the third guarter reaching the average daily orders of 33-34 million, albeit the regulatory restrictions placed on the market leader "Didi Chuxing", which has slowed down the growth of "express saver" and "Huaxiaozhu". Tier 2 ride-hailing players were the key drivers to the development of the market by launching various campaigns and providing customer and driver incentives. Entering the first guarter of 2022, the industry has been negatively impacted by the new waves of COVID-19 pandemic since the guarantine rules in many cities greatly reduced the inter-city mobility demand. The average daily orders (including ridesharing, online taxi orders and chauffeuring services) dropped to 20 million. The Company believes that the industry will be back on the growth track again in the following months when the mobility demand recovers and the competition for compliant drivers will become more intense since the regulator calls for 100% compliance rate. The Company believes third-party platforms who can provide flexible supply solutions like Weipin will benefit from the market competition by enhancing collaborations with tier 1 and tier 2 players.

As we advance, in addition to vigorously developing new businesses, the Company's top priority will remain to manage the liquidity at the portfolio company level in anticipation of continued uncertainty while pursuing the investment strategy on decarbonization and other green asset opportunities, including but not limited to investments in the advanced manufacturing sector. Meanwhile, the Company shall continue to pay close attention to the market environment to seize more business opportunities and consider exiting its mature investments so as to recognize the profits.

展望(續)

此外,本公司一直密切參與出行服務平台的營 運及監管。整個出行服務行業在二零二一年第 二季度強勢復甦,日均訂單量(包括共享汽 車、線上出租車訂單及專車服務)超過3,200 萬單。市場在第三季度繼續增長,日均訂單量 達到3.300至3.400萬單,儘管對市場翹楚「滴 滴出行」施加的監管限制減緩了「特惠快車」 及「花小豬」的增長。通過推出各種活動以及 提供客戶及司機獎勵金,二級網約車公司成為 市場發展的主要推動力。進入二零二二年第一 季度,新一輪COVID-19疫情爆發,許多城市 採取的隔離規定大大減少了城市間的出行需 求,對行業造成不利影響。日均訂單量(包括 共享汽車、線上出租車訂單及專車服務)降至 2,000萬單。本公司相信,出行需求恢復後, 出行行業將在接下來的幾個月裡恢復增長,而 由於監管機構要求100%的合規率,對合規司 機的競爭將會愈加激烈。本公司相信,像 Weipin這樣能提供靈活供應解決方案的第三 方平台,通過加強與一級和二級公司的合作, 將從市場競爭中受益。

隨著我們的進步,本公司除了大力發展新業務 以外,首要任務將仍為管理投資組合公司層面 的流動性以應對持續的不確定性,同時推行去 碳化及其他綠色資產機會的投資戰略,包括但 不限於先進製造業投資。此外,本公司將繼續 密切關注市場環境以抓住更多商機,並考慮退 出其現有的成熟投資,以確認利潤。

FINANCIAL RESULTS REVIEW

Revenue from sales

Revenue from sales represents the crude oil net sales from Hongbo Mining, a wholly-owned subsidiary of the Company. It increased by HK\$48.3 million, or 53.7%, from HK\$90.0 million in FY2020 to HK\$138.3 million in FY2021.

The increase was mainly due to the comprehensive effect of significant increase in crude oil average selling prices and the decrease of net sales volume. Hongbo Mining's crude oil is priced mainly with reference to Brent crude oil prices. The average Brent crude oil price in FY2021 increased to approximately HK\$616 per barrel as compared to approximately HK\$344 per barrel in FY2020. The average unit selling price of Hongbo Mining's crude oil increased to approximately HK\$605 per barrel in FY2021 from HK\$352 per barrel in FY2020, which was consistent with the trend of global oil prices. On the other hand, Hongbo Mining's net sales volume decreased to 228,607 barrels in FY2021 from 255,618 barrels in FY2020, which was mainly due to natural production decline. For further details on the decrease of the production volume, please refer to the section headed "Business Review — Hongbo Mining Investment" in this annual report.

Cost of sales

Cost of sales represents the cost of sales of crude oil from Hongbo Mining, which increased by HK\$17.7 million, or approximately 22.2%, from HK\$79.5 million in FY2020 to HK\$97.2 million in FY2021. The increase was mainly due to the workover occurred during FY2021 to stabilize the production under the non-drilling approach when facing the unstable crude oil price situation. For further details on the decrease of the production volume, please refer to the section headed "Business Review — Hongbo Mining Investment" in this annual report.

財務業績回顧 銷售收入

銷售收入指本公司全資附屬公司宏博礦業的原油銷售淨額。該收入由二零二零財年的 90,000,000港元增加48,300,000港元或53.7% 至二零二一財年的138,300,000港元。

該增加主要由於原油平均售價大幅上升及淨銷 量下降的綜合影響所致。宏博礦業的原油主要 參考布倫特原油價格定價。二零二一財年布倫 特原油平均價格上升至每桶約616港元,而二 零二零財年則為每桶約344港元。宏博礦業原 油的平均單位售價由二零二零財年的每桶352 港元上升至二零二一財年的每桶約605港元, 與全球油價走勢一致。另一方面,宏博礦業的 淨銷量由二零二零財年的255,618桶減少至二 零二一財年的228,607桶,主要由於自然產量 遞減。有關進一步詳情,請參閱本年報「業務 回顧一宏博礦業投資」一節。

銷售成本

銷售成本指宏博礦業原油銷售成本,由二零二 零財年的79,500,000港元增加17,700,000港 元或約22.2%至二零二一財年的97,200,000 港元。該增加主要由於二零二一財年在原油價 格不穩定的情況下採用非鑽井方式維修以穩定 產量。有關進一步詳情,請參閱本年報「業務 回顧一宏博礦業投資」一節。

FINANCIAL RESULTS REVIEW (continued)

Investment loss

Investment loss mainly includes the following:

- (i) the fair value loss from the Stonehold Investment of HK\$362.4 million. The loss of fair value change from the Stonehold Investment was incurred as a result of the increased uncertainty in the development of shale oil from the burgeoning global promotion of carbon neutralization where the international community is acting decisively to combat climate change and limit global warming. Such acts have, directly and indirectly, promoted and induced the use of natural gas and other alternative renewable energy and consequently reduced the longterm demand for fossil fuels like crude oil and caused the expected long-term low oil price;
- the fair value gain from JOVO investment of HK\$144.6 million as a result of its IPO;
- (iii) the fair value loss from Symbio Infrastructure investment (formerly known as GNL Quebec investment) of HK\$68.3 million resulting from the Quebec provincial government's surprising announcement that it would not approve environmental permits for Symbio Infrastructure's Terminal;
- (iv) the share of losses of Weipin as an associate of HK\$16.2 million for the period from 22 June 2021 to 31 March 2022; and
- (v) the net fair value loss from other investments, share of losses of an associate (other than Weipin), the hedging products and dividend income of a totaling loss of HK\$28.1 million.

財務業績回顧(續) 投資虧損

投資虧損主要包括下列各項:

- (i) Stonehold投資的公允價值虧損 362,400,000港元。Stonehold投資的公 允價值變動虧損乃由於國際社會採取果 斷行動應對氣候變化及限制全球變暖, 在全球範圍內大力推廣碳中和,導致頁 岩油開發的不確定性增加。有關行動直 接及間接推動及引導使用天然氣及其他 替代性可再生能源,因此減少對原油等 化石燃料的長期需求,故預期油價將長 期低迷;
- (ii) 因九豐投資之首次公開發行,導致其公 允價值收益為144,600,000港元;
- (iii) Symbio Infrastructure投資(前稱GNL Quebec投資)的公允價值虧損
 68,300,000港元,乃由於魁北克省政府
 意外宣佈其不會批准向Symbio
 Infrastructure出口站授出環境許可證;
- (iv) 於二零二一年六月二十二日至二零二二 年三月三十一日期間,應佔Weipin(作 為聯營公司)之虧損16,200,000港元;及
- (v) 其他投資的公允價值淨虧損、應佔聯營 公司(除Weipin外)之虧損、對沖產品及 股息收入合共虧損28,100,000港元。

FINANCIAL RESULTS REVIEW (continued)

Administrative expenses

Administrative expenses from continuing operations increased by HK\$63.3 million, or approximately 111.1%, from HK\$57.0 million in FY2020 to HK\$120.3 million in FY2021. The increase mainly resulted from the recovery from the pandemic, which led to the increase in the Company's investment activities, and the corresponding staff costs, travelling expenses and professional service fees increased accordingly. Moreover, the Company granted the Awarded Shares (as defined hereinafter) to its employees during FY2021 and approximately HK\$32.9 million was recognized as administrative expenses.

Taxes other than income tax

Taxes other than income tax increased by HK\$11.0 million, or approximately 161.7%, from HK\$6.8 million in FY2020 to HK\$17.8 million in FY2021, which was mainly due to increase in resources tax levied on the sale of crude oil attributable to the revenue increase of Hongbo Mining and Petroleum special profit taxation attributable to the increase of selling price.

Exploration expenses, including dry holes

The exploration expenses decreased by HK\$14.8 million, or approximately 94.7%, from HK\$15.6 million in FY2020 to HK\$0.8 million in FY2021. The significant decrease was mainly due to the written off of three exploration wells in Block 212 that were completed more than one year in previous fiscal years in FY2020. As the three wells could not obtain industrial oil flow due to the current economic and technical conditions, and therefore were deemed to have no industrial production value. The land acquisition compensation and preliminary expenses related to the three wells were transferred to the exploration expenses with the amount of approximately HK\$13.3 million.

財務業績回顧(續) 行政開支

持續經營業務的行政開支由二零二零財年的 57,000,000港元增加63,300,000港元或約 111.1%至二零二一財年的120,300,000港元。 該增加主要由於經濟從疫情中復甦,使本公司 的投資活動增加,且相應的員工成本、差旅開 支及專業服務費隨之增加。此外,本公司於二 零二一財年向其僱員授出獎勵股份(定義見下 文)約32,900,000港元已確認為行政開支。

除所得税以外的税項

除所得税以外的税項由二零二零財年的 6,800,000港元增加11,000,000港元或約 161.7%至二零二一財年的17,800,000港元, 主要是由於宏博礦業收入增加導致對原油銷售 徵收的資源税增加及因售價增加導致應計提石 油特別收益金。

勘探開支,包括乾井

勘探開支由二零二零財年的15,600,000港元減 少14,800,000港元或約94.7%至二零二一財 年的800,000港元。該大幅減少乃主要由於將 以前財政年度已完鑽一年以上的在212區塊的 三口勘探井於二零二零財年進行核銷。由於以 目前的經濟和技術條件無法獲得工業油流,三 口井被視為無工業開採價值,其三口井有關的 徵地補償及前期費用轉入勘探費用,金額約為 13,300,000港元。

FINANCIAL RESULTS REVIEW (continued) *Impairment loss on trade and other receivables*

The Company and its subsidiaries constantly evaluate credit risk for other receivables by taking into account their past history of making payments when due and current ability to pay, and thus the expected credit loss for other receivables amounting to HK\$46.4 million recognised for FY2021 was mainly related to loan to a third party.

Net finance income

The Company and its subsidiaries recorded net finance income of HK\$5.4 million and HK\$3.7 million in FY2020 and FY2021 respectively. The decrease of approximately 31.8% was primarily due to less interest income caused by the lower bank interest rates in FY2021.

Loss before taxation from continuing operations

Loss before taxation from continuing operations increased by HK\$115.9 million from a loss of HK\$359.2 million in FY2020 to a loss of HK\$475.1 million in FY2021, which was primarily due to the cumulative effects of factors as discussed above in this section.

Income tax

Income tax from continuing operations increased significantly by HK\$7.7 million, or approximately 3,742.9%, from HK\$0.2 million in FY2020 to HK\$7.9 million in FY2021. The significant increase was mainly due to the increase in profit generated by Hongbo Mining under the high oil price environment during FY2021.

Loss for the year from continuing operations

Loss for the year from continuing operations increased by HK\$123.6 million from a loss of HK\$359.4 million in FY2020 to a loss of HK\$483.0 million in FY2021 which was primarily due to the cumulative effects of factors as discussed above in this section.

財務業績回顧(續)

應收賬款及其他應收款項減值虧損

本公司及其附屬公司透過考慮到彼等過往到期 付款記錄及當前支付能力,持續評估其他應收 款項的信貸風險。於二零二一財年確認其他應 收款項的預期信貸虧損46,400,000港元,其主 要與應收一名第三方的貸款款項有關。

融資收入淨額

本公司及其附屬公司於二零二零財年及二零 二一財年分別錄得淨融資收入5,400,000港元 及3,700,000港元。減少約31.8%乃主要由於 二零二一財年之較低的銀行利率導致的利息收 入減少。

來自持續經營業務的除税前虧損

來自持續經營業務的除税前虧損由二零二零財 年的虧損359,200,000港元增加115,900,000 港元至二零二一財年的虧損475,100,000港 元,主要由於本節上述因素的累積效應所致。

所得税

來自持續經營業務的所得税由二零二零財年的 200,000港元大幅增加7,700,000港元或約 3,742.9%至二零二一財年7,900,000港元。該 大幅增加主要由於二零二一財年在高油價背景 下,宏博礦業產生的利潤增加。

來自持續經營業務之年度虧損

來自持續經營業務之年度虧損由二零二零財年 的虧損359,400,000港元增加123,600,000港 元至二零二一財年的虧損483,000,000港元, 主要由於本節上述因素的累積效應所致。

FINANCIAL RESULTS REVIEW (continued) Profit from discontinued operation

Profit from discontinued operation refers to the net profit generated from Weipin for the period between 1 April 2021 and 21 June 2021 (when Weipin ceased to be a subsidiary and became an associate of the Company for accounting purposes), and mainly consists of the following:

- the deemed disposal gain recognized on the Deconsolidation Date amounting to HK\$91.2 million ; and
- (2) the loss from the business of Weipin for the period from 1 April to 21 June 2021 amounting to HK\$34.3 million.

For more details, please refer to Note 12 to the consolidated financial statements of this annual report.

EBITDA

The management of the Company prepared a reconciliation of EBITDA to profit/loss before taxation, its most directly comparable financial performance measures calculated and presented in accordance with financial reporting standards and interpretations issued by the Hong Kong Institute of Certified Public Accountants. EBITDA refers to earnings before interest expenses, income tax, depreciation and amortisation.

The management of the Company believes that EBITDA is a financial measure commonly used as supplemental financial measures by the management of the Company and by investors, research analysts, bankers and others to assess the operating performance, cash flow, return on capital and the ability to take on financing of the Company and its subsidiaries as compared to those of other companies. However, EBITDA should not be considered in isolation or construed as alternatives to profit from operations or any other measure of performance or as an indicator of the operating performance or profitability of the Company and its subsidiaries. EBITDA fails to account for income tax, interest expenses, depreciation and amortisation.

財務業績回顧(續)

來自已終止經營業務的利潤

來自已終止經營業務的利潤指Weipin於二零 二一年四月一日至二零二一年六月二十一日期 間(就會計目的而言,即Weipin不再為附屬公 司而成為本公司之聯營公司時)所產生的純 利,其主要包括下列各項:

- (1) 於終止綜合入賬日期確認的視作出售收益91,200,000港元;及
- (2) 於二零二一年四月一日至六月二十一日 期間,Weipin業務的虧損34,300,000港 元。

有關更多詳情,請參閱本年報綜合財務報表附 註12。

EBITDA

本 公 司 管 理 層 已 編 製 EBITDA 與 除 税 前 溢 利/虧損的對賬,該對賬為本公司根據香港會 計師公會頒佈的財務報告準則及詮釋計算及呈 列 的 最 直 接 的 可 資 比 較 財 務 表 現 計 量。 EBITDA 指除利息開支、所得税、折舊及攤銷 前盈利。

本公司管理層認為,EBITDA為常用的財務計 量,本公司管理層、投資者、研究分析師、銀 行家及其他人士將其作為補充財務計量,以評 估本公司及其附屬公司相較其他公司的經營表 現、現金流量、資本回報以及承擔融資的能 力。然而,EBITDA不可獨立於經營溢利或任 何其他表現計量予以考慮,亦不可詮釋為經營 溢利或任何其他表現計量的替代項目,或詮釋 為本公司及其附屬公司經營表現或盈利能力的 指標。EBITDA未能對所得税、利息開支、折 舊及攤銷做出記賬。

FINANCIAL RESULTS REVIEW (continued)

EBITDA (continued)

The following table presents a reconciliation of EBITDA to loss before taxation for the periods indicated.

財務業績回顧(續)

EBITDA (續)

下表載列於所示期間EBITDA與除税前虧損的 對賬。

		Year ended 31 March 截至三月三十一日止年度		
		2022	2021	
		二零二二年	二零二一年	
		HK\$'000	HK\$'000	
		千港元	千港元	
			(Restated)	
			(經重述)	
Loss before taxation from continuing	來自持續經營業務的除税前虧損			
operations		(475,100)	(359,156)	
Add: Interest expenses	加:利息開支	4,717	6,372	
Add: Depreciation and amortisation	加:折舊及攤銷	59,494	52,672	
EBITDA from continuing operations	來自持續經營業務的EBITDA	(410,889)	(300,112)	

The EBITDA from continuing operations decreased from a loss of HK\$300.1 million in FY2020 to a loss of HK\$410.9 million in FY2021. The continuing decrease of EBITDA is primarily attributable to the increase of loss of fair value change from the Stonehold Investment, which was incurred as a result of the increased risk in the development of shale oil from the burgeoning global promotion of carbon neutralization as the international community acts decisively to combat climate change and limit global warming. Such acts have, directly and indirectly, promoted and induced the use of natural gas and other alternative renewable energy and consequently reduced the long-term demand for fossil fuels like crude oil and led to the expected low oil price in the long run.

來自持續經營業務的EBITDA由二零二零財年 的虧損300,100,000港元減少至二零二一財年 的虧損410,900,000港元。EBITDA持續減少 主要是由於Stonehold投資的公允價值變動虧 損增加,乃由於國際社會採取果斷行動應對氣 候變化及限制全球變暖,在全球範圍內大力推 廣碳中和,導致頁岩油的發展風險增加。有關 行動直接及間接提倡及引導使用天然氣及其他 替代性可再生能源,因此減少對原油等化石燃 料的長期需求,故預期油價將長期低迷。

SEGMENT INFORMATION

The Company and its subsidiaries manage their businesses by divisions, which are organised by a mixture of both business lines (products and services). In a manner consistent with the way in which information is reported internally to the Company's most senior executive management for the purposes of resource allocation and performance assessment, the Company and its subsidiaries have presented the following two reportable segments. Details of the reportable segments are as follows:

- Oil and Gas (formerly known as Global Energy Investment): this segment constructs and operates upstream oil and gas business, LNG business, and generates income from processing of oil and gas and LNG, as well as investing and managing of energyrelated industries and businesses.
- Mobility services business: this segment manages and operates the drivers and vehicles for rendering of online ride-hailing services to the passengers through aggregation traffic platforms and generates income from rendering of mobility services.

For the purposes of its financial statement presentation, the Company lost control over the mobility services business segment on 21 June 2021. The results of the mobility services business segment for the period from 1 April 2021 to 21 June 2021 (when Weipin was a subsidiary of the Company) were classified as discontinued operation accordingly. The discontinued operation has resulted in a change in the Company and its subsidiaries' structure and therefore its composition of reporting segment. The comparative figures of segment disclosure have been represented to conform to current year presentation.

分部資料

本公司及其附屬公司按分部管理其業務,分部 由兩條業務線(產品及服務)共同組成。以符合 就資源分配及表現評估內部向本公司之最高行 政管理人員呈報資料的方式,本公司及其附屬 公司已呈列兩個可呈報分部。有關可呈報分部 之詳情如下:

- 油氣(前稱全球能源投資):此分部進行 及經營上游油氣業務、LNG業務並自加 工油氣及LNG產生收益,以及投資及管 理能源相關產業及業務。
- 出行服務業務:此分部管理及經營透過
 聚合流量平台為乘客提供網約車服務的
 司機及車輛並自提供出行服務產生收益。

就其財務報表呈列而言,本公司於二零二一年 六月二十一日失去對出行服務業務分部的控 制。因此,出行服務業務分部於二零二一年四 月一日至二零二一年六月二十一日期間(即 Weipin為本公司之附屬公司時)的業績被歸類 為已終止經營業務。已終止經營業務引致本公 司及其附屬公司之架構變動,並改變可呈報分 部組成。分部披露的比較數字已重列,以符合 本年度之呈列方式。

SEGMENT INFORMATION (continued)

分部資料(續)

		Continuing operations Oil and Gas 持續經營業務 油氣 Year ended 31 March 截至三月三十一日止年度		Discontinued operation Mobility services business 已終止經營業務 出行服務業務 Year ended 31 March 截至三月三十一日止年度		Total 總計 Year ended 31 March 截至三月三十一日止年度	
		2022	2021	2022	2021	2022	2021
		二零二二年	二零二一年	二零二二年	二零二一年	二零二二年	二零二一年
		HK\$'000	HK\$'000	HK\$'000	HK\$'000	HK\$'000	HK\$'000
		千港元	千港元	千港元	千港元	千港元	千港元
			(Restated)		(Restated)		(Restated)
			(經重述)		(經重述)		(經重述)
Revenue from sales and services	銷售及服務收入(附註1)						
(Note 1)		138,326	90,008	751,157	1,670,507	889,483	1,760,515
Investment loss	投資虧損	(328,640)	(297,577)	-	-	(328,640)	(297,577)
Gain on deemed disposal of Weipin	視作出售Weipin之收益	-	-	91,246	-	91,246	-
Reportable segment loss		(440.040)	(200, 107)	CO 750	(14.000)	(244.007)	(014.057)
(adjusted EBITDA) (Note 2)	(經調整EBITDA) (附註2)	(410,649)	(299,197)	68,752	(14,860)	(341,897)	(314,057)
Depreciation and amortisation	折舊及攤銷	(59,494)	(52,672)	(23,998)	(90,224)	(83,492)	(142,896)
Interest income	① 皆及無明 利息收入	(55,454)	12,510	(23,990) 99	(90,224)	(03,492) 6,025	(142,890)
Interest income	利息開支	(4,717)	(6,372)	(382)	(1,064)	(5,099)	(7,436)
Impairment losses on trade and other	^内 心而又 應收賬款及其他應收款項	(4,717)	(0,072)	(302)	(1,004)	(3,033)	(7,400)
receivables	減值虧損	(46,445)	_	(4,394)	(13,550)	(50,839)	(13,550)
	1770 (dank (b)-37×	((1)	(,,	(,,	(,,
Reportable segment assets	可呈報分部資產	2,873,106	3,022,112	-	586,058	2,873,106	3,608,170
(including interest in an associates)	(包括於聯營公司的權益)	290,326	46,597	-	-	290,326	46,597
Additions to non-current segment	年內添置非流動分部資產						
assets during the year		15,197	1,949	13,551	9,826	28,748	11,775
Reportable segment liabilities	可呈報分部負債	(250,771)	(260,874)	-	(205,205)	(250,771)	(466,079)

Note 1 Revenue from sales and services reported above represents reportable segment revenue generated from external customers. There was no inter-segment revenue during both the current and prior year.

Note 2 The measure used for reporting segment profit/(loss) is "adjusted EBITDA" i.e. "adjusted earnings before interest, taxes, depreciation and amortisation".

For details of segment information of the Company and its subsidiaries, please refer to Note 4(b) to the consolidated financial statements of this annual report.

- 附註1 上文所呈報之銷售及服務收入指來自外部客戶之 可呈報分部收入。本年度及過往年度概無分部間 收入。
- 附註2 報告分部溢利/(虧損)所用之計量為「經調整 EBITDA」,即「扣除利息、税項、折舊及攤銷前經 調整盈利」。

有關本公司及其附屬公司分部資料之詳情,請 參閱本年報綜合財務報表附註4(b)。

LIQUIDITY AND FINANCIAL RESOURCES

The Company and its subsidiaries finance their operations primarily through a combination of bank and other borrowings and proceeds from the Foxconn Subscription. For further details of use of proceeds from the Foxconn Subscription, please refer to the section headed "Business Review — Use of proceeds from the Foxconn Subscription" in this annual report.

The cash and cash equivalents are mostly denominated in US\$, HK\$ and RMB. As at 31 March 2022, the Company and its subsidiaries had unpledged cash and bank deposits of HK\$929.3 million (31 March 2021: HK\$1,022.7 million).

As at 31 March 2022, the Company and its subsidiaries had outstanding loans of HK\$7.4 million (31 March 2021: HK\$23.7 million).

Save as the information disclosed above or otherwise in this annual report, the Company and its subsidiaries had no outstanding mortgage, pledge, debentures or other loan capital issued or agreed to be issued, bank overdrafts, borrowings, liabilities under acceptance or other similar liabilities, hire purchase and finance lease commitments, or any guarantees or other material contingent liabilities as at 31 March 2022.

The Company and its subsidiaries have not used any financial instrument to hedge potential fluctuation in interest rates and exchange rates.

As at 31 March 2022, the gearing ratio (ratio of the sum of total bank and other borrowings to the total assets) was approximately 0.3% (31 March 2021: 1.7%).

流動資金及財政資源

本公司及其附屬公司主要透過結合銀行及其他 借款及富士康認購事項所得款項為其營運提供 資金。有關富士康認購事項所得款項用途的進 一步詳情,請參閱本年報「業務回顧 — 富士 康認購事項所得款項用途」一節。

現金及現金等值物大部分以美元、港元及人民 幣計值。於二零二二年三月三十一日,本公司 及其附屬公司擁有無抵押現金及銀行存款 929,300,000港元(二零二一年三月三十一日: 1,022,700,000港元)。

於二零二二年三月三十一日,本公司及其附屬 公司擁有未償還貸款7,400,000港元(二零二一 年三月三十一日:23,700,000港元)。

除上文所披露或本年報另行披露之資料外,於 二零二二年三月三十一日,本公司及其附屬公 司並無任何未償還按揭、押記、債權證或已發 行或同意發行之其他貸款資本、銀行透支、借 款、承兑負債或其他類似負債、租購及融資租 賃承擔或任何擔保或其他重大或然負債。

本公司及其附屬公司並無使用任何金融工具對 沖利率及匯率的潛在波動。

於二零二二年三月三十一日,資產負債比率 (銀行及其他借款與資產總值的比率)約0.3% (二零二一年三月三十一日:1.7%)。

MAJOR RISK MANAGEMENT

The market risk exposures of the Company in its energy investment business primarily consist of oil price risk, currency risk, liquidity risk, interest rate risk, credit risk, equity price risk and driver management risk.

Oil price risk

The principal activities of the Company's subsidiaries and invested portfolios in the "oil and gas" segment consist of upstream oil and gas business, LNG liquefaction and exporting, LNG importing, processing and sales, and LNG logistics services. Hongbo Mining, a wholly-owned subsidiary of the Company, is engaged in petroleum-related activities in the PRC. The Company also has the Term Loan granted to Stonehold, which is engaged in petroleum-related activities as well. Prices of crude oil are affected by a wide range of global and domestic political, economic and military factors which are beyond the control of the Company. A decrease in such prices could adversely affect the financial results and financial position of the Company and its subsidiaries.

In FY2021, the Company purchased swaps for part of the nine-month production of Hongbo Mining from July 2022 to March 2023. The swaps have placed the Company in a hedged position, protecting the Company from the risk of decline in the oil price over the stipulated period of time and preserving the value of the assets of Hongbo Mining. As at 31 March 2022, the Company was in possession of such swaps.

Currency risk

The Company and its subsidiaries are exposed to currency risk primarily through overseas investment which gives rise to other receivables and cash balances that are denominated in a foreign currency, i.e., a currency other than the functional currency of the operations to which the transactions relate. The currencies giving rise to this risk are primarily HK\$, US\$ and RMB.

The Company and its subsidiaries currently do not engage in hedging activities designed or intended to manage foreign exchange rate risk. The Company and its subsidiaries will continue to monitor foreign exchange changes to best preserve the cash value.

主要風險管理

本公司於其能源投資業務的市場風險主要包括 油價風險、貨幣風險、流動資金風險、利率風 險、信貸風險、股權價格風險及司機管理風 險。

油價風險

本公司附屬公司的主要業務活動及於「油氣」 分部的投資組合包括上游油氣業務、LNG液化 及出口、LNG進口、加工及銷售及LNG物流 服務。宏博礦業(本公司的全資附屬公司)於中 國從事石油相關活動。本公司亦擁有授予 Stonehold(亦從事石油相關活動)的定期貸 款。原油價格受全球及國內政治、經濟及軍事 因素等眾多因素影響,該等因素並非本公司所 能控制。油價下降可能會對本公司及其附屬公 司的財務業績及財務狀況產生不利影響。

於二零二一財年,本公司為宏博礦業自二零 二二年七月至二零二三年三月的九個月部分產 量買入掉期合約。該掉期合約為本公司進行對 沖,保障本公司免受油價在特定時間內下滑風 險之影響且有助於保護宏博礦業的資產價值。 於二零二二年三月三十一日,本公司持有該等 掉期合約。

貨幣風險

本公司及其附屬公司面臨的貨幣風險主要來自 會產生以外幣(即與交易有關的營運功能貨幣 以外的貨幣)計值的其他應收款項及現金結餘 的海外投資。產生貨幣風險的貨幣主要為港 元、美元及人民幣。

本公司及其附屬公司現時並未從事旨在或意在 管理外匯匯率風險的對沖活動。本公司及其附 屬公司將繼續監察外匯變動,以盡量保障現金 價值。

MAJOR RISK MANAGEMENT (continued) Liquidity risk

The Company and its individual operating entities are responsible for their own cash management, including the short-term investment of cash surpluses and the raising of loans to cover expected cash demands, subject to approval by the parent company's board when the borrowings exceed certain predetermined levels of authority. The policy of the Company and its subsidiaries is to regularly monitor its liquidity requirements and its compliance with lending covenants, to ensure that it maintains sufficient reserves of cash and readily realisable marketable securities and adequate committed lines of funding from major financial institutions to meet its liquidity requirements in the short and longer term.

Interest rate risk

The interest rate risk of the Company and its subsidiaries arises primarily from interest- bearing borrowings. The Company and its subsidiaries regularly review and monitor the mix of fixed and variable rate bank and other borrowings in order to manage the interest rate risks.

Credit risk

Credit risk refers to the risk that a counterparty will default on its contractual obligations resulting in a financial loss to the Company and its subsidiaries. The Company and its subsidiaries' credit risk is primarily attributable to cash at bank and trade and other receivables. Management has a credit policy in place and the exposures to these credit risks are monitored on an ongoing basis.

The Company and its subsidiaries' credit risk arising from cash at bank and derivative financial instruments is limited because the counterparties are state-owned/controlled or listed bank and wellknown financial institutions which the directors assessed the credit risk to be insignificant.

The Company and its subsidiaries do not provide any guarantees which would expose the Company and its subsidiaries to credit risk.

主要風險管理(續) 流動資金風險

本公司及其各營運實體負責其自身的現金管 理,包括現金盈餘的短期投資及籌措貸款以滿 足預期現金需求,惟於借款超過一定的預定授 權水平時須取得母公司董事會之批准。本公司 及其附屬公司的政策是定期監控其流動資金需 求及其遵守借貸契諾的情況,確保其維持充足 的現金儲備及易於變現的有價證券及自主要金 融機構取得足夠的承諾貸款額,以滿足其短期 及長期流動資金需求。

利率風險

本公司及其附屬公司的利率風險主要來自計息 借款。本公司及其附屬公司定期審核及監控定 息及浮息銀行及其他借款的組合以管理其利率 風險。

信貸風險

信貸風險指交易對手方違反其合約責任而導致 本公司及其附屬公司財務損失的風險。本公司 及其附屬公司之信貸風險主要源自銀行現金及 應收賬款及其他應收款項。管理層已制定信貸 政策並持續監控面臨之該等信貸風險。

本公司及其附屬公司之產生於銀行存款及衍生 金融工具的信貸風險有限,原因為交易對手方 為國有/國家控制或上市銀行及知名金融機 構,因此董事評估該等信貸風險並非重大。

本公司及其附屬公司並無提供本公司及其附屬 公司須承擔信貸風險的任何擔保。

MAJOR RISK MANAGEMENT (continued)

Credit risk (continued)

The Company and its subsidiaries constantly evaluate credit risk for other receivables by taking into account their past history of making payments when due and current ability to pay, and thus the expected credit loss for other receivables amounting to HK\$46.4 million which was recognised for FY2021 (FY2020: Nil) was mainly related to loan receivable due from a third party.

Equity price risk

The Company and its subsidiaries were exposed to equity price changes arising from listed securities classified as financial assets at FVTPL. Decisions to buy or sell trading securities were based on daily monitoring of the performance of individual securities compared to that of the index and other industry indicators, as well as the Company and its subsidiaries' liquidity needs.

As at 31 March 2022, the Company and its subsidiaries held JOVO investment shares as listed securities.

Driver management risk in the mobility services platform

Maintaining a team of competitive drivers is a key to the success of the mobility services platform. If Weipin is unable to attract or maintain a critical mass of drivers, its business will become less appealing to business partners, and the financial results of the Company would be adversely affected.

To continue to retain and attract drivers to Weipin's platform, Weipin will increase the drivers' earning by increasing the fixed fees payable to drivers for a given trip and its incentives to drivers. Further, Weipin has indicated that it will continue to provide more resources and access to larger driver pools in the future.

主要風險管理(續) 信貸風險(續)

本公司及其附屬公司透過考慮到彼等過往到期 付款記錄及當前支付能力,持續評估其他應收 款項的信貸風險,因此,於二零二一財年確認 其他應收款項的預期信貸虧損46,400,000港元 (二零二零財年:零),其主要與應收一名第三 方的貸款款項有關。

股權價格風險

本公司及其附屬公司須承受分類為透過損益按 公允價值列賬的金融資產之上市證券所產生之 股權價格變動風險。買入或賣出買賣證券乃依 據對比指數及其他行業指標的表現而對個別證 券的表現進行的日常監控,以及按本公司及其 附屬公司流動資金需要,而作出買賣決定。

於二零二二年三月三十一日,本公司及其附屬 公司持有作為上市證券之九豐投資股份。

出行服務平台的司機管理風險

維持一支有競爭力的司機隊伍乃出行服務平台 成功的關鍵。倘Weipin無法吸引或維持一定 數量的司機,其業務對業務合作夥伴的吸引力 將降低,並且會對本公司的財務業績造成不利 影響。

為繼續留住並吸引司機使用Weipin平台, Weipin將通過增加應付司機的給定行程固定 費用及司機獎勵以增加司機的收入。此外, Weipin表示日後會繼續提供更多資源並接觸 更大的司機群。

MAJOR RISK MANAGEMENT (continued)

Driver management risk in the mobility services platform (continued)

In addition, Weipin will continue to invest in the development of new driver service system that provides additional value for drivers, which differentiates it from its competitors. Specific measures include: (1) Outstanding full-time drivers will be rewarded with the services of exclusive service managers, as well as tea breaks and other services at service stations; (2) Weipin will integrate the resources of the automobile service industry, cooperate with other companies in relevant industries, and provide core drivers with services such as charging, vehicle insurance, vehicle maintenance, and traffic violation handling; and (3) Weipin will select high-performance drivers on a regular basis and reward them with a certificate or a medal, giving them a strong sense of honor and enhancing their loyalty to Weipin's platform.

SIGNIFICANT INVESTMENTS

As at 31 March 2022, the Company and its subsidiary held the Stonehold Investment and JOVO Investment as financial assets at fair value through profit or loss. Details are as follows:

主要風險管理(續) 出行服務平台的司機管理風險(續)

此外,Weipin將繼續投資開發為司機提供附加 價值的全新司機服務系統,從而使其有別於競 爭對手。具體措施包括:(1)核心全職司機享受 專屬司服經理服務,以及享受線下驛站茶歇等 服務;(2)Weipin將整合汽車服務行業資源, 與相關企業進行異業合作,為核心司機提供充 電、車輛保險、車輛維保、違章處理等服務; 及(3)Weipin將定期評選核心優質司機,通過 儀式感較強的獎狀或獎章,對核心司機進行表 彰,增強與Weipin平台粘性。

重大投資

於二零二二年三月三十一日,本公司及其附屬 公司將Stonehold投資及九豐投資持作透過損 益按公允價值列賬的金融資產。有關詳情如 下:

		As at 31 March 於三月三十一日 2022 二零二二年 二				
Name of the investments	投資名稱	Investment gain/(loss) 投資收益/ (虧損) HK\$'000	Interests received 已收利息 HK\$'000	Fair Value 公允價值 HK\$'000	Approximate percentage to the total assets 佔總資產 概約百分比	Fair Value 公允價值 HK\$'000
		千港元	千港元	千港元		千港元
Stonehold Investment JOVO Investment	Stonehold 投資 九豐投資	(362,418) 144,631	78,740	523,272 315,581	18.2% 11.0%	964,430 170,950

SIGNIFICANT INVESTMENTS (continued)

For Stonehold Investment, the Board acknowledges that the performance of the Stonehold Investment may be affected by the degree of volatility in the oil and gas market and is susceptible to other external factors that may affect its values. On 10 June 2022, the Company consented to the realization of the entire assets underlying the Stonehold Investment in view of the current high oil price environment and the active trading window period caused by geopolitics. The Company is expected to receive an aggregated amount of HK\$501.8 million from Stonehold upon disposal of the assets.

For JOVO Investment, the cost for the subscription of the shares of JOVO is RMB100 million and the market capitalisation of such shares as of 27 May 2022 is approximately RMB264.7 million. According to JOVO's announcement dated 25 May 2022 published on the website of the Shanghai Stock Exchange, these shares have been available for trading upon expiry of the lock-up period since 30 May 2022.

Looking forward, the Company expects that the market will remain challenging. The competitive and volatile operating environment around the world will continue to exert pressure on the market. Despite the foregoing, the Company will continue to pursue long-term business and profitability growth in line with its corporate mission and goals. The Board will continue to closely monitor the performance of its investment portfolios. The relevant funds from disposal of the assets are expected to provide liquidity to daily operations of the Company and be conductive to its future development of the advanced manufacturing in the semiconductor and solar power equipment business.

For details of the Stonehold Investment and JOVO Investment, please refer to the section headed "Business Review — Stonehold Investment" and "Business Review — JOVO Investment" of this annual report. Except for the Stonehold Investment and JOVO Investment, as at 31 March 2022, there was no investment held by the Company and its subsidiaries the value of which was more than 5% of the total assets of the Company and its subsidiaries.

重大投資(續)

就Stonehold投資而言,董事會知悉, Stonehold投資的表現可能受油氣市場的波動 程度影響並容易因可能影響其價值的其他外部 因素而波動。於二零二二年六月十日,由於當 前油價高企及地緣政治帶來活躍的交易窗口 期,本公司同意將變現全部Stonehold投資的 資產。相關資產出售後,本公司預計將自 Stonehold收取合共501,800,000港元。

就九豐投資而言,認購九豐股份的成本為人民 幣100,000,000元,截至二零二二年五月 二十七日,該等股份的市值約為人民幣 264,700,000元。根據九豐於上海交易所網站 發佈的日期為二零二二年五月二十五日的公 告,該等股份於禁售期屆滿後自二零二二年五 月三十日起即可上市交易。

展望未來,本公司預期市場仍將充滿挑戰。全 球營商環境競爭激烈且動盪,將繼續對市場造 成壓力。儘管如此,本公司將繼續追求符合其 企業使命及目標的長期業務及盈利能力增長。 董事會將繼續密切監察其投資組合的表現。出 售資產的相關資金預計將為本公司的日常經營 提供流動性,有利於本公司未來於半導體及太 陽能設備先進製造業務方面的發展。

有關Stonehold投資及九豐投資的詳情,請參 関本年報「業務回顧 —Stonehold投資」及「業 務回顧 — 九豐投資」章節。除Stonehold投資 及九豐投資外,於二零二二年三月三十一日, 本公司及其附屬公司概無持有價值佔本公司及 其附屬公司資產總值5%以上的投資。

MAJOR ACQUISITIONS AND DISPOSALS Deconsolidation of the Mobility Services Business

Weipin, a mobility sector portfolio company acquired by the Company in November 2019, is principally engaged in the online ride-hailing services business in China. As at the date of this annual report, the Company effectively holds 35.5% of the equity share of Weipin. Prior to 21 June 2021, the Company had the majority voting right of the board of directors with all the decision-making power over the activities of Weipin. Therefore, the Company had consolidated the financial results of Weipin into its financial statements upon completion of the acquisition.

On 21 June 2021, the shareholders of Weipin, including the Company, agreed to enter into the Agreement to, among other things, make adjustments to the structure of the board of Weipin in order to provide the management of Weipin with more flexibility in terms of decision-making over its operations. Pursuant to the Agreement, the Company agrees to lower its number of designated directors from 3 to 2 directors in the board of Weipin. After the Adjustment, the total number of board members in Weipin has decreased from a total of 5 members to 4 members. Thus, the Company no longer has the majority voting right of the board of directors in Weipin and any decision-making power over the management and business activities of Weipin.

The shareholding percentage held by the Company in Weipin remains unchanged at 35.5%, and Weipin was reclassified as an investment portfolio of the Company. Under the relevant regulatory requirements and accounting standards, the financial results of Weipin have ceased to be consolidated into the Company's financial statements, and the investment in Weipin has then been reclassified as interest in an associate under the application of the equity method accounting since 21 June 2021.

重大收購及出售 出行服務業務終止綜合入賬

Weipin為本公司於二零一九年十一月收購的 一家出行行業投資組合公司,主要於中國從事 網約車服務業務。於本年報日期,本公司實際 持有Weipin 35.5%股本。於二零二一年六月 二十一日之前,本公司擁有Weipin董事會的 多數投票權及其業務活動的所有決策權。因 此,本公司已於收購完成後將Weipin的財務 報表綜合併入其財務報表。

為了讓Weipin管理層就其營運決策擁有更大 的靈活性,於二零二一年六月二十一日, Weipin股東(包括本公司)同意訂立協議,以 (其中包括)調整Weipin董事會的架構。根據 該協議,本公司同意將Weipin董事會中的指 定董事人數由3人減至2人。調整後,Weipin 董事會總人數從5名減少至4名。因此,本公 司不再擁有Weipin董事會的多數投票權及 Weipin管理層及業務活動的任何決策權。

本公司於Weipin持有的股權百分比維持 35.5%不變,Weipin重新分類為本公司的一 個投資組合。根據相關監管規定及會計準則, Weipin財務報表不再綜合併入本公司的財務 報表,且自二零二一年六月二十一日起, Weipin的投資在應用權益法核算下重新分類 為於聯營公司之權益。

MAJOR ACQUISITIONS AND DISPOSALS

(continued)

The Financial Impact Due to the Deconsolidation

The Company recorded a profit after taxation from discontinued operation for the period from 1 April 2021 to 21 June 2021 amounting to HK\$56.9 million. The profit is mainly attributed from:

- the investment gain of HK\$91.2 million from deemed disposal recognized on the Deconsolidation Date ; and
- (2) the loss from the business of Weipin amounting to HK\$34.3 million. Comparatively, the Company recorded a loss for the period from 1 April 2020 to 31 March 2021 amounting to HK\$77.0 million. The decrease of the loss was mainly due to the difference of the comparable period and the improvement of the operations of Weipin by expansions into more cities.

For more details of the financial results from discontinued operation, please refer to Note 12 to the consolidated financial statements of this annual report.

During FY2021, other than deconsolidation of Weipin, there was no major acquisition or disposal by the Company and its subsidiaries.

CHARGES ON ASSETS OF THE COMPANY AND ITS SUBSIDIARIES

As at 31 March 2022, Hongbo Mining's land, buildings, machinery and equipment amounting to approximately HK\$94.4 million had been pledged as the security to secure financing facilities granted to Hongbo Mining (31 March 2021: HK\$93.5 million).

重大收購及出售(續)

終止綜合入賬的財務影響

於二零二一年四月一日至二零二一年六月 二十一日期間,本公司錄得來自已終止經營業 務之除税後利潤為56,900,000港元。利潤主要 歸因於:

- (1) 於終止綜合入賬日期確認之視作出售所 得投資收益為91,200,000港元;及
- (2) Weipin業務之虧損為34,300,000港元。 相對而言,本公司於二零二零年四月一 日至二零二一年三月三十一日期間錄得 虧損77,000,000港元。虧損減少主要由 於可比期間的差異及透過擴張至更多城 市改善Weipin之經營。

有關來自已終止經營業務的財務業績的更多詳 情,請參閱本年報綜合財務報表附註12。

於二零二一財年,除終止綜合入賬Weipin外, 本公司及其附屬公司概無進行任何重大收購或 出售。

本公司及其附屬公司的資產抵押

於二零二二年三月三十一日,宏博礦業約 94,400,000港元的土地、樓宇、機器及設備已 質押為宏博礦業獲授之融資額度的抵押品(二 零二一年三月三十一日:93,500,000港元)。

MANAGEMENT DISCUSSION AND ANALYSIS 管理層討論及分析

CONTINGENT LIABILITIES

So far as known to the Directors, as at 31 March 2022, there had been no litigation, arbitration or claim of material importance in which the Company or its respective subsidiaries was engaged or pending or which as threatened against the Company or its respective subsidiaries.

CAPITAL COMMITMENTS

As at 31 March 2022, the Company and its subsidiaries had the capital commitment of HK\$16.9 million (31 March 2021: Nil) contracted but not provided for the acquisition of property, plant and equipment.

SHARE AWARD SCHEME

The Company has adopted a share award scheme (the "**Share Award Scheme**") on 6 August 2021. The purposes of the Share Award Scheme are (1) to recognise the contributions or the future contributions by certain employees and persons of the Company and its subsidiaries and to provide them with incentives in order to retain them for the continual operation and development of the Company and its subsidiaries, and (2) to attract suitable personnel for further development of the Company and its subsidiaries.

The maximum aggregated number of shares permitted to be awarded under the Share Award Scheme (the "**Awarded Shares**") throughout the 10-year duration of the Share Award Scheme is limited to 4% of the issued share capital of the Company. The maximum number of Awarded Shares which may be awarded to a selected participant under the Share Award Scheme should not exceed 1% of the issued share capital of the Company.

或然負債

據董事所知,於二零二二年三月三十一日,本 公司或其各附屬公司概無涉及重大訴訟、仲裁 或索償,亦無任何尚未了結或令本公司或其各 附屬公司面臨威脅之重大訴訟、仲裁或索償。

資本承擔

於二零二二年三月三十一日,本公司及其附屬 公司就購買物業、廠房及設備的已訂約但未撥 備資本承擔為16,900,000港元(二零二一年三 月三十一日:無)。

股份獎勵計劃

本公司於二零二一年八月六日採納一項股份獎勵計劃(「**股份獎勵計劃**])。股份獎勵計劃旨在 (1)表彰若干僱員及人士對本公司及其附屬公司的貢獻或未來貢獻,並給予獎勵以挽留彼等 為本公司及其附屬公司的持續經營及發展效 力,及(2)吸引合適人才推動本公司及其附屬 公司進一步發展。

目前獲許可於股份獎勵計劃持續10年期間根 據股份獎勵計劃授出的股份(「獎勵股份」)最高 總數限於本公司已發行股本的4%。根據股份 獎勵計劃可授予經選定參與者的最高獎勵股份 數量不應超過本公司已發行股本的1%。

MANAGEMENT DISCUSSION AND ANALYSIS 管理層討論及分析

SHARE AWARD SCHEME (continued)

On 7 October 2021, 60,120,000 Awarded Shares, representing 0.87% of the total shares of the Company then in issue, were granted to 10 employees of the Company and its subsidiaries pursuant to the terms of the Share Award Scheme at nil consideration. Among these Awarded Shares granted, (1) 25,050,000 Awarded Shares were vested immediately following the date of grant, which are subject to a lock-up period and will be equally released in five tranches from 2022 to 2026; and (2) the remaining 35,070,000 Awarded Shares shall be vested in five equal tranches immediately following each anniversary of the date of grant from 2022 to 2026. On 14 January 2022, 17,379,000 Awarded Shares, representing 0.25% of the total shares of the Company then in issue, were granted to 15 employees of the Company and its subsidiaries pursuant to the terms of the Share Award Scheme at nil consideration. The 17,379,000 Awarded Shares shall be vested in three equal tranches immediately following each anniversary of the date of grant from 2022 to 2024. The vesting of these Awarded Shares is subject to the satisfaction of vesting conditions specified in the award notice issued to each of the respective grantees. To the best of the Directors' knowledge, information and belief, having made all reasonable enquiries, none of the grantees is connected with the Company or its connected persons as at the date of grant.

For details of the Share Award Scheme and the grant of Awarded Shares, please refer to the announcements of the Company dated 6 August 2021, 7 October 2021 and 14 January 2022.

EMPLOYEES

As at 31 March 2022, the Company and its subsidiaries had 101 (31 March 2021: 111) employees in Hong Kong and the PRC. In FY2021, the total staff costs (including the Directors' emoluments) amounted to HK\$82.2 million (FY2020: HK\$42.9 million). Employees' remuneration package was reviewed periodically and determined with reference to the performance of the individual and the prevailing market practices. Employees' remuneration package includes basic salary, year-end bonus, awarded shares, medical and contributory provident fund.

股份獎勵計劃(續)

於二零二一年十月七日,根據股份獎勵計劃之 條款,60.120.000股獎勵股份(佔本公司當時 已發行股份總數的0.87%)以零代價授予本公 司及其附屬公司的10名僱員。於已授出的獎 勵股份中,(1)25,050,000股獎勵股份於緊隨授 出日期後歸屬(受限售期所規限,分五批於二 零二二年至二零二六年等額解除限售);及(2) 餘下35,070,000股獎勵股份將分五批於二零 二二年至二零二六年各年緊隨授出日期週年日 等額歸屬。於二零二二年一月十四日,根據股 份獎勵計劃之條款,17.379.000股獎勵股份 (佔本公司當時已發行股份總數的0.25%)以零 代價授予本公司及其附屬公司的15名僱員。 17,379,000 股獎勵股份將分三批於二零二二年 至二零二四年各年緊隨授出日期週年日等額歸 屬。該等獎勵股份的歸屬取決於各承授人是否 滿足發出的獎勵通知中訂明的歸屬條件。就董 事作出一切合理查詢後所知、所悉及所信,於 授出日期概無任何承授人與本公司或其關連人 士有關連。

有關股份獎勵計劃及授出獎勵股份的詳情,請 參閱本公司於二零二一年八月六日、二零二一 年十月七日及二零二二年一月十四日發佈的公 告。

僱員

於二零二二年三月三十一日,本公司及其附屬 公司於香港及中國擁有101名(二零二一年三 月三十一日:111名)僱員。於二零二一財年, 員工總成本(包括董事薪酬)為82,200,000港 元(二零二零財年:42,900,000港元)。僱員薪 酬待遇經參考個別僱員之表現及當時市場慣例 定期檢討及釐定。僱員的薪酬待遇包括基本薪 金、年終花紅、獎勵股份、醫療保險及公積金 供款。

FUTURE PLANS FOR MATERIAL INVESTMENTS OR CAPITAL ASSETS

The Company and its subsidiaries did not have any other future plans for material investments or capital assets as at 31 March 2022. The Company will continue to seek new investment opportunities to broaden its revenue base and profit potential and maximise shareholders' value in the long term.

AUDIT COMMITTEE AND REVIEW OF RESULTS

The audit committee of the Company (the "Audit Committee") was established with written terms of reference in compliance with Rule 3.21 of the Listing Rules. The Audit Committee comprises two Independent Non-executive Directors and a Non-executive Director who possess the appropriate business and financial experience and skills to understand financial statements. Mr. Chau Shing Yim David is the chairman of the Audit Committee and the other two members are Mr. Shi Cen and Mr. Lin Dongliang. The Audit Committee has adopted terms of references which are in line with the Corporate Governance Code set out in Appendix 14 to the Listing Rules (the "CG Code"). The Audit Committee has reviewed the Company and its subsidiaries' annual results for the year ended 31 March 2022.

As at the date of this annual report, the Audit Committee has reviewed with management of the Company the accounting principles and practices adopted by the Company and discussed the risk management and internal controls and financial reporting matters, including a review of the consolidated financial statements and the annual report for FY2021.

* For identification purposes only

有關重大投資或資本資產之未來計劃

於二零二二年三月三十一日,本公司及其附屬 公司並無任何其他有關重大投資或資本資產的 未來計劃。然而,本公司將繼續尋求新投資機 會,以擴大其收入基礎及利潤潛力,及就長遠 而言最大化股東價值。

審核委員會及審閱業績

本公司的審核委員會(「**審核委員會**」)根據上市 規則第3.21條設立,並以書面形式確定職權範 圍。審核委員會包括兩名獨立非執行董事及一 名非執行董事,彼等具備合適業務及財務經驗 及技能以理解財務報表。周承炎先生為審核委 員會主席及其他兩名成員為石岑先生及林棟梁 先生。審核委員會已採納根據上市規則附錄 十四所載企業管治守則(「**企業管治守則**」)訂定 之職權範圍。審核委員會已審閲本公司及其附 屬公司截至二零二二年三月三十一日止年度之 年度業績。

於本年報日期,審核委員會已與本公司管理層 審閲本公司所採用之會計原則及慣例,及商討 風險管理及內部控制以及財務申報事宜,包括 審閱二零二一財年之綜合財務報表及年報。

EXECUTIVE DIRECTORS

Mr. WANG Jingbo – Chairman

Mr. Wang, aged 44, was appointed as executive director of the Company on 5 August 2016, and appointed as chairman on 26 August 2016. He is also a member of the nomination committee of the Company.

Mr. Wang has over 16 years of experience in research, management and investment in upstream oil and gas industry and other energy sectors, including around 7 years of practical experience in upstream oil and gas companies. Mr. Wang is a founder and a director of Titan Gas Technology Holdings Limited ("Titan Gas Holdings"), the immediate holding company of Titan Gas Technology Investment Limited ("Titan Gas"), and has been its executive director, managing director and chief executive officer since 2012. Titan Gas Holdings is principally engaged in development and investments in oil and gas upstream assets globally. During his tenure with Titan Gas Holdings, Mr. Wang has led sourcing, technical assessment, commercial negotiation, and development of a number of investment and acquisition opportunities in oil and gas sector in Mainland China, Middle East and North America. Since 2011, Mr. Wang has also worked at IDG Capital as a partner, where he oversees the firm's operation and private equity investment. From 2008 to 2011, Mr. Wang worked at D. E. Shaw & Co., a wall-street investment institution in the U.S.. From 2005 to 2008, Mr. Wang was a research engineer at Exxon Mobil Corporation, a major integrated oil and gas company.

Mr. Wang graduated with a bachelor's degree in Engineering from the Mechanical Engineering Department of Tsinghua University and obtained a master's degree in Science, and a Ph.D. in Mechanical Engineering from Cornell University as well as a master's degree in Business and Administration from New York University.

執行董事

王靜波先生 - 主席

王先生,44歳,於二零一六年八月五日獲委任 為本公司執行董事,並於二零一六年八月 二十六日獲委任為主席。彼亦為本公司提名委 員會成員。

王先生於上游石油及天然氣行業及其他能源領 域之研究、管理及投資方面擁有逾16年經驗, 包括在上游石油及天然氣公司之7年左右實踐 經驗。 王先生為Titan Gas Technology Investment Limited(「**Titan Gas**」)的直接控股 公 司Titan Gas Technology Holdings Limited (「Titan Gas Holdings」)之創始人及董事, 並 自二零一二年以來一直為Titan Gas Holdings 之執行董事、董事總經理兼首席執行官。Titan Gas Holdings主要從事開發及投資全球石油及 天然氣上游資產業務。任職Titan Gas Holdings 期間,王先生領導中國內地、中東及北美石油 及天然氣領域多個投資及收購機會之物色、技 術評估、商業磋商及開發。自二零一一年起, 王先生亦於IDG資本任職合夥人,彼負責監督 管理公司的運營和私募股權投資。自二零零八 年至二零一一年,王先生曾於美國華爾街投資 機構 D. E. Shaw & Co.工作。自二零零五年至 二零零八年,王先生在Exxon Mobil Corporation(一家大型一體化油氣公司)擔任 研究工程師。

王先生畢業於清華大學機械工程系,獲頒工程 學士學位,並取得康奈爾大學理學碩士及機械 工程博士學位以及紐約大學工商管理碩士學 位。

EXECUTIVE DIRECTORS (continued) Mr. LIU Zhihai

Mr. Liu, aged 38, was appointed as an executive director of the Company on 5 September 2019. He also holds directorship in certain subsidiaries of the Company.

Mr. Liu has over 12 years of experience with energy companies and investments and broad knowledge of the oil and gas industry. He was a co-founder of Titan Gas Holdings and has worked for IDG Capital since 2011, where he practices as managing director and is responsible for the investment business of the entire energy sector at IDG Capital, including oil and gas and new energy. Prior to 2011, he worked as a business analyst at Accenture, covering strategy, mergers and acquisitions and operation optimization projects and consulting services for several major oil and gas companies and national oil companies.

Mr. Liu graduated with a bachelor's degree of Science and a master's degree of Science from the Mathematical School of Peking University.

NON-EXECUTIVE DIRECTORS

Mr. LIN Dongliang

Mr. Lin, aged 59, was appointed as the non-executive director of the Company on 5 August 2016. He is also a member of the Audit Committee.

Mr. Lin has presided over a variety of investment projects in the IT industry since 1995 with remarkable success. Prior to joining IDG Capital, Mr. Lin was a Senior Research Fellow at the Development Research Center of the State Council of the PRC. He also previously worked for Citibank New York from 1992 to 1993. Mr. Lin is a general partner of IDG Capital and a director of Titan Gas Holdings, and he is currently a non-executive director of NetDragon Websoft Holdings Limited (a company listed on the Stock Exchange (stock code: 777)). Mr. Lin is also a director of Sichuan Shuangma Cement Co., Ltd.* (四 川雙馬水泥股份有限公司) (stock code: 000935), which is listed on the Shenzhen Stock Exchange.

Mr. Lin graduated with a master's degree in Engineering Management from Tsinghua University.

執行董事(續) 劉知海先生

劉先生,38歲,於二零一九年九月五日獲委任 為本公司執行董事。彼亦擔任本公司若干附屬 公司之董事。

劉先生於能源公司及投資方面擁有逾12年經 驗,以及廣泛的石油及天然氣行業知識。彼是 Titan Gas Holdings的聯合創始人,自二零 一一年起任職於IDG資本,在該公司擔任董事 總經理,負責整個能源領域的投資業務,包括 石油及天然氣和新能源。於二零一一年之前, 彼擔任 Accenture 的業務分析師,負責若干主 要石油及天然氣公司及國家石油公司的策略、 兼併收購及運營優化項目及諮詢服務。

劉先生畢業於北京大學數學學院,獲頒理學學 士學位及理學碩士學位。

非執行董事 林棟梁先生

林先生,59歲,於二零一六年八月五日獲委任 為本公司非執行董事。彼亦為審核委員會成 員。

林先生自一九九五年以來負責過IT領域內的多 種投資項目,業績顯著。加入IDG資本之前, 林先生曾任中國國務院發展研究中心高級研究 員。彼於一九九二年至一九九三年亦曾就職於 紐約花旗銀行。林先生為IDG資本之普通合夥 人及Titan Gas Holdings的董事,目前擔任聯 交所上市公司網龍網絡控股有限公司(股份代 號:777)之非執行董事。林先生亦為四川雙馬 水泥股份有限公司(股份代號:000935)(於深 圳證券交易所上市)之董事。

林先生畢業於清華大學,獲頒工程管理專業碩 士學位。

NON-EXECUTIVE DIRECTORS (continued) Mr. SHONG Hugo

Mr. Shong, aged 66, was appointed as the non-executive director of the Company on 5 August 2016. He is also a member of the remuneration committee of the Company.

Mr. Shong is Co-Chairman of IDG Capital and also a director of Titan Gas Holdings. Among his many affiliations, Mr. Shong has served on the Board of Trustees of Boston University, the Harvard Business School Asia Advisory Committee and the Leadership Board of the McGovern Institute for Brain Research at MIT. Mr. Shong was a non-executive director of Mei Ah Entertainment Group Ltd. (stock code:391) until 17 June 2020 and a non-executive director of Huafa Property Services Group Company Limited (stock code: 982) until 29 October 2021, both shares are listed on the Main Board of the Stock Exchange.

Mr. Shong graduated with a bachelor degree from Hunan University in 1981. He studied Journalism at the Graduate School of the Chinese Academy of Social Sciences from 1984 to 1986. He was under graduate study at the Fletcher School of Law and Diplomacy from 1987 to 1988 and obtained his Master of Science degree from Boston University's College of Communication in 1987. He also completed the Harvard Business School's Advanced Management Program in the fall of 1996.

非執行董事(續) 熊曉鴿先生

熊先生,66歲,於二零一六年八月五日獲委任 為本公司非執行董事。彼亦為本公司薪酬委員 會成員。

熊先生為IDG資本聯席董事長,亦為Titan Gas Holdings的董事。熊先生同時擔任波士頓大學 董事、哈佛大學商學院亞洲顧問委員會委員、 麻省理工學院麥戈文腦科學研究院領袖委員會 委員等職務。熊先生直至二零二零年六月十七 日止曾為美亞娛樂資訊集團有限公司(股份代 號:391)的非執行董事以及直至二零二一年 十月二十九日曾為華發物業服務集團有限公司 (股份代號:982)的非執行董事,上述兩間公 司的股份均於聯交所主板上市。

熊先生於一九八一年畢業於湖南大學,獲頒學 士學位。彼於一九八四年至一九八六年就讀於 中國社會科學院研究生院新聞系。彼於 一九八七年取得波士頓大學傳播學院理學碩士 學位,後於一九八七年至一九八八年,於弗萊 徹法律與外交學院攻讀研究生課程。彼亦於 一九九六年秋畢業於哈佛大學商學院高級管理 班。

INDEPENDENT NON-EXECUTIVE DIRECTORS *Mr. SHI Cen*

Mr. Shi, aged 46, was appointed as an independent non-executive director of the Company on 5 August 2016. He is also a member of the Audit Committee and nomination committee of the Company.

Mr. Shi is a partner of Ascendent Capital Partners (Asia) Ltd., which is a private equity investment company focusing on the Greater China market. Prior to joining Ascendent Capital Partners (Asia) Ltd. in April 2011, Mr. Shi was senior vice president of D. E. Shaw & Co., responsible for its Greater China private equity investment business. Prior to joining D. E. Shaw & Co., Mr. Shi served as vice president at CCMP Capital Asia Pte Ltd. (formerly known as JP Morgan Partners Asia), where he focused on buyouts and other private equity investments in China and the Asia Pacific region. He began his career at Goldman Sachs Investment Banking division, where he focused on providing overseas equity offerings and cross-border mergers and acquisitions advice for Chinese companies. Mr. Shi is currently a nonexecutive director of SciClone Pharmaceuticals (Holdings) Limited (stock code: 6600), the shares of which are listed on the Main Board of the Stock Exchange.

Mr. Shi graduated with a bachelor's degree in Economics, specialising in international finance, and obtained a master's degree in Economics from Tsinghua University.

獨立非執行董事

石岑先生

石先生,46歲,於二零一六年八月五日獲委任 為本公司獨立非執行董事。彼亦為本公司審核 委員會及提名委員會成員。

石先生為Ascendent Capital Partners (Asia) Ltd.之合夥人,該公司為專注於大中華市場之 私募股權投資公司。於二零一一年四月加入 Ascendent Capital Partners (Asia) Ltd.前,石 先生為D. E. Shaw & Co.之高級副總裁,負責 其大中華區私募股權投資業務。於加入D. E. Shaw & Co.前,石先生於CCMP Capital Asia Pte Ltd.(前稱JP Morgan Partners Asia)擔任 副總裁,專注於中國及亞太地區之收購及其他 私募股權投資。彼於Goldman Sachs投資銀行 部開始職業生涯,專注於為中國公司提供海外 股權發售及跨境併購建議。石先生現為賽生藥 業控股有限公司(股份代號:6600)(其股份於 聯交所主板上市)的非執行董事。

石先生畢業於清華大學,獲頒國際金融專業經 濟學學士學位及經濟學碩士學位。

INDEPENDENT NON-EXECUTIVE DIRECTORS

(continued)

Mr. CHAU Shing Yim David

Mr. Chau, aged 58, was appointed as an independent non-executive director of the Company on 5 August 2016. He is also the chairman of the Audit Committee and remuneration committee of the Company.

Mr. Chau has extensive experience in corporate finance and was formerly a partner of one of the big four accounting firms in Greater China, holding the position as the Head of Mergers and Acquisition and Corporate Advisory. Mr. Chau is a member of the Institute of Chartered Accountants of England and Wales ("**ICAEW**"), and was granted the Corporate Finance Qualification of ICAEW. He is a member of the Hong Kong Institute of Certified Public Accountant ("**HKICPA**") and was an ex-committee member of the Disciplinary Panel of HKICPA. He is a Fellow member as well as director of the Hong Kong Securities Institute, the Chairman of Corporate Outreach Committee and China Strategy Committee. Mr. Chau is a member of Hospital Governing Committee of Pamela Youde Nethersole Eastern Hospital ("**PYNEH**") and the Trustee of the PYNEH Charitable Trust. Mr. Chau is a member of Jinan Municipal Committee of the Chinese People's Political Consultation Conference.

Mr. Chau is also currently an independent non-executive director of Lee & Man Paper Manufacturing Limited (stock code: 2314), Man Wah Holdings Limited (stock code: 1999), China Evergrande Group (stock code: 3333), China Evergrande New Energy Vehicle Group Limited (formerly known as Evergrande Health Industry Group Limited) (stock code: 708), China Ruyi Holdings Limited (formerly known as HengTen Networks Group Limited) (stock code: 136) and BC Technology Group Limited (stock code: 863). All the aforesaid companies are listed on the Main Board of the Stock Exchange.

獨立非執行董事(續)

周承炎先生

周先生,58歲,於二零一六年八月五日獲委任 為本公司獨立非執行董事。彼亦為本公司審核 委員會及薪酬委員會主席。

周先生擁有豐富的企業融資經驗及曾為大中華 四大會計師事務所其中之一的合夥人,擔任合 併和收購及企業諮詢組的主管。周先生為英格 蘭及威爾斯特許公認會計師公會(「**英格蘭及威 爾斯特許公認會計師公會**」)的會員,並獲英格 蘭及威爾斯特許公認會計師公會賦予企業融資 資格。彼為香港會計師公會〔「**香港會計師公** 會」)會員及曾為香港會計師公會紀律委員會委 員。彼為香港證券專業學會的資深會員及董 事,同時出任該學會的企業外展委員會及中國 策略委員會的主席。周先生為東區尤德夫人那 打素醫院(「**東區尤德夫人那打素醫院**」)管治委 員會成員及東區尤德夫人那打素醫院為)管治委 員會成員及東區尤德夫人那打素醫院為該善信託 基金受託人。周先生為中國人民政治協商會議 濟南市委員會委員。

周先生現亦為以下公司之獨立非執行董事:理 文造紙有限公司(股份代號:2314)、敏華控 股有限公司(股份代號:1999)、中國恒大集 團(股份代號:3333)、中國恒大新能源汽車 集團有限公司(前稱恒大健康產業集團有限公 司)(股份代號:708)、中國儒意控股有限公司 (前稱恒騰網絡集團有限公司)(股份代號: 136)及BC科技集團有限公司(股份代號: 863)。所有上述公司均於聯交所主板上市。

INDEPENDENT NON-EXECUTIVE DIRECTORS

(continued)

Ms. GE Aiji

Ms. Ge, aged 58, was appointed as an independent non-executive director, on 19 October 2018. She is also a member of the remuneration committee of the Company and the chairman of the nomination committee of the Company.

Ms. Ge has extensive experience in the energy industry. She has played pivotal roles in many domestic enterprises' overseas upstream exploration and development projects and led various major international merger and acquisition projects in the upstream oil and gas field. Ms. Ge has been serving as the vice president of Talent Power Group Limited since 2014. From 2012 to 2016, Ms. Ge served as a non-executive director of Mining Resource Company of China Great Wall Industry Corporation. In addition, Ms. Ge held several management positions with China National Oil and Gas Exploration and Development Corporation, China National Petroleum Corporation and its affiliated companies.

Ms. Ge graduated from Beijing University of Chemical Technology with a bachelor's degree of Chemical Engineering in 1986 and a master's degree of Technical Economics in 1988. Ms. Ge also obtained an Executive Master of Business Administration degree from the National University of Singapore in 2007.

SENIOR MANAGEMENT

Mr. WANG Jingbo — Former Chief Executive Officer

Mr. Wang, aged 44, served as chief executive officer of the Company from 5 August 2016 to 13 May 2022. He was primarily responsible for the Company's overall business development and growth strategies, Board governance and supervision of key management issues. Please refer to the above section headed "Executive Directors" for more detailed information.

獨立非執行董事(續)

葛艾繼女士

葛女士,58歲,於二零一八年十月十九日獲委 任為獨立非執行董事。彼亦為本公司薪酬委員 會成員及提名委員會主席。

葛女士於能源行業擁有豐富經驗。彼於多個內 地企業的海外上游勘探開發項目中擔當關鍵角 色,亦主理多個涉及上游油氣領域的主要國際 併購項目。葛女士自二零一四年起一直擔任卓 能集團有限公司副總裁。自二零一二年至二零 一六年,葛女士擔任中國長城工業集團有限公 司北京航天長城礦產投資有限公司非執行董 事。此外,葛女士亦曾於中國石油天然氣勘探 開發公司、中國石油天然氣集團有限公司及其 聯屬公司擔任多個管理職位。

葛女士於一九八六年畢業於北京化工大學,獲 頒化學工程學士學位,並於一九八八年取得技 術經濟碩士學位。葛女士亦於二零零七年取得 新加坡國立大學高級工商管理碩士學位。

高級管理人員

王靜波先生 - 前任首席執行官

王先生,44歲,於二零一六年八月五日至二零 二二年五月十三日擔任本公司首席執行官。彼 主要負責本公司的整體業務發展及增長戰略、 董事會管治及監督關鍵管理事項。有關更多詳 細資料請參閱上文「執行董事」一節。

SENIOR MANAGEMENT (continued)

Dr. LIU Erzhuang — Chief Executive Officer and Former President

Dr. Liu, aged 58, a Singapore national, who joined the Company in June 2021 as Executive Vice President and was subsequently appointed as the President on 1 December 2021 and appointed as Chief Executive Officer on 13 May 2022. He is primarily responsible for the Company's overall business development, growth strategies, business operation, human resource management, as well as corporate governance. Dr. Liu is also the legal representative the legal representative for each of PDT Shanghai and PDT Xuzhou (both being wholly-owned subsidiaries of the Company).

Dr. Liu has extensive experience in the semiconductor industry. From 1993 to 2002, Dr. Liu held different engineering and operations management positions in Chartered Semiconductor Manufacturing Ltd. (a major semiconductor foundry in the world). From 2002 to 2004, he served as the director of operations of Shanghai Advanced Semiconductor Co., Ltd.. From 2004 to 2012, he served as the deputy general manager in China of Lam Research Corporation (a leading semiconductor equipment company engaging in the design and fabrication of semiconductor equipment, and listed on NASDAQ) ("Lam Research"). From 2012 to 2014, he served as the general manager of Cree (an innovative semiconductor group specializing in LED and RF devices, the holding company of which is listed on the New York Stock Exchange) in China, and was responsible for sales in mainland China and Hong Kong and the factory base in Huizhou, leading the factory operations of 3,000 employees in the two factories. From 2014 to 2020, he re-joined Lam Research and served as corporate vice president and general manager of China. From 2020 to 2021, he served as the executive vice president of Tsinghua Unigroup (a major semiconductor manufacturing, communication, and networking group in China).

Dr. Liu graduated from Xi'an Jiaotong University, majoring in semiconductor physics and devices, and received a Ph.D. from the University of Dundee in the United Kingdom. He is also a postdoctoral fellow at Harvard University in the United States and an MBA from the National University of Singapore.

高級管理人員(續) *劉二壯博士 一 首席執行官兼前任總裁*

劉博士,58歲,為新加坡國民,於二零二一年 六月加入本公司擔任執行副總裁,其後於二零 二一年十二月一日獲委任為總裁及於二零二二 年五月十三日獲委任為首席執行官。彼主要負 責本公司的整體業務發展、增長策略、業務運 營、人力資源管理以及企業管治。劉博士亦為 本公司全資附屬公司上海普達特和徐州普達特 的法人代表。

劉博士於半導體行業擁有豐富經驗。自 一九九三年至二零零二年,劉博士在新加坡特 許半導體有限公司(Chartered Semiconductor Manufacturing Ltd.)(為全球主要半導體代工 廠)擔任不同的工程和營運管理職位。自二零 零二年至二零零四年,彼擔任上海先進半導體 製造股份有限公司(Shanghai Advanced Semiconductor Co., Ltd.) 營運總監。自二零零 四年至二零一二年,彼加入美國泛林半導體設 備研發有限公司(Lam Research Corporation) (為領先的半導體設備公司,從事半導體設備 設計及製造,並在納斯達克上市)(「泛林研 **發**」),擔任中國區副總經理。自二零一二年至 二零一四年,彼擔任Cree(為專門從事發光二 極體及射頻設備業務的創新半導體集團,其控 股公司在紐約證券交易所上市)的中國區總經 理,負責中國內地及香港的銷售業務以及惠州 工廠基地,領導兩間廠房的三千名員工的廠房 營運。自二零一四年至二零二零年,彼再次加 入泛林研發,擔任公司副總裁及中國總經理。 自二零二零年至二零二一年,彼擔任清華紫光 集團(為中國的主要半導體製造、通訊及網絡 集團)執行副總裁。

劉博士畢業於西安交通大學,主修半導體物理 及設備專業,並在英國鄧迪大學取得博士學 位。彼亦為美國哈佛大學的博士後研究員和新 加坡國立大學工商管理碩士。

SENIOR MANAGEMENT (continued) *Mr. LIU Zhihai — Former President*

Mr. Liu, aged 38, was appointed as the vice president of the Company on 30 September 2016 and subsequently re- designated as president served from 2 January 2017 to 1 December 2021. He was primarily responsible for the Company's overall management and business operation, corporate governance, human resource management, as well as public and investor relations. Please refer to the above section headed "Executive Directors" for more information.

Mr. TAN Jue – Chief Financial Officer

Mr. Tan, aged 39, was appointed as one of the joint company secretaries and the chief financial officer of the Company on 5 August 2016 and 30 September 2016, respectively. He is primarily responsible for financing, financial reporting, budget planning, internal control, compliance, financial management operations as well as public and investor relations. He also leads or oversees the Company's major investment transactions. Mr. Tan also holds directorship in certain subsidiaries of the Company, namely, Productive Technologies Company Limited, Triple Talents Limited, and IDG Energy Investment Corporation.

Mr. Tan has over 15 years of experience in financial management, mergers & acquisitions, capital market and corporate governance and has closed transactions amounting to multi-billion US dollars. He joined IDG Capital in 2013 as a key member of the fund's investment in companies in growth and mature stages and has also gained extensive experiences in the management of portfolio companies in areas of finance, operation, internal control and corporate governance. From 2006 to 2013, he worked at Beijing Office of PricewaterhouseCoopers Consultants Shenzhen Limited for 7 years.

Mr. Tan graduated with a bachelor's degree of Economics from Renmin University of China. He is a fellow member of the Association of Chartered Certified Accountants.

高級管理人員(續)

劉知海先生 - 前任總裁

劉先生,38歲,於二零一六年九月三十日獲委 任為本公司副總裁並隨後於二零一七年一月二 日至二零二一年十二月一日期間調任為總裁。 彼主要負責本公司整體管理及業務運營、企業 管治、人力資源管理以及公共及投資者關係。 有關更多資料請參閱上文「執行董事」一節。

譚崛先生 - 首席財務官

譚先生,39歲,分別於二零一六年八月五日及 二零一六年九月三十日獲委任為本公司的聯席 公司秘書之一及首席財務官。彼主要負責融 資、財務報告、預算規劃、內部控制、合規、 財務管理業務以及公共及投資者關係。彼亦領 導或監督本公司的主要投資交易。譚先生亦於 本 公 司 附 屬 公 司Productive Technologies Company Limited、Triple Talents Limited和 IDG Energy Investment Corporation 擔任董事 職務。

譚先生於財務管理、併購、資本市場和企業管治方面擁有逾15年經驗,並已完成總計數 十億美元的交易。彼於二零一三年加入IDG資本,作為主要成員,執行該基金在增長及成熟 階段的公司之投資,並在投資組合公司管理中 獲得金融、運營、內部控制及企業管治方面的 豐富經驗。從二零零六年至二零一三年,彼在 普華永道諮詢深圳有限公司北京分公司工作7 年。

譚先生畢業於中國人民大學,獲頒經濟學學士 學位。彼為特許公認會計師公會的資深會員。

PRINCIPAL ACTIVITIES

The Company is engaged in advanced manufacturing at productivitydriven equipment applied in semiconductor and solar businesses. It also operates an oil and gas production project in China.

RESULTS AND DIVIDENDS

Details of the results in FY2021 are set out in the consolidated statement of profit or loss on pages 233 to 234 of this annual report.

The Directors do not recommend the payment of a final dividend for FY2021 (FY2020: Nil).

BUSINESS REVIEW

A fair review of the business of the Company as well as a discussion and analysis of the Company's performance during the year as required by Schedule 5 to the Companies Ordinance (Chapter 622 of the laws of Hong Kong), including a discussion of the principal risks and uncertainties facing the Company and an indication of likely future developments in the Company's business, can be found in the section headed "Management Discussion and Analysis" of this annual report. These discussions form part of the Report of the Directors.

PROPERTY, PLANT AND EQUIPMENT

Details of movements in the property, plant and equipment of the Company and its subsidiaries during FY2021 are set out in Note 14 to the consolidated financial statements.

BANK LOANS AND BORROWINGS

Details of bank loans and other borrowings during FY2021 are set out in Note 27 to the consolidated financial statements.

FIVE YEAR FINANCIAL SUMMARY

A summary of the results and of the assets and liabilities of the Company and its subsidiaries for the last five financial years is set out on pages 7 to 9 of this annual report.

主要業務

本公司從事應用於半導體及太陽能業務的生產 力驅動型設備的先進製造業,亦於中國經營一 項油氣生產項目。

業績及股息

二零二一財年的業績詳情載於本年報第233頁 至234頁的綜合損益表。

董事並不建議就二零二一財年派付末期股息 (二零二零財年:無)。

業務回顧

香港法例第622章公司條例附表5所規定的年 內本公司的公平業務回顧以及本公司表現的討 論及分析(包括本公司所面臨主要風險及不明 朗因素的討論以及本公司業務的未來可能發展 指示)載於本年報「管理層討論及分析」一節。 該等討論構成董事會報告的一部分。

物業、廠房及設備

本公司及其附屬公司於二零二一財年之物業、 廠房及設備變動詳情載於綜合財務報表附註 14。

銀行貸款及借款

二零二一財年的銀行貸款及其他借款之詳情載 於綜合財務報表附註27。

五年財務概要

本公司及其附屬公司於過去五個財政年度的業績以及資產及負債概要載於本年報第7頁至9 頁。

SHARE CAPITAL AND CONVERTIBLE BOND

On 28 March 2008, the Company issued the Convertible Bond in the principal amount of HK\$120,000,000 to Tanisca Investments Limited ("**Tanisca**"), pursuant to the subscription agreement dated 29 October 2007 (as amended on 28 March 2013, 3 June 2014 and 15 August 2017 (the last amendment between the Company and Titan Gas only), respectively). Tanisca later transferred to Titan Gas the Convertible Bond in the principal amount of HK\$96,832,526, pursuant to a conditional sell and purchase agreement dated 22 June 2015 (as amended on 27 October 2015, 20 November 2015, 28 January 2016, 23 March 2016 and 28 June 2016 respectively). Upon completion of the transfer, on 29 July 2016, Tanisca held the Convertible Bond in the principal amount of HK\$23,167,474.

On 25 September 2017, Tanisca converted all the Convertible Bond it held with a principal amount of HK\$23,167,474 into 344,754,077 Ordinary Shares at the conversion price of HK\$0.0672 per conversion share in accordance with the terms and conditions of the Convertible Bond.

On 22 August 2018, Titan Gas transferred the Convertible Bond in the principal amount of HK\$16,832,526 to three entities.

On 18 October 2018, certain holders converted the Convertible Bond in the principal amount of HK\$18,432,526 into 274,293,540 Ordinary Shares at the conversion price of HK\$0.0672 per conversion share in accordance with the terms and conditions of the Convertible Bond.

On 17 December 2018, certain holders converted the Convertible Bond in the principal amount of HK\$18,400,000 into 273,809,523 Ordinary Shares at the conversion price of HK\$0.0672 per conversion share in accordance with the terms and conditions of the Convertible Bond.

股本及可換股債券

於二零零八年三月二十八日,本公司根據日期 為二零零七年十月二十九日的認購協議(分別 於二零一三年三月二十八日、二零一四年六月 三日及二零一七年八月十五日修訂(最近一次 修訂僅於本公司與Titan Gas之間進行)),向 Tanisca Investments Limited(「**Tanisca**」) 發 行本金額為120,000,000港元的可換股債券。 Tanisca隨後根據日期為二零一五年六月 二十二日的有條件買賣協議(分別於二零一五 年十月二十七日、二零一五年十一月二十日、 二零一六年一月二十八日、二零一六年三月 二十三日及二零一六年六月二十八日修訂), 將本金額為96,832,526港元的可換股債券轉讓 予Titan Gas。轉讓完成時,於二零一六年七月 二十九日, Tanisca持有本金額為23,167,474 港元的可換股債券。

於二零一七年九月二十五日,Tanisca根據可 換股債券的條款及條件,按轉換價每股轉換股 0.0672港元,將其所持有的全部可換股債券 (本金額為23,167,474港元)轉換為 344,754,077股普通股。

於二零一八年八月二十二日, Titan Gas將本 金額為16,832,526港元的可換股債券轉讓予三 家實體。

於二零一八年十月十八日,若干持有人根據可 換股債券的條款及條件,按轉換價每股轉換股 0.0672港元,將本金額為18,432,526港元的 可換股債券轉換為274,293,540股普通股。

於二零一八年十二月十七日,若干持有人根據 可換股債券的條款及條件,按轉換價每股轉換 股0.0672港元,將本金額為18,400,000港元 的可換股債券轉換為273,809,523股普通股。

SHARE CAPITAL AND CONVERTIBLE BOND

(continued)

On 9 March 2021, Titan Gas transferred the Convertible Bond in the principal amount of HK\$6,048,000 to an entity.

On 11 March 2021, certain holders converted the Convertible Bond in the principal amount of HK\$20,000,000 into 297,619,047 Ordinary Shares at the conversion price of HK\$0.0672 per conversion share in accordance with the terms and conditions of the Convertible Bond.

On 24 February 2022, Titan Gas made an in-kind distribution of the Convertible Bond in the principal amount of HK\$16,930,766 to an entity.

On 18 March 2022, certain holders converted the Convertible Bond in the principal amount of HK\$40,000,000 into 595,238,095 Ordinary Shares at the conversion price of HK\$0.0672 per conversion share in accordance with the terms and conditions of the Convertible Bond. Save as disclosed in this annual report, no other Convertible Bond had been converted during FY2021.

As at 31 March 2022, there was no outstanding Convertible Bond in issue.

For details of the issuance, the amendments and the transfer of the Convertible Bond, please refer to (i) the announcement dated 31 October 2007 and the circular dated 21 November 2007; (ii) the announcement dated 28 March 2013 and the circular dated 30 April 2013, the announcement dated 3 June 2014 and the circular dated 13 June 2014, and the announcement dated 15 August 2017 and the circular dated 16 August 2017; and (iii) the announcements dated 27 October 2015, 20 November 2015, 28 January 2016, 23 March 2016, 28 June 2016 and 29 July 2016, and the RTO Circular of the Company published on the website of the Stock Exchange (http://www.hkexnews.hk/).

股本及可換股債券(續)

於二零二一年三月九日, Titan Gas將本金額 為6,048,000港元的可換股債券轉讓予一家實 體。

於二零二一年三月十一日,若干持有人根據可 換股債券的條款及條件,按轉換價每股轉換股 0.0672港元,將本金額為20,000,000港元的 可換股債券轉換為297,619,047股普通股。

於二零二二年二月二十四日,Titan Gas將本 金額為16,930,766港元的可換股債券以實物形 式分派予一家實體。

於二零二二年三月十八日,若干持有人根據可 換股債券的條款及條件,按轉換價每股轉換股 0.0672港元,將本金額為40,000,000港元的 可換股債券轉換為595,238,095股普通股。除 本年報所披露者外,二零二一財年概無轉換其 他可換股債券。

於二零二二年三月三十一日,本公司並無已發 行的未償付可換股債券。

有關可換股債券之發行、修訂及轉讓詳情,請 參閱本公司(i)日期為二零零七年十月三十一日 之公告及日期為二零零七年十一月二十一日之 通函:(ii)日期為二零一三年三月二十八日之公 告及日期為二零一三年四月三十日之通函,日 期為二零一四年六月三日之公告及日期為二零 一四年六月十三日之通函,以及日期為二零 一七年八月十五日之公告及日期為二零一七年八月十六日之通函;及(iii)日期為二零一七年 八月十六日之通函;及(iii)日期為二零一七年 八月十六日之通函;及(iii)日期為二零一五年 十月二十七日、二零一五年十一月二十日、二 零一六年一月二十八日、二零一六年三月 二十三日、二零一六年六月二十八日及二零 一六年七月二十九日之公告及RTO通函,上 述 公 告 及 通 函 均 刊 載 於 聯 交 所 網 站 (http://www.hkexnews.hk/)。

DONATIONS

During FY2021, the Company and its subsidiaries did not make any charitable donations to any charitable organisations.

PRE-EMPTIVE RIGHTS

There are no provisions for pre-emptive rights under the Company's Bye-laws (the "**Bye-laws**") and there are no restrictions against such rights under the laws in Bermuda.

DIVIDEND POLICY

The Company has adopted a dividend policy (the "**Dividend Policy**"), pursuant to which the Company may distribute dividends to the Shareholders by way of cash or shares. Any distribution of dividends shall be in accordance with the Hong Kong law, the Bye-laws, the Bermuda Companies Act 1981 (as amended from time to time) and any other applicable laws, rules and regulations.

The recommendation of the payment of any dividend is subject to the absolute discretion of the Board, and any declaration of dividend will be subject to the approval of the Shareholders. In proposing any dividend payout, the Board shall also take into account, inter alia:

- the Company and its subsidiaries' actual and expected financial performance;
- Shareholders' interests;
- retained earnings, distributable reserves and contributed surplus of the Company and each of the other members of the Company and its subsidiaries;
- the level of the Company and its subsidiaries' debts to equity ratio, return on equity and financial covenants to which the Company and its subsidiaries are subject;

捐贈

於二零二一財年,本公司及其附屬公司並無向 任何慈善組織作出任何慈善捐贈。

優先購買權

本公司之公司細則(「**公司細則**」)並無優先購買 權之條文,而百慕達法例並無針對有關權利之 限制。

股息政策

本公司已採納股息政策(「**股息政策**」),據此, 本公司可透過現金或股份方式向股東派發股 息。任何股息分配均應符合香港法例、公司細 則、一九八一年百慕達公司法(經不時修訂)及 任何其他適用法例、規則及法規之規定。

派付任何股息之建議視乎董事會之絕對酌情權 而定,任何股息宣派須待股東批准後方可作 實。在建議任何股息派付時,董事會亦應考慮 (其中包括):

- 本公司及其附屬公司之實際及預期財務 表現;
- 股東之權益;
- 本公司及本公司及其附屬公司其他成員 公司之保留盈利、可分派儲備及實繳盈 餘;
- 本公司及其附屬公司之債務權益比率、 股本回報率及本公司及其附屬公司須遵 守之財務契諾;

DIVIDEND POLICY (continued)

- possible effects on the Company and its subsidiaries' creditworthiness;
- any restrictions on payment of dividends or other covenants on the Company and its subsidiaries' financial ratios that may be imposed by the Company and its subsidiaries' financial creditors;
- the Company and its subsidiaries' expected working capital requirements and future expansion plans;
- liquidity position and future commitments at the time of declaration of dividend;
- taxation considerations;
- statutory and regulatory restrictions;
- general business conditions and strategies;
- general economic conditions, business cycle of the Company and its subsidiaries' business and other internal or external factors that may have an impact on the business or financial performance and position of the Company; and
- other factors that the Board deems appropriate.

The Dividend Policy will be reviewed from time to time and there is no assurance that a dividend will be proposed or declared in any specific period.

股息政策(續)

- 可能對本公司及其附屬公司信譽產生的 影響;
- 本公司及其附屬公司財務債權人可能對
 本公司及其附屬公司派付股息施加之任
 何限制或對本公司及其附屬公司財務指
 標施加之其他契諾:
- 本公司及其附屬公司的預期營運資金要 求及未來擴張計劃;
- 宣派股息時的流動資金狀況及未來承擔;
- 税收考慮;

.

- 法定及監管限制;
- 總體業務狀況及策略;
- 總體經濟狀況、本公司及其附屬公司業務的商業週期以及可能影響本公司業務 或財務表現及狀況的其他內部或外部因 素;及
- 董事會認為適當的其他因素。

本公司將不時審查股息政策,概不保證將在任 何特定時期內建議或宣派股息。

PURCHASE, SALE OR REDEMPTION OF THE COMPANY'S LISTED SHARES

Neither the Company nor any of its subsidiaries purchased, redeemed or sold any of the Company's listed shares in FY2021.

RESERVES

Details of movements in the reserves of the Company during the year are set out in Note 33(a) to the consolidated financial statements.

DISTRIBUTABLE RESERVES

Under the laws of Bermuda, the Company had no reserve available for distribution to Shareholders as at 31 March 2022.

MAJOR CUSTOMERS AND SUPPLIERS

During FY2021, the largest customer accounted for 98.7% of the total revenue of the Company and its subsidiaries from sales of goods. During FY2021, the largest five suppliers accounted for 39.85% of the total purchase of the Company and its subsidiaries, and the largest supplier accounted for 13.12% of the total purchase of the Company and its subsidiaries.

None of the Directors, their close associates or any Shareholders (which to the knowledge of the Directors owned more than 5% of the Company's share capital) had any interest in the largest customer or five largest suppliers mentioned above.

SUBSEQUENT EVENTS AFTER THE REPORTING PERIOD

Change of Chief Executive Officer

With effect from 13 May 2022, Mr. Wang Jingbo ceased to be the Chief Executive Officer but remains as an executive Director and Chairman of the Company; and Dr. Liu Erzhuang has been appointed as the Chief Executive Officer.

For details, please refer to the announcement of the Company dated 13 May 2022.

購買、出售或贖回本公司之上市股份

本公司或其任何附屬公司於二零二一財年概無 購買、贖回或出售本公司任何上市股份。

儲備

本公司於年內之儲備變動詳情載於綜合財務報 表附註33(a)。

可供分派儲備

根據百慕達法例,本公司於二零二二年三月 三十一日並無可供分派予股東之儲備。

主要客戶及供應商

於二零二一財年,最大客戶佔本公司及其附屬 公司銷售商品總收入的98.7%。於二零二一財 年,五大供應商佔本公司及其附屬公司總採購 額的39.85%,而最大供應商佔本公司及其附 屬公司總採購額的13.12%。

概無董事、彼等緊密聯繫人或任何股東(據董 事所知擁有本公司股本5%以上)於上述最大 客戶或五大供應商擁有任何權益。

報告期後的事項

首席執行官變更

自二零二二年五月十三日起,王靜波先生不再 為本公司之首席執行官但仍為執行董事及主 席;及劉二壯博士已獲委任為首席執行官。

詳情請參閱本公司日期為二零二二年五月十三 日的公告。

SUBSEQUENT EVENTS AFTER THE REPORTING

PERIOD (continued)

Update on Stonehold Investment

On 10 June 2022 (after trading hours), Stonehold entered into a purchase and sale agreement with an independent buyer (the "Buyer"), pursuant to which Stonehold agreed to sell and assign to the Buyer all of its right, title and interest in the underlying assets (the "Disposal"). Completion of the Disposal is expected to take place in late July 2022. Stonehold shall, pursuant to the terms of the Credit Agreement, start to repay the entire outstanding principal and all accrued but unpaid interest of the Term Loan together with the Additional Interest, which is expected to amount to approximately HK\$501.8 million in total, to the Company and Think Excel as soon as reasonably practicable, and in any event within three business days from the completion date of the Disposal. The actual gain or loss from the Disposal will depend on revaluation of the book value of the Stonehold Investment prior to the completion of the Disposal, and the actual amount to be received by the Company and Think Excel, which will be disclosed in the interim or annual report to be published by the Company in the future.

For details, please refer to the announcement of the Company dated 12 June 2022.

報告期後的事項(續)

有關Stonehold 投資的最新進展

於二零二二年六月十日(交易時段後), Stonehold與獨立買方(「**買方**」)訂立買賣協 議,據此,Stonehold同意向買方出售並轉讓 其在相關資產中的所有權利、所有權及權益 (「出售事項」)。預計出售事項將於二零二二年 七月下旬完成。根據信貸協議的條款, Stonehold應於切實可行情況下盡快及無論如 何於出售事項完成日期後三個工作日內向本公 司及Think Excel開始償還定期貸款全部未償 還本金及所有應計未付利息連同額外利息,預 計合共約501,800,000港元。出售事項產生的 實際收益或虧損將取決於Stonehold投資於出 售事項完成前的賬面值重估以及本公司及 Think Excel將收取的實際金額,其將於本公司 未來刊發的中報或年報中披露。

詳情請參閱本公司日期為二零二二年六月十二 日的公告。

SUBSEQUENT EVENTS AFTER THE REPORTING

PERIOD (continued)

Acquisition of Solar Companies

On 13 June 2022 (after trading hours), the Company and Valuevale Investment Limited (a wholly-owned subsidiary of the Company) (the "**Purchaser**") entered into a sale and purchase agreement with the RENA Technologies GmbH (the "**Seller**"), pursuant to which the Purchaser has conditionally agreed to purchase, and the Seller has conditionally agreed to sell the entire equity interest in Shanghai Rena Trading Co., Ltd.* (上海瑞耐貿易有限責任公司) and Rena Solar Technologies (Yiwu) Co., Ltd.* (瑞納太陽能科技(義烏)有限公司) at a consideration of EUR50 million (equivalent to approximately HK\$412.08 million) (the "**Proposed Acquisition**").

The Board is of the view that the Proposed Acquisition will benefit the Company from the areas as below:

- (a) The Proposed Acquisition will significantly expedite the development of the Company's business segment of solar cell equipment. The intellectual property rights under the licensing agreement comprise leading technologies of manufacturing highthroughput cleaning equipment and copper plating equipment which are in great demands in the PRC market. Leveraging the resources of the Shareholders, the existing customer base of the Company will continue to be expanded and provide a solid ground for future growth;
- (b) By using the Company's existing production facilities and workforces in Xuzhou and with the onsite supports from the engineers of the Seller, the profitability of the solar business in China is expected to be improved in the short term. It is expected to be further improved after the localization of the supply chains in the middle term and this will provide great competitive advantages to the Company's business segment of solar cell equipment; and

報告期後的事項(續)

收購太陽能公司

於二零二二年六月十三日(交易時段後),本公 司及Valuevale(本公司之全資附屬公司)(「**買** 方」)與RENA Technologies GmbH(「**賣方**」)訂 立買賣協議,據此,買方有條件同意購買而賣 方有條件同意出售上海瑞耐貿易有限責任公司 及瑞納太陽能科技(義烏)有限公司之全部股 權,代價為50,000,000歐元(相當於約 412,080,000港元)(「**建議收購事項**」)。

董事會認為,建議收購事項將於以下方面對本 公司有利:

- (a) 建議收購事項將顯著加快本公司太陽能
 電池設備業務分部之發展進程。許可協議下之知識產權包括製造高通量清洗設備及銅電鍍設備之頂尖技術,有關設備在中國市場之需求量甚大。憑藉股東之資源,本公司之現有客戶基礎將繼續擴大,並為日後增長奠定紥實基礎;
- (b) 透過利用本公司位於徐州之現有生產設施及人力,加上賣方工程師之現場支持,中國太陽能業務的盈利能力有望在短期內得到改善。預計中期內供應鏈國產化後將進一步完善,為本公司太陽能電池設備業務分部帶來巨大競爭優勢;及

SUBSEQUENT EVENTS AFTER THE REPORTING PERIOD (continued)

Acquisition of Solar Companies (continued)

(c) The advanced know-hows contained in the solar business in China may also facilitate the Company to establish a productive management system which benefit the business segments of both solar power equipment and semiconductor equipment as a whole.

For details, please refer to the announcement of the Company dated 13 June 2022.

Proposed Change of Company Name

On 22 June 2022, the special resolution was duly passed by the Shareholders by way of poll at the special general meeting to approve the proposed change of the English name of the Company from "IDG Energy Investment Limited" to "Productive Technologies Company Limited" and the adoption of the Chinese name "普達特科技有限公司" for identification purpose only in replacement of "IDG 能源投資有限公司" which was previously adopted for identification purpose only (the "**Proposed Change of Company Name**").

The Proposed Change of Company Name has been approved by the Registrar of Companies in Bermuda. Further announcement will be made by the Company to inform the Shareholders of, among other things, the effective date of the Proposed Change of Company Name and the new English and Chinese stock short names of the Company for trading of the shares of the Company on the Stock Exchange as and when appropriate.

For details, please refer to the announcements of the Company dated 25 May 2022 and 22 June 2022, and the circular of the Company both dated 2 June 2022.

報告期後的事項(續)

收購太陽能公司(續)

(c) 中國太陽能業務中之前沿專門知識亦可 能有助於本公司建立整體上有利於太陽 能設備及半導體設備業務分部的生產管 理體系。

詳情請參閱本公司日期為二零二二年六月十三 日的公告。

建議更改公司名稱

於二零二二年六月二十二日舉行之股東特別大 會上,特別決議案已由股東正式通過,批准建 議 將 本 公 司 英 文 名 稱 由「IDG Energy Investment Limited」 更 改 為「Productive Technologies Company Limited」,並採納中 文名稱「普達特科技有限公司」(僅供識別),以 取代先前所採納以僅作識別用途的「IDG能源 投資有限公司」(「**建議更改公司名稱**」)。

建議更改公司名稱已獲得百慕達公司註冊處處 長批准。本公司將於適當時候就(其中包括)建 議更改公司名稱及用作於聯交所買賣本公司股 份之本公司新英文股份簡稱及中文股份簡稱之 生效日期另行刊發公告以通知股東。

詳情請參閱本公司日期為二零二二年五月 二十五日及二零二二年六月二十二日之公告以 及本公司日期為二零二二年六月二日之通函。

SUBSEQUENT EVENTS AFTER THE REPORTING PERIOD (continued) Impact of COVID-19

After experiencing the severe disruption to the crude oil market caused by the COVID epidemic in 2020, the international crude oil market was more resilient in 2021. Brent crude oil futures prices rose steadily from US\$70/barrel in the second guarter of 2021 to US\$139/barrel in the first guarter of 2022, and exceeded US\$80/barrel in the fourth guarter of 2021, showing a continued upward trend especially due to the Russo-Ukrainian conflict. Despite the continuing recovery in oil price, there is still significant uncertainty about future trend of oil price. The rise in oil price is mainly driven by the short-term imbalance between supply and demand as well as geopolitical factors. From the supply side, the increase in crude oil production required by the Organization of Petroleum Exporting Countries (OPEC) was lower than anticipated; from the demand side, the global COVID vaccination progress has been accelerated, and the impact of the epidemic has weakened, altogether driving a recovery of crude oil demand in the global market. It deserves special attention to the restructuring of the energy industry structure around the world, the transition to low-carbon and new energy, and geopolitical factors that may have significant impact on future oil price.

Save as disclosed above and elsewhere in this annual report, there are no important events affecting the Company and its subsidiaries after 31 March 2022 and up to the publication date of the annual report.

報告期後的事項(續)

COVID-19的影響

經由二零二零年COVID疫情而產生的原油市 場嚴重干擾後,二零二一年國際原油市場將更 具韌性。布倫特原油期貨價格自二零二一年第 二季度的70美元/桶以來穩步上漲至二零 二二年第一季度的139美元/桶,尤其因俄烏 衝突,價格呈現持續走高勢頭。儘管油價持續 衝突,油價未來趨勢仍存在重大不確定性。油 價上漲主要由於供需短期不平衡及地緣政治因 素所致。就供給側而言,石油輸出國組織 (OPEC)原油增產幅度低於預期;就需求側而 言,全球COVID疫苗接種進程加快及疫情影 響下降,共同帶動全球市場原油需求恢復。更 需關注的是,世界各國能源產業結構調整、向 低碳及新能源轉型以及地緣政治因素等會對未 來油價造成重大影響。

除上文及本年報其他部分所披露者外,於二零 二二年三月三十一日後及直至年報刊發日期, 概無發生對本公司及其附屬公司產生影響的重 要事項。

DIRECTORS

The Directors during the financial year and up to the date of this annual report were:

Executive Directors

Mr. Wang Jingbo (Chairman) Mr. Liu Zhihai

Non-executive Directors

Mr. Lin Dongliang Mr. Shong Hugo

Independent Non-executive Directors

Ms. Ge Aiji Mr. Shi Cen Mr. Chau Shing Yim David

None of the members of the Board is related to one another.

One third of the Directors are subject to retirement by rotation at annual general meetings of the Company in accordance with the Byelaws.

In accordance with Bye-law 84(1) and Bye-law 84(2) of the Bye-laws, Mr. Wang Jingbo ("**Mr. Wang**"), Mr. Lin Dongliang ("**Mr. Lin**") and Mr. Shi Cen ("**Mr. Shi**") should retire from office by rotation at the forthcoming annual general meeting of the Company (the "**AGM**"). Mr. Shi, being eligible, will offer himself for re-election at the AGM. Mr. Wang and Mr. Lin will not offer themselves for re-election at the AGM in order to cooperate with the business development and strategy of the Company and focus their time and effort on other business commitments. Following the abovementioned retirement, Mr. Wang will also cease to be the Chairman of the Board and a member of the nomination committee of the Company, and Mr. Lin will also cease to be a member of the audit committee of the Company.

The Company has received annual confirmations of independence from all independent non-executive Directors and considers them to be independent. Under the terms of their appointment, the independent non-executive Directors are appointed for a specific term and are subject to retirement by rotation in accordance with the Byelaws.

董事

於本財政年度內及直至本年報日期,在任董事 如下:

執行董事 王靜波先生(主席) 劉知海先生

非執行董事

林棟梁先生 熊曉鴿先生

獨立非執行董事

葛艾繼女士 石岑先生 周承炎先生

董事會成員之間並無任何關係。

根據公司細則,三分之一的董事須於本公司股 東週年大會上輪席退任。

根據公司細則第84(1)條及84(2)條,王靜波先 生(「**王先生**」)、林棟梁先生(「**林先生**」)及石岑 先生(「**石先生**」)須於本公司應屆股東週年大會 (「**股東週年大會**」)上輪值退任。石先生符合資 格且願意於股東週年大會上重選連任。王先生 及林先生將不會於股東週年大會上膺選連任, 以配合本公司業務發展和策略,並將時間和精 力集中於其他工作安排。於上述退任後,王先 生亦將不再擔任董事會主席及本公司提名委員 會成員,而林先生亦將不再擔任本公司審核委 員會成員。

本公司已收到所有獨立非執行董事之年度獨立 性確認函,並認為彼等為獨立人士。根據委任 條款,獨立非執行董事按特定任期獲委任,且 須根據公司細則輪席退任。

DIRECTORS' AND SENIOR MANAGEMENT'S BIOGRAPHIES

Biographical details of the Directors and the senior management of the Company are set out on pages 75 to 82 of this annual report.

DIRECTORS' SERVICE CONTRACTS

The Company has entered into letters of appointment with each Director, pursuant to which each of the executive Directors, nonexecutive Directors and independent non-executive Directors is appointed for a term of three years, subject to re-election in accordance with Bye-laws at annual general meetings of the Company.

None of the Directors has entered into any service contract with the Company or any of its subsidiaries, which is not terminable by the Company within one year without the payment of compensation (other than statutory compensation).

REMUNERATION POLICY

The Company's remuneration policy is built upon the principle of providing an equitable, motivating and market-competitive remuneration package that can stimulate and drive staff at all levels to work towards achieving the strategic objectives of the Company and its subsidiaries.

The remuneration of the Directors is reviewed by the remuneration committee of the Company and the Board, having regard to Directors' duties, responsibilities, the operating results and comparable market statistics.

MANAGEMENT CONTRACT

No contract concerning the management and administration of the whole or any substantial part of the business of the Company was entered into or existed in FY2021.

RELATED PARTIES' TRANSACTIONS

Details of related parties' transactions are set out in Note 36 to the consolidated financial statements. None of the related party transactions mentioned above constitutes connected transactions/ continuing connected transactions under the Listing Rules.

董事及高級管理人員簡介

本公司董事及高級管理人員之簡介詳情載於本 年報第75頁至82頁。

董事服務合約

本公司已與每名董事訂立委任函,據此,每名 執行董事、非執行董事及獨立非執行董事按三 年任期獲委任,須根據公司細則於本公司股東 週年大會上重選。

概無董事與本公司或其任何附屬公司訂立本公 司不可於一年內免付補償(法定補償除外)而終 止之服務合約。

薪酬政策

本公司之薪酬政策建基於一套提供公平、具激 勵性及市場競爭力之薪酬待遇之原則,以激勵 並推動全體員工為達成本公司及其附屬公司策 略目標而努力工作。

董事之薪酬乃由本公司薪酬委員會及董事會檢 討,檢討過程中將考慮董事職務與職責、經營 業績及可資比較市場統計數據。

管理合約

於二零二一財年內,概無就本公司整體或任何 重大部分業務之管理及行政事務訂立合約,亦 無與此有關之合約。

關聯方交易

有關關聯方交易的詳情載於綜合財務報表附註 36。上述關聯方交易均不構成上市規則項下之 關連交易/持續關連交易。

DIRECTORS' INTERESTS IN TRANSACTIONS, ARRANGEMENTS OR CONTRACTS OF SIGNIFICANCE

Save as disclosed in Note 36 to the consolidated financial statements, no other transactions, arrangements or contracts of significance in relation to the Company's business to which the Company or any of its subsidiaries, or holding company or fellow subsidiaries was a party and in which any of the Directors or an entity connected with the Directors had a material interest, whether directly or indirectly, subsisted at the end of the year or at any time during the year.

DIRECTORS' INTERESTS AND SHORT POSITIONS IN SHARES, UNDERLYING SHARES AND DEBENTURES

As at 31 March 2022, the interests and short positions of the Directors in the shares, underlying shares and debentures of the Company or any of its associated corporations (within the meaning of Part XV of the Securities and Futures Ordinance (the "**SFO**")), as recorded in the register required to be kept by the Company pursuant to Section 352 of the SFO, or as otherwise notified to the Company and the Stock Exchange pursuant to the Model Code for Securities Transactions by Directors of Listed Issuers (the "**Model Code**"), were as follows:

董事於重大交易、安排或合約之權益

除於綜合財務報表附註36所披露者外,董事 或與董事有關連的實體概無於本年末或年內任 何時間,在本公司或其任何附屬公司或控股公 司或同系附屬公司所訂立任何與本公司業務有 關之其他重大交易、安排或合約中直接或間接 持有重大權益。

董事於股份、相關股份及債權證中擁 有之權益及淡倉

於二零二二年三月三十一日,董事於本公司或 其任何相關法團之股份、相關股份及債權證 (定義見證券及期貨條例(「證券及期貨條例」) 第XV部)中,擁有記錄於本公司根據證券及期 貨條例第352條規定須存置之登記冊,或根據 上市發行人董事進行證券交易的標準守則(「標 準守則」)須另行知會本公司及聯交所之權益及 淡倉如下:

Name of Director 董事姓名	Nature of interest 權益性質	Number of Ordinary Shares 普通股數目	Percentage of the Company's issued Ordinary Shares 佔本公司已發行 普通股百分比
Wang Jingbo	Interest of controlled corporations	3,089,677,466	40.84%
王靜波	受控法團權益	(Note 1)	
		(附註1)	
Shong Hugo	Interest of controlled corporations	3,089,677,466	40.84%
熊曉鴿	受控法團權益	(Notes 1 and 2)	
		(附註1及2)	
Lin Dongliang	Interest of controlled corporations	3,089,677,466	40.84%
林棟梁	受控法團權益		
	Beneficial owner	12,910,000	0.17%
	實益擁有人	(Notes 1, 2 and 3)	
		(附註1、2及3)	

DIRECTORS' INTERESTS AND SHORT POSITIONS IN SHARES, UNDERLYING SHARES AND DEBENTURES (continued)

Note 1: These shares are held by Titan Gas, a company which is controlled as to 81.20% by Titan Gas Holdings, which is in turn owned as to 35.13% by Standard Gas Capital Limited ("Standard Gas"), 49.14% by IDG-Accel China Capital II L.P. ("IDG-Accel Capital II L.P.") and IDG-Accel China Capital II Investors L.P. ("IDG-Accel Investors II L.P.") (collectively, "IDG Funds"), 8.05% by Mr. Wang Jingbo ("Mr. Wang"), 6.87% by Kingsbury International Holdings Co., Ltd.* (金世旗國際 控股股份有限公司) ("Kingsbury"), 0.73% by Zhang Weiwei and 0.08% by Bryce Wayne Lee. Under the SFO, Titan Gas Holdings, Standard Gas and IDG Funds are deemed to have interest in the Ordinary Shares in which Titan Gas has beneficial interest.

Standard Gas, Mr. Wang and Kingsbury have entered into an acting in concert arrangement for the purpose of facilitating a more efficient decision-making process in connection with the exercise of their shareholders' rights in Titan Gas Holdings pursuant to which, Standard Gas, Kingsbury and Mr. Wang agreed to align with each other in respect of the voting of major actions in respect of Titan Gas Holdings' business and each of Standard Gas, Mr. Wang and Kingsbury will consult with each other and reach agreement on material matters of Titan Gas Holdings before it/he exercises its/his respective voting rights in Titan Gas Holdings, provided that Mr. Wang will have a casting vote and will have the final decision making power in the event that a consensus cannot be reached among Standard Gas, Mr. Wang and Kingsbury. Under the SFO, Mr. Wang is deemed to have interest in the Ordinary Shares in which Titan Gas has interest.

Note 2: All the issued voting shares in Standard Gas are held by Blazing Success Limited ("Blazing Success") which in turn is wholly owned by Mr. Liu Zhihai. Blazing Success has granted a power of attorney to the board of directors of Standard Gas which comprise Mr. Wang, Mr. Lin Dongliang and Mr. Shong Hugo. Under the SFO, each of Mr. Shong Hugo and Mr. Lin Dongliang is deemed to have interest in the Ordinary Shares in which Standard Gas has interest.

Note 3: The 12,910,000 Ordinary Shares are held by Mr. Lin Dongliang beneficially.

董事於股份、相關股份及債權證中擁 有之權益及淡倉(續)

附註1:該等股份由Titan Gas持有,其由Titan Gas Holdings控制81.20% 權益,而後者由Standard Gas Capital Limited(「Standard Gas」)擁有35.13%、 IDG-Accel China Capital II L.P.(「IDG-Accel Capital II L.P.])及IDG-Accel China Capital II Investors L.P.(「IDG-Accel Investors II L.P.])(統 稱為「IDG基金])擁有49.14%、王靜波先生(「王 先生」)擁有8.05%、金世旗國際控股股份有限公 司(「金世旗」)擁有6.87%、Zhang Weiwei擁有 0.73%及Bryce Wayne Lee擁有0.08%。根據證券及期貨條例,Titan Gas Holdings、Standard Gas及IDG基金被視為於Titan Gas擁有實益權益 的普通股中擁有權益。

> Standard Gas、王先生及金世旗已就行使彼等於 Titan Gas Holdings之股東權利訂立一致行動安 排,以達致更有效之決策流程。根據該安排, Standard Gas、金世旗及王先生同意於就Titan Gas Holdings業務之主要行動表決時相互達成一 致,而Standard Gas、王先生及金世旗各自將於彼 等各自行使於Titan Gas Holdings之投票權前就 Titan Gas Holdings之重大事項相互協商及達成協 議,惟王先生將在Standard Gas、王先生及金世旗 不能達成共識時有一票決定性投票權並將擁有最 終決定權。根據證券及期貨條例,王先生被視為 於Titan Gas擁有權益的普通股中擁有權益。

附註2: Standard Gas已發行投票權股份全部由Blazing Success Limited (「**Blazing Success**」)持有,而後 者由劉知海先生全資擁有。Blazing Success已發 出授權委託書予Standard Gas之董事會(成員包括 王先生、林棟梁先生及熊曉鴿先生)。根據證券及 期貨條例,熊曉鴿先生及林棟樑先生各自被視為 於Standard Gas擁有權益的普通股中擁有權益。

附註3: 12,910,000股普通股由林棟梁先生實益擁有。

DIRECTORS' INTERESTS AND SHORT POSITIONS IN SHARES, UNDERLYING SHARES AND DEBENTURES (continued)

Save as disclosed above, as at 31 March 2022, none of the Directors or chief executives of the Company had an interest or short position in the shares, underlying shares or debentures of the Company or any of its associated corporations that was required to be recorded in the register required to be kept by the Company pursuant to Section 352 of the SFO, or as otherwise notified to the Company and the Stock Exchange pursuant to the Model Code.

DIRECTORS' RIGHTS TO ACQUIRE SHARES OR DEBENTURES

Save as disclosed in the section headed "Directors' Interests and Short Positions in Shares and Underlying Shares" above, at no time during FY2021 were rights to acquire benefits by means of the acquisition of shares in or debentures of the Company granted to any Directors or their respective spouse or children under 18 years of age, or were any such rights exercised by them; or was the Company, its holding company, or any of its fellow subsidiaries or subsidiaries a party to any arrangement to enable the Directors to acquire such rights in any other body corporate.

董事於股份、相關股份及債權證中擁 有之權益及淡倉(續)

除上文披露者外,於二零二二年三月三十一 日,本公司董事或最高行政人員概無於本公司 或其任何相聯法團之股份、相關股份或債權證 中,擁有記錄於本公司根據證券及期貨條例第 352條規定須存置之登記冊或根據標準守則須 另行知會本公司及聯交所之權益或淡倉。

董事購入股份或債權證之權利

除上文「董事於股份及相關股份中擁有之權益 及淡倉」一節披露者外,於二零二一財年任何 時間,概無任何董事或彼等各自之配偶或18 歲以下的子女獲授任何藉購入本公司股份或債 權證而獲益之權利,或已行使任何該等權利, 而本公司、其控股公司或其任何同系附屬公司 或附屬公司亦無作出任何安排,致令董事可自 任何其他法人團體獲得該等權利。

SUBSTANTIAL SHAREHOLDERS' AND OTHER PERSON'S INTERESTS IN SHARES AND UNDERLYING SHARES OF THE COMPANY

As at 31 March 2022, the following interests in the issued share capital and underlying shares of the Company were recorded in the register of interests required to be kept by the Company under Section 336 of the SFO:

主要股東及其他人士於本公司股份及 相關股份之權益

於二零二二年三月三十一日,於本公司已發行 股本及相關股份之以下權益記錄於本公司根據 證券及期貨條例第336條規定須存置之權益登 記冊:

		Number of Ordinary Shares	Percentage of the
	Capacity/	or underlying Ordinary Shares	Company's issued Ordinary Shares
Name	Nature of interest	(Note 1)	(Note 2)
		普通股或相關	佔本公司已發行
		普通股數目	普通股百分比
名稱/姓名	身份/權益性質	(附註1)	(附註2)
MO Tian Quan (Note 3)	Interest of controlled corporations	379,507,486 (L)	5.02%
莫天全(附註3)	受控法團權益	(Note 3)	
		(附註3)	
Titan Gas Technology Investment	Beneficial owner	3,089,677,466 (L)	40.84%
Limited (Note 4)	實益擁有人	(Note 4)	
Titan Gas Technology Investment Limited(附註4)		(附註4)	
Titan Gas Technology Holdings	Interest of a controlled corporation	3,089,677,466 (L)	40.84%
Limited (Note 4)	受控法團權益	(Note 4)	
Titan Gas Technology Holdings Limited(附註4)		(附註4)	
Standard Gas Capital Limited	Interest of controlled corporations	3,089,677,466 (L)	40.84%
(Notes 4 and 5)	受控法團權益	(Notes 4 and 5)	
Standard Gas Capital Limited (附註4、5)		(附註4、5)	
Kingsbury International Holdings	Interest of controlled corporations	3,089,677,466 (L)	40.84%
Co., Ltd. (金世旗國際控股股份	受控法團權益	(Notes 4 and 5)	
有限公司) (Notes 4 and 5)		(附註4、5)	
金世旗國際控股股份有限公司 (附註4、5)			
IDG-Accel China Capital GP II	Interest of controlled corporations	3,089,677,466 (L)	40.84%
Associates Ltd. (Note 6)	受控法團權益	(Note 6)	
IDG-Accel China Capital GP II		(附註6)	
Associates Ltd.(附註6)			

SUBSTANTIAL SHAREHOLDERS' AND OTHER PERSON'S INTERESTS IN SHARES AND UNDERLYING SHARES OF THE COMPANY

主要股東及其他人士於本公司股份及 相關股份之權益(續)

(continued)

Name 名稱/姓名	Capacity/ Nature of interest 身份/權益性質	Number of Ordinary Shares or underlying Ordinary Shares (Note 1) 普通股或相關 普通股數目 (附註 1)	Percentage of the Company's issued Ordinary Shares (Note 2) 佔本公司已發行 普通股百分比 (附註2)
IDG-Accel China Capital II Associates L.P. (Note 7) IDG-Accel China Capital II Associates L.P. (附註7)	Interest of controlled corporations 受控法團權益	3,089,677,466 (L) (Note 7) (附註7)	40.84%
IDG-Accel China Capital II L.P. (Note 7) IDG-Accel China Capital II L.P.(附註7)	Interest of controlled corporations 受控法團權益	3,089,677,466 (L) (Note 7) (附註7)	40.84%
HO Chi Sing (Note 8) 何志成(附註8)	Interest of controlled corporations 受控法團權益	3,101,177,466 (L) (Notes 4, 6, 8) (附註4、6、8)	41.00%
ZHOU Quan (Note 8) 周全(附註8)	Interest of controlled corporations 受控法團權益	3,101,177,466 (L) (Notes 5, 7, 9) (附註5、7、9)	41.00%
LUO Yuping 羅玉平	Interest of controlled corporations 受控法團權益	3,089,677,466 (L) (Notes 4, 5, 9) (附註4、5、9)	40.84%
Foxconn Technology Co., Ltd 鴻準精密工業股份有限公司	Interest of controlled corporations 受控法團權益	1,485,000,000 (L) (Note 10) (附註10)	19.63%
Q-Run Holding Ltd. Q-Run Holding Ltd.	Interest of controlled corporations 受控法團權益	1,188,000,000 (L) (Note 10) (附註10)	15.71%
	Beneficial owner 實益擁有人	297,000,000 (L) (Note 10) (附註10)	3.93%

SUBSTANTIAL SHAREHOLDERS' AND OTHER PERSON'S INTERESTS IN SHARES AND UNDERLYING SHARES OF THE COMPANY

主要股東及其他人士於本公司股份及 相關股份之權益(續)

(continued)

	me 稱∕姓名	Capacity/ Nature of interest 身份/權益性質		Number of Ordinary Shares or underlying Ordinary Shares (Note 1) 普通股或相關 普通股數目 (附註 1)	Percentage of the Company's issued Ordinary Shares (Note 2) 佔本公司已發行 普通股百分比 (附註2)
	ow Lake China Master Fund, Ltd. ow Lake China Master Fund, Ltd.	Beneficial owner 實益擁有人		757,500,000 (L) (Note 11) (附註 11)	10.01%
	ow Lake China Offshore Fund, Ltd. ow Lake China Offshore Fund, Ltd.	Interest of controlled corporation 受控法團權益	ns	757,500,000 (L) (Note 11) (附註11)	10.01%
	ow Lake Capital (HK) Limited ow Lake Capital (HK) Limited	Investment manager 投資管理人		963,984,000 (L) (Note 12) (附註12)	12.74%
	A Sean 自銘	Interest of controlled corporation 受控法團權益	ns	963,984,000 (L) (Note 12) (附註12)	12.74%
Notes	S:		附註	:	
1.	 In the above table, the information on the companies in which the interests are held, the capacity/nature of such interests and the number of Ordinary Shares or underlying Ordinary Shares is based on information available on the website of the Stock Exchange (http://www.hkexnews.hk/). The percentage of such Ordinary Shares or underlying Ordinary Shares in the issued Ordinary Shares is calculated with reference to the number of issued Ordinary Shares of the Company as at 31 March 2022 and is for reference only. 		在上表中,有關持有權益的公司的資料,該等權益 的身份/性質以及普通股或相關普通股的數目乃根 據聯交所網站(http://www.hkexnews.hk/)上可得的 資料。該等普通股或相關普通股佔已發行普通股的 百分比乃參考本公司於二零二二年三月三十一日已 發行普通股數目計算,僅供參考。		
2.	The letter "L" represents the individual's lo underlying Ordinary Shares.	ng position in the Ordinary Shares or	2.	字母「L」指個人於普通原	股或相關普通股的好倉。
3.	Mr. Mo Tianquan (" Mr. Mo ") has control ove Enterprises Limited. Tanisca Investments Ordinary Shares, while Upsky Enterprises Ordinary Shares. Under the SFO, Mr. Mo is d Shares in which Tanisca and Upsky Enterprise	Limited has interest in 344,754,077 Limited has interest in 34,753,409 eemed to have interest in the Ordinary	3.	Enterprises Limited Investments Limited於 有權益,而Upsky Enter 股普通股中擁有權益。	生 」 控 制Tanisca及Upsky 之100% 權 益。Tanisca 344,754,077股 普通股中擁 prises Limited於34,753,409 根據證券及期貨條例,莫先 Jpsky Enterprises Limited擁 灌益。

SUBSTANTIAL SHAREHOLDERS' AND OTHER PERSON'S INTERESTS IN SHARES AND UNDERLYING SHARES OF THE COMPANY

(continued)

Notes: (continued)

- 4. Titan Gas is controlled as to 81.20% by Titan Gas Holdings, which is in turn controlled as to 35.13% by Standard Gas, 49.14% by the IDG Funds, 8.05% by Mr. Wang, 6.87% by Kingsbury, 0.73% by Zhang Weiwei and 0.08% by Bryce Wayne Lee. Under the SFO, Titan Gas Holdings, Standard Gas and IDG Funds are deemed to have interest in the 3,089,677,466 Ordinary Shares in which Titan Gas has beneficial interest. As at 31 March 2022, Mr. Wang, Mr. Lin Dongliang and Mr. Shong Hugo are directors of Titan Gas Holdings.
- 5. Standard Gas, Mr. Wang and Kingsbury have entered into an acting in concert arrangement for the purpose of facilitating a more efficient decision making process in connection with the exercise of their shareholders' rights in Titan Gas Holdings pursuant to which, Standard Gas, Kingsbury and Mr. Wang agreed to align with each other in respect of the voting of major actions in respect of Titan Gas Holdings' business and each of Standard Gas, Mr. Wang and Kingsbury will consult with each other and reach agreement on material matters of Titan Gas Holdings before it/he exercises its/his respective voting rights in Titan Gas Holdings, provided that Mr. Wang will have a casting vote and will have the final decision making power in the event that a consensus cannot be reached among Standard Gas, Mr. Wang and Kingsbury. The Ordinary Shares in which Mr. Wang has interest are 3,089,677,466 Ordinary Shares in which Titan Gas has beneficial interest.
- The IDG Funds is under the control of its ultimate general partner, IDG-Accel China Capital GP II Associates Ltd. ("IDG-Accel Ultimate GP"). Under the SFO, IDG-Accel Ultimate GP is deemed to have interest in the Ordinary Shares in which the IDG Funds have interest.
- IDG-Accel China Capital II Associates L.P. has control over IDG-Accel Capital II L.P. Under the SFO, IDG-Accel China Capital II Associates L.P. is deemed to have interest in the Ordinary Shares in which IDG-Accel Capital II L.P. has beneficial interest.
- 8. Ho Chi Sing and Zhou Quan are directors of IDG-Accel Ultimate GP and are responsible for decision-making matters relating to the IDG Funds and their investments, and hence control the exercise of voting rights to the shares that the IDG Funds hold in Titan Gas Holdings. Therefore they are deemed to have interest in the Ordinary Shares in which IDG-Accel Ultimate GP has interest.

主要股東及其他人士於本公司股份及 相關股份之權益(續)

附註:(續)

- Titan Gas由Titan Gas Holdings控制81.20% 權益, 而後者由Standard Gas控制35.13% 權益、由IDG基 金控制49.14% 權益、由王先生控制8.05% 權益、 由金世旗控制6.87% 權益、由Zhang Weiwei控制 0.73% 權益及由Bryce Wayne Lee控制0.08% 權益。 根據證券及期貨條例,Titan Gas Holdings、 Standard Gas及IDG基金被視為於Titan Gas擁有實 益權益的3,089,677,466股普通股中擁有權益。於二 零二二年三月三十一日,王先生、林棟梁先生及熊 曉鴿先生為Titan Gas Holdings 的董事。
- 5. Standard Gas、王先生及金世旗已就行使彼等於 Titan Gas Holdings之股東權利訂立一致行動安排, 以達致更有效之決策流程。根據該安排,Standard Gas、金世旗及王先生同意於就Titan Gas Holdings 業務之主要行動表決時相互達成一致,而Standard Gas、王先生及金世旗各自將於彼等各自行使於 Titan Gas Holdings之投票權前就Titan Gas Holdings 之重大事項相互協商及達成協議,惟王先生將在 Standard Gas、王先生及金世旗不能達成共識時有 一票決定性投票權並將擁有最終決定權。王先生擁 有權益的普通股為Titan Gas擁有實益權益的 3,089,677,466股普通股。
- IDG基金受其最終普通合夥人IDG-Accel China Capital GP II Associates Ltd. (「IDG-Accel Ultimate GP」) 控制。根據證券及期貨條例,IDG-Accel Ultimate GP被視為於IDG基金擁有權益的普通股中 擁有權益。
- IDG-Accel China Capital II Associates L.P.控制IDG-Accel Capital II L.P.。根據證券及期貨條例,IDG-Accel China Capital II Associates L.P.被視為於IDG-Accel Capital II L.P.擁有實益權益的普通股中擁有權 益。
- 何志成及周全為IDG-Accel Ultimate GP的董事及負 責有關IDG基金及其投資的決策事宜,故此控制IDG 基金所持Titan Gas Holdings股份投票權的行使。因 此,彼等被視為於IDG-Accel Ultimate GP擁有權益 的普通股中擁有權益。

SUBSTANTIAL SHAREHOLDERS' AND OTHER PERSON'S INTERESTS IN SHARES AND UNDERLYING SHARES OF THE COMPANY

(continued)

Notes: (continued)

- Kingsbury is controlled as to 74.8% by Luo Yuping. By virtue of the acting in concert arrangement referred to in Note 5, Luo Yuping is deemed to have interest in the Ordinary Shares in which Titan Gas Holdings has interest.
- Foxconn Technology Co., Ltd. has control over Q-Run Holding Ltd., which in turn has direct and indirect controls of 297,000,000 Ordinary Shares and 1,188,000,000 Ordinary Shares, respectively. Under the SFO, Foxconn Technology Co., Ltd. is deemed to have all the interest in the Ordinary Shares in which Q-Run Holding Ltd. has interest.
- 11. Pursuant to the form of disclosure of interests field by Snow Lake China Offshore Fund, Ltd. on 30 March 2022, Snow Lake China Master Fund, Ltd. is 86.46% controlled by Snow Lake China Offshore Fund, Ltd.. Under the SFO, Snow Lake China Offshore Fund, Ltd. is deemed to have interest in 757,500,000 Ordinary Shares in which Snow Lake China Master Fund, Ltd. has beneficial interest.
- 12. Snow Lake Capital (HK) Limited is the investment manager of three entities holding Ordinary Shares. MA Sean is the controlling shareholder of Snow Lake Capital (HK) Limited. Under the SFO, Snow Lake Capital (HK) Limited and MA Sean are deemed to have interest in the Ordinary Shares that such entities have beneficial interest.

Save as disclosed above, as at 31 March 2022, no person, other than the Directors or chief executives of the Company, whose interests are set out in the section "Directors' Interests and Short Positions in Shares, Underlying Shares and Debentures" above, had an interest or short position in the shares or underlying shares of the Company that was recorded in the register of interests required to be kept by the Company pursuant to Section 336 of the SFO.

主要股東及其他人士於本公司股份及 相關股份之權益(續)

附註:(續)

- 9. 金世旗由羅玉平控制74.8% 權益。由於附註5所述 的一致行動安排,羅玉平被視為於Titan Gas Holdings擁有權益的普通股中擁有權益。
- 10. 鴻準精密工業股份有限公司控制Q-Run Holding Ltd.,後者分別直接及間接控制297,000,000股普通 股及1,188,000,000股普通股。根據證券及期貨條 例,鴻準精密工業股份有限公司被視為於Q-Run Holding Ltd.擁有權益的全部普通股中擁有權益。
- 根據Snow Lake China Offshore Fund, Ltd.於二零 二二年三月三十日提交的權益披露文件, Snow Lake China Master Fund, Ltd.由Snow Lake China Offshore Fund, Ltd.控制86.46%權益。根據證券及 期貨條例, Snow Lake China Offshore Fund, Ltd.被 視為於Snow Lake China Master Fund, Ltd.擁有實 益權益的757,500,000股普通股中擁有權益。
- Snow Lake Capital (HK) Limited為持有普通股的三 個實體的投資經理。馬自銘為Snow Lake Capital (HK) Limited的控股股東。根據證券及期貨條例, Snow Lake Capital (HK) Limited及馬自銘被視為於 該等實體擁有實益權益的普通股中擁有權益。

除上文披露者外,於二零二二年三月三十一 日,除本公司之董事或主要行政人員(其權益 載於上文「董事於股份、相關股份及債權證中 擁有之權益及淡倉」一節)外,概無任何人士 於本公司之股份或相關股份中擁有記錄於本公 司根據證券及期貨條例第336條規定須存置之 權益登記冊內之權益或淡倉。

DIRECTORS' INTERESTS IN A COMPETING BUSINESS

During FY2021, none of the Directors or their respective associates had engaged in or had any interest in any business which competes or may compete with the business of the Company.

PERMITTED INDEMNITY PROVISION

The Bye-laws provide that the Directors shall be indemnified and secured harmless out of the assets and profits of the Company from and against all actions, costs, charges, losses, damages and expenses which they shall or may incur or sustain by or by reason of any act done, concurred in or omitted in or about the execution of their duty; provided that this indemnity shall not extend to any matter in respect of any fraud or dishonesty which may attach to any of the Directors.

A Directors' liability insurance is in place to protect the Directors against potential costs and liabilities arising from claims brought against the Directors.

CONFIRMATION OF INDEPENDENCE

The Company has received from each of the independent nonexecutive Directors an annual confirmation of independence pursuant to Rule 3.13 of the Listing Rules and considers all the independent non-executive Directors to be independent.

CORPORATE GOVERNANCE

A report on the principal corporate governance practices adopted by the Company is set out on pages 126 to 145 of this annual report.

SUFFICIENCY OF PUBLIC FLOAT

As at the date of this annual report, based on information that is publicly available to the Company and within the knowledge of the Directors, the Company has maintained the prescribed public float under the Listing Rules.

SHARE OPTION SCHEME

The Company did not adopt any share option scheme. However, the Company may consider to adopt one subject to compliance with the Listing Rules.

董事於競爭業務中之權益

於二零二一財年,概無董事或其各自聯繫人已 從事與本公司業務競爭或可能競爭的任何業 務,或於有關業務擁有任何權益。

獲准彌償條文

公司細則規定,董事可從本公司之資產及溢利 中獲得彌償及保障,免責就履行職務作出、同 意或遺漏作出任何行動而將會或可能產生或蒙 受,或因此而將會或可能產生或蒙受之一切法 律行動、費用、支出、損失、損害賠償及開 支,惟有關彌償保證不得伸延至可能與任何董 事有關之任何欺詐或不誠實事宜。

本公司設有董事責任保險,以為董事就來自向 董事提出申索的潛在成本及責任提供保障。

獨立確認書

本公司已收到各獨立非執行董事根據上市規則 第3.13條發出之年度獨立確認書,並認為所有 獨立非執行董事均為獨立人士。

企業管治

本公司所採用的主要企業管治常規的報告載於 本年報第126頁至145頁。

足夠之公眾持股量

於本年報日期,根據本公司可獲得之公開資料 及就董事所知,本公司具備上市規則規定的公 眾持股量。

購股權計劃

本公司並未採納任何購股權計劃。然而,本公 司或會考慮根據上市規則採納一項購股權計 劃。

ENVIRONMENTAL POLICY AND PERFORMANCE

Details of the environmental policy and performance of the Company and its subsidiaries are set out in the Environmental, Social and Governance Report on pages 146 to 224 of this annual report.

RELATIONSHIPS WITH EMPLOYEES, SUPPLIERS AND CUSTOMERS

Details of the relationships of the Company and its subsidiaries with employees, suppliers and customers are set out in the Environmental, Social and Governance Report on pages 146 to 224 of this annual report.

COMPLIANCE WITH LAWS AND REGULATIONS

In FY2021, as far as the Company is aware, there was no material breach of or non-compliance with applicable laws, rules and regulations by the Company and its subsidiaries that have significant impact on their businesses and operations.

AUDITORS

Pursuant to the resolution passed at the annual general meeting of the Company on 20 August 2021, the Company re-appointed KPMG as the auditor of the Company. The proposal of re-appointing KPMG as the auditor of the Company will be put forward at the forthcoming AGM.

The Company has not changed its auditor for FY2019 to FY2021.

PROFESSIONAL TAX ADVICE RECOMMENDED

If the Shareholders are unsure about the taxation implications of purchasing, holdings, disposing of, dealing in, or the exercise of any rights in relation to, the shares of the Company, they are advised to consult an expert.

環境政策及表現

本公司及其附屬公司環境政策及表現的詳情載 於本年報第146頁至224頁的環境、社會及管 治報告。

與僱員、供應商及客戶之關係

本公司及其附屬公司與僱員、供應商及客戶之 關係的詳情載於本年報第146頁至224頁的環 境、社會及管治報告。

遵守法律及法規

於二零二一財年,就本公司所知,本公司及其 附屬公司概無嚴重違反或不遵守適用法律、規 則及法規而對其業務及營運構成重大影響。

核數師

根據二零二一年八月二十日於本公司股東週年 大會上通過的決議案,本公司續聘畢馬威會計 師事務所為本公司核數師。續聘畢馬威會計師 事務所為本公司核數師的議案將提交應屆股東 週年大會審議。

於二零一九財年至二零二一財年,本公司概無 更換其核數師。

專業稅務意見建議

如果股東對購買、持有、處置及買賣本公司股 份或行使其任何有關權利的税務影響有任何疑 問,建議諮詢專家。

NON-COMPETITION DEED

As disclosed in the RTO Circular, each of the Controlling Shareholders (as defined in the RTO Circular) and Lin Dongliang (together, the "**Covenantors**") have entered into a Non-Competition Deed (as defined in the RTO Circular) in favour of the Company (for itself and for the benefit of its subsidiaries). With reference to the RTO Circular, the Company organised a working meeting with the Covenantors in which the Company reviewed their business portfolios and considered that there was no opportunity to operate a Restricted Business (as defined in the RTO Circular).

The Company has received confirmations from each of the Covenantors on full compliance with the Non-Competition Deed for FY2021. The independent non-executive Directors have reviewed the confirmations provided by the Covenantors, and concluded that each of the Covenantors complied with the relevant terms of the Non-Competition Deed for FY2021.

ON BEHALF OF THE BOARD

不競爭契據

如RTO通函所披露,各控股股東(定義見RTO 通函)及林棟梁(統稱為「契諾人」)已以本公司 (就其本身及其附屬公司利益)為受益人訂立不 競爭契據(定義見RTO通函)。經參考RTO通 函,本公司與契諾人舉行工作會議,本公司於 會上檢討彼等的業務組合及認為並無經營受限 制業務(定義見RTO通函)的商機。

本公司已收到各契諾人於二零二一財年全面遵 守不競爭契據的確認書。獨立非執行董事已審 閲契諾人提供的確認書,並得出結論,各契諾 人於二零二一財年遵守不競爭契據的相關條 款。

代表董事會

Wang Jingbo

Chairman

Hong Kong 29 June 2022 *主席* **王靜波**

香港 二零二二年六月二十九日

CONTRACTUAL ARRANGEMENTS 合約安排

Weipin operates the mobility services platform through contractual arrangements. For details, please refer to the announcements of the Company dated 26 June 2020, 22 September 2020 and 25 September 2020.

With effect from 21 June 2021, the Company no longer controls the majority voting right of the board of directors of Weipin, and the financial statements of Weipin have then ceased to be consolidated into that of the Company. For details, please refer to the announcements of the Company dated 21 June 2021.

PRC LAWS AND REGULATIONS RELATING TO FOREIGN OWNERSHIP RESTRICTIONS

Foreign investment activities in the PRC are mainly governed by the Special Administrative Measures (Negative List) for the Access of Foreign Investment (2021 Version) (《外商投資准入特別管理措施(負面 清單) (2021年版)》) (the "**Negative List**"), which was promulgated by the National Development and Reform Commission of the PRC and the Ministry of Commerce of the PRC. The Negative List specifies the requirements for the market entry of foreign investment, such as requirements in equity ownership and senior management. Industries not included in the Negative List shall be regulated pursuant to the principle of equal treatment of domestic and foreign investment.

Hangzhou Shandian Chuxing Technology Co., Ltd.* (杭州閃電出行科技 有限公司) (the "**Onshore Holdco 1**"), Hangzhou Junshuo Technology Co., Ltd.* (杭州 鈞 碩 科 技 有 限 公 司) (the "**Onshore Holdco 2**", together with the Onshore Holdco 1, collectively referred to as the "**Onshore Holdcos**") and their respective subsidiaries (together with the Onshore Holdcos, collectively referred to as the "**Consolidated Affiliated Entities**") provide value-added telecommunications services through the online ride-hailing platform, including on-line drivers application and community services such as on-line chatting (the "**Relevant Business**"). As confirmed by the Company's PRC legal advisor (the "**PRC Legal Advisor**"), the Relevant Business falls under the scope of the Negative List and foreign investors are restricted from holding more than 50% equity interests in companies providing such services. Weipin透過合約安排運營出行服務平台。有關 詳情,請參閱本公司日期為二零二零年六月 二十六日、二零二零年九月二十二日及二零二 零年九月二十五日之公告。

自二零二一年六月二十一日起,本公司不再控 制Weipin董事會的大多數表決權,而Weipin 的財務報表隨後不再合併到本公司的財務報 表。有關詳情,請參閱本公司日期為二零二一 年六月二十一日之公告。

有關限制外資所有權的中國法律法規

在中國境內的外商投資活動主要受《外商投資 准入特別管理措施(負面清單)(2021年版)》 (「負面清單」)規管,負面清單由中國國家發展 和改革委員會及中國商務部公佈。負面清單訂 明外資的市場准入規定,如股權要求和高級管 理人員要求。對未列入負面清單的行業,按照 內外資一致原則實施管理。

杭州閃電出行科技有限公司(「境內控股公司 1」)、杭州鈞碩科技有限公司(「境內控股公司 2」,連同境內控股公司1統稱為「境內控股公 司」)及彼等各自的附屬公司(連同境內控股公 司統稱為「綜合聯屬實體」)透過網約車平台提 供網上司機應用程序及在線社區服務(如網上 聊天)等增值電信服務(「相關業務」)。經本公 司的中國法律顧問(「中國法律顧問」)確認,相 關業務屬負面清單範圍,境外投資者不得持有 提供此類服務的公司50%以上的股權。

PRC LAWS AND REGULATIONS RELATING TO FOREIGN OWNERSHIP RESTRICTIONS (continued)

The provision of internet information services in the PRC is mainly regulated by the Administrative Measures on Internet Information Services (《互聯網信息服務管理辦法》), according to which a provider of Operational Internet Information Services (as defined therein) is required to obtain an ICP License. According to interview and consultation with the competent PRC authorities of telecommunications administration (the "**Competent Authorities**") which approve applications for the operation of Operational Internet Information Services, the Consolidated Affiliated Entities which operate the Relevant Business shall hold ICP Licenses, and Weipin, a subsidiary of the Company and the holding company of its mobility service business, currently is practically unable to obtain an ICP License through any sino-foreign equity joint venture or wholly-owned foreign investment entity, in particular in Zhejiang Province where the Onshore Holdcos are incorporated and registered.

Qualification Requirements Under the FITE Regulations

According to the Regulations for the Administration of Foreign-Invested Telecommunications Enterprises (《外商投資電信企業管理規 定》) (the "**FITE Regulations**") promulgated by the State Council of the PRC, foreign investors are not allowed to hold more than 50% of the equity interests in a company providing value-added telecommunications services. In addition, a foreign investor who invests in a value-added telecommunications business in the PRC must possess prior experience in operating value-added telecommunications business and a proven track record of business operations overseas (the "**Qualification Requirements**"). Currently none of the applicable PRC laws, regulations or rules provides clear guidance or interpretation on the Qualification Requirements. According to the interview and consultation with the Competent Authorities, there is no clear guidance about how a foreign investor could meet the Qualification Requirements.

有關限制外資所有權的中國法律法規 (續)

在中國提供互聯網信息服務主要受《互聯網信 息服務管理辦法》規管,據此,經營性互聯網 信息服務提供者(定義見互聯網管理辦法)須獲 得ICP許可證。根據與負責審批營運經營性互 聯網信息服務申請的中國電信管理主管部門 (「主管部門」)的面談及諮詢,經營相關業務的 綜合聯屬實體應持有ICP許可證。本公司之附 屬公司及其出行服務業務的控股公司Weipin 目前實際上無法通過任何中外合資或外商獨資 投資實體獲得ICP許可證,特別是在境內控股 公司註冊成立及登記的浙江省。

FITE 規定下的資格要求

根據中國國務院頒佈的《外商投資電信企業管理規定》(「FITE規定」),在提供增值電信服務的公司中,外國投資者不得持有超過50%的股權。此外,在中國投資增值電信業務的外國投資者,必須具備經營增值電信業務的經驗以及在海外經營業務的良好往績記錄(「資格要求」)。目前尚無適用的中國法律、法規或規則對資格要求作出明確的指導或解釋。根據與主管部門的面談及諮詢,對於外國投資者如何才能達到資格要求,目前尚無明確的指導。

CONTRACTUAL ARRANGEMENTS 合約安排

PRC LAWS AND REGULATIONS RELATING TO FOREIGN OWNERSHIP RESTRICTIONS (continued) Qualification Requirements Under the FITE Regulations

(continued)

Despite the lack of clear guidance or interpretation on the Qualification Requirements, the Company has been gradually building up its track record of overseas telecommunications business operations for the purposes of being qualified, as early as possible, to acquire the entire equity interests in the Onshore Holdcos or any of the Consolidated Affiliated Entities when the relevant PRC laws allow foreign investors to invest and to hold any equity interests in enterprises which engage in the value-added telecommunications business. For the purposes of meeting the Qualification Requirements, the Company, through Triple Talents Limited ("**Triple Talents**"), its wholly-owned subsidiary and an indirect offshore holding company of the Consolidated Affiliated Entities, has established and accumulated overseas operation experience, for example:

- Triple Talents has obtained a domain name in Hong Kong and will set up a website in Hong Kong to help overseas investors better understand its products and business. Triple Talents can also capture and analyse overseas user data through this website;
- (ii) Triple Talents has researched on further development of overseas mobility business and potential investments in relevant overseas companies, and formed preliminary research results;
- (iii) Triple Talents has engaged an industry expert as its Strategic Director in charge of its operation of mobility business at home and abroad; and
- (iv) certain related parties of the Company have invested in companies that are actively engaged in value-added telecommunications businesses.

In the interview and consultation with the Competent Authorities, they confirmed that such steps may be generally deemed to be one of the factors to prove that the Qualification Requirements are fulfilled, subject to a substantive examination by the relevant authorities of telecommunication administration in accordance with the approval procedures under PRC laws and regulations. The PRC Legal Advisor is of the opinion that the steps taken by the Company are reasonable and appropriate to demonstrate compliance with the Qualification Requirements.

有關限制外資所有權的中國法律法規 (續) *FITE 規定下的資格要求*(續)

儘管尚無關於資格要求的明確指導或解釋,本 公司已逐步建立其海外電信業務經營往績記 錄,以便在中國相關法律允許外國投資者投資 及參股涉及增值電信業務的企業時能取得資 格,盡早收購境內控股公司或任何綜合聯屬實 體的全部股權。為符合資格要求,本公司通過 Triple Talents Limited(「**Triple Talents**」) (其全資附屬公司及綜合聯屬實體的間接境外 控股公司)建立並累積海外運營經驗,如:

- (i) Triple Talents已取得香港的域名,並將 在香港設立網站,以便海外投資者更好 地了解其產品及業務。Triple Talents亦 可通過該網站獲取及分析海外用戶數據;
- (ii) Triple Talents對海外出行業務的進一步 發展及對相關海外公司的潛在投資進行 了研究,並形成了初步的研究成果;
- (iii) Triple Talents已聘請行業專家擔任戰略 總監,負責國內外出行業務的運營;及
- (iv) 本公司的若干關聯方已投資活躍於增值 電信業務領域的公司。

經與主管部門進行面談及諮詢後,彼等確認該 等步驟通常可被視為證明符合資格要求的因素 之一,惟須經相關電信管理部門根據中國法律 法規的審批程序進行實質性審查。中國法律顧 問認為,本公司所採取的步驟可合理及適當地 證明符合資格要求。

PRC LAWS AND REGULATIONS RELATING TO FOREIGN OWNERSHIP RESTRICTIONS (continued) The Foreign Investment Law

On 1 January 2020, the Foreign Investment Law (外 商 投 資 法) (the "FIL") and the Regulations for Implementation of the Foreign Investment Law of the People's Republic of China (the "Implementation Regulations") came into effect and, replace the previous laws regulating foreign investment in PRC, namely, the Sinoforeign Equity Joint Venture Enterprise Law, the Sino-foreign Cooperative Joint Venture Enterprise Law and the Wholly Foreigninvested Enterprise Law, together with their implementation rules and ancillary regulations. The FIL and its Implementation Regulations embody an expected regulatory trend in PRC to rationalize its foreign investment regulatory regime in line with prevailing international practice and the legislative efforts to unify the corporate legal requirements for both foreign and domestic investments.

The FIL does not explicitly stipulate the contractual arrangements as a form of foreign investment. The FIL does not mention concepts including "de facto control" and "controlling through contractual arrangements" nor does it specify the regulation on controlling through contractual arrangements. Furthermore, the FIL does not specifically stipulate rules on the Relevant Businesses. Instead, the FIL stipulates that "foreign investors invest in PRC through any other methods under laws, administrative regulations, or provisions prescribed by the State Council", which leaves leeway for future laws, administrative regulations or provisions promulgated by the State Council to provide for contractual arrangements as a method of foreign investment. On 26 December 2019, the Supreme People's Court issued the Interpretations on Certain Issues Regarding the Applicable of Foreign Investment Law ("FIL Interpretations"), which came into effect on 1 January 2020. In accordance with the FIL Interpretations, where a party concerned claims an investment agreement to be invalid on the basis that it is for an investment in the prohibited or restricted industries under the negative list and violates the restrictions set out therein, the courts should support such claim. In addition, the FIL does not specify what actions shall be taken with respect to the existing companies with contractual arrangements, whether or not these companies are controlled by PRC entities and/or citizens.

Therefore, there are possibilities that future laws, administrative regulations or provisions of the State Council may stipulate contractual arrangements as a way of foreign investment, and then whether the contractual arrangements will be recognized as foreign investment, whether the contractual arrangements will be deemed to be in violation of the foreign investment access requirements and how the contractual arrangements will be handled are uncertain.

有關限制外資所有權的中國法律法規 (續)

外商投資法

於二零二零年一月一日,《外商投資法》(「**外商** 投資法」)及《中華人民共和國外商投資法實施 條例》(「實施條例」)開始施行,並取代以往規 範中國外商投資的法律(即《中外合資經營企 業法》、《中外合作經營企業法》及《外商獨資企 業法》及其實施細則和配套法規)。外商投資法 及其實施條例體現了中國根據國際通行慣例理 順其外商投資監管制度的預期監管趨勢,彰顯 了其在統一外商投資與境內投資的企業法律規 定方面作出的立法努力。

外商投資法並無明確規定合約安排屬外商投資 形式,並無提及「實際控制」、「以合約安排控 制」等概念,亦無就以合約安排控制作出明確 規定。此外,外商投資法並無就相關業務作出 特別規定。相反,外商投資法規定「外國投資 者在中國境內進行的投資活動包括法律、行政 法規或者國務院規定的任何其他方式的投 資」,這為未來法律、行政法規或國務院頒佈 的規定將合約安排列為外商投資方式留有政策 餘地。二零一九年十二月二十六日,最高人民 法院發佈《關於適用外商投資法若干問題的解 釋》(「**外商投資法解釋**」),自二零二零年一月 一日起施行。根據外商投資法解釋,當事人以 相關投資涉及負面清單下的禁止或限制領域且 違反相關限制性准入特別管理措施為由主張投 資合同無效的,人民法院應予支持。此外,外 商投資法並無明確規定應就現有合約安排的公 司採取何種行動,不論該等公司是否由中國實 體及/或公民控制。

因此,未來法律、行政法規或國務院規定有可 能會將合約安排列為外商投資方式,但合約安 排屆時是否會被認定為外商投資,合約安排是 否被視為違反外商投資准入規定及如何處理合 約安排的問題目前尚不確定。

SUMMARY OF THE CONTRACTUAL ARRANGEMENTS

In order to comply with the PRC laws and regulations, Hangzhou Bolu Technology Co., Ltd.* (杭州伯廬科技有限公司) (the "**WFOE**"), a wholly-owned subsidiary of Weipin, the Onshore Holdcos, the registered shareholders of the Onshore Holdco 1 (the "**Registered Shareholders 1**") and the registered shareholders of the Onshore Holdco 2 (the "**Original Registered Shareholder 2**") have entered into a series of contractual arrangements (the "**Contractual Arrangements**"). Pursuant to the Contractual Arrangements, Weipin obtained effective control over, and received all the economic benefits generated by, the business operated by the Consolidated Affiliated Entities. Accordingly, through the Contractual Arrangements, the Consolidated Affiliated Entities' results of operations, assets and liabilities, and cash flows were consolidated into the Company's financial statements.

As disclosed in the announcement of the Company dated 22 September 2020, after careful consideration, the Company has replaced Original Registered Shareholder 2 with two PRC nationals as the registered shareholders of the Onshore Holdco 2 (the "New Registered Shareholders 2", together with the Registered Shareholders 1, collectively referred to as the "Registered Shareholders"). The New Registered Shareholders 2 have entered into the same agreements under the Contractual Arrangements with the WFOE and the Onshore Holdco 2, as previously entered into by the Original Registered Shareholder 2, with their respective spouse signing a spousal consent letter. The relevant agreements under the Contractual Arrangements entered into among the Original Registered Shareholder 2, the WFOE and the Onshore Holdco 2 have been terminated concurrently. Pursuant to the Contractual Arrangements (as amended), Weipin continues to obtain effective control over, and received all the economic benefits generated by, the business operated by the Consolidated Affiliated Entities. Accordingly, through the Contractual Arrangements (as amended), the Consolidated Affiliated Entities' results of operations, assets and liabilities, and cash flows were consolidated into the Company's financial statements before 21 June 2021.

合約安排概要

為遵守中國法律及法規,Weipin的全資附屬公 司杭州伯廬科技有限公司(「**外商獨資企業**」)、 境內控股公司、境內控股公司1的登記股東 (「登記股東1」)及境內控股公司2的登記股東 (「原登記股東2」)已訂立一系列合約安排(「**合** 約安排」)。根據合約安排,Weipin已取得綜合 聯屬實體所經營業務的實際控制權及其業務產 生的所有經濟利益。因此,透過合約安排,綜 合聯屬實體的經營業績、資產及負債以及現金 流量均於本公司的財務報表內綜合入賬。

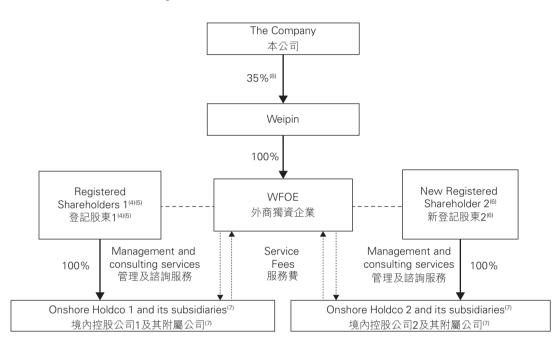
誠如本公司日期為二零二零年九月二十二日之 公告所披露,經過認真考慮,本公司已派兩名 中國公民代替原登記股東2作為境內控股公司 2的登記股東(「**新登記股東2**」, 連同登記股東 1統稱為「登記股東」)。新登記股東2已與外商 獨資企業和境內控股公司2簽訂了合約安排下 的協議,與原登記股東2先前所簽訂的協議相 同,其各自的配偶簽署了一份配偶同意書。原 登記股東2,外商獨資企業和境內控股公司2 之間訂立的合約安排下的相關協議已同時終 止。根據合約安排(經修訂),Weipin持續取得 綜合聯屬實體所經營業務的實際控制權及其業 務產生的所有經濟利益。因此,透過合約安排 (經修訂),綜合聯屬實體的經營業績、資產及 負債以及現金流量於二零二一年六月二十一日 前均於本公司的財務報表內綜合入賬。

ARRANGEMENTS (continued)

The following simplified diagram illustrates the flow of economic benefits from the Consolidated Affiliated Entities to the Company stipulated under the Contractual Arrangements (as amended):

合約安排概要(續)

下列簡圖説明根據合約安排(經修訂)所訂明的 綜合聯屬實體對本公司的經濟利益流向:



CONTRACTUAL ARRANGEMENTS 合約安排

SUMMARY OF THE CONTRACTUAL

ARRANGEMENTS (continued)

Notes:

- (1) "-------" denotes direct legal and beneficial ownership in equity interests.
- (2) ".....►" denotes contractual relationship.
- (3) "----" denotes the control by the WFOE over the Registered Shareholders and the Onshore Holdcos through (i) powers of attorney to exercise all shareholders' rights in the Onshore Holdcos, (ii) exclusive options to acquire all or part of the equity interests in the Onshore Holdcos, (iii) exclusive options to acquire all or part of the assets used in business operation of the Onshore Holdcos, and (iv) equity pledges over the equity interests in the Onshore Holdcos.
- (4) Registered Shareholders 1 refer to the registered shareholders of the Onshore Holdco 1, namely, (i) Hangzhou Juezi, a PRC company which holds 35% of the equity interests of Onshore Holdco 1; and (ii) Ms. Gao Fang, a PRC national who holds 65% of the equity interests of Onshore Holdco 1.
- (5) Hanghozu Juezi is directly owned as to 70% and 30% respectively by Mr. Wang Gang (the "Beneficial Owner 1") and Ms. Sun Xiaohong (the "Beneficial Owner 2"). Beneficial Owner 1 is an individual who holds 35% of equity interests in Weipin through investment vehicles controlled by him. Beneficial Owner 1 is a director and a substantial shareholder of Weipin, and Beneficial Owner 2 is his spouse. Thus, each of Beneficial Owner 1 and Beneficial Owner 2 constitutes a connected person of the Company at the subsidiary level.
- (6) New Registered Shareholders 2 refer to the registered shareholders of the Onshore Holdco 2, i.e., two PRC nationals, Mr. Wang Tao and Mr. Zhou Changjiang, who each holds 60% and 40% of the equity interests of Onshore Holdco 2, respectively. Mr. Wang Tao is a supervisor of a subsidiary of the Onshore Holdco 2, and Mr. Zhou Changjiang is the legal representative of a branch of the Onshore Holdco 2. Neither of the New Registered Shareholders 2 is a connected person of the Company.
- (7) In terms of business operation, Onshore Holdco 1 and its subsidiaries, and Onshore Holdco 2 and its subsidiaries, each focus on working with a different major partner which provides passenger demand for the mobility service platform. The Registered Shareholders have also been determined for the convenience of business operations of the Onshore Holdcos and their subsidiaries.
- (8) The Company indirectly holds 35% of equity interests in Weipin through a subsidiary and effectively controlled 35.5% of Weipin's shares from an accounting perspective. The Company ceased to consolidate the financial results of Weipin into the financial statements of the Company after the Company lost control on the board and any decision-making process of Weipin on 21 June 2021.

合約安排概要(續)

附註:

- (1) 「→→」指股權中的直接法律及實益擁有權。
- (2) 「-----▶」指合約關係。
- (3) 「----」指外商獨資企業通過以下文件來控制登記股東和境內控股公司:(i)行使境內控股公司所有股東權利的授權書,(ii)收購境內控股公司全部或部分股權的獨家購買權,(iii)收購境內控股公司業務經營所用全部或部分資產的獨家購買權,及(iv)境內控股公司股權的質押。
- (4) 登記股東1指境內控股公司1的登記股東,即(i)杭州 覺資,一間持有境內控股公司1之35%股權的中國 公司:及(ii)高芳女士,一位持有境內控股公司1之 65%股權的中國公民。
- (5) 杭州覺資由王剛先生(「實益所有人1」)及孫曉紅女 士(「實益所有人2」)分別直接擁有70%和30%的權 益。實益擁有人1是通過其控制的投資工具持有 Weipin 35%股權的個人。實益擁有人1是Weipin的 董事兼主要股東,實益擁有人2是其配偶。因此,實 益擁有人1和實益擁有人2各自構成本公司在附屬公 司級別的關連人士。
- (6) 新登記股東2是指境內控股公司2的登記股東,即兩 名中國公民王濤先生和周常獎先生,其分別持有境 內控股公司2的60%和40%的股權。王濤先生是境 內控股公司2附屬公司的監事,周常獎先生是境內 控股公司2分支機構的法定代表人。新登記股東2均 不是本公司的關連人士。
- (7) 就業務營運而言,境內控股公司1及其附屬公司,以 及境內控股公司2及其附屬公司,各自均專注於與 向乘客提供出行服務平台的不同主要業務夥伴合作。 登記股東的確定同時方便了境內控股公司及其附屬 公司的業務運營。
- (8) 本公司通過附屬公司間接持有Weipin 35%的股權, 從會計角度考慮實際控制Weipin 35.5%的股份。本 公司於二零二一年六月二十一日不再擁有Weipin董 事會及任何決策過程的控制權後,Weipin之財務業 績不再綜合併入本公司的財務報表。

SUMMARY OF THE CONTRACTUAL ARRANGEMENTS (continued)

The Company is of the view that the Contractual Arrangements (as amended) are narrowly tailored because it is currently not feasible for the Company to apply for an ICP License through a sino-foreign equity joint venture or wholly-owned foreign investment entity structure and the Company is therefore required to carry out its mobility services business involving value-added telecommunications service businesses through the Contractual Arrangements. A brief description of the specific agreements that comprise the Contractual Arrangements (as amended) entered into by each of the WFOE, the Onshore Holdcos and relevant Registered Shareholders is set out as follows:

Exclusive Business Cooperation Agreements

Under the exclusive business cooperation agreement entered into between the Onshore Holdco 1 and the WFOE on 15 November 2019 (as amended and supplemented by the supplemental agreements dated 15 November 2019 and 7 July 2020), and the exclusive business cooperation agreement entered into among the Onshore Holdco 2, the WFOE and New Registered Shareholders 2 on 17 August 2020 (collectively, the "Exclusive Business Cooperation Agreements"), in exchange for a guarterly service fee, the Onshore Holdcos agreed to engage the WFOE as each of their exclusive provider of technical support, consultation and other services, including the use of any relevant software legally owned by the WFOE; development, maintenance and updating of software in respect of the Onshore Holdcos' business; design, installation, daily management, maintenance and updating of network systems, hardware and database; providing technical support and staff training services to relevant employers of the Onshore Holdcos; providing assistance in consultancy, collection and research of technology and market information (excluding the market research business that wholly foreign-owned enterprises are prohibited from conducting under the PRC laws); providing business management consultation; providing marketing and promotional services; providing customer order management and customer services; leasing of equipment or properties; and other relevant services requested by the Onshore Holdcos from time to time to the extent permitted under the PRC laws

合約安排概要(續)

本公司認為, 合約安排(經修訂)乃量身訂造, 因為目前本公司通過中外合資企業或外商獨資 實體架構而申請ICP許可證並不可行, 因此, 本公司須透過合約安排從事涉及增值電信服務 業務的出行服務業務。外商獨資企業、境內控 股公司及有關登記股東各自所訂合約安排(經 修訂)包括的各項具體協議簡要説明如下:

獨家業務合作協議

根據境內控股公司1與外商獨資企業於二零 一九年十一月十五日訂立的獨家業務合作協議 (經日期為二零一九年十一月十五日及二零二 零年七月七日的補充協議修訂及補充)及境內 控股公司2、外商獨資企業及新登記股東2於 二零二零年八月十七日訂立的獨家業務合作協 議(統稱「**獨家業務合作協議**」),為獲得季度 服務費,境內控股公司同意委聘外商獨資企業 為彼等各自之技術支持、諮詢及其他服務的獨 家提供商,包括使用外商獨資企業合法擁有的 任何相關軟件;有關境內控股公司業務軟件的 研發、維護及升級;網絡系統、硬件設備及數 據庫的設計、安裝和日常管理、維護及更新; 向境內控股公司相關僱主提供技術支持和員工 培訓服務;提供技術及市場信息諮詢、收集和 研究方面的協助(不包括中國法律禁止外商獨 資企業從事的市場調查業務);提供企業管理 諮詢;提供市場營銷和推廣服務;提供客戶訂 單管理和客戶服務;設備或物業出租;及境內 控股公司在中國法律許可範圍內不時要求的其 他相關服務。

ARRANGEMENTS (continued)

Exclusive Business Cooperation Agreements (continued)

Under the Exclusive Business Cooperation Agreements, the service fee shall consist of 100% of the total consolidated profit of the Onshore Holdcos, after the deduction of any accumulated deficit of the Consolidated Affiliated Entities in respect of the preceding financial year(s), operating costs, expenses, taxes and other statutory contributions and subject to any necessary adjustment by the WFOE.

Exclusive Equity Option Agreements

Under the exclusive equity option agreement entered into among the Onshore Holdco 1, the WFOE and the Registered Shareholders 1 on 15 November 2019 (as amended and supplemented by the supplemental agreement dated 7 July 2020) and the exclusive equity option agreement entered into among Onshore Holdco 2, the WFOE and the New Registered Shareholders 2 on 17 August 2020 (collectively, the "Exclusive Equity Option Agreements"), the Registered Shareholders irrevocably grant an exclusive option to the WFOE, its designated person or the assignee of the rights under the Exclusive Equity Option Agreements to acquire any or all of their respective equity interests in the Onshore Holdcos in whole or in part at any time and from time to time for a nominal price of RMB1, unless the relevant government authorities or the PRC laws request that another amount be used as the purchase price, in which case the purchase price shall be the lowest amount under such request. The Exclusive Equity Option Agreements shall remain effective unless the WFOE decides to terminate them and notifies the other parties.

合約安排概要(續)

獨家業務合作協議(續)

根據獨家業務合作協議,服務費應包括境內控 股公司全部綜合溢利總額(經扣除上一財政年 度綜合聯屬實體的任何累計虧損、經營成本、 開支、税項及其他法定供款)並可由外商獨資 企業作出任何必要調整。

獨家股權購買權協議

根據境內控股公司1、外商獨資企業及登記股 東1於二零一九年十一月十五日訂立的獨家股 權購買權協議(經日期為二零二零年七月七日 的補充協議修訂及補充)以及境內控股公司2、 外商獨資企業及新登記股東2於二零二零年八 月十七日訂立的獨家股權購買權協議(統稱為 「**獨家股權購買權協議」**),登記股東不可撤銷 地向外商獨資企業、其指定人士或獨家股權購 買權協議項下權利的受讓人授出獨家購買權, 以隨時及不時按名義價格人民幣1元(除非相 關政府機關或中國法律要求使用其他金額作為 購買價,於該情況下購買價為有關要求下的最 低金額)全部或部分收購彼等各自於境內控股 公司的任何或全部股權。獨家股權購買權協議 將持續有效,直至外商獨資企業決定終止並通 知其他訂約方。

ARRANGEMENTS (continued)

Exclusive Assets Option Agreements

Under the exclusive assets option agreement entered into among the WFOE, the Registered Shareholders 1 and the Onshore Holdco 1 on 15 November 2019 (as amended and supplemented by the supplemental agreement dated 7 July 2020) and the exclusive assets option agreement entered into among the Onshore Holdco 2, the WFOE and the New Registered Shareholders 2 on 17 August 2020 (collectively, the "Exclusive Assets Option Agreements"), the Registered Shareholders irrevocably grant an exclusive option to the WFOE, its designated person or the assignee of the rights under the Exclusive Assets Option Agreements to acquire all the used and useful assets in the business operation held by the Onshore Holdcos, including but not limited to tangible and intangible assets used in business operation, real estates, machines, facilities, equipment and parts, intellectual property rights, technical knowhow, lists of clients and suppliers and all the items and equity interests that will enable the WFOE to operate the mobility services business. The nominal consideration for the assets acquisition is RMB1, unless the relevant government authorities or the PRC laws request that another amount be used as the purchase price, in which case the purchase price shall be the lowest amount under such request. The Exclusive Assets Option Agreements shall remain effective unless the WFOE decide to terminate them and notifies the other parties.

合約安排概要(續)

獨家資產購買權協議

根據外商獨資企業、登記股東1及境內控股公 司1於二零一九年十一月十五日訂立的獨家資 產購買權協議(經日期為二零二零年七月七日 的補充協議修訂及補充)以及境內控股公司2、 外商獨資企業及新登記股東2於二零二零年八 月十七日訂立的獨家資產購買權協議(統稱為 「獨家資產購買權協議」),登記股東不可撤回 地向外商獨資企業、其指定人士或獨家資產購 買權協議下的權利受讓人授出獨家購買權,以 收購境內控股公司所持有於其業務營運中所用 及可用的全部資產,包括但不限於業務營運中 所用的有形及無形資產、不動產、機器、設 備、儀器及零件、知識產權、技術訣竅、客戶 及供應商名單以及使外商獨資企業能夠經營出 行服務業務的全部物品及股權。資產收購的名 義代價為人民幣1元(除非相關政府機關或中 國法律要求使用其他金額作為購買價,於該情 況下購買價為有關要求下的最低金額)。獨家 資產購買權協議將持續有效,直至外商獨資企 業決定終止並通知其他訂約方。

ARRANGEMENTS (continued)

Equity Pledge Agreements

Under the equity pledge agreement entered into among the WFOE, the Registered Shareholders 1, the Onshore Holdco 1 and its subsidiaries on 15 November 2019 (as amended and supplemented by the supplemental agreement dated 7 July 2020) and the equity pledge agreement entered into among the Onshore Holdco 2, WFOE and the New Registered Shareholders 2 on 17 August 2020 (collectively, the "Equity Pledge Agreements"), the Registered Shareholders agreed to pledge all their respective equity interests in the Onshore Holdcos that they own, and the Onshore Holdco 1 and its subsidiary agreed to pledge all their respective equity interests in their subsidiaries, including any interest or dividend paid for the shares, to the WFOE as a security interest to guarantee the performance of contractual obligations and the payment of outstanding debts. The equity pledge in respect of the Onshore Holdcos and the relevant subsidiaries takes effect upon the completion of registration with the relevant administration for market regulation and shall remain valid until after all the contractual obligations of the Registered Shareholders and the Onshore Holdcos under the relevant Contractual Arrangements have been fully performed and all the outstanding debts of the Registered Shareholders and the Onshore Holdcos under the relevant Contractual Arrangements have been fully paid.

合約安排概要(續)

股權質押協議

根據外商獨資企業、登記股東1、境內控股公 司1及其附屬公司於二零一九年十一月十五日 訂立的股權質押協議(經日期為二零二零年七 月七日的補充協議修訂及補充)以及境內控股 公司2、外商獨資企業及新登記股東2於二零 二零年八月十七日訂立的股權質押協議(統稱 為「股權質押協議」),登記股東同意將各自於 境內控股公司擁有的全部股權,而境內控股公 司1及其附屬公司同意將各自於彼等附屬公司 中持有的全部股權(包括就股份派付之任何利 息或股息)質押予外商獨資企業,作為擔保履 行合約責任及支付未償還債務的抵押權益。有 關境內控股公司及相關附屬公司的股權質押自 相關市場監督管理部門完成登記之日起生效, 並將持續有效直至登記股東及境內控股公司於 相關合約安排下的合約責任獲全面履行以及登 記股東及境內控股公司於相關合約安排下的全 部未償還債務獲悉數支付為止。

ARRANGEMENTS (continued)

Powers of Attorney

Pursuant to the power of attorney executed by the Registered Shareholders 1 in connection with their rights in the Onshore Holdco 1 on 15 November 2019, the power of attorney executed by the Registered Shareholder 2 in connection with its rights in Onshore Holdco 2 on 17 August 2020, the shareholders' voting right entrustment agreement entered into among the WFOE, the Registered Shareholders 1 and the Onshore Holdco 1 on 15 November 2019 (as amended and supplemented by the supplemental agreement dated 7 July 2020), and the shareholders' voting right entrustment agreement entered into among the Onshore Holdco 2. WFOE and the New Registered Shareholders 2 on 17 April 2020 (as amended and supplemented by the supplemental agreement dated 7 July 2020) (collectively, the "Powers of Attorney"), the Registered Shareholders irrevocably appointed the WFOE and its successor(s) as their attorneys-in-fact to exercise on their behalf, and agreed and undertook not to exercise any and all right that they have in respect of their equity interests in the Onshore Holdcos. The Powers of Attorney shall remain effective for so long as each Registered Shareholder holds equity interest in the relevant Onshore Holdcos.

Spouse Undertaking

The spouse of the individual Registered Shareholders, where applicable, signed a letter of consent on 13 November 2019 and 17 August 2020 to the effect and confirm, among others, that: (i) the individual Registered Shareholder's existing and future equity interests in Onshore Holdco 1 do not fall within the scope of communal properties of him and his spouse; (ii) he will fully assist with the performance of the Contractual Arrangements at any time; and (iii) he unconditionally and irrevocably waives any right or benefits on such equity interests and assets in accordance with applicable laws and confirms that he will not have any claim on such equity interests and assets.

合約安排概要(續)

授權書

根據登記股東1就其於境內控股公司1之權益 而於二零一九年十一月十五日簽立之授權書, 登記股東2就其於境內控股公司2之權益而於 二零二零年八月十七日簽立之授權書,外商獨 資企業、登記股東1及境內控股公司1於二零 一九年十一月十五日簽立的股東表決權委託協 議(經日期為二零二零年七月七日的補充協議 修訂及補充),及境內控股公司2、外商獨資企 業及新登記股東2於二零二零年四月十七日簽 立的股東表決權委託協議(經日期為二零二零 年七月七日的補充協議修訂及補充)(統稱為 「授權書」),登記股東不可撤回地委任外商獨 資企業及其繼承人作為其實際代理人以代其行 使,且同意及承諾不會行使彼等就所持境內控 股公司的股權所擁有的任何及全部權利。只要 各登記股東於相關境內控股公司持有股權,授 權書將持續有效。

配偶承諾

個人登記股東的配偶(如適用)於二零一九年 十一月十三日及二零二零年八月十七日簽署一 份同意書,以(其中包括)訂明及確認(i)個人登 記股東於境內控股公司1的現有及未來股權不 屬於其與配偶之共同財產範圍:(ii)其將於任何 時候全力協助履行合約安排;及(iii)其根據適 用法律無條件及不可撤回地放棄任何與股權及 資產有關的權利或利益,並確認其將不會就該 等股權及資產提出任何申索。

ARRANGEMENTS (continued)

Confirmations from the Registered Shareholders

The individual Registered Shareholders, where applicable, has confirmed to the effect that in the event of her death, incapacity, divorce or any other event which causes her inability to exercise her rights as a shareholder of the respective Onshore Holdcos, she will take necessary actions to safeguard her interests in the respective Onshore Holdcos (together with any other interests therein) and her successors (including his/her spouse) will not claim any interests in the respective Onshore Holdcos (together with any other interests therein) to the effect that the Registered Shareholder's interests in the Onshore Holdcos shall not be affected.

Save as disclosed above, there were no other new contractual arrangements entered into, renewed and/or reproduced between the Company, its subsidiaries and the Onshore Holdcos and/or Consolidated Affiliated Entities since the adoption of the Contractual Arrangements to the date of this annual report. There was no material change in the Contractual Arrangements and/or the circumstances under which they were adopted during the same period.

Since their adoption to the date of this annual report, none of the Contractual Arrangements had been unwound on the basis that none of the restrictions that led to the adoption of the Contractual Arrangements had been removed.

The revenue of the Onshore Holdcos and their respective subsidiaries amounted to HK\$751.2 million for FY2021. On 21 June 2021, the Company lost control on the board and any decision-making process of Weipin and ceased to consolidate the financial results of Weipin into the financial statements of the Company. Therefore, no asset of Onshore Holdcos was consolidated into the financial statements at 31 March 2022.

合約安排概要(續)

登記股東確認

個人登記股東(倘適用)已確認,倘其身故、無 行為能力、離婚或任何其他事件導致無法作為 各境內控股公司的股東行使其權利,會採取必 要措施保障所擁有各境內控股公司的權益(連 同其中的任何其他權益)且其繼承人(包括其配 偶)不會申索各境內控股公司的任何權益(連同 其中的任何其他權益)以使登記股東於境內控 股公司的權益不受影響。

除上文所披露者外,自採納合約安排起至本年 報日期,本公司、其附屬公司與境內控股公司 及/或綜合聯屬實體並無訂立、重續及/或複 製任何其他新合約安排。於同期,合約安排 及/或據以採納合約安排的情況並無發生重大 變動。

自其獲採納起至本年報日期,由於導致採納合約安排的限制並未消除,合約安排均無獲解除。

於二零二一財年,境內控股公司及彼等各自的 附屬公司的收入為751,200,000港元。於二零 二一年六月二十一日,本公司不再擁有Weipin 董事會及任何決策過程的控制權後,Weipin之 財務業績不再綜合併入本公司的財務報表。因 此,境內控股公司之資產不再綜合併入於二零 二二年三月三十一日之財務報表。

SUMMARY OF THE CONTRACTUAL ARRANGEMENTS (continued)

For details of the business activities of the Consolidated Affiliated Entities, please refer to the section "Weipin Investment" in "Business Review" of the "Management Discussion and Analysis" in this annual report. For details of the financial information and accounting treatment of the Consolidated Affiliated Entities, please refer to Note 12 to the consolidated financial statements in this annual report.

REASONS FOR ADOPTING THE CONTRACTUAL ARRANGEMENTS

The Consolidated Affiliated Entities conduct mobility services business involving value-added telecommunications service businesses, which are subject to foreign investment restrictions in accordance with the Negative List. After consultation with the PRC Legal Advisor, the Company determined that it was not viable for Weipin to hold the Consolidated Affiliated Entities directly through equity ownership. Instead, the Company decided that, in line with common practice in industries in the PRC subject to foreign investment restrictions, Weipin would gain effective control over, and receive all the economic benefits generated by the businesses currently operated by the Consolidated Affiliated Entities through the Contractual Arrangements between the WFOE, on the one hand, and the Consolidated Affiliated Entities and the Registered Shareholders, on the other hand.

RISKS RELATING TO THE CONTRACTUAL ARRANGEMENTS

These are the certain risks that are associated with the Contractual Arrangements, including:

- If the PRC government finds that the agreements that establish the structure for operating the Relevant Business do not comply with PRC laws and regulations, or if these regulations or their interpretations change in the future, the WFOE could be subject to severe penalties or be forced to relinquish its interests in those operations.
- Since the FIL remains relatively new, uncertainties exist with respect to the interpretation and implementation of the FIL and how it may impact the viability of the Company's current corporate structure, corporate governance and business operations.

合約安排概要(續)

有關綜合聯屬實體業務活動的詳情,請參閱本 年報「管理層討論及分析」的「業務回顧」中的 「Weipin投資」一節。有關綜合聯屬實體的財 務資料及會計處理的詳情,請參閱本年報綜合 財務報表附註12。

採納合約安排的理由

綜合聯屬實體從事涉及增值電信服務業務的出 行服務業務,根據負面清單,該等業務受到外 商投資限制。經諮詢中國法律顧問的意見後, 本公司確定Weipin透過股本所有權直接持有 綜合聯屬實體不可行。取而代之,本公司決 定,按照中國受限於外商投資限制的產業的慣 例,Weipin透過外商獨資企業(作為一方)與 綜合聯屬實體及登記股東(作為另一方)之間的 合約安排,獲取當前由綜合聯屬實體經營的業 務的實際控制權及其產生的所有經濟利益。

與合約安排有關的風險

存在與合約安排有關的若干風險,包括:

- 倘中國政府認為建立相關業務經營架構 的協議不符合中國法律及法規,或該等 法規或其詮釋日後出現變更,外商獨資 企業或遭嚴重處罰或被迫放棄有關經營 業務的權益。
- 由於外商投資法仍然相對較新,因此, 外商投資法的詮釋及實施以及其如何影響本公司當前公司架構、公司治理及業務運營可行性等方面存在不確定性。

RISKS RELATING TO THE CONTRACTUAL ARRANGEMENTS (continued)

- The Contractual Arrangements may not be as effective in providing operational control as direct ownership, and Registered Shareholders may fail to perform their obligations under the Contractual Arrangements.
- The WFOE may lose the ability to use, or otherwise benefit from, the licenses, approvals and assets held by the Onshore Holdcos, which could render it unable to conduct some or all of its business operations and constrain its growth.
- The Contractual Arrangements may be subject to scrutiny by the tax authorities in China. Any adjustment of related party transaction pricing could lead to additional taxes, and therefore could substantially reduce its consolidated profit and the value of the Shareholders' investment.
- The equity holders, directors and executive officers of the Onshore Holdcos may have potential conflicts of interest with the Company.
- Certain of the terms of the Contractual Arrangements may not be enforceable under PRC laws.
- If the WFOE exercises the option to acquire equity interests under the Exclusive Equity Option Agreements or the option to acquire assets under the Exclusive Assets Option Agreements, the ownership transfer may subject the WFOE to certain limitations and substantial costs.

與合約安排有關的風險(續)

- 在提供經營控制權方面合約安排未必如 直接擁有權一樣有效,以及登記股東可 能不會履行彼等於合約安排下的責任。
- 外商獨資企業可能喪失使用或以其他方 式受益於境內控股公司所持許可證、批 准及資產的能力,可能導致其無法進行 部分或全部業務經營並限制其增長。
- 合約安排可能須接受中國税務部門審 查。關聯方交易定價的任何調整或會導 致額外税項,因而可能大幅降低其綜合 溢利及股東投資價值。
- 境內控股公司的權益持有人、董事及主 要行政人員可能與本公司有潛在利益衝 突。
- 合約安排的若干條款可能無法根據中國
 法律強制執行。
- 倘外商獨資企業根據獨家股權購買權協 議行使購買權購買股權或根據獨家資產 購買權協議行使購買權購買資產,有關 所有權轉讓可能令外商獨資企業面臨若 干限制及重大費用。

CONTRACTUAL ARRANGEMENTS 合約安排

RISKS RELATING TO THE CONTRACTUAL ARRANGEMENTS (continued)

The Company has adopted measures to ensure the effective operation of the businesses of the Company and its subsidiaries with the implementation of the Contractual Arrangements and its compliance with the Contractual Arrangements, including:

Board Supervision

- Major issues arising from the implementation and compliance with the Contractual Arrangements or any regulatory enquiries from government authorities will be submitted to the Board, if necessary, for review and discussion on an occurrence basis;
- (ii) The Board will review the overall performance of and compliance with the Contractual Arrangements at least once a year;
- (iii) The Company will disclose the overall performance and compliance with the Contractual Arrangements in its annual reports; and
- (iv) The Company will engage external legal advisers or other professional advisers, if necessary, to assist the Board to review the implementation of the Contractual Arrangements, review the legal compliance of the WFOE and the Consolidated Affiliated Entities to deal with specific issues or matters arising from the Contractual Arrangements.

與合約安排有關的風險(續)

本公司已採取措施確保本公司及其附屬公司的 業務在實施合約安排後有效經營及遵守合約安 排,包括:

董事會監督

- (i) 實施及遵守合約安排產生的重大問題或來自政府機構的任何監管查詢將在發生後於必要時提交董事會審閱及討論;
- (ii) 董事會將至少每年審閱一次合約安排的 整體履行及遵守情況;
- (iii) 本公司將於其年報披露合約安排的整體 履行及遵守情況;及
- (iv) 本公司將聘請外部法律顧問或其他專業 顧問(如必要)協助董事會審閱合約安排 的實施、檢討外商獨資企業及綜合聯屬 實體應對合約安排所產生特定問題或事 宜的法律合規情況。

CONTRACTUAL ARRANGEMENTS 合約安排

RISKS RELATING TO THE CONTRACTUAL

ARRANGEMENTS (continued)

Management controls

- The Company will conduct monthly reviews on the operations of the Onshore Holdcos and check the monthly management accounts of the Onshore Holdcos;
- (ii) The Company will send a representative (the "Representative") to be actively involved in various aspects of the daily managerial and operational activities of the Onshore Holdcos;
- Upon receiving notification of any major events of the Onshore Holdcos, the Representative must report to the Board as soon as practicable;
- (iv) The chief financial officer of the Company (the "Chief Financial Officer") shall conduct regular site visits to the Onshore Holdcos and conduct personnel interviews quarterly and submit reports to the Board; and
- (v) All seals, chops, incorporation documents and all other legal documents of the Onshore Holdcos must be kept at the office of the WFOE.

Financial controls

- The Chief Financial Officer shall collect monthly management accounts, bank statements and cash balances and major operational data of the Onshore Holdcos for review. Upon discovery of any suspicious matters, the Chief Financial Officer must report to the Board;
- (ii) If the payment of the service fees from the Onshore Holdcos to the WFOE is delayed, the Chief Financial Officer must meet with the Registered Shareholders to investigate, and should report any suspicious matters to the Board. In extreme cases, the Registered Shareholder(s) will be removed and replaced;
- The Onshore Holdcos must submit copies of latest bank statements for every bank accounts of the Onshore Holdcos to the WFOE within 15 days after each month end; and
- (iv) The Onshore Holdcos must assist and facilitate the Company to conduct all on-site internal audit on the Onshore Holdcos if so required by the Company.

與合約安排有關的風險(續)

管理監控

- (i) 本公司將每月檢討境內控股公司的營運及檢查境內控股公司的每月管理賬目;
- (ii) 本公司將派出代表(「代表」),積極參與 境內控股公司日常管理及經營活動的各 個範疇;
- (iii) 於接獲境內控股公司發生任何重大事項的通知後,代表須於實際可行情況下盡快向董事會報告;
- (iv) 本公司首席財務官(「首席財務官」)將定 期實地視察境內控股公司,並每季進行 人員面談及向董事會提交相關報告;及
- (v) 境內控股公司的所有蓋章、印章、註冊 成立文件及所有其他法律文件必須存置 於外商獨資企業的辦事處。

財務監控

- (i) 首席財務官將每月收集境內控股公司的 管理賬目、銀行結單及現金結餘以及主 要營運數據,以供審閱。倘發現任何可 疑事件,首席財務官須向董事會匯報;
- (ii) 倘境內控股公司延遲向外商獨資企業支付服務費,首席財務官須與登記股東會面,以進行調查,並須向董事會報告任何可疑事件。在極端情況下,登記股東將被罷免及更換;
- (iii) 境內控股公司須於每月結束後十五日內 向外商獨資企業提交各境內控股公司銀 行賬戶的最新銀行結單副本;及
- (iv) 倘本公司要求,境內控股公司須協助及 促使本公司對境內控股公司進行所有現 場內部審核。

IDG ENERGY INVESTMENT LIMITED / Annual Report 2022

LISTING RULES IMPLICATIONS

The Registered Shareholders 1 are connected persons of the Company at the subsidiary level in the following manners:

- Hangzhou Juezi is an associate of Beneficial Owner 1, who is a director and a substantial shareholder of Weipin holding 35% equity interest of Weipin; and
- (ii) Ms. Gao Fang is a director of the Onshore Holdco 1.

Each of the Registered Shareholders 1 constitutes a connected person of the Company at the subsidiary level, so the transactions contemplated under those agreements entered into by the Registered Shareholders 1 under the Contractual Arrangements (as amended) (the "Onshore Holdco 1 Structured Contracts") constitute continuing connected transactions of the Company under Chapter 14A of the Listing Rules. Although the highest applicable percentage ratio in respect of such transactions is more than 5%, given that such transactions are (1) on normal commercial terms or better, (2) approved by the Board, and (3) confirmed by the independent non-executive Directors to be fair and reasonable, on normal commercial terms or better and in the interests of the Company and the Shareholders as a whole, pursuant to Rule 14A.101 of the Listing Rules, such transactions are exempt from the circular, independent financial advice and shareholders' approval requirements, and subject to the reporting, announcement and annual review requirements.

As disclosed in the notes to the diagram of the Contractual Arrangements (as amended) above, neither of the New Registered Shareholders 2 is a connected person of the Company pursuant to Chapter 14A of the Listing Rules, and therefore the transactions contemplated under the contractual arrangements in respect of the Onshore Holdco 2 do not constitute continuing connected transactions of the Company.

For details of the continuing connected transactions under the Contractual Arrangements, please refer to the announcements of the Company dated 26 June 2020, 22 September 2020 and 25 September 2020.

Weipin has ceased to be a subsidiary of the Company, and each of the Registered Shareholders 1 has ceased to be a connected person of the Company at the subsidiary level since 21 June 2021. As such, the transactions contemplated under the Onshore Holdco 1 Structured Contracts no longer constitute continuing connected transactions of the Company under Chapter 14A of the Listing Rules.

上市規則涵義

相關登記股東1按以下方式成為本公司於附屬 公司層面的關連人士:

- (i) 杭州覺資為實益擁有人1的聯繫人,實 益擁有人1為Weipin之董事及持有 Weipin之35%股權的主要股東;及
- (ii) 高芳女士為境內控股公司1的董事。

各登記股東1構成本公司於附屬公司層面的關 連人士,故此,登記股東1於合約安排(經修 訂)中所簽訂的協議下擬進行的交易(「境內控 股公司1結構性合約」)根據上市規則第14A章 構成本公司的持續關連交易。儘管有關交易的 最高適用百分比率超過5%,但鑒於有關交易 乃(1)按一般商業條款或更佳條款訂立,(2)經 董事會批准,及(3)經獨立非執行董事確認屬 公平合理、按一般商業條款或更佳條款訂立, 並符合本公司及股東的整體利益,故根據上市 規則第14A.101條,該等交易獲豁免遵守通 函、獨立財務意見及股東批准規定,但須遵守 申報、公告和年度審閱的要求。

誠如上文合約安排(經修訂)圖表之附註所披 露,根據上市規則第14A章,新登記股東2均 不是本公司的關連人士,因此,境內控股公司 2結構性合約項下擬進行的交易不構成公司的 持續關連交易。

有關合約安排項下的持續關連交易的詳情,請 參閱本公司日期為二零二零年六月二十六日、 二零二零年九月二十二日及二零二零年九月 二十五日的公告。

自二零二一年六月二十一日起,Weipin不再為 本公司的附屬公司,各登記股東1亦不再為本 公司於附屬公司層面的關連人士。故此,根據 上市規則第14A章,境內控股公司1結構性合 約項下擬進行的交易不再構成本公司的持續關 連交易。

CONTRACTUAL ARRANGEMENTS 合約安排

GRANT OF WAIVER

In respect of the continuing connected transactions contemplated under the Onshore Holdco 1 Structured Contracts, the Stock Exchange granted the Company a waiver from strict compliance with: (i) the requirement of limiting the term of the relevant agreements to three years or less under Rule 14A.52 of the Listing Rules and (ii) the requirement of setting an annual cap under Rule 14A.53 of the Listing Rules, for so long as the shares of the Company are listed on the Stock Exchange, subject to the conditions set out below:

- No change without independent non-executive Directors' approval;
- II. No material change without independent shareholders' approval;
- III. The Onshore Holdco 1 Structured Contracts shall continue to enable the Company and its subsidiaries to receive the economic benefits derived by the relevant Consolidated Affiliated Entities;
- IV. The Onshore Holdco 1 Structured Contracts may be renewed and/or reproduce (i) upon expiry or (ii) in relation to any existing, newly established or acquired wholly foreign-owned enterprise or operating company (including a branch company), engaging in the same business as that of the Company and its subsidiaries, without obtaining Shareholders' approval, on substantially the same terms and conditions as the Onshore Holdco 1 Structured Contracts; and
- V. The Company will disclose details relating to the Onshore Holdco 1 Structured Contracts on an ongoing basis.

授出豁免

1

就境內控股公司1結構性合約項下擬進行的持 續關連交易而言,聯交所向本公司授出豁免嚴 格遵守:(i)根據上市規則第14A.52條限制相 關協議年期至三年或以下的規定及(ii)根據上 市規則第14A.53條釐定交易年度上限的規定, 惟須本公司股份於聯交所上市,且遵守下列條 件:

- 未經獨立非執行董事批准不得變動;
- II. 未經獨立股東批准不得作出重大變動;
- III. 境內控股公司1結構性合約應會繼續使 本公司及其附屬公司收取來自相關綜合 聯屬實體的經濟利益;
- IV. 境內控股公司1結構性合約可(i)於屆滿時或(ii)就任何現有、新成立或收購從事 與本公司及其附屬公司相同業務的外商 獨資企業或營運公司(包括分公司),按 與境內控股公司1結構性合約大致相同 之條款及條件以及在並無取得股東批准 下續訂及/或複製;及
- V. 本公司將持續披露有關境內控股公司1 結構性合約之詳情。

CONTRACTUAL ARRANGEMENTS 合約安排

GRANT OF WAIVER (continued)

Review of the Continuing Connected Transactions by the Board and the Auditor of the Company

The Directors (including the independent non-executive Directors) have the reviewed the performance of the Onshore Holdco 1 Structured Contracts and confirmed that the relevant transactions have been entered into:

- in the ordinary and usual course of business of the Company and its subsidiaries;
- (2) on normal commercial terms or better; and
- (3) according to the Contractual Agreements governing them on terms that are fair and reasonable and in the interests of the Company's shareholders as a whole.

Our auditor has confirmed in a letter to the Board that nothing has come to their attention that causes them to believe the transactions carried out pursuant to the Onshore Holdco 1 Structured Contracts during FY2021:

- (i) have not been approved by the Board;
- (ii) were not, in all material respects, in accordance with the pricing policies of the Company and its subsidiaries;
- (iii) were not entered into, in all material respects, in accordance with the relevant agreement governing such transactions; and
- (iv) any dividends or other distributions have been made by Onshore Holdco 1 to the holder of its equity interest which are not otherwise subsequently assigned or transferred to the Company and its subsidiaries.

授出豁免(續) 董事會及本公司核數師審閱持續關連交易

董事(包括獨立非執行董事)已審閲境內控股公司1結構性合約的表現並確認相關交易乃:

- (1) 於本公司及其附屬公司的一般及日常業 務過程中訂立;
- (2) 按一般商業條款或更佳條款訂立;及
- (3) 根據規範相關交易的合約協議,按公平 合理且符合本公司股東的整體利益的條 款訂立。

核數師在致董事會函件中已確認彼等並無注意 到任何事項令彼等相信,於二零二一財年根據 境內控股公司1結構性合約進行的交易:

- (i) 未獲董事會批准;
- (ii) 在各重大方面不符合本公司及其附屬公司的定價政策;
- (iii) 在各重大方面未有根據規管有關交易的 相關協議訂立;及
- (iv) 境內控股公司1向其股權持有人分配任 何股息或作出其他分派,而該等分配隨 後並未以其他方式轉移或轉讓給本公司 及其附屬公司。

COMPLIANCE WITH THE CORPORATE GOVERNANCE CODE

The Company is committed to achieving high standards of corporate governance and has always recognised the importance of accountability, transparency and protection of Shareholders' interest in general. The Company has adopted the code provisions of the Corporate Governance Code (the "**CG Code**") set out in Appendix 14 to the Listing Rules as its own corporate governance policy, subject to amendments from time to time.

In the opinion of the Board, the Company had complied with all applicable code provisions of the CG Code throughout FY2021, except for the code provision C.2.1 (previous code provision A.2.1), which stipulates that the roles of chairman and chief executive should be separate and should not be performed by the same individual. During FY2021, Mr. Wang Jingbo was both the chairman of the Board and the Chief Executive Officer of the Company. The Board was of the opinion that such arrangement did not result in undue concentration of power and was conducive to the efficient formulation and implementation of the Company's strategies thus allowing the Company to develop its business more effectively.

As a commitment to retain high level of corporate governance and continuous efforts to comply with the Listing Rules, on 13 May 2022, Dr. Liu was appointed as the Chief Executive Officer of the Company, and Mr. Wang Jingbo ceased to act as the Chief Executive Officer of the Company on the same day. Therefore, the Company has complied with code provision C.2.1 of the CG Code since then.

遵守企業管治守則

本公司致力達致高水平企業管治,且一向深諳 責任承擔、透明性及保障股東整體利益之重要 性。本公司已採納上市規則附錄十四企業管治 守則(「**企業管治守則**」)之守則條文作為其自身 的企業管治政策,惟經不時修訂。

董事會認為,於二零二一財年,本公司一直遵 守企業管治守則之所有適用守則條文,惟守則 條文C.2.1(前守則條文A.2.1)除外,該條文規 定主席及首席執行官之角色須予分開,不應由 同一人擔任。於二零二一財年,王靜波先生兼 任董事會主席及本公司首席執行官。董事會認 為此安排不會導致權力過分集中,反而有助於 有效地制定及實施本公司之策略,協助本公司 更高效地發展其業務。

為實踐維持高水平企業管治及持續致力遵守上 市規則之承諾,於二零二二年五月十三日,劉 博士獲委任為本公司首席執行官,同日,王靜 波先生不再擔任本公司首席執行官。因此,本 公司自此已遵守企業管治守則之守則條文 C.2.1。

BUSINESS MODEL AND STRATEGY

The past year has been one of the most challenging periods for the Company. Although the economic recovery has brought about a rebound in oil and gas demand, control of the supply side to digest inventories, and oil and gas prices continue to rise, the trend of domestic and global low-carbonization is irreversible, countries strictly adhere to ESG, and the geopolitics of Russia and Ukraine have led European countries to accelerate their efforts to get rid of oil and gas and other routines energy, the uncertainty of running a traditional energy business has not gone away. As a result, clean energy demand has been proven resilient in comparison to fossil fuel demand, and the Company considers to pursue the investment strategy with decarbonization, other green asset opportunities which included but not limited to advanced manufacturing assets. In FY2021, the Company made substantial progress on the advanced manufacturing segment, including the investment in the Production Base setting up production lines for semiconductor and solar cell cleaning equipment. This allows the Company to tap into the very lucrative market segment leveraging on the knowledge, experience, business resources of the new management team for this business line.

The Company will continue to explore and evaluate new investment opportunities, covering its existing business sectors, including but not limited to the advanced manufacturing, with a view to maximizing its resources utilization and Shareholders' return.

Meanwhile, the Company shall continue to pay close attention to the market environment and consider potentially exiting its mature investments so as to seize opportunity and realize value.

業務模式與策略

過去的一年是本公司最具挑戰的一年。儘管經 濟復甦,油氣需求回彈,控制供給側清退庫 存,油氣價格持續上漲,國內外低碳化趨勢不 可逆轉,各國嚴格遵守ESG,俄烏地緣政治導 致歐洲國家加速擺脱油氣等常規能源,但經營 傳統能源業務的不確定性並未消失。因此,相 較化石燃料需求,清潔能源需求更能迅速劑 彈,本公司亦考慮採納減碳的投資策略及尋求 其他綠色資產機遇(包括但不限於先進製造 資產)。於二零二一財年,本公司在先進製造 建立半導體及太陽能電池清洗設備的生產線。 這使得本公司能夠利用新管理團隊於該業務領 域的知識、經驗及業務資源,挺進有利可圖的 市場領域。

本公司將繼續發掘及評估新的投資機會,涵蓋 現有業務領域(包括但不限於先進製造業),最 大限度地提高資源利用率,擴大股東回報。

同時,本公司將繼續密切關注市場環境,並可 能考慮退出成熟投資,抓住機遇,實現價值。

BOARD OF DIRECTORS

As at the date of this annual report, the Board comprises 7 Directors, including 2 executive Directors (Mr. Wang Jingbo (Chairman) and Mr. Liu Zhihai); 2 non-executive Directors (Mr. Lin Dongliang and Mr. Shong Hugo), and 3 independent non-executive Directors (Mr. Shi Cen, Ms. Ge Aiji, and Mr. Chau Shing Yim David). The biographical details of the Directors are set out in the section "Directors' and Senior Management's Biographies" on pages 75 to 82 of this annual report.

One of the independent non-executive Directors, Mr. Chau Shing Yim David, is a professional accountant and that is in compliance with the requirement of the Listing Rules. There are also 3 Board committees under the Board, which are the audit committee, the nomination committee and the remuneration committee of the Company.

The key responsibilities of the Board include, among other things, formulating the Company's overall strategies, setting management targets, regulating and reviewing internal controls, formulating the Company's corporate governance policy, supervising management's performance and ensuring adequacy of resources, qualifications, experience and training programs and budget of the financial staff, while the day-to-day operations and management of the Company are delegated by the Board to management.

In accordance with the Bye-laws, at each annual general meeting of the Company one-third of the Directors for the time being or, if the number of the Directors is not a multiple of three, the number nearest to but not less than one-third, shall retire from office by rotation, provided that every Director shall be subject to retirement by rotation at least once every three years.

董事會

於本年報日期,董事會由7名董事組成,包括 2名執行董事(王靜波先生(主席)及劉知海先 生)、2名非執行董事(林棟梁先生及熊曉鴿先 生)及3名獨立非執行董事(石岑先生、葛艾繼 女士及周承炎先生)。董事的簡介詳情載列於 本年報第75頁至82頁的「董事及高級管理人 員簡介」一節。

我們的獨立非執行董事之一周承炎先生為專業 會計師,符合上市規則的規定。董事會轄下亦 設有3個董事會委員會,即本公司的審核委員 會、提名委員會及薪酬委員會。

董事會之主要職責包括(其中包括)制定本公司 之整體策略、釐定管理目標、監管及檢討內部 控制、制定本公司之企業管治政策、監督管理 人員之表現並確保財務人員獲得充足資源、符 合資格、擁有足夠經驗及得到足夠培訓及預 算,而本公司之日常營運及管理則由董事會轉 授予管理人員。

根據公司細則,在每年之本公司股東週年大會 上,當時三分之一(如董事之數目並非三之倍 數,則最接近但不少於三分之一之數目)之董 事須輪席退任,惟每名董事均應至少每三年輪 席退任一次。

BOARD OF DIRECTORS (continued)

As at the date of this annual report, each of the executive Directors, non-executive Directors and independent non-executive Directors is appointed for a specific term of not more than 3 years and is subject to retirement by rotation and re-election at the Company's annual general meetings in accordance with the Bye-laws and the Listing Rules. At the forthcoming AGM, Mr. Wang Jingbo, Mr. Lin Dongliang and Mr. Shi Cen will retire from office by rotation. Mr. Shi, being eligible, will offer himself for re-election at the AGM. Mr. Wang and Mr. Lin will not offer themselves for re-election at the AGM in order to cooperate with the business development and strategy of the Company and focus their time and effort on other business commitments. To determine the independent non-executive Directors' independence, assessments are carried out upon appointment, annually and at any other time where the circumstances warrant reconsideration by the nomination committee of the Company (the "Nomination Committee"). The Company has received from each of the independent non-executive Directors an annual confirmation of independence pursuant to Rule 3.13 of the Listing Rules. The Board determined that all the independent non- executive Directors had met the requirements for independence as set out in Rule 3.13 of the Listing Rules.

Every newly appointed Director will be given an introduction so as to ensure that he/she has appropriate understanding of the Company's business and of his/her duties and responsibilities under the Listing Rules and the relevant statutory and regulatory requirements. The Directors may request the Company to provide independent professional advice at the Company's expense to discharge his/her duties to the Company. Directors' training is an ongoing process. During FY2021, the Company had provided all Directors with regular updates and presentations on changes and developments to the Company's business and to the legislative regulatory environments in which the Company and its subsidiaries operate. All Directors are also encouraged to attend relevant training courses at the Company's expense. All Directors are required to provide the Company with their training record during FY2021.

董事會(續)

於本年報日期,各執行董事、非執行董事及獨 立非執行董事按不超過三年之指定任期獲委 任,並須根據公司細則及上市規則在本公司之 股東週年大會上輪席退任及重選。於應屆股東 週年大會上,王靜波先生、林棟梁先生及石岑 先生將輪席退任。石岑先生符合資格且願意於 股東週年大會上重選連任。王先生及林先生不 會於股東週年大會上膺選連任,以配合本公司 之業務發展及策略,並將時間及精力集中於其 他工作安排。為確定獨立非執行董事之獨立 性,本公司於委任後、每年及於本公司提名委 員會(「提名委員會」)須重新考慮情況下之任何 其他時間進行評估。本公司已接獲各獨立非執 行董事根據上市規則第3.13條就獨立性作出之 年度確認書。董事會確定全體獨立非執行董事 均符合上市規則第3.13條所載之獨立性規定。

每名新任董事將獲安排簡介,以確保其能根據 上市規則以及相關法定及監管規定適當掌握本 公司之業務及其職責及責任。董事可要求本公 司提供獨立專業建議以履行其於本公司之職 責,費用概由本公司承擔。本公司持續開展董 事培訓。於二零二一財年,本公司已定期向全 體董事提供本公司業務變動與發展及本公司及 其附屬公司營運所處之法例監管環境之最新情 況及介紹。本公司亦鼓勵全體董事參加相關培 訓課程,費用概由本公司承擔。全體董事均須 向本公司提供彼等於二零二一財年所獲培訓之 記錄。

BOARD OF DIRECTORS (continued)

During FY2021, the Board has reviewed and monitored the training and continuous professional development of Directors and senior management. The Board has also reviewed and ensured compliance of the relevant legal and regulatory requirements, the code of conducts, the CG Code and the disclosure in this Corporate Governance Report.

The Directors acknowledge their responsibility for preparing the financial statements and ensuring that the financial statements are prepared as to give a true and fair view and on a going concern basis in accordance with the statutory requirements and applicable financial reporting standards.

Audit Committee

The audit committee of the Company (the "Audit Committee") currently comprises two independent non-executive Directors, namely Mr. Chau Shing Yim David (Chairman) and Mr. Shi Cen, and one non-executive Director, namely Mr. Lin Dongliang.

Under its terms of reference, the Audit Committee is required, among other things, to oversee the relationship with the independent auditor, to review the interim and annual consolidated financial statements, to monitor compliance with statutory and listing requirements, to ensure adequacy of resources, qualifications, experience and training programs and budget of the financial staff, and to oversee the Company's financial reporting system, risk management and internal control systems. The Audit Committee is also responsible for facilitating the risk assessment process and timely communication with the Board where appropriate, and ensuring key business and operational risks are properly identified and managed.

The terms of reference for the Audit Committee have been adopted in line with the CG Code. The written terms of reference of the Audit Committee are available on the websites of the Stock Exchange and the Company.

董事會(續)

於二零二一財年,董事會已檢討及監督董事及 高級管理人員之培訓及持續專業發展。董事會 亦已檢討及確保履行相關法例及監管規定、操 守守則、企業管治守則及本企業管治報告的披 露。

董事確認彼等負責編製財務報表,並確保財務 報表乃根據法定規定及適用財務報告準則按持 續營運基準編製,以作出真實而公平的反映。

審核委員會

本公司審核委員會(「**審核委員會**」)目前包括兩 位獨立非執行董事,即周承炎先生(主席)及石 岑先生,以及一位非執行董事,即林棟梁先 生。

根據審核委員會之職權範圍,審核委員會須 (其中包括)監察與獨立核數師之關係、審閱中 期及年度綜合財務報表、監察法定與上市規定 之遵守情況、確保財務人員獲得充足資源、符 合資格、擁有足夠經驗及得到足夠培訓及預 算,以及監督本公司之財務報告制度、風險管 理以及內部控制體系。審核委員會亦負責促進 風險評估過程及及時與董事會溝通(如有必 要),並確保關鍵業務及運營風險得到適當識 別及管理。

審核委員會之職權範圍已符合企業管治守則並 予以採納。審核委員會之書面職權範圍可於聯 交所及本公司網頁查閱。

BOARD OF DIRECTORS (continued)

Audit Committee (continued)

During FY2021, the Audit Committee, among other matters, reviewed interim/annual results and reports from the independent auditor regarding the audit on annual consolidated financial statements, discussed the risk management and internal control of the Company and its subsidiaries, and met with the independent auditor. The Audit Committee reviewed the scope, extent and effectiveness of risk management and internal control systems of the Company and its subsidiaries.

Nomination Committee

The Nomination Committee currently comprises two independent nonexecutive Directors, namely Ms. Ge Aiji (Chairman) and Mr. Shi Cen, and one executive Director, namely Mr. Wang Jingbo.

Under its terms of reference, the Nomination Committee is responsible for determining the policy for the nomination of Directors, identifying potential Directors and making recommendations to the Board on the appointment or re- appointment of Directors. Potential new Directors are selected on the basis of their qualifications, skills and experience which the Nomination Committee considers will make a positive contribution to the performance of the Board.

The terms of reference for the Nomination Committee have been adopted in line with the CG Code. The written terms of reference of the Nomination Committee are available on the websites of the Stock Exchange and the Company.

The Nomination Committee is also responsible for the review of the Board's diversity policy, considering factors including but not limited to gender, age, cultural and educational background, ethnicity, professional experience, skills, knowledge and length of service of Board members, reviewing the measurable objectives that the Board has set for implementing the Board's diversity policy, and monitoring the progress on achieving the measurable objectives.

董事會(續) **審核委員會**(續)

於二零二一財年,審核委員會(其中包括)審閲 了獨立核數師有關審核年度綜合財務報表作出 之中期/全年業績及報告,討論了本公司及其 附屬公司之風險管理及內部監控,並與獨立核 數師會面。審核委員會已檢討本公司及其附屬 公司風險管理及內部監控系統之範疇、規限與 效益。

提名委員會

提名委員會目前包括兩位獨立非執行董事,即 葛艾繼女士(主席)及石岑先生,以及一位執行 董事,即王靜波先生。

根據其職權範圍,提名委員會負責釐定董事提 名政策、物色潛在董事及就董事之任命或連任 向董事會作出建議。潛在新董事乃基於提名委 員會認為其將為董事會工作帶來裨益之資歷、 技能及經驗篩選。

提名委員會之職權範圍已符合企業管治守則並 予以採納。提名委員會之書面職權範圍可於聯 交所及本公司網站查閱。

提名委員會亦負責檢討董事會成員多元化政 策,所考慮的因素包括但不限於董事會成員之 性別、年齡、文化及教育背景、種族、專業經 驗、技能、知識及服務任期,以及檢討董事會 已就實施董事會成員多元化政策而制定之可計 量目標,並監察該等可計量目標之達標程度。

BOARD OF DIRECTORS (continued)

Nomination Committee (continued)

During FY2021, the Nomination Committee reviewed the structure, size and composition (including the skills set, knowledge and experience) of the Board, and performed an assessment on the independence of all independent non-executive Directors with the conclusion that all of them are independent. It also evaluated the performance and contribution of the retiring Directors and recommended them to the Board on their re-elections at the AGM.

Remuneration Committee

The remuneration committee of the Company (the "**Remuneration Committee**") currently comprises two independent non-executive Directors, namely Mr. Chau Shing Yim David (Chairman) and Ms. Ge Aiji, and one non-executive Director, namely Mr. Shong Hugo.

Under the terms of reference of the Remuneration Committee, the responsibilities of the Remuneration Committee include, inter alia, assisting the Company in the administration of a formal and transparent procedure for developing remuneration policies, making recommendations to the Board on the remuneration packages of individual executive Directors and senior management and ensuring that no Director or any of his/her associates is involved in deciding his/ her own remuneration, assessing performance of executive Directors and approving the term of executive Directors' service contracts.

The terms of reference for the Remuneration Committee have been adopted in line with the CG Code. The written terms of reference of the Remuneration Committee are available on the websites of the Stock Exchange and the Company.

During FY2021, the Remuneration Committee reviewed and approved the remunerations of the Directors and the senior management of the Company, and recommended the same to the Board for approval.

董事會(續) 提名委員會(續)

於二零二一財年,提名委員會審查董事會的架 構、規模及組成(包括技能、知識及經驗),對 所有獨立非執行董事的獨立性進行評估,並得 出結論認為彼等均屬獨立。委員會亦評估退任 董事的表現及貢獻,並向董事會舉薦彼等於股 東週年大會上重選連任。

薪酬委員會

本公司的薪酬委員會(「**薪酬委員會**」)目前包括 兩位獨立非執行董事,即周承炎先生(主席)及 葛艾繼女士,以及一位非執行董事,即熊曉鴿 先生。

根據薪酬委員會之職權範圍,薪酬委員會之責 任包括(其中包括)協助本公司管理制定薪酬政 策之正式及透明程序,就各執行董事及高級管 理人員之薪酬待遇向董事會作出建議,並確保 並無董事或其任何聯繫人參與釐定其自身薪 酬、評估執行董事表現及批准執行董事服務合 約條款。

薪酬委員會之職權範圍已符合企業管治守則並 予以採納。薪酬委員會之書面職權範圍可於聯 交所及本公司網站查閱。

於二零二一財年,薪酬委員會審閲及批准董事 及本公司高級管理人員的薪酬,並向董事會建 議有關薪酬以供批准。

BOARD DIVERSITY POLICY

The Board adopted a board diversity policy setting out the approach to achieve diversity on the Board. The Company considered diversity of Board members can be achieved through consideration of a number of aspects, including but not limited to gender, age, cultural and educational background, professional experience, skills, knowledge and length of service. All Board appointments are based on merit and contribution, and candidates are considered against objective criteria, having due regard for the benefits of diversity on the Board. The Nomination Committee reviews the board diversity policy on a regular basis and discusses any revisions that may be required, and recommends any such revisions to the Board for consideration and approval. As at 31 March 2022, the Board comprised six male members and one female member. The Board considers itself diverse in terms of gender.

BOARD NOMINATION POLICY

The Board has formalised the Company's existing approach and procedures and adopted a Board nomination policy in March 2020 to ensure that, with the support of the Nomination Committee, proper selection and nomination processes are in place for the appointment of additional and replacing Directors and re-election of Directors.

As noted above, the Nomination Committee will, on an ad hoc basis, recommend candidates who possess the relevant expertise as it considers appropriate when the need to select, nominate or re-elect Directors arises. In the determination of the suitability of a candidate, the Nomination Committee will consider the potential contribution a candidate can bring to the Board in terms of skills set, experience, expertise, independence, age, culture, ethnicity, gender and such other factors that it may consider appropriate for a position on the Board. The Nomination Committee will provide updated information and status of progress to the Board throughout the determination process as and when appropriate. The Board will take into consideration the benefits of a diversified Board when selecting Board candidates.

Where a retiring Director, being eligible, offers himself/herself for reelection, the Nomination Committee will consider and, if appropriate, recommend such retiring Director to stand for re-election at an annual general meeting. A circular containing the requisite information on such retiring Director will be sent to Shareholders prior to an annual general meeting in accordance with the Listing Rules. Shareholders may nominate a person to stand for election as a Director at a general meeting in accordance with the Bye-laws and applicable laws and regulations including those of the Listing Rules. The procedures for such proposal are posted on the website of the Company.

董事會多元化政策

董事會已採納一套董事會多元化政策,該政策 載列達致董事會多元化之方針。本公司認為可 通過多方面考慮實現董事會成員多元化,包括 但不限於性別、年齡、文化及教育背景、專業 經驗、技能、知識及服務任期。所有董事會委 任根據功績及貢獻,且按客觀標準考慮保選 人,並審慎考慮董事會多元化之裨益。提名委 員會定期檢討董事會多元化政策,討論可能關 要作出的任何修訂,並向董事會建議任何相關 修訂,以供董事會考慮及批准。於二零二二年 三月三十一日,董事會由六名男性成員及一名 女性成員組成。董事會認為其在性別上為多樣

董事會提名政策

於二零二零年三月,董事會形式化本公司現有 的方針及程序,並採納董事會提名政策,以確 保在提名委員會的支持下,以適當的選舉和提 名程序追加委任、替換及重選董事。

如上文所述,須選舉、提名或重選董事時,提 名委員會將在其認為適當的情況下,臨時推薦 具備相關專業知識的候選人。確定候選人能否 勝任董事一職時,提名委員會將考量候選人在 技能、經驗、專業知識、獨立性、年齡、文 化、種族、性別以及委員會認為適於董事會職 位的其他方面是否能夠為董事會作出潛在貢 獻。提名委員會將於確定人選的過程中適時向 董事會提供最新消息和進展情況。甄選董事會 候選人時,董事會將考慮董事會多元化的裨 益。

退任董事如合資格且願重選連任,提名委員會 將考慮及(如適當)推薦相關退任董事於股東週 年大會上重選。根據上市規則,於股東週年大 會召開前,本公司將向股東寄發載有相關退任 董事必要資料的通函。股東可根據公司細則及 適用法律法規(包括上市規則的規定)於股東大 會上提名一名人士參選董事。相關提案的程序 於本公司網站刊登。

BOARD NOMINATION POLICY (continued)

The Board Nomination Policy is available on the website of the Company. The Board will from time to time review the Board Nomination Policy and monitor its implementation to ensure its continued effectiveness and compliance with regulatory requirements and good corporate governance practices.

董事會提名政策(續)

董事會提名政策可於本公司網站獲取。董事會 將不時審閱董事會提名政策,監督其實施,以 確保政策持續有效,符合監管規定,保證良好 的企業管治常規。

ATTENDANCE RECORDS AT MEETINGS

The attendance records of each Director at the various meetings of the Company during FY2021 are set out below:

會議出席記錄

於二零二一財年,各董事出席本公司各次會議 之記錄載列如下:

		Attended/Eligible to Attend 已出席/合資格出席					
		Annual general meeting	Board meetings 董事會	Audit committee meetings 審核委員會	Nomination committee meeting 提名委員會	Remuneration committee meeting 薪酬委員會	
		股東週年大會	會議	會議	會議	會議	
Number of meetings	會議次數	1	11	3	1	1	
Executive Directors	執行董事						
Mr. Wang Jingbo	王靜波先生	1/1	11/11	N/A不適用	1/1	N/A不適用	
Mr. Liu Zhihai	劉知海先生	1/1	11/11	N/A不適用	N/A不適用	N/A不適用	
Non-executive Directors	非執行董事						
Mr. Lin Dongliang	林棟梁先生	1/1	11/11	3/3	N/A 不適用	N/A不適用	
Mr. Shong Hugo	熊曉鴿先生	1/1	11/11	N/A不適用	N/A不適用	1/1	
Independent Non-executive	獨立非執行董事						
Directors							
Mr. Chau Shing Yim David	周承炎先生	1/1	11/11	3/3	N/A 不適用	1/1	
Mr. Shi Cen	石岑先生	1/1	11/11	3/3	1/1	N/A不適用	
Ms. Ge Aiji	葛艾繼女士	1/1	11/11	N/A不適用	1/1	1/1	

CONTINUOUS PROFESSIONAL DEVELOPMENT

Pursuant to code provision C.1.4 of the CG Code (previous code provision A.6.5), all directors should participate in continuous professional development to develop and refresh their knowledge and skills during the year. This is to ensure that their contributions to the Board remains informed and relevant.

All Directors have been provided with training on their duties and responsibilities as a director of a listed company and the compliance issues under the Listing Rules. The Company continuously updates Directors on the latest developments regarding the Listing Rules and other applicable regulatory requirements, to ensure their compliance and enhance their awareness of their continuing obligations as Directors and good corporate governance practices.

During the year ended 31 March 2022, all Directors have received trainings by reading relevant materials on topics relating to corporate governance and regulations, and have provided the joint company secretaries of the Company with their training records for FY2021.

CORPORATE GOVERNANCE FUNCTION

The Board recognizes that corporate governance should be the collective responsibility of Directors and the corporate governance duties include:

- (a) to develop and review the Company's policies and practices on corporate governance and make recommendations to the Board;
- (b) to review and monitor the training and continuous professional development of Directors and senior management of the Company;
- (c) to review and monitor the Company's policies and practices on compliance with legal and regulatory requirements;
- (d) to develop, review and monitor the code of conduct and compliance manual (if any) applicable to employees and Directors; and
- (e) to review the Company's compliance with the CG Code and disclosure in the Corporate Governance Report.

持續專業發展

根據企業管治守則之守則條文第C.1.4條(前守 則條文第A.6.5條),全體董事於年內均須參 加持續專業發展,以發展及更新彼等之知識及 技能,確保彼等向董事會作出持續的知情及相 關的貢獻。

全體董事已獲提供有關作為上市公司董事的職 責及責任以及上市規則項下合規事項的培訓。 本公司持續向董事提供有關上市規則及其他適 用監管規定的最新發展,確保彼等遵守有關規 則及規定以及提高彼等對作為董事的持續責任 及良好企業管治常規的認識。

於截至二零二二年三月三十一日止年度,全體 董事已通過閱讀有關企業管治及規例之相關資 料接受培訓,並向本公司的聯席公司秘書提供 彼等於二零二一財年的培訓記錄。

企業管治職能

董事會知悉企業管治乃董事的共同責任,其企 業管治職責包括:

- (a) 制定及檢討本公司的企業管治政策及常規並向董事會作出推薦;
- (b) 檢討及監察董事及本公司高級管理人員 的培訓及持續專業發展;
- (c) 檢討及監察本公司在遵守法律及監管規 定方面的政策及實踐;
- (d) 制定、檢討及監察僱員及董事的行為守 則及合規手冊(如有);及
- (e) 檢討本公司遵守企業管治守則的情況及於企業管治報告內的披露。

CORPORATE GOVERNANCE FUNCTION (continued)

The Company has established a formal and transparent procedure for formulating policies on remuneration of Directors and senior management. Details of the remuneration of each of the Directors for FY2021 are set out in Note 10 to the consolidated financial statements. 企業管治職能(續)

本公司已確立正式透明之程序,以制定董事及 高級管理人員之薪酬政策。有關各董事於二零 二一財年的薪酬詳情載於綜合財務報表附註 10。

The senior management's remuneration for FY2021 is within the following bands:

高級管理人員於二零二一財年的薪酬介乎下列 幅度:

Emolument bands	酬金幅度	Number of individuals 人數
HK\$0-HK\$500,000	0港元-500,000港元	1
HK\$2,500,001–HK\$3,000,000	2,500,001港元-3,000,000港元	2
HK\$35,500,001-HK\$36,000,000	35,500,001港元-36,000,000港元	1
		4

Further particulars regarding the Directors and senior management's emoluments and the five highest paid employees as required to be disclosed pursuant to Appendix 16 to the Listing Rules are set out in Notes 10, 36(a) and 11 to the consolidated financial statements.

根據上市規則附錄十六須予披露的董事及高級 管理人員的酬金及五名最高薪酬人士的進一步 詳情載列於綜合財務報表附註10、36(a)及11。

AUDITOR'S REMUNERATION

For FY2021, services provided to the Company and its subsidiaries by KPMG, the existing auditor of the Company, and the respective fees paid and payable were:

核數師酬金

於二零二一財年,本公司現任核數師畢馬威會 計師事務所向本公司及其附屬公司提供的服務 及各自已付及應付費用為:

			Year ended 31 March 截至三月三十一日止年度		
		2022 二零二二年 HK\$′000 千港元	HK\$'000		
Audit services	核數服務	2,862	3,124		

DIRECTORS' SECURITIES TRANSACTIONS

The Company has adopted the Model Code as set out in Appendix 10 to the Listing Rules to regulate the Directors' securities transactions.

Having made specific enquiries by the Company, all Directors have confirmed that they have complied with the required standard set out in the Model Code throughout FY2021.

JOINT COMPANY SECRETARIES

The Company has appointed Mr. Tan Jue, the chief financial officer of the Company, and Mr. Ku Sau Shan Lawrence James as the joint company secretaries of the Company (the "**Joint Company Secretary**"). After the resignation of Mr. Ku Sau Shan Lawrence James on 28 March 2022, Mr. Ng Tung Ching Raphael was appointed as the Joint Company Secretary. Mr. Ng Tung Ching Raphael subsequently resigned on 31 May 2022, Ms. Ng Sau Mei was appointed as the Joint Company Secretary on the same day. The contact person of Ms. Ng Sau Mei in the Company is Mr. Tan Jue.

The Joint Company Secretaries report to the chairman of the Company and are responsible for advising the Board on governance matters, new Director's induction and professional development of Directors as well as ensuring good information flow between the Board members and the compliance of the policy and procedure of the Board.

In FY2021, the Joint Company Secretaries had undertaken no less than 15 hours of relevant professional training.

RISK MANAGEMENT AND INTERNAL CONTROL *Responsibility of the Board*

The Board has overall responsibilities for maintaining the Company's systems of risk management and internal control and reviewing their effectiveness. The systems of risk management and internal control systems of the Company are designed to provide reasonable assurance to minimise risk of failure in operational systems, and to assist in the achievement of the Company's goals. The systems are also structured to safeguard the Company's assets, to ensure the maintenance of proper accounting records and compliance with applicable laws, rules and regulations.

The Audit Committee has the final authority to review and approve the annual audit plan and all major changes to the plan. In addition, special reviews may also be performed on areas of concern identified by management from time to time.

董事進行證券交易

本公司已採納上市規則附錄十所載之標準守 則,以規管董事之證券交易。

本公司作出具體查詢後,全體董事確認彼等於 二零二一財年一直遵守標準守則所載之規定準 則。

聯席公司秘書

本公司已委任本公司首席財務官譚崛先生及顧 受山先生擔任本公司的聯席公司秘書(「**聯席公 司秘書**」)。於二零二二年三月二十八日顧受山 先生辭任後,吳東澄先生已獲委任為聯席公司 秘書。吳東澄先生隨後於二零二二年五月 三十一日辭任,而伍秀薇女士於同日獲委任為 聯席公司秘書。伍秀薇女士於本公司之聯繫人 為譚崛先生。

聯席公司秘書向本公司主席匯報,負責就管治 事宜、新董事入職及董事的專業發展向董事會 提供意見,並確保董事會成員之間資訊交流良 好及遵守董事會政策及流程。

於二零二一財年,聯席公司秘書已接受不少於 15個小時之相關專業培訓。

風險管理及內部監控 董事會的責任

董事會全權負責維持本公司之風險管理及內部 監控系統並檢討其有效性。本公司設立風險管 理系統及內部監控系統,旨在為最大限度降低 營運系統失效風險提供合理保障,並協助實現 本公司目標。構建該等系統亦為保障本公司之 資產,確保維護適當會計記錄並遵守適用法 例、規則及法規。

審核委員會有最終權力審閱及批准年度審核計 劃以及計劃之所有重大修改。此外,亦可按管 理層不時之指示,對其關注之範圍進行指定之 審閱。

RISK MANAGEMENT AND INTERNAL CONTROL

(continued)

The Risk Management and Internal Control Systems

The Company adopted the three lines of defence model in the management of risk. Operational management forms the core of the first line of defence as they contact with the risk sources in the first place. They are responsible for identifying, reporting and preliminarily managing risks in their daily operations. Our second line of defence is aimed to facilitate and monitor the implementation of effective risk management practices by operational management throughout the Company. Our internal audit function is the core of the third line of defence and mainly responsible for checking, auditing and monitoring the work performed by the first and second lines of defence.

The Company's risks are identified from business processes in our established enterprise-wide risk assessment methodologies. Key responsible personnel for the management of risk in each of the business process are selected as interviewees to identify the risks to form our risk universe. Each risk within the risk universe is assessed in terms of likelihood of occurrence and the significance of impact, taken into account the current internal controls in place to mitigate these risks. The risk assessment results are reported to senior management and the Board for them to evaluate whether risks have been appropriately managed and decide on our priorities in risk management, based on their preferences towards risk, and in particular how much risks the Company is willing to take for the achievement of its strategy and business objectives, the availability of resources for risk mitigation, and the effectiveness of current internal control system.

風險管理及內部監控(續)

風險管理及內部監控系統

本公司採取三道防線模式管理風險。營運管理 人員是第一道防線的核心,因為一旦出現風 險,彼等首當其衝。營運管理人員負責識別、 報告及初步管理日常營運中存在的風險。第二 道防線旨在推動及監察營運管理人員在整個公 司高效實施風險管理措施。內部審核功能是第 三道防線的核心,主要負責檢查、審核及監察 第一及第二道防線的工作。

根據我們建立的全面風險評估方法,本公司從 業務流程出發,進行風險識別。各個業務流程 中風險管理的主要負責人被選作受訪者,以識 別風險並匯總形成風險清單。風險清單中的各 風險按發生的可能性及影響的程度評價,並列 入目前降低該等風險所採用的內部監控。風險 評估結果向高級管理人員及董事會匯報,以根 據其風險偏好,尤其本公司願意為其戰略和經 營目標的實現承擔多少風險,降低風險的資源 利用和現行內部控制系統的有效性等因素來評 估風險是否被適當管理和決定風險管理的優先 次序。

RISK MANAGEMENT AND INTERNAL CONTROL

(continued)

The Risk Management and Internal Control Systems (continued)

The key components of the Company's control structure are as follows:

Culture: The Board believes that good governance reflects the culture of an organisation. The Company aims at all times to act ethically and with integrity, and to instill this behaviour in all its employees by setting example by the Board. The Company has a code of conduct, which is posted on its internal intranet site. The Company is committed to developing and maintaining high professional and ethical standards. These are reflected in the rigorous selection process and career development plans for all employees. The organisation prides itself on being a long-term employer which instils in individuals, as they progress through the Company, a thorough understanding of the Company's ways of thinking and acting.

Channels of communication are clearly established which allow employees to express their views to senior staff. Employees are aware that, whenever the unexpected occurs, attention should be given not only to the event itself, but also to determining the cause. Through the Company's code of conduct, employees are encouraged (and instructed as to how) to report control deficiencies or suspicions of impropriety to those who are in a position to take necessary action.

Risk assessment: The Board and the management each has a responsibility to identify and analyse the risks underlying the achievement of business objectives, and to determine how such risks should be managed and mitigated. The management, among other matters, is responsible for facilitating risk assessment process and timely communication to the Board where appropriate, and ensuring that key business and operational risks are properly identified and managed.

Management structure: The Company has a clear organisational structure that, to the extent required, delegates the day-to-day responsibility for the design, documentation and implementation of procedures and monitoring of risk. Individuals appreciate where they will be held accountable in this process.

風險管理及內部監控(續)

風險管理及內部監控系統(續)

本公司監控架構的主要組成部分如下:

文化:董事會相信良好的管治反映一家機構的 文化。本公司時刻致力以合乎商業道德標準及 誠信的方式行事,並由董事會以身作則,為所 有僱員樹立良好的榜樣。本公司已制定行為守 則,並登載於本公司的內聯網。本公司致力制 定和維持高度的專業及道德標準,這一點可在 所有僱員的嚴謹遴選過程及事業發展計劃反映 出來。本公司作為長期僱主,會在僱員加入本 公司後,逐漸向僱員灌輸並使其深入了解本公 司的營商理念及行事方式。

明確建立溝通渠道,讓僱員將意見傳達至高級 人員。僱員明白一旦發生意料之外的事故,除 了關注事件本身外,亦要留意事件的成因。本 公司透過其行為守則,鼓勵僱員(及指示其如 何)向有權採取所需行動的人士匯報監控失效 或懷疑監控不當的情況。

風險評估:董事會及管理層均有責任識別及分 析達成業務目標的潛在風險,並決定應如何管 理及減低該等風險。管理層負責(其中包括)促 進風險評估過程並及時與董事會(如適用)溝 通,確保妥善識別及管理主要業務及營運風 險。

管理架構:本公司設有明確的組織架構,按所 需程度分配有關制定、編寫和實施程序及監控 風險的日常職責。僱員明白在此過程中所負的 責任。

RISK MANAGEMENT AND INTERNAL CONTROL

(continued)

The Risk Management and Internal Control Systems (continued)

Controls and review: The control environment comprises policies and procedures intended to ensure that relevant management directives are carried out and actions that may be needed to address risks are taken. These may include approvals and verifications, reviews, safeguarding of assets and segregation of duties. Control activities can be divided into operations, financial reporting and compliance, although there may, on occasion, be some overlap between them. The typical control activities adopted by the Company include:

- analytical reviews: for example, conducting reviews of actual performance versus budgets, forecasts, prior periods and competitors.
- direct functional or activity management: reviews of performance reports, conducted by managers in charge of functions or activities.
- information-processing: performing controls intended to check the authorisation of transactions and the accuracy and completeness of their reporting, for example, exception reports.
- physical controls: ensuring equipment, inventories, securities and other assets are safeguarded and subject to periodic checks.
- performance indicators: carrying out analyses of different sets of data, operational and financial, examining the relationships between them, and taking corrective action where necessary.
- segregation of duties: dividing and segregating duties among different people, with a view to strengthening checks and minimising the risk of errors and abuse.
- hedging: place the Company in a hedged position, protecting it from a decline in the oil price over the stipulated period of time.

The Company has in place effective processes and systems for the identification, capture and reporting of operational, financial and compliance-related information in a form and time frame intended to ensure that staff carry out their designated responsibilities.

風險管理及內部監控(續)

風險管理及內部監控系統(續)

監控及檢討:監控環境所包含的政策及程序, 旨在確保有關管理指示得以執行,以及處理風 險的所需行動得以進行。這可能包括批准及查 證、檢討、保障資產及職責分權。監控工作可 分為營運、財務報告與合規三方面,不過這些 工作有時或會重疊。本公司的監控工作通常包 括:

- 分析檢討:例如把實際表現對比預算、
 預測、前期表現及競爭對手的表現以進
 行檢討。
- 直接職能或工作管理:由負責有關職能
 或工作的管理人員審閱表現報告。
- 資訊處理:為查核交易的授權及其報告
 (如例外情況報告)的準確性和完整性而
 進行的監控工作。
- 實物監控:確保設備、存貨、證券及其
 他資產得到保護並定期接受檢查。
- 表現指標:分析各組營運及財務數據,
 研究彼此之間的關係,並在需要時採取
 補救行動。
- 職責分權:劃分不同人員之間的職責,
 以加強制衡作用和盡量減少出錯及濫權
 的風險。
- 對沖:為本公司進行對沖,保障本公司
 免受油價在特定時間內下滑之影響。

本公司已制定有效的程序及制度,確保在員工 能夠履行其指定職責的形式及時間內,識別、 記錄及匯報有關營運、財務及合規方面的資 料。

RISK MANAGEMENT AND INTERNAL CONTROL

(continued)

The Risk Management and Internal Control Systems (continued)

Any material internal control defects identified are timely communicated and carefully evaluated for their potential impacts. The departments or functions who are owners of these controls, are required to propose corrective measures and obtain approval from management before implementation. The implementation statues are monitored by both management and the internal audit function to ensure these control defects are properly resolved in a timely manner. The Company has also established policies and procedures for the handling and dissemination of inside information. The information to be disclosed should be properly reviewed and approved by our compliance functions and management to ensure its appropriateness and accuracy, and is closely monitored after disclosure.

In the forthcoming financial year, the Company plans to use its best endeavor to continuously refine our risk management and internal control systems whenever necessary, which would include the establishment of a more formalised risk response process, improvements to be made in control design and execution in high risk areas identified through our annual risk assessment, and a mechanism to monitor the resolution of control deficiencies, to mention but a few.

Internal Audit Function

The Company's internal audit department plays a major role in the monitoring of the Company's internal governance processes. The major tasks of the department include providing assurance on the effectiveness of the Company's governance, risk management and internal controls in areas of operations, safeguarding of assets, reporting, and compliance, and conducting risk-based audits of all branches and subsidiaries of the Company on a regular basis with recommended action plans to audit findings. The department also provides suggestion in risk management and internal control related issues within the Company.

風險管理及內部監控(續)

風險管理及內部監控系統(續)

我們及時就所識別的任何重大內部監控瑕疵進 行溝通,並審慎評價潛在影響。身為監控責任 人的部門須提出糾正措施,並於實施前獲得管 理層批准。管理層及內部審核部門監察實施情 況,確保及時妥善解決該等監控瑕疵。本公司 亦制定處理及傳播內幕消息的政策及程序。將 予披露的資料由合規部及管理層妥為審閲及批 准,確保合適準確,並於披露後密切監察。

於下一個財政年度,本公司打算於有需要時盡 全力不斷優化風險管理及內部監控系統,包括 通過我們的年度風險評估,建立一套更正式的 風險應變程序,改善控制系統設計和高風險領 域中的執行,以及建立監控控制缺陷解決方案 的機制。

內部審計職能

本公司內部審核部在監察本公司內部管治流程 方面舉足輕重。該部門的主要任務包括對本公 司在營運、資產保護、申報及合規領域的管 治、風險管理及內部監控有效提供保證,並定 期對本公司所有分公司及附屬公司開展風險導 向的審核,並就審核結果建議應採取的措施。 該部門亦就本公司風險管理及內部監控相關事 宜提供建議。

RISK MANAGEMENT AND INTERNAL CONTROL

(continued)

Review of the Effectiveness and Adequacy of Systems

The management prepares and submits reports to the Board in risk and control related issues at least annually, detailing how risks have been managed and internal controls have been designed and implemented in accordance with the established risk and control frameworks, to keep our overall risk exposures within risk appetite and achieve our business objectives. The Board reviews the reasonableness of these reports and representations from management and makes sufficient enquiries whenever they feel necessary, before reaching their conclusions.

In respect of FY2021, the Board and the Audit Committee conducted annual review of the effectiveness of the risk management and the internal control system of the Company covering the finance, operational and compliance controls and risk management functions. Based on the review, the Board considered that the Company's risk management and internal control systems were effective and adequate for its present requirements.

ACCOUNTABILITY AND AUDIT

The Directors acknowledge their responsibility for preparing financial statements for each financial period with a view to ensuring such financial statements give a true and fair view of the state of affairs of the Company and its subsidiaries and of the results and cash flows for that period. The Company's financial statements are prepared in accordance with all relevant statutory requirements and applicable accounting standards. The Directors are responsible for ensuring that appropriate accounting policies are selected and applied consistently; and that judgments and estimates made are prudent and reasonable. The statement of the external auditor of the Company, KPMG, with regard to their reporting responsibilities on the consolidated financial statements is set out in the Independent Auditor's Report on pages 225 to 232 of this annual report.

風險管理及內部監控(續)

審核系統是否有效及充足

管理層至少每年就風險控制相關事宜編製報告 並遞交予董事會,詳述如何按照已建立的風險 和控制框架管理風險和設計實施內部控制,以 保持我們的全部風險敞口在風險偏好中,並實 現我們的業務目標。董事會審閱這些管理層報 告及聲明是否合理,並於得出結論前在必要時 進行充分詢問。

就二零二一財年而言,董事會及審核委員會對 本公司之風險管理及內部監控制度之有效性進 行年度審查,審查範圍涵蓋財務、營運及遵守 監控及風險管理功能。根據審查,董事會認為 本公司之風險管理及內部監控制度為有效,且 足以應付現時之要求。

問責及審核

董事承認彼等負責各財政期間之財務報表編 製,以確保該等財務報表真實公平地反映本公 司及其附屬公司之事務狀況以及該期間之業績 及現金流量。本公司之財務報表乃按所有相關 法規規定及適用會計準則編製。董事須確保採 納及貫徹應用合適之會計政策,而判斷及估計 乃審慎及合理地作出。本公司之外聘核數師畢 馬威會計師事務所就其對綜合財務報表之申報 責任所作陳述,載於本年報第225頁至232頁 之獨立核數師報告。

COMMUNICATION WITH SHAREHOLDERS

The Company communicates with the Shareholders through the publication of annual and interim reports, announcements and circulars. The annual general meeting also provides a useful and convenient forum for Shareholders to exchange views with the Board, and with each other. At the annual general meeting, the chairperson of the annual general meeting and chairman/member/duly appointed delegate of the Audit Committee, the Remuneration Committee and the Nomination Committee are available to answer the questions raised by Shareholders.

The Directors present their report and the audited financial statements of the Company and its subsidiaries for FY2021.

An annual general meeting of the Company shall be held in each year and at the place as may be determined by the Board. Each general meeting, other than an annual general meeting, shall be called a special general meeting.

SHAREHOLDERS' RIGHT TO PROPOSE RESOLUTIONS AT GENERAL MEETING

(i) Shareholder(s) holding not less than one-twentieth of the total voting rights of all Shareholders having the right to vote at the general meeting; or (ii) not less than 100 Shareholders, can submit a written request stating the resolution intended to be moved at an annual general meeting; or a statement of no more than 1,000 words with respect to the matter referred to in any proposed resolution or the business to be dealt with at a particular general meeting.

The written request/statements must be signed by the Shareholder(s) concerned and deposited at the Company's registered office at Clarendon House, 2 Church Street, Hamilton HM11, Bermuda and its principal office at Unit 5507, 55/F, The Center, 99 Queen's Road Central, Hong Kong, for the attention of the joint company secretaries of the Company, not less than six weeks before an annual general meeting in the case of a requisition requiring notice of a resolution and not less than one week before the general meeting in the case of any other requisition.

與股東通訊

本公司透過刊發年度及中期報告、公告及通函 與股東通訊。股東週年大會亦為股東提供有效 及方便之渠道供其與董事會及其他股東交流意 見。於股東週年大會上,股東週年大會主席以 及審核委員會、薪酬委員會及提名委員會主 席/成員/正式委任代表均會解答股東之提 問。

董事謹提呈本公司及其附屬公司於二零二一財 年之董事會報告及經審核財務報表。

本公司每年於董事會釐定之地點舉行股東週年 大會。除股東週年大會外,各股東大會均稱為 股東特別大會。

股東於股東大會提呈決議案的權利

(i)持有有權於股東大會上投票之全體股東總投 票權不少於二十分之一的股東;或(ii)不少於 100名股東,可提交列明股東週年大會上動議 決議案之書面要求;或就於某一特定股東大會 上提呈之任何決議案所述事項或處理之事務作 出不超過1,000字之陳述。

書面要求/陳述必須由相關股東簽署,並在不 遲於股東週年大會舉行前六週(倘須就要求發 出有關決議案通知)及股東大會舉行前一週(倘 為任何其他要求)送交本公司註冊辦事處(地址 為 Clarendon House, 2 Church Street, Hamilton HM11, Bermuda)及其主要辦事處 (地址為香港皇后大道中99號中環中心55樓 5507室),註明本公司之聯席公司秘書收。

PROCEDURES FOR SHAREHOLDERS TO CONVENE A SPECIAL GENERAL MEETING

According to the Bye-laws and the Companies Act 1981 of Bermuda, a special general meeting shall be convened by the Board on the requisition of one or more Shareholders' holding, at the date of deposit of the requisition, not less than one-tenth of the paid up capital of the Company having the right of voting at general meetings. Such requisition shall be made in writing to the Board or the secretary of the Company and deposited at the registered office of the Company. Such meeting shall be held within 2 months after the deposit of such requisition. If within 21 days of such deposit, the Board fails to proceed to convene such meeting, the requisitionist(s) himself (themselves) (or any of them representing more than one half of the total voting rights held by all of the requisitionists) may do so in the same manner (as nearly as possible). Any meeting so convened shall not be held after the expiration of 3 months from the date of deposit of the requisition. All reasonable expenses incurred by the requisitionist(s) as a result of the failure of the Board shall be reimbursed to the requisitionist(s) by the Company.

股東召開股東特別大會之程序

根據公司細則及一九八一年百慕達公司法,股 東特別大會將由董事會在一名或以上於遞交要 求當日持有有權於股東大會投票的本公司繳足 股本不少於十分之一的股東要求下召開。有關 要求須以書面形式向董事會或本公司秘書提出 及送交於本公司之註冊辦事處。該大會須於該 項要求遞呈後兩個月內舉行。倘於有關遞呈後 21日內,董事會未有召開該大會,則遞呈要求 人士自身(或擁有超逾半數之全部投票權(由所 有遞呈要求人士持有)之彼等任何一方)可以相 同方式(盡可能)召開大會。如此召開之任何有 關會議不得於遞呈要求日期起三個月屆滿後舉 行。本公司須向遞呈要求人士償付所有由遞呈 要求人士因董事會未能召開大會而產生之所有 合理開支。

PROCEDURES FOR SHAREHOLDERS TO PUT ENQUIRES TO THE BOARD

Shareholders should direct their enquiries about their shareholdings to the Company's branch share registrar in Hong Kong, Computershare Hong Kong Investor Services Limited, at Shops 1712-1716, 17th Floor, Hopewell Centre, 183 Queen's Road East, Wanchai, Hong Kong. In respect of other enquiries, Shareholders may put forward enquiries to the Board through the below contact details for handling. The contact details are as follows:

Address:	Unit 5507, 55/F., The Center
	99 Queen's Road Central, Hong Kong
Tel No.:	(852) 3903 1326
Fax No.:	(852) 2541 5562

Shareholders may also make enquiries with the Board at the general meetings of the Company.

股東向董事會提出查詢之程序

股東可向本公司位於香港的股份過戶登記分處 香港中央證券登記有限公司作出有關彼等持股 量的查詢,地址為香港灣仔皇后大道東183號 合和中心17樓1712至1716室。至於其他查 詢,股東可透過以下聯絡方法向董事會作出查 詢以待處理。聯絡方法如下:

- 地址: 香港皇后大道中99號 中環中心55樓5507室 電話: (852)39031326 傳真: (852)25415562
- 股東亦可於本公司股東大會上向董事會作出查 詢。

CORPORATE GOVERNANCE REPORT 企業管治報告

VOTING BY POLL

All resolutions put forward at shareholder meetings will be voted by poll pursuant to the Listing Rules and poll results will be posted on the websites of the Company and the Stock Exchange after each shareholder's meeting.

CHANGE IN CONSTITUTIONAL DOCUMENTS

There were no changes in the Company's constitutional documents during FY2021.

以投票方式表決

根據上市規則,於股東大會提呈之所有決議案 將以投票方式表決,於每次股東大會後,投票 結果將於本公司及聯交所網站刊登。

章程文件變動

本公司之章程文件於二零二一財年並無變動。

CONTENTS 目錄

About This Report	關於本報告	147
Statement of the Board of Directors	董事會聲明	149
Vision of ESG Management	ESG管理願景	149
Stakeholder Engagement	利益相關方溝通	151
Materiality Assessment	重要性評估	154
1. ENVIRONMENTAL PROTECTION, ENERGY CONSERVATION	1.保護環境 節能減排	
AND EMISSION REDUCTION		156
1.1 Emissions Management	1.1排放物管理	157
1.1.1 Reduction of Greenhouse Gas Emissions	1.1.1溫室氣體減排措施	158
1.1.2 Waste Gas Generation and Management	1.1.2廢氣的產生及管理	161
1.1.3 Waste Generation and Management	1.1.3廢棄物產生及管理	164
1.1.4 Wastewater Management	1.1.4廢水管理	170
1.2 Use of Resources and Management	1.2資源使用及管理	172
1.2.1 Energy Management	1.2.1能源管理	173
1.2.2 Water Resource Management	1.2.2水資源管理	178
1.3 Ecological Protection in Operating Regions	1.3運營地生態保護	180
1.4 Tackling Climate Change	1.4應對氣候變化	181
2. COMPLIANT BUSINESS OPERATION, MUTUAL BENEFIT	2. 合規經營 互惠共贏	
AND WIN-WIN		183
2.1 Innovation and Safety	2.1勇於創新 安全生產	183
2.1.1 Technology Innovation	2.1.1技術創新	183
2.1.2 Safe Production	2.1.2安全生產	184
2.2 Ensuring Production Quality and Consolidating	2.2保障產品質量 鞏固客戶關係	
Customer Relationship		193
2.3 Service Provider Management	2.3服務商管理	196
2.4 Community Services and Contribution to the Society	2.4服務社區 奉獻社會	199
2.5 Internal Control and Anti-corruption	2.5內控及反貪污	199
3. CARE FOR EMPLOYEES AND MUTUAL DEVELOPMENT	3. 關愛員工 共同成長	202
3.1 Employment and Protection of Employees' Rights and Benefits	3.1僱傭及員工權益保護	202
3.2 Employee Training and Career Development	3.2員工培訓及職業發展	209
3.3 Employee Care	3.3員工關懷	213
APPENDIX — INDEX TO THE ENVIRONMENTAL, SOCIAL AND	附錄 - 聯交所《環境、社會及管治報告指	

146

ABOUT THIS REPORT

This is the sixth Environmental, Social and Governance Report issued by IDG Energy Investment Limited (the "**Company**"). This report mainly introduces the Company and its subsidiaries' policies and measures regarding environmental, social and governance ("**ESG**") issues and is meant to strengthen communication and engagement with internal and external stakeholders.

Reporting Scope

The Company is engaged in advanced manufacturing of productivitydriven equipment applied in semiconductor and solar power businesses. It also operates an oil and gas production project in China. As at 31 March 2022, the Company has invested in a number of investment portfolio companies in China and abroad, which mainly include Productive Technologies (Shanghai) Limited* (上海普達特半導 體設備有限公司) ("PDT Shanghai"), Productive Technologies (Xuzhou) Limited. (普達特半導體設備(徐州)有限公司) ("PDT Xuzhou"), and Xilin Gol League Hongbo Mining Development Company Limited* (錫 林郭勒盟宏博礦業開發有限公司) ("Hongbo Mining"). PDT Shanghai and PDT Xuzhou are engaged in the manufacturing and sales of equipment for (i) semiconductor, including but not limited to backside thinning equipment, bulk cleaning equipment, solvent equipment, SPM cleaning equipment with specifications of 6 inches, 8 inches and 12 inches and PECVD equipment and (ii) solar power, including but not limited to cleaning equipment and copper plating equipment. Hongbo Mining is mainly engaged in exploration, development, production and sales of crude oil.

This report covers the Company and its subsidiaries. As the operating subsidiary of the Company, Hongbo Mining, was the main source of revenue during the reporting period, and responsible for a large proportion of environmental responsibilities, so the scope of disclosure of environmental data in this report is limited to the subsidiary, Hongbo Mining.

As compared with the report of the previous period, after the restructuring of the board of directors of Weipin (a subsidiary of the Company) on 21 June 2021, the Company lost control over the business activities of Weipin, while Weipin ceased to be a subsidiary of the Company but shall only be presented as an associate in the consolidated statements. Therefore, the current reporting scope has excluded Weipin as compared with that of the previous period.

關於本報告

本報告為IDG能源投資有限公司(「本公司」)第 六次發佈的環境、社會及管治(「ESG」)報告。 本報告主要介紹本公司及附屬公司在環境、社 會及管治方面的管理政策及措施,旨在加強與 內外部利益相關方之間的溝通與聯繫。

主體範圍

本公司從事應用於半導體及太陽能業務的生產 力驅動型設備的先進製造業,亦於中國經營一 項油氣生產項目。於二零二二年三月三十一 日,本公司已投資中國以及海外的多家投資組 合公司,主要包括上海普達特半導體設備有限 公司(「上海普達特」)、普達特半導體設備有限 公司(「上海普達特」)、普達特半導體設備(徐 州)有限公司(「徐州普達特」)及錫林郭勒盟宏 博礦業開發有限公司(「宏博礦業」)。上海普達 特及徐州普達特主要從事(i)半導體(包括但不 限於背側薄設備、批量清洗設備、溶劑設備、 規格為6吋、8吋及12吋的SPM清洗設備及 PECVD設備)及(ii)太陽能(包括但不限於清洗 設備及銅電鍍設備)設備的製造及銷售業務。 宏博礦業主要從事勘探、開發、生產及銷售原 油的業務。

本報告覆蓋本公司及附屬公司,由於本公司下 屬運營附屬公司宏博礦業作為本報告期主要營 收來源,承擔的環境責任佔比較大,因此本報 告環境類數據的披露範圍為本公司附屬公司宏 博礦業。

對比上期報告,由於本公司附屬公司Weipin 董事會的架構於二零二一年六月二十一日做出 調整,調整後本公司不再控制Weipin業務活 動的決策權,Weipin不再是本公司的附屬公 司,僅作為聯營公司列示於合併報表中,因此 本期報告主體範圍相比上期減少Weipin。

In addition, the Company intends to expand its investment in the advanced manufacturing such as semiconductor and solar power industry. PDT Shanghai and PDT Xuzhou, both of which are wholly-owned subsidiaries of the Company, were established on 14 January 2022 and 22 February 2022, respectively. However, the disclosure scope in this report has temporarily excluded Shanghai PDT and Xuzhou PDT (other than the number and distribution of employees), as they were businesses newly developed later in this Reporting Period and had limited impact on the Company's ESG at the end of the Reporting Period.

Time Range

The Company's ESG report is an annual report and this report is for the period from 1 April 2021 to 31 March 2022.

Principle of Preparation

This report is prepared according to the following principles:

Materiality: we identified key ESG issues through materiality assessment, the process and results of which have been disclosed in this report;

Quantitative: In accordance with the "key performance indicators" of the Environmental, Social and Governance Reporting Guide as set out in Appendix 27 to the Rules Governing the Listing of Securities on The Stock Exchange of Hong Kong Limited, the Company and its subsidiaries made quantitative disclosures of key performance indicators with historical data in the "environmental" and "social" categories;

Consistency: We follow a consistent approach for disclosure statistics, and we use the same method for ESG information disclosure in subsequent years to facilitate meaningful comparisons from year to year.

Basis of Preparation

This report is prepared in accordance with the requirements of the Environmental, Social and Governance Reporting Guide (the "**ESG Reporting Guide**") of The Stock Exchange of Hong Kong Limited (the "**Stock Exchange**").

另外,本公司有意擴大在先進製造業 — 半導 體及太陽能行業的投資,上海普達特及徐州普 達特均為本公司的全資附屬公司,分別於二零 二二年一月十四日及二零二二年二月二十二日 成立。但由於其為本報告期後期新發展業務, 在報告期末其對本公司ESG影響較小,因此本 報告披露主體範圍暫不包括上海普達特及徐州 普達特(員工數量及分佈數據除外)。

時間範圍

本公司的環境、社會及管治報告為年度報告, 報告期間為二零二一年四月一日至二零二二年 三月三十一日。

編製原則

本報告乃根據以下原則編製:

重要性:我們通過重要性評估確定主要ESG議題,相關過程與結果已經在本報告中披露;

量化:本公司及其附屬公司依據香港聯合交易 所有限公司「證券上市規則 — 附錄二十七環 境、社會及管治報告指引」中「關鍵績效指標」 要求,對「環境」和「社會」範疇的具有歷史數 據的關鍵績效指標進行量化的披露;

一致性:我們遵循與以往年度一致的披露統計 方法,也將在往後年度採用一致的方法進行 ESG信息的披露,以方便逐年做有意義的比較。

編製依據

本報告是依據香港聯合交易所有限公司(「**聯交 所**」)《環境、社會及管治報告指引》(「**ESG報告 指引**」)的要求編製的。

148

STATEMENT OF THE BOARD OF DIRECTORS

The board of directors of the Company (the "**Board**") and all its members assume full responsibility for the Company's ESG strategy and ESG reporting and are responsible for assessing and determining the Company's ESG risks and ensuring that the Company and its subsidiaries have an appropriate and effective ESG risk management and internal control system in place. The management of the Company provides the Board with confirmation as to whether the system is effective. The Board and all its members affirm that this report contains no false or misleading statements or material omissions and that they are jointly and severally responsible for the truthfulness, accuracy, and completeness of its contents.

The Board attaches great importance to the ESG management, and strictly implements the Code of Corporate Governance for Listed Companies, the ESG Reporting Guide of the Stock Exchange and other relevant regulations. The Board is committed to improving the ESG governance system, management process and information disclosure, ensuring the establishment of an appropriate and effective ESG working mechanism. The Board is responsible for supervising and making decisions on ESG-related issues, and determining the priorities of sustainable development of the Company in the light of management operations and stakeholder communications, so as to better perform the responsibility on sustainable development.

VISION OF ESG MANAGEMENT

The Company is engaged in the advanced manufacturing of productivity-driven equipment applied in semiconductor and solar power businesses. It also operates an oil and gas production project in China. As at 31 March 2022, the Company has invested in a number of investment portfolio companies in China and abroad.

董事會聲明

本公司董事會(「董事會」)及全體董事對本公司 的ESG策略及匯報承擔全部責任,負責評估及 釐定本公司有關ESG的風險,並確保本公司及 附屬公司設立合適及有效的ESG風險管理及內 部監控系統。本公司管理層向董事會提供有關 係統是否有效的確認。董事會及全體董事保證 本報告內容不存在任何虛假記載、誤導性陳述 或重大遺漏,並對其內容的真實性、準確性和 完整性承擔個別及連帶責任。

董事會高度重視ESG管理工作,嚴格落實《上 市公司治理準則》、聯交所《ESG報告指引》等 相關要求,致力於完善ESG治理體系、管理流 程及信息披露,確保建立合適及有效的ESG工 作運行機制。董事會監督決策ESG相關事宜, 結合管理運營及利益相關方溝通要求,確定本 公司可持續發展工作重點,以更好地履行可持 續發展責任。

ESG管理願景

本公司從事應用於半導體及太陽能設備業務的 生產力驅動型的先進製造業。其亦於中國經營 一項油氣生產項目。於二零二二年三月三十一 日,本公司已投資中國以及海外的多家投資組 合公司。

Regarding the upstream cruel oil assets, Hongbo Mining, the Company's subsidiary, engaged in upstream oil exploration, development, production and sale of crude oil in China, the Company has adhered to the development philosophy of "energy conservation, emissions reduction, green development, and safety as top priority" to achieve green and secure development while continuously improving quality and efficiency and provide society with high-quality oil resources. At the same time, the Company has further increased its comprehensive strength by focusing on talent development, technological innovation, supervision and management and performance optimization.

The Company has evaluated and considered that the application of advanced manufacturing will be a major global development trend. The key area that the Company now puts efforts and resources is the advanced manufacturing business in cleaning equipment for semiconductor and solar power which focuses on technology and solutions providing high productivity to customers.

Going forward, the Company's top priority will remain to manage the liquidity at the investment portfolio company level in anticipation of continued uncertainty while pursuing the investment strategy on decarbonization and other green asset opportunities, including but not limited to investments in the advanced manufacturing sector. Meanwhile, the Company shall continue to pay close attention to the market environment to seize more business opportunities and consider exiting its existing mature investments so as to recognize the profits. Under the concept of sustainable development, we will further enhance the Company's comprehensive strength through innovative development.

針對上游原油資產方向,本公司在中國運營上 游石油勘探、開發、生產及原油銷售的附屬公 司宏博礦業,秉持「節能減排,綠色發展,安 全至上」的發展理念,爭取在提高質量和效益 的同時實現綠色、安全發展,為社會提供高質 量的石油資源,並通過培育人才,創新開發技 術,實施監督管理,創造最好效益,使本公司 綜合實力得到進一步提升。

本公司評估認為先進製造的應用將會成為全球 發展主流。本公司目前投入努力及資源的關鍵 領域是半導體及太陽能清洗設備的先進製造業 務,側重於為客戶提供高生產力的技術及解決 方案。

展望未來,本公司的首要任務將仍為管理投資 組合公司層面的流動性以應對持續的不確定 性,同時推行去碳化及其他綠色資產機會的投 資戰略,包括但不限於先進製造業投資。此 外,本公司將繼續密切關注市場環境以抓住更 多商機,並考慮退出其現有的成熟投資,以確 認利潤。在可持續發展的理念下,通過創新發 展,進一步提升本公司綜合實力。

STAKEHOLDER ENGAGEMENT

The Company fully considers and effectively responds to the expectations and demands of stakeholders, and works with stakeholders to promote social development and shares development achievements.

利益相關方溝通

本公司充分考慮並有效回應利益相關方的期望 和訴求,與利益相關方共同促進社會發展,共 享發展成果。

Stakeholders 利益相關方	Stakeholder expectations 利益相關方期望	Communication and participation mechanism 溝通與參與機制	The Company's responses 本公司回應
Investors 投資者	 Increase in the Company's market value and profitability 公司市值與盈利水平的提 高 Continuous improvement of the Company's performance in environmental and social responsibility 公司環境和社會責任表現 不斷提升 	 General meetings, information disclosure, and the Company's website 股東大會、信息披 露、公司網站 	 Regularly publishing reports, truthfully and fully disclosing information, and striving to improve performance and creating profits 定期發佈報告,如實、充分地進 行信息披露,努力提升業績、創 造利潤 Improving the Company's governance and risk management level, holding general meetings, strengthening investor relations management, and striving to improve environmental and social responsibility management 提升本公司管治及風險管理水平, 召開股東大會,加強投資者關係 管理,努力提升環境和社會責任 管理
Customers 客戶	 Excellent quality of product 優質的產品質量 Protection of legitimate rights and interests 保障合法權益 	 Signing of contracts and agreements, and customer satisfaction surveys 簽訂合同及協議, 客戶滿意度調查 	and services 提供高質量的產品和服務

		Communication	
Stakeholders 利益相關方	Stakeholder expectations 利益相關方期望	and participation mechanism 溝通與參與機制	The Company's responses 本公司回應
Employees 員工	 Ensuring employee compensation and benefits 保障員工薪酬福利 Care for employee safety and health 關愛員工安全和健康 Providing equal promotion and development opportunities 提供公平晉升和發展機會 Improving communication mechanism and participating in corporate management 完善溝通機制,參與公司 管理 	 Labour contracts and employee satisfaction surveys 勞動合同、員工滿 意度調查 	 Strictly abiding by the terms of labour contracts, and improving the compensation and welfare system 嚴格遵守勞動合同條款,完善薪 酬和福利待遇體系 Providing a safe and healthy working environment 提供安全與健康的工作環境 Offering employee development channels and organizing employee training 提供員工發展通道,組織開展員 工培訓 Providing equal communication channels 提供平等的溝通渠道
Government 政府	 Operating in compliance with rules, laws and regulations, and implementing national policies 遵紀守法、合規經營,貫 徹國家政策 	 Attending government-related meetings 參與政府相關會議 	 Strictly abiding by relevant laws and regulations, continuously strengthening compliance management and responding to relevant national policies 嚴格遵守相關法律法規,持續加 強企業合規管理,響應國家相關 政策

Stakeholders 利益相關方	Stakeholder expectations 利益相關方期望	Communication and participation mechanism 溝通與參與機制	The Company's responses 本公司回應
Suppliers 供應商	 Cooperating in an honest, fair and just manner to achieve mutual benefit and win-win results and promoting industry development 誠信、公平、公正合作, 互利共贏,促進行業發展 	and agreements, and holding bidding and supplier meetings on a regular basis	 With business principles of openness and transparency, actively fulfilling contracts and agreements, implementing an open and transparent procurement model, and creating a responsible supply chain 秉承公開透明的商業原則,積極 履行合同及協議,實施公開透明 的採購模式,打造責任供應鏈
Peers 同業	 Fair competition, honest cooperation, transparent and open information 公平競爭、誠實合作、信息透明公開 Following industry norms 	 Communicate with relevant agencies 與相關機構交流溝通 	 Strengthening exchanges and cooperation with peers to jointly create a healthy and orderly competition environment 加強與同業的交流與合作,共同營造健康、有序的競爭環境
	and promoting industrial innovation ● 遵守行業規範・促進產業 創新		• Engaging in industrial innovation and research, pursuing mutual benefit and win-win results, and common progress, participating in industry evaluation, and providing suggestions for industry standardization

 參與產業創新研究,互惠共贏, 共同進步,參與行業評優,為行 業規範提供建議

MATERIALITY ASSESSMENT

In accordance with the Stock Exchange's ESG Reporting Guide and the Global Reporting Initiative's materiality analysis procedures, the Company collected issues of concern to major stakeholders through forms such as questionnaires and interviews. A materiality analysis was conducted to prioritize and identify the Company and its subsidiaries' material ESG issues that were disclosed in this report.

Materiality Assessment Process

- ESG issues relevant to the Company and its subsidiaries were identified through analysis of the Stock Exchange's ESG Reporting Guide and issues disclosed by peers;
- (2) Key stakeholders were invited to assess the importance of identified issues. Internal stakeholders mainly assessed the issues from the perspective of the Company and its subsidiaries' long-term development strategy, management improvement, urgency of investment and competitive advantage, while external stakeholders mainly considered the evaluation of the Company and its subsidiaries and the influence of decisions and the influence on their interests. The results of assessment by internal and external stakeholders were integrated to create an initial materiality matrix;
- (3) The management of the Company and its subsidiaries reviewed the priorities of the issues and reported them to the Board for review;
- (4) After the reporting period, the Company and its subsidiaries will invite internal and external stakeholders to give feedback on the contents of the current report to prepare for the next report.

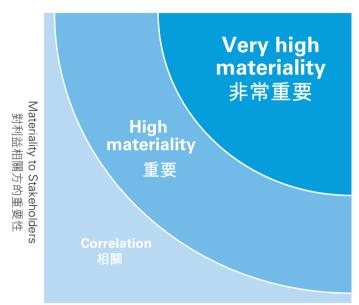
重要性評估

本公司根據聯交所ESG報告指引要求,參考全 球報告倡議組織有關實質性分析的程序,通過 調查問卷、訪談等形式,收集主要利益相關方 關注的議題,並進行重要性分析和排序,確定 本公司及其附屬公司在環境、社會及管治方面 的重要議題,並在本報告中進行披露。

重要性評估流程

- (1) 通過分析聯交所ESG報告指引和同業披露的議題,識別出與本公司及其附屬公司相關的ESG議題;
- (2) 邀請重要利益相關方對所識別出的議題 重要性進行評估,其中內部利益相關方 主要從本公司及其附屬公司長遠發展戰 略角度、管理提升角度、投入急迫性角 度以及競爭優勢角度進行考慮,外部利 益相關方主要從對本公司及其附屬公司 評價和決策的影響程度以及對外部利益 相關方自身利益影響的角度進行考慮; 整合內外部利益相關方的評估情況,形 成重要性矩陣初稿;
- (3) 本公司及其附屬公司管理層覆核議題重 要性排序,並由董事會審議;
- (4) 報告期後,本公司及其附屬公司將組織 內外部利益相關方對本期報告內容進行 反饋,為下一期報告做準備。

Issue Materiality Matrix



Materiality to operation management 對經營管理的重要性

議題重要性矩陣

Very high materiality 非常重要

Product quality and after-sales services Business ethics and anti-corruption 產品質量及售後服務 Protection of intellectual property rights and technological innovation 知識產權保護和科技創新 Customer relationship management

灾戶關係答押 Occupational health and safety

職業健康與安全

High materiality

重要 Use of water resource 水資源使用 Wastewater emission 廢水排放 Greenhouse gas emission 溫室氣體排放

Development and training 發展及培訓 **Biodiversity Conservation** 生物多樣性保護

商業道德與反腐 **Customer privacy management** 客戶隱私管理

Supply chain management 供應鏈管理 Employees' rights and benefits 員工權益與福利

Use of energy 能源使用 Waste emission 廢棄物排放

Corporate citizen and charity 企業公民與慈善 Climate change 氣候變化

155

1. ENVIRONMENTAL PROTECTION, ENERGY CONSERVATION AND EMISSION REDUCTION

Earth is the home for human survival. Protecting the Earth's environment, conservation and recycling of resources are the incumbent obligation of the Company as an enterprise citizen. The Company and its subsidiaries have always strictly followed the laws, regulations and policies on resource preservation and environmental protection, including Environmental Protection Law of the People's Republic of China (《中華人民共和國環境保護 法》, Energy Conservation Law of the People's Republic of China (《中華人民共和國節約能源法》) and Plan of Ecological and Environmental Protection during the 14th Five-Year Plan Period in Inner Mongolia Autonomous Region (《內蒙古自治區"十四五"生 態環境保護規劃》). The Company and its subsidiaries have been committed to fulfilling its environmental responsibilities by increasing investment in energy conservation, emissions reduction and environmental protection, increasing resource utilization efficiency, reducing pollutant emissions, and reducing the impact on the ecological environment of in the operating regions.

During the reporting period, the Company and its subsidiaries did not have any environmental pollution and ecological damage accidents, or waste management violation events.

1. 保護環境 節能減排

地球是人類賴以生存的家園,保護地球 環境、節約和資源的循環利用是本公司 作為企業公民義不容辭的責任。本公司 及附屬公司始終嚴格貫徹《中華人民共和 國環境保護法》《中華人民共和國節約能 源法》《內蒙古自治區「十四五」生態環境 保護規劃》等資源節約和環境保護的法律 法規與方針政策。本公司及附屬公司積 極主動承擔環保責任,加大節能減排和 環保投入力度,提高資源利用效率,減 少污染物排放,降低對生產運營地區生 態環境的影響。

於報告期內,本公司及附屬公司未發生 環境污染和生態破壞事故以及廢棄物管 理方面違規事件。

1.1 Emissions Management

The Company and its subsidiaries have strictly complied Environmental Protection Law of the People's Republic of China (《中華人民共和國環境保護法》), Law of the People's Republic of China on Prevention and Control of Atmospheric Pollution (《中華人民共和國大氣污染防治法》), Law of the People's Republic of China on the Prevention and Control of Environmental Pollution Caused by Solid Wastes (《中華人民共和國固體廢物污染環境防治法》). Water Law of the People's Republic of China (《中華人民共 和國水法》, Law of the People's Republic of China on Prevention and Control of Water Pollution (《中華人民共和國 水污染防治法》), Environmental Impact Assessment Law of the People's Republic of China (《中華人民共和國環境影響 評價法》 and other related pollution prevention law, and Regulation on Urban Drainage and Sewage Treatment (《城 鎮排水與污水處理條例》) and Administrative Regulations on Environmental Protection for Construction Projects (《建設 項目環境保護管理條例》). The Company and its subsidiaries will continue to pursue the concepts of energy conservation, consumption reduction, and environmental protection to reduce emissions at the source. We will always keep the long-term goal of promoting the process of emission, waste management and environmental protection, and finally realize the concept of recycling economy and follow the path of sustainable development. Hongbo Mining, the Company's subsidiary, has formulated Rules on Environmental Protection Management (《環境保護 管理辦法》), Management System for Protecting 212 Oil Region Environment (《212油區環境保護管理制度》), Byelaws for Handover in Oil Well Operations《油井作業交井細則》 , Bye-laws for Well Drilling, Withdrawal after Well Completion and Handover (《礦業鑽井完井撤場交井細則》) and Hongbo Mining Hazardous Waste Safe Disposal Management Rules (《宏博礦業危險廢物安全處置管理辦法》). The Management Rules have clear provisions in six major aspects such as environmental protection measures, environmental impact assessment, "three simultaneous" management, environmental hidden danger management, environmental monitoring and environmental performance evaluation. The Management System for Oil Region is tailored to specific oil regions, including vehicle route planning, daily environmental health maintenance and garbage collection in well site, storage of materials and waste & scraps, and deployment of impervious cloth, and ensures that various departments and teams fulfill their due responsibilities. Bye Laws for Handover standardized the environmental management requirements for handover and withdrawal after completion.

1.1 排放物管理

本公司及附屬公司嚴格遵守《中華 人民共和國環境保護法》《中華人民 共和國大氣污染防治法》《中華人民 共和國固體廢物污染環境防治法》 《中華人民共和國水法》《中華人民 共和國水污染防治法》《中華人民共 和國環境影響評價法》等相關污染 防治法律和《城鎮排水與污水處理 條例》《建設項目環境保護管理條 例》等法規。本公司及附屬公司將 持續推行節能降耗、綠色環保的理 念,從源頭減少排放物產生。我們 將始終以促進排放物、廢棄物管理 及環境保護進程為長期目標,最終 實現循環經濟理念,走可持續發展 道路。本公司附屬公司宏博礦業制 定了《環境保護管理辦法》《212油 區環境保護管理制度》《油井作業交 井細則》《礦業鑽井完井撤場交井細 則》《宏博礦業危險廢物安全處置管 理辦法》,管理辦法從環境保護措 施、環境影響評價、「三同時」管 理、環保隱患治理、環境監測及環 保考核等六大方面做了明確的管理 規定;油區管理制度則針對特定油 區因地制宜,內容包括:車輛行駛 線路規劃、井場日常環境衛生和垃 圾清理、材料和廢舊材料保管、防 滲布的鋪設等方面,並落實責任到 各部門、各團隊; 交井細則規範了 交井和完井撤場時的環境管理要 求。

In terms of implementation, Hongbo Mining, in accordance with the above relevant management rules, has also put in place an effective management mechanism for implementation, and stipulates a specific implementation of the management system that led by Safety and Environmental Protection Department, Engineering Operation assume the organization and supervision and the relevant functional departments and project contractor units act as the principal of liability, which has distinct rights and responsibilities and implement the responsibility at various levels to integrated management, with an aim of effectively implementing environmental protection tasks.

1.1.1 Reduction of Greenhouse Gas Emissions

In line with the Address to Climate Change Plan during the 14th Five-Year Plan Period in Inner Mongolia Autonomous Region (《內蒙古自治區"十四五"應對氣 候變化規劃》) and other policy documents, Hongbo Mining has thoroughly implemented national environmental protection guidelines and policies and strictly controlled its greenhouse gas emissions.

Greenhouse gas (GHG) emissions generated by Hongbo Mining from its crude oil production, collection, transmission and processing activities are mainly carbon dioxide. Scope 1 emissions are mainly from the following sources:

 GHG emissions resulting from diesel combustion for power in oil-water well maintenance activities; 在執行方面,宏博礦業依據以上相 關管理辦法,建立了行之有效的管 理機制,規定了由安全環保部為主 導,工程運行部負責組織、監督, 各職能部門和工程承包單位作為責 任主體,具體執行的管理體系,責 權明確,層層落寬,綜合治理,切 實搞好環境保護工作。

1.1.1 溫室氣體減排措施

宏博礦業以《內蒙古自治區 「十四五」應對氣候變化規劃》 等政策文件為指導依據,貫 徹落實國家環境保護方針、 政策,嚴格控制溫室氣體排 放。

宏博礦業在原油生產、集輸 和處理過程中產生的溫室氣 體主要為二氧化碳,範圍一 排放主要產生於以下幾個環 節:

 用於油水井維護作業過 程中的作為動力的柴油 燃燒產生的溫室氣體;

GHG emissions resulting from natural gas 油氣集輸系統中用於管 combustion for oil and gas transmission pipeline 線伴熱和生活基地冬季 heating and domestic heating in winter; 取暖燃燒天然氣產生的 溫室氣體; GHG emissions resulting from well testing 生產過程中試井放空、 release, process release and escape during 工藝放空及開採挑逸產 production. 生的溫室氣體。 Scope 2¹ emissions are mainly from the generation of 範圍二1氣體主要來源於外購 purchased electricity. 電力。 **Greenhouse Gas Emissions FY2021**² FY2020 二零二一財年² 零二零財年 溫室氣體排放情況 溫室氣體排放總量 Total greenhouse gas emissions (tCO₂ equivalent) (噸二氧化碳當量) 12.672.13 10.861.14 Scope 1 greenhouse gas emissions³ 溫室氣體範圍一排放量3 (tCO₂ equivalent) (噸二氧化碳當量) 4.118.26 5.188.70 Scope 2 greenhouse gas emissions 溫室氣體範圍二排放量 (tCO₂ equivalent) (噸二氧化碳當量) 8,553.87 5,672.45 Intensity of greenhouse gas emissions 溫室氣體排放強度 (tCO₂ equivalent/t crude output) (噸二氧化碳當量/ 噸原油產量) 0.32 0.24

¹ In accordance with Appendix 2: Reporting Guidance on Environmental KPIs published by the Stock Exchange, Scope 1 emissions are direct emissions from operations that are owned or controlled by the company and Scope 2 emissions are "indirect energy" emissions resulting from the purchased or acquired electricity, heating, cooling and steam consumed within the company.

¹ 根據香港聯交所公佈的《附錄二:環境關鍵績效指標匯報指引》中的規定,範圍一為涵蓋由公司擁有或控制的業務直接產生的溫室氣體排放,範圍二 為涵蓋來自公司內部消耗(購回來的或取得的)電力、熱能、冷凍及蒸汽所導致的「間接能源」溫室氣體排放。

In FY2020, Hongbo Mining adopted production restriction measures and shut down some oil wells due to the impact of the pandemic and international oil prices. In FY2021, with the recovery of international oil prices, Hongbo Mining did not adopt production restriction measures and thus greenhouse gas emissions increased, resulting in an increase in greenhouse gas emissions. The intensity of greenhouse gas emissions has increased as a result of the natural decline in oil production per well and in total annual oil production by Hongbo Mining as the duration of mining increases.

² 二零二零財年因疫情及國際油價影響,宏博礦業採取了限產措施,對部分油井進行關停,二零二一財年隨著國際油價的回暖,沒有採取限產措施,因而溫室氣體排放量有所上升。由於隨著開採時間的延長,單井產油量和宏博礦業總的年產油量出現自然遞減,因此溫室氣體排放強度有所上升。

³ Hongbo Mining does not use gas flares in its oil and gas production and therefore does not have GHG emissions from them. GHG emissions from well testing, process release and production escape are less.

³ 宏博礦業在油氣開採過程中無火炬裝置,因此不涉及火炬燃燒排放溫室氣體,試井、工藝放空及開採逃逸的溫室氣體較少。

To reduce GHG emissions, Hongbo Mining has taken a series of measures. Examples include gathering associated natural gas in crude oil production and using it for heating and electricity generation of Hongbo Mining; adjusting thermal system parameters according to season in a timely way to plan natural gas utilization optimally; developing scientific working schedules with reasonable activation and deactivation for oil wells with insufficient liquid supply to pump oil by interval and thus effectively reduce electricity consumption; promoting new applications such as intelligent variable frequency control cabinet and alloy anti-wax devices to save electricity consumption; and adding reactive power compensators to improve the power factor of power grids, reduce the loss of supply transformers and transmission lines, and enhance power supply efficiency.

During the reporting period, Hongbo Mining reduced energy consumption and greenhouse gas emissions by combustion of 1,943,300 standard cubic meters of associated natural gas for heating and power generation. Among which, Hongbo Mining consumed 1,505,300 standard cubic meters of associated natural gas for heating (saving approximately 51.93 GJ of thermal energy); 437,900 standard cubic meters of associated natural gas for power generation (saving approximately 1,313,400 kWh of electricity); with a total reduction of approximately 6,442.17 tCO₂ equivalent of GHS emissions.

為減少溫室氣體排放,宏博 礦業採取了一系列措施,例 如:收集原油開採過程中的 伴生天然氣,並用於宏博礦 業的供熱和發電; 對熱力系 統參數根據不同季節進行及 時調整,合理規劃天然氣用 量; 對供液不足的油井制定 科學工作周期,合理啟停, 實施間歇性抽油作業,有效 降低耗電量;推廣智能變頻 控制櫃及新型合金防蠟器等 新技術的應用,節約電能的 消耗;加裝無功補償器,提 高電網的功率因數,降低供 電變壓器和輸送線路的損 耗,提高供電效率。

於報告期內,宏博礦業通過 燃燒194.33萬標準立方米伴 生天然氣供熱及發電,減少 能源消耗和溫室氣體排放。 其中,宏博礦業消耗150.53 萬標準立方米伴生天然氣用 於供熱,節約熱能約51.93仟 兆焦耳;燃燒43.79萬標準立 方米伴生天然氣用於發電, 節約電能約131.34萬仟瓦時; 共減少溫室氣體排放約 6,442.17噸二氧化碳當量。

1.1.2 Waste Gas Generation and Management

The air pollutants generated by Hongbo Mining from its business operation are mainly sulphur dioxide, oxynitride and soot resulting from natural gas combustion of its heating furnaces and generating units and petrol and diesel combustion.

1.1.2 廢氣的產生及管理

宏博礦業運營過程中產生的 大氣污染物主要為加熱鍋爐 及發電機組燃燒天然氣,以 及汽油和柴油燃燒產生的二 氧化硫、氮氧化物和煙塵。

Waste Gas Emissions 廢氣排放情況		FY2021 ⁴ 二零二一財年⁴	FY2020 二零二零財年
Sulphur dioxide emissions (t)	二氧化硫排放量(噸)	0.39	0.39
Oxynitride emissions (t)	氮氧化物排放量(噸)	3.63	3.85
Particulate matter emissions (t)	顆粒物排放量(噸)	0.55	0.52
Intensity of sulphur dioxide	二氧化硫排放強度		
emissions (g/t crude output)	(克/噸原油產量)	9.82	8.75
Intensity of oxynitride emissions	氮氧化物排放強度		
(g/t crude output)	(克/噸原油產量)	91.43	85.26
Intensity of particulate matter	顆粒物排放強度		
emissions (g/t crude output)	(克/噸原油產量)	13.85	11.47

To reduce the impact of its business operation on the atmospheric environment, Hongbo Mining has adopted the corresponding eco-friendly measures, including adding natural gas collection devices to all wellheads for centralized recycling; replacing oil well maintenance equipment with oil and gas dual-purpose boilers or pure gas-fired boilers for heating; strengthening vehicle management by strictly controlling the number of vehicles and reducing frequency of use; and continuing to phase out largedisplacement and high fuel consumption engineering vehicles in a planned way to reduce petrol and diesel consumption.

⁴ The oil production per well and total annual oil production of Hongbo Mining has naturally declined with the extension of the mining, resulting in the rise of intensity of waste Gas Emissions in FY2021.

⁴ 由於隨著開採時間的延長,單井產油量和宏博礦業總的年產油量出現自然遞減,因此二零二一財年廢氣排放強度有所提高。

According to the environmental impact assessment report provided by a third-party agency throughout the project construction period, the ratio of maximum landed concentration of atmospheric pollutant emission emitted by Hongbo Mining (the occupancy rate) was only 0.23%, indicating that its business operation does not have a significant impact on ambient air quality.

In addition, in terms of global energy assets investment and management, the Company has successfully made deployments along the clean energy (natural gas) industry chain, because natural gas, as a clean energy source, can reduce sulphur dioxide and dust emissions by nearly 100%, carbon dioxide emissions by 60% and oxynitride emissions by 50%. Further than that, the Company continues to implement the investment strategy of decarbonization and other green asset opportunities, and is optimistic about investment opportunities in advanced manufacturing. As of the end of the reporting date, the main investments held by the Company are as follows:

In July 2017, the Company completed the subscription of shares allotted by Jiangxi JOVO Energy Company Limited (江西九豐能源股份有限公司) ("JOVO") by making an investment of RMB100 million. JOVO has begun operation from 1990 and is principally engaged in clean energy businesses, including importing, processing and sale of the industrial products of liquified petroleum gas and LNG. JOVO has subsequently completed the initial public offering application and review process (the "IPO"), and trading of its shares on the Shanghai Stock Exchange commenced on 25 May 2021 (stock code: 605090).

經第三方機構提供的環境影響評價報告顯示,在整個項 目建設期內宏博礦業所排放 的大氣污染物的最大落地濃 度佔標準濃度的比率(佔標 率)僅為0.23%,環境空氣質 量不會因為生產運行而受到 較大影響。

此外,本公司在全球能源資 產投資及管理方面,已成功 在清潔能源一天然氣產業鏈 進行了佈局。因為天然氣鏈 進行了佈局。因為天然氣能 之氧化硫和粉塵排放量 100%,減少二氧化碳排放量 60%和氮氧化合物排放量 50%。同時,本公司繼續 行去碳化及其他綠色資產機 會的投資戰略,看好先進製 造的投資機會。截至報告期 末,本公司持有的主要投資 如下:

二零一七年七月,本公司 投資人民幣100.000.000 元,認購江西九豐能源 有限公司(「九豐」)配發 的股份。九豐從一九九 零年開始運營,主要從 事清潔能源業務,包括 進口、加工及銷售液化 石油氣及液化天然氣 工業產品。九豐其後完 成首次公開發行申請 及審議程序(「首次公 **開發行**」),其股份於 二零二一年五月二十五 日在上海證券交易所 開始買賣(股份代號: 605090) •

- In September 2018, the Company, through its subsidiaries, has enter into the agreement for a joint venture with JUSDA Supply Chain Management International CO., LTD. ("JUSDA") and the management team, established a joint venture company to provide liquefied natural gas ("LNG") logistics transportation solutions, including LNG tank logistics business. The joint venture company aims to provide separate LNG logistics services to the industry, to satisfy the global end-users demand for LNG.
- In March 2021, the Company through its subsidiaries, entered into a revised and restated limited partnership agreement with the partners of Fortuna I SP and Soview International Fund LP (the "Fund"), which has been approved to become a limited partner of the Fund. The Fund is mainly focused on advanced manufacturing investment, and the Company committed US\$105 million (approximately HK\$815 million).
- Two subsidiaries, PDT Shanghai and PDT Xuzhou, were established on 14 January 2022 and 22 February 2022, respectively, which are principally engaged in the manufacture and sale of (i) the semiconductor equipment (including but not limited to backside thinning equipment, bulk cleaning equipment, solvent equipment, SPM cleaning equipment with specifications of 6 inches, 8 inches and 12 inches and PECVD equipment) and (ii) solar power equipment (including but not limited to cleaning equipment and copper plating equipment).

- 二零一八年九月,本公 司通過附屬公司與準時 達國際供應鏈管理有限 公司(「準時達」)及管理 團隊達成成立合資公司 的協議,提供液化天然 氣(「LNG」)物流運輸 次方案,其中包括LNG 罐箱物流業務。合資公 司旨在為行業提供到立 的LNG物流服務,以滿 足全球終端用戶對LNG 的需求。
- 二零二一年三月,本公 司通過附屬公司和 Fortuna I SP與Soview International Fund LP (「該基金」)之合夥人訂 立了經修訂及重列有限 合夥協議,已獲准成為 一家主要專注於先進製 造業的基金的有限合夥 人,並認繳出資 105,000,000美元(約 815,000,000港元)。
- 分別於二零二二年一月 十四日及二零二二年二 月二十二日成立上海普 達特及徐州普達明爾(i) 半導體(包括但不限於 背側薄設備、批量清稅 設備、溶劑設備、規格 為6吋、8吋及12吋的 SPM清 洗 設 備 及 PECVD設備)及(ii)太陽 能(包括但不限於清洗 設備及銅電鍍設備)設 備的製造及銷售業務。

1.1.3 Waste Generation and Management

The Company and its subsidiaries comply with the management policies on the Implementation Plan for Domestic Waste Classification System (《生活垃圾分類制度實施方案》) issued by the State in its daily operations, classify and dispose of waste, and have established corresponding disposal specifications for different types of waste.

Meanwhile, all oil and gas exploitation projects of Hongbo Mining are contracted, but Hongbo Mining is responsible for supervision of waste transfer and storage of the contractors. Hongbo Mining attaches great importance to waste generation, reducing, gathering, transport, storage and disposal. Typically, Hongbo Mining signs a service contract with a project contractor before starting the Project, supervises its waste disposal, and conducts strict acceptance inspection of waste disposal. By promoting technological innovation, improving management mechanisms, adopting centralized recovery, and improving utilization efficiency, Hongbo Mining has been continuously advancing non-hazardous disposal and recycling of waste.

1.1.3 廢棄物產生及管理

本公司和附屬公司在日常和 工作中遵守國家《生活垃圾分 類制度實施方案》的管理政 策,對垃圾進行分類和處 置,針對不同類別的廢棄 物,制定了相應的處理規範。

其中, 宏博礦業的油氣開採 項目均由工程項目承包商負 **責**,但同時宏博礦業在承包 商對廢棄物的轉運和存儲等 環節負有監督責任,宏博礦 業十分重視廢棄物的產生、 減量、集運、存儲和處置。 宏博礦業與工程項目承包商 於項目之初簽訂服務合同, 並監督其廢棄物處理情況, 對廢棄物處理結果進行嚴格 驗收。宏博礦業通過技術創 新、完善管理機制、集中回 收、提高利用率的方法,推 進廢棄物無害化處理和資源 化利用。

Waste Emissions 廢棄物排放情況		FY2021 二零二一財年	FY2020 二零二零財年
Total hazardous waste emissions (t) [:]	,有害廢棄物產生總量(噸)5	347.00	4.14
Oil sludge (t)	油泥(噸)	347.00	4.14
Intensity of hazardous wastes	有害廢棄物產生密度		
(kg/t crude output)	(千克/噸原油產量)	8.74	0.09
Total non-hazardous waste	無害廢棄物產生總量(噸)		
emissions (t)		65.00	79.10
Waste packaging materials (t)	廢棄包裝材料(噸)	0.20	0.20
Scrap metal (t)	廢棄的金屬(噸)	1.00	1.00
Domestic waste (t)	生活垃圾(噸)	63.80	77.90
Intensity of non-hazardous wastes	無害廢棄物產生密度		
(kg/t crude output)	(千克/噸原油產量)	1.63	1.75

During this reporting period, Hongbo Mining carried out dredging operations on 300m³ waste oil basins and 200m³ waste oil tanks in the gathering and transportation station, resulting in much higher production of oil sludge than the previous reporting period.

本報告期內宏博礦業對集輸站300m³污油池和200m³污油罐進行了清淤操作,導致本報告期內油泥產生量遠高於上一報告期。

Hazardous Waste

The hazardous waste generated by the Company and its subsidiaries, during the daily office operation mainly includes waste lamps, waste batteries, waste thermometers, toner cartridges, ink cartridges and masks, etc.. The details are as follows:

- Waste lamps, waste batteries and waste thermometers contain mercury, lead and other substances, which will pose a serious risk to the soil if not properly recycled and disposed of. Mercury is easily volatile and can endanger human life and health if inhaled.
- Toner cartridges and ink cartridges are important components of printers. The powder particles inside are highly absorbent due to the electrical charge and can easily enter the human body, which may cause respiratory diseases. Longterm exposure is harmful to human health. The coating components may contain heavy metals such as lead, which can cause heavy metal contamination.
- People who contacts mask may have risk of virus transmission as face masks can carry bacteria. There is also the possibility of aerosolisation (generating particles in the air) or small amounts of virus dispersing into air, which can easily cause secondary contamination or transmission in this special period.

有害廢棄物

本公司及附屬公司在辦公過 程產生的有害廢棄物主要有 報廢燈管、廢棄電池、廢溫 度計、硒鼓、墨盒、口罩 等,具體情況如下:

- 報廢燈管、廢棄電池、
 廢溫度計等含有汞、鉛
 等物質,如不妥善回收
 處理,將會對土壤產生
 嚴重危害,尤其是汞,
 易揮發,人若誤吸還會
 危及生命健康。
- 硒鼓和墨盒作為打印機的重要成分,裡面的粉狀顆粒由於具有電荷,吸附性極強,非常容易進入人體,可能會導致呼吸道疾病,長期接觸有害於人體健康,其中的塗料成分中有可能會含有鉛等重金屬成分, 會導致重金屬污染。
- 口罩會攜帶細菌,當有 人與口罩接觸時,就有 可能傳播病毒;也有可 能出現氣溶膠化(產生 空氣中的顆粒)或少量 病毒在空氣中傳播,現 下特殊時期很容易帶來 二次污染或傳播。

The Company and its subsidiaries adopted the following hazardous waste disposal management measures during the course of its office operation:

- Hazardous waste containers are provided in the office area, clearly labelled according to the classification of hazardous waste, and managed by dedicated staff.
- (2) Hazardous waste sites shall be facilitated with functions protecting from the sun, rain, leaks and re-entrainment of dust.
- (3) Hazardous waste should be transferred to property cleaners by adopting safe and noncontaminating packaging materials and methods, and take effective measures to prevent spillage, dispersion and breakage.

The Company and its subsidiaries are committed to reducing hazardous waste by saving the use of office supplies such as toner and ink cartridges and batteries, adopting paperless network office as much as possible and reducing use of paper documents, reducing the use of light in office areas during the day and night time to extend lamp life, and replacing traditional mercury thermometers with sensing devices for temperature measurement. It is worth mentioning that Hongbo Mining has recycled all waste toner cartridges by adding carbon powder and did not generate any hazardous office waste including waste toner cartridge during the reporting period. 本公司及附屬公司在辦公過 程中採取以下幾方面的有害 廢棄物處置管理措施:

- (1) 辦公區內設置有害廢棄 物堆放容器,根據有害 廢棄物的分類情況分 區,做出明顯標識,安 排專人進行管理。
- (2) 有害廢棄物放置場所應 具有防曬、防雨、防滲 漏和防二次揚塵等功 能。
- (3) 有害廢棄物需要轉移給 物業清潔人員時,應選 擇安全和不污染的包裝 材料和方式,採取有效 的措施防止洩露、散逸 和破損。

In addition to the above mentioned situations at office, another main hazardous waste resulting from the crude oil exploitation, treatment, storage and formation testing activities of Hongbo Mining are collectively referred to as oil sludge, including paraffin wax coagulated from crude oil, heavy oil deposited on tank bottoms of the gathering and transportation station, flocs formed by cleaning agents during wastewater treatment, and waste resulting from equipment and pipeline corrosion. These substances are toxic to some extent have flammable characteristics and, if directly discharged without proper treatment, will cause pollution to the surrounding soil, water and air and, if landfilled without remediation, will cause serious pollution to underground water and seriously damage the existing ecosystem such as trees and vegetation.

除上述辦公過程以外,宏博 礦業在原油開採、處理、儲 存及試油過程中還會產生有 害廢棄物,主要為油泥,包 括開採過程中,原油中凝結 出的蠟塊、集輸站儲油罐體 底部沉澱的油污泥、污水處 理中投入淨化劑形成絮體及 設備、管道腐蝕產生垢污。 這些物質具有一定的毒性和 易燃特徵,若不加以處理百 接排放,對周圍土壤、水 體、空氣都將造成污染;任 意填埋,會導致地下水嚴重 污染,樹木、植被等自然生 態的嚴重破壞。

In line with the principle of reducing and recycling, Hongbo Mining has engaged a professional third-party team to design and expand the sewage treatment system, which has increased the treatment capacity by 5 times. This greatly reduced the suspended substance in the sewage, thereby reducing the sediment in the pipeline and the corrosion to the pipe wall. Meanwhile, Hongbo Mining has taken effective measures to reduce oil sludge, including injecting liquid active solvents into producing wells and washing the wax deposited on well walls and bottoms with high-temperature liquid on a regular basis; and washing pipelines with neutral or faintly acid aqueous solutions to accelerate breakdown of coagulations and sediments and achieve grease and grime removal. Hongbo Mining has formulated the Hongbo Mining Plan for Managing Hazardous Waste (《宏博礦業危險廢物管理計劃》) regarding hazardous waste collection and disposal, with a dedicated environmental protection officer responsible for having the equipment cleansed on a regular basis and supervising relevant personnel to transport hazardous wastes to the gathering and transportation station for centralized disposal, where oil sludge and other wastes are converted to non-hazardous wastes through a series of processes including heating, filtration, precipitation and dehydration. This work is contracted to a local certified hazardous waste disposal company. In FY2021, Hongbo Mining entrusted a company with hazardous waste transfer and disposal gualifications to clean a 300-cubic-meter sewage tank, and transfer 251.14 cubic meters of oily sludge and implement harmless treatment for it. According to the contract, the service provider has assisted in completing the application procedures related to the filing of agreement, receipt of a joint inventory and transfer of hazardous waste with the major government administrative departments.

宏博礦業本著減量化、無害 化的原则,聘請專業第三方 **圆**隊,設計並擴建了污水處 理系統,擴建後處理能力提 高到原來的5倍,大幅降低 了污水中懸浮物質,進而降 低了管道中的沉澱物和對管 壁的腐蝕強度;通過定期向 生產井內注入液態活性溶劑 和高溫洗井降低油井管壁上 和井底附近的積蠟;使用中 性或弱酸性綜合液清洗管 線·加速了管道中沉積物油 分中的凝結物和淤渣的解 體,使其溶解剝離以達到脱 脂和去垢的效果,減少了油 污的產生。宏博礦業針對有 害廢棄物收集及處理制定了 《宏博礦業危險廢物管理計 劃》,明確要求由指定的環保 管理專員負責,定期對設備 進行清理,監督相關工作人 員將有害廢棄物運送至集輸 站集中處理: 通過加熱、過 濾、沉澱、脱水等過程,將 油泥及其他垢污轉變成殘 渣,委託當地一家具有專業 資質的危險廢物處理公司定 期收集和處理。2021財年, 宏博礦業委託具有危廢轉 移、處置資質的公司,完成 300立方米污水池清洗1具, 轉移並無害化處理含油污泥 251.14立方米,服務方已按 合同約定,協助完成政府主 要管理部門的協議備案、聯 單領取及危廢轉移相關申請 手續。

Non-hazardous Waste

Non-hazardous waste generated during the operations of the Company and its subsidiaries is divided into recyclable and non-recyclable nonhazardous waste. Recyclable non-hazardous waste mainly includes plastic packaging materials of purchased equipment, scrap metal (tools, wires and parts), discarded plastic bottles and wastepaper, and non-recyclable non-hazardous waste mainly includes domestic waste such as food residues and cigarette butts.

The Company and its subsidiaries advocate paperless office and double-sided paper use, reuse of copy paper, office online and electronic circulation; reduce the use of paper and plastic cups and promote the use of glass cups instead; reduce take-away meals and treasure food; and actively implement domestic waste classification.

In the actual implementing process, the Company and its subsidiaries separates non-hazardous wastes by type, with packaging materials and scrap metal of Hongbo Mining being handed over to qualified solid waste disposal companies, waste such as paper and plastic bottles that cannot be reused being sent to separate drop-off areas for recycling, and domestic waste being stored and managed by category and being strictly prohibited to be discharged directly into sewers and public toilets and instead, being disposed of in the perishable waste collection bins in office and production sites. Subsidiaries with their own facilities are required to establish temporary waste storage facilities to prevent waste leakage, and waste shall be transported to sites designated by government authorities periodically for centralized disposal by the relevant department.

無害廢棄物

本公司及附屬公司運營過程 中產生的無害廢棄物分為可 回收無害廢棄物和不可回收 無害廢棄物。可回收無害廢 棄物主要包括購買設備等的 塑料包裝材料、廢棄的金屬 (工具、管線、部件)、廢 輕 、管線、部件)、廢 、 一 四 收 無害廢棄物主要為食品殘 渣、煙頭等生活垃圾。

本公司及附屬公司倡導無紙 化辦公、雙面用紙,注意複 印紙再利用,提倡網絡辦公 和電子傳閱;同時減少紙杯 和塑料杯的使用,提倡用玻 璃杯代替;減少外賣用餐, 愛惜糧食;積極踐行生活垃 圾分類等。

在實際執行過程中,本公司 及附屬公司對無害廢棄物進 行分類處理,將宏博礦業的 包裝材料、金屬部件交由有 資質的固體廢棄物處理公 司。設立無法再利用的紙 張、塑料瓶等廢棄物的單獨 投放區,做回收處理;生活 垃圾實行分類儲存、分類投 放管理,嚴禁直接排入下水 道、公共廁所,應倒入辦公 生產場所設置的易腐垃圾收 集桶;針對自有設施的附屬 公司,要求其建立了臨時垃 圾貯存設施,防止垃圾流 失,定期統一送至政府部門 指定的垃圾場由相關部門集 中處理。

Moreover, Hongbo Mining has striven to reduce the generation of non-hazardous wastes by tackling their sources through multiple effective measures, including: adopting new techniques such as using the sucker rod centralizer and oil tube lining to reduce the eccentric wear caused by long-term sucker rod trips on the oil tube, extending the workover intervals of oil wells, and reducing waste pipes caused by sucker rod fray; maintaining, repairing and treating for corrosion resistance pipelines and oil tube on a regular basis to extend their service life; using neutral detergents to extend the service life of pipelines and equipment; repairing and reusing decommissioned pipelines, with the decommissioned pipelines being put into use again safely after expiration of service life accounting for approximately 25% of all decommissioned pipelines.

1.1.4 Wastewater Management

The wastewater generated by the Company mainly includes cleaning water and domestic wastewater generated during the course of daily office work, as well as the stratum sewage generated by Hongbo Mining in its production process.

The Company and its subsidiaries have strictly complied with relevant laws and regulations and national, local and industry standards including Water Law of the People's Republic of China (《中華人民共 和國水法》), Law of the People's Republic of China on Prevention and Control of Water Pollution (《中華人民 共和國水污染防治法》 and Integrated Wastewater Discharge Standard (《污水綜合排放標準》(GB 8978-1996)). By taking the measures of "locating the source, controlling the process, utilizing by different levels and recycling" and based on the principle of source control and recycling, Hongbo Mining collects the sewage generated during crude oil exploitation through the gathering and transportation station for separation from the crude oil and sedimentation, and then injects it back to the stratum after wastewater treatment to facilitate oil exploitation. The whole system is a closed loop where the wastewater can be fully recycled, thereby achieving zero emission.

不僅如此,為減少無害廢棄 物的產生量,宏博礦業從無 害廢棄物產生源頭入手,採 取了多種有效措施,例如: 採取新工藝,使用抽油桿注 塑扶正器和油管內襯,降低 抽油桿長期起下對油管的偏 磨,加長了油井的免修期, 並減少因抽油桿磨斷造成的 廢棄管材的產生;定期對管 線和油管進行維修和防腐處 理,延長使用壽命;使用中 性的清洗劑,延長管線及設 備的使用壽命;更換下來的 廢棄管線進行修復再利用, 並使得約25%到達使用年限 的管線能夠再次安全使用。

1.1.4 廢水管理

本公司廢水產生的主要途徑 包括日常辦公產生的清潔污 水和生活污水,以及宏博礦 業在生產過程中產生的地層 污水等。

本公司及附屬公司嚴格遵循 《中華人民共和國水法》和《中 華人民共和國水污染防治法》 等相關法規,及《污水綜合排 放標準》(GB 8978-1996)等 國家、地方和行業標準。宏 博礦業依靠「源頭抓起、過程 控制、分級利用和循環利用」 的舉措,根據源頭治理、循 環利用的原則,將伴隨原油 一起採出的地層污水,通過 集輸站分離、沉降後,與原 油分離,經污水處理裝置處 理達標後回注地層,驅動採 油,確保污水的全面回收利 用,實現污水零排放。

During the reporting period, the wastewater of 73,500 cubic meters generated from Hongbo Mining's oil exploitation was completely injected back to the stratum after treatment by wastewater system with a reinjection rate of 100%, which significantly reduced consumption of fresh water.

purification equipment to avoid wastage.

本報告期內,宏博礦業油田 採出污水7.35萬立方米,經 污水系統水質處理達標後全 部回注地層,污水回注率達 100%,由此大大減少了新鮮 水的用量。

Wastewater Emissions 廢水排放情況	FY2021 二零二一財年	FY2020 二零二零財年
Domestic sewage discharge (t) 生活污水排放量(噸)	22,498	24,353
All the domestic sewage was treated centrally by the staff of property companies, and then such domestic sewage was biologically degraded to meet the discharge standard and used for vegetation irrigation.	統一處理, 理後達到排	日物業公司的人員 經過生物降解處 非放標準・全部用 2。本公司及附屬
The Company and its subsidiaries timely provided drinking water through direct drinking water	公司通過直	I飲水淨化設備, 飲水,避免浪費。

1.2 Use of Resources and Management

In order to properly regulate the use of resources, Hongbo Mining, a subsidiary of the Company that consumes resources in a relatively high proportion, has adopted management measures for electricity, water, petrol and diesel. Hongbo Mining is establishing calculation systems for resource consumption, including the initial establishment of calculation systems for fresh water and natural gas, which separately calculate water for production, water for oilfield water injection and domestic water and separately calculate natural gas for domestic use, natural gas for power generation and natural gas for heating furnace in the production system, in order to achieve scientific and reasonable dispatch and utilization of fresh water and natural gas. During the reporting period, Hongbo Mining has further improved the Outsourcing Vehicle Management System (《外包車輛管理制度》) which controls the use of vehicles more effectively by integrating outsourcing special vehicles and operations staff into the unified management system of the company, so as to manage the consumption of petrol. The Vehicle Management Department has developed the Measures for the Administration of Regenerative Vehicle of the Company (《公司車輛更新管 理辦法》) which evaluates the useful life, condition, petrol consumption and annual maintenance costs of vehicles. puts forward the standard in renewal of vehicle in order to phase out the engineering vehicles of high energy consumption and excessive maintenance costs. Hongbo Mining also formulated and published the Special Emergency Plan for Double Control of Energy Consumption (《能耗雙控專項應急預案》) according to the actual energy consumption.

1.2 資源使用及管理

宏博礦業作為本公司資源消耗佔比 較大的附屬公司,為了合理規範資 源的使用,針對電、水資源、汽油 和柴油採取了管理措施,宏博礦業 正在建立資源消耗的計量系統,包 括初步建立了新鮮水和天然氣計量 系統,將生產用水、油田開發注水 用水和生活用水分別計量,將生活 用天然氣、發電用天然氣和生產系 統加熱爐用天然氣分別計量,對新 鮮水和天然氣做到科學合理調度使 用。本報告期內,宏博礦業進一步 完善了《外包車輛管理制度》,將外 包特種車輛及操作人員納入了公司 統一管理體系,更有效地控制車輛 使用,進而管理油耗;車輛管理部 制定了《公司車輛更新管理辦法》, 對車輛的使用年限、車況、油耗、 年維修費用進行了標定,提出了車 輛更新的標準,淘汰能耗大、維修 費用高的生產車輛。結合能源消耗 **實際情況**,宏博礦業還制定並發佈 了《能耗雙控專項應急預案》。

1.2.1 Energy Management

The Company and its subsidiaries have always strictly complied relevant requirements of laws, regulations and policies on resource preservation and environmental protection, including abiding by Environmental Protection Law of the People's Republic of China (《中華人民共和國環境保護法》), Energy Conservation Law of the People's Republic of China (《中華人民共和國節約能源法》) and strictly following the Comprehensive Work Plan for Energy Conservation and Emission Reduction during the 14th Five-year Plan Period (《"十四五"節能減排綜合工作方案》, committed to becoming a resource-saving enterprise and fulfilling its environmental responsibilities by increasing investment in energy conservation, emissions reduction and environmental protection, increasing resource utilization efficiency, while taking effective measures to reduce pollutant emissions, therefore ensuring environmental and ecological protection in the operating regions. The Company and its subsidiaries target to improve the utilization efficiency of energy in terms of energy management, and maximize the environmental and economic benefits of energy use on the premise of meeting operational activities.

1.2.1 能源管理

本公司及附屬公司嚴格遵守 並貫徹《中華人民共和國環境 保護法》《中華人民共和國節 約能源法》, 並嚴格執行國務 院《「十四五」節能減排綜合 工作方案》等資源節約和環境 保護的法律法規與方針政策 的相關要求,建立資源節約 型企業,積極主動承擔環保 責任,加大節能減排和環保 投入力度,提高資源利用效 率,同時採取有效措施減少 污染物排放,保證對生產運 營地區的環境及生態保護。 本公司及附屬公司在能源管 理方面的目標為提高能源的 有效利用率,在滿足經營活 動的前提下,使能源使用發 揮最大的環境、經濟效益。

173

The energy mainly consumed by the Company and its subsidiaries during business operation is electricity. During the 13th Five-Year Plan Period, the annual power consumption of Hongbo Mining in total decreased by nearly 1.2 million kWh or 15.5%, while the comprehensive power consumption decreased from 56.72 kWh/ton to 47.49 kWh/ton, representing a decreased of 16.3% during the same period. During the reporting period, the Company has taken the following measures for energy-saving purpose:

- (1) Save electricity for air-conditioning. We strictly implement air-conditioning temperature control standards and make full use of natural ventilation. The indoor temperature by airconditioning may not be lower than 26°C in summer and higher than 20°C in winter. "Reducing by 1 hour for air-conditioning operation per day" has been set as a part of the energy-saving system. The air conditioner should be turned off when nobody is in the office.
- (2) Save electricity for lighting. The offices are installed energy-saving lamps for lighting. The office area with good natural lighting shall make full use of natural light during the day. At night, the number of lights for lighting should be minimized in the public areas of the building (including toilets). The lighting during the day and permanent lighting should not be occurred. Except for major festivals and holidays, decorative lights may not be turned on.

本公司及附屬公司運營過程 中主要使用能源為電能,在 十三五期間,宏博礦業年總 耗電量減少近120萬度,降幅 達15.5%;同期,綜合耗電 量從56.72度/噸下降到 47.49度/噸,降幅16.3%。 本報告期內本公司主要採取 了以下節能措施:

- (1) 節約空調用電。嚴格執 行空調溫度控制標準, 充分利用自然風,夏季 室內空調溫度不低於 26℃,冬季不得高於 20℃,把「每天少開1 小時空調」作為一項節 能制度,辦公室無人時 要隨手關閉空調。
- (2) 節約照明用電、辦公場 所照明使用節能燈,自 然採光條件好的辦公區 域,白天充分利用自然 光;夜間樓內公共區域 (含衛生間)盡量減少照 明燈數量。杜絕白晝 燈,長明燈。除重大節 假日外,平時不開啟裝 飾燈。

- (3) Save electricity for office equipment. Power saving mode should be set when office equipment is not in use. If office equipment is not used for a long time, it should be shut down in time to reduce energy consumption for standby. We will accelerate the elimination of high-energy consumption office equipment. Newly purchased electrical office equipment must label with the required energy efficiency label. During holidays and non-working hours, electrical equipment such as computers should be turned off in time.
- (4) It is strictly prohibited to connect the lights or sockets without permission. High power electric appliances such as electric stove, heating machine, electric cup and electric heater are prohibited. If it is necessary to use such appliances, it shall be approved by the administrative department.
- (5) Save office supplies. We promote the network and paperless office, and advocate saving paper by controlling the number of papers for printing, photocopying and the distribution of written materials.
- (6) Standardize the office supplies procurement procedures. We strictly approve and control the quantity of office supplies distributed, encourage reuse such office supplies and implement the wasted paper recycling in the offices.
- (7) Reasonably arrangement of transportation for going out, and priority shall be given to the public transportation for business travel.

- (3) 節約辦公設備用電。辦公設備不使用時要設置好節電模式,長時間不使用的要及時關閉,減少待機能耗。加快淘諾。前時和電辦公設備。新辦買的用電辦公設備。新購買到規定的能效標識。節假日和非工作時間,及時關閉電腦等用電設備。
- (4) 嚴禁私自接線裝燈、安 插座,嚴禁使用電爐、 熱得快、電熱杯、電熱 器等大功率電器,如需 使用,應報行政部批 准。
- (5) 節約辦公用品。推行網絡無紙化辦公,節約紙張,控制打印、複印數量以及書面材料的發放範圍。
- (6) 規範辦公用品採購程 序,嚴格審批和控制辦 公用品發放數量,鼓勵 重複利用,做好辦公廢 紙回收。
- (7) 合理安排外出交通工 具,差旅要求公共交通 優先。

In the addition to the above, Hongbo Mining as an oil and gas production enterprise, its main sources of energy consumption also include electricity for well site equipment, gas and oil gathering and transmission, and water filling; petrol for cars for inspection and supervision purposes; diesel for engineering vehicles, generators for well sites without grid connection, and domestic heating on project site in winter; and natural gas as domestic fuel and for winter heating and combustion-based electricity generation.

In daily management, Hongbo Mining has actively responded to the call for energy conservation and environmental protection by installing GPS monitoring system on all engineering vehicles with an aim to improve energy efficiency to dispatch vehicles reasonably and effectively, plan routes and raise working efficiency, as well as reduce fuel consumption. Hongbo Mining reduced domestic electricity consumption and turned off non-essential lighting facilities, upgraded the nighttime lighting in the living area into sound-controlled lighting to reduce the overall energy consumption of the lighting system. As for the electricity consumption of oil well, it applied measures such as intermittent operation and lower stroke times on low yield oil pumping wells. According to the temperature changes, Hongbo Mining shut down the wellhead electric heating belt in time to minimize the power consumption for ensuring routine production.

宏博礦業在日常管理中積極 響應節能、環保的號召,以 提高能效為管理目標,對所 有生產車輛加裝GPS監控系 統,合理有效調度車輛、規 劃路線,提高工作效率的同 時也降低了油耗;降低生活 用電,關閉非必要照明設 施,將生活區域夜間照明燈 光改造為聲控燈光,降低照 明系統整體能耗。油井用電 方面,對產液量低的抽油機 井,採取間歇開關和降低沖 次等措施;根據氣溫變化, 及時停用井口電加熱帶在保 證正常生產的前提下,最大 限度減少用電量。

Energy Consumption 能源消耗情況		FY2021 二零二一財年	FY2020 二零二零財年
Total power consumption (kWh)	總耗電量(千瓦時)	5,750,328	6,477,251
Petrol consumption (t)	汽油消耗量(噸)	34.87	31.67
Diesel consumption (t)	柴油消耗量(噸)	137.63	117.51
Diesel consumption by	設備消耗柴油量(噸)		
equipment (t)		81.08	54.72
Diesel consumption by diesel	柴油車消耗柴油量(噸)	56.55	62.79
powered vehicles (t)		50.55	62.79
Associated natural gas	伴生天然氣消耗量		
consumption (10,000 normal	(萬標準立方米)		
cubic metres)		194.33	218.66
Comprehensive energy	綜合能源消耗量6		
consumption ⁶ (1,000 kWh)	(千個千瓦時)	28,829.56	31,912.57
Intensity of comprehensive	綜合能源消耗強度		
energy consumption	(千瓦時/噸原油產量)		
(kWh/t crude output)		726.14	705.18

⁶ Calculation on this indicator performed with reference to converted standard coal coefficient data in China Energy Statistical Yearbook (《中國能源統 計年鑒》) and General Principles for Calculation of the Comprehensive Energy Consumption (《綜合能耗計算通則》) (GB/T 2589-2020), etc..

⁶ 該指標折標系數參考《中國能源統計年鑒》《綜合能耗計算通則》(GB/T 2589-2020)等。

1.2.2 Water Resource Management

The Company and its subsidiaries mainly consumed water through daily drinking and cleaning. Water conservation is achieving by the following ways:

- Save water in bathrooms: strengthen routine maintenance and management of water equipment and prevent water running for long time; put up water-saving signs in the prominent sites with announcing maintenance call.
- Save water for greens: encourage cycling use of water.
- (3) Strengthen the maintenance and transformation of facilities: conduct regular inspection and maintenance on water supply facilities, carefully conduct inspection on pipe network, especially pay attention to the usage of pre-embedded pipes, and repair in time when problems are found to prevent dripping and leakage.
- (4) Conduct regular surveying and quantitative analysis: compare and analyse the recording data on water consumption from the property management staff on a monthly basis, and take effective measures to inspect the pipeline network once irregularities are identified.

Besides, the main sources of water consumption from Hongbo Mining, as an oil and gas production enterprise, also include water use for well maintenance, water injection to supplement producing energy and increase oil recovery, and a small amount of domestic water. The goal of water resource management of Hongbo Mining is to achieve 100% produced water treatment, 100% produced water reinjection, and efficient and controlled use of fresh water.

1.2.2 水資源管理

本公司及附屬公司目前用水 主要為日常飲用和清潔用 水,通過以下方式對水資源 進行節約:

- (1) 注重洗手間用水節約。 加強用水設備的日常維 護管理,避免出現「長 流水」現象;在用水設 施附近設置節水提示標 誌,公佈維修電話。
- (2) 注意綠化節約用水。提 倡循環用水。
- (3) 加強設施維修改造。經 常對供水設施進行檢 修,認真進行管網檢 查,尤其要關注預埋管 道使用情況,發現問題 及時檢修,杜絕跑滴漏 現象。
- (4) 定期觀測定量分析。根 據每個月物業抄錄的用 水量,比較分析,發現 異常,立即進行管網檢 查,採取有效措施。

除此之外,宏博礦業作為油 氣生產型企業,其用水的主 要環節還包括油井維護等生 產用水、為補充地層能量、 提高油田採收率進行的油田 注水和少量生活用水。宏博 礦業水資源管理目標為:油 田採出水處理率100%、污水 回注率100%、清水取水量合 理、可控。

178

In its production and operation process, Hongbo Mining has adopted specific measures in the following aspects to conserve water resource:

- Adopting clean production processes and implementing water saving practices to increase water recycling and reduce water withdrawal.
- Ensuring effective day-to-day maintenance, keeping the pipeline network in normal working condition, guaranteeing safe water supply, and prevent pipeline seepage, with all anti-seepage measures having a permeability coefficient of less than 1.0×10⁻⁷cm/s.
- Cleaning wells with treated wastewater, which not only reduces the use of flushing fluid but also mitigates pollution and damage to oil reservoir, and recycling flushing fluid.

宏博礦業生產運行過程中採 取了以下幾方面的節約水資 源具體措施:

- 工藝設計時採用清潔生 產工藝,落實節水措 施,提高水的重複利用 率,減少取水量。
- 做好日常的管網養護 管理,維持管網的正常 運行,保證安全供水, 防止管網滲漏。所有 防滲措施防滲系數要 達到滲透系數小於 1.0×10⁻⁷立方厘米/秒 的要求。
- 使用處理後的污水用於 洗井,減少了洗井液的 用量,降低了洗井對油 層的污染和傷害,對洗 井液回收處理後循環使 用。

•

Water resource consumption 水資源消耗情況		FY2021 ⁷ 二零二一財年 ⁷	FY2020 二零二零財年
Fresh water consumption (cubic metre) Intensity of fresh water consumption (cubic metre/t	新鮮水消耗量(立方米) 新鮮水消耗強度 (立方米/噸原油產量)	123,600.00	106,387.71
crude output)		3.11	2.21
During the reporting period, the subsidiaries did not have any vio suitable water sources.			3,本公司及附屬 3適用水源上不存 問題。

⁷ The increase in fresh water consumption for the financial year was mainly attributable to Hongbo Mining's increased oilfield water injection to supplement producing energy.

⁷ 本財年新鮮水消耗量上升的主要原因是宏博礦業為補充地層能量,油田開發所用注水量增加。

1.3 Ecological Protection in Operating Regions Land Rehabilitation

Oil field development will create a new artificial ecosystem, and its environmental impact is mainly shown as the excavation face being not entirely rehabilitated, leading to reduced vegetation coverage, vegetation biomass loss, and impaired vegetation structure.

Based on the guidelines of relevant documents such as the Guidance on Gradual Establishment of the Responsibility Mechanism for Environment Control and Ecology Recovery of Mine Fields (《關於逐步建立礦山環境治理和生態恢復責 任機制的指導意見》) and the Notice on Matters Relating to Reporting and Review of Land Rehabilitation (《關於組織土 地復墾編報和審查有關問題的通知》), Hongbo Mining has formulated and issued its Land Rehabilitation Plan (《土地復 墾方案》, which combines rehabilitation engineering and project development with the focus on comprehensive environment management for construction projects by prioritizing ecology protection and implementing ecological restoration by integrating a succession of measures including land levelling, topsoil coverage, forestation and grass plantation to achieve "exploiting while rehabilitating". All projects of Hongbo Mining have passed the acceptance inspection of national environmental protection authorities.

Biodiversity Conservation

It is also the responsibility of the Company to protect the ecological environment where we operate. Having considered the opinions and suggestions of experts and East Ujimqin Banner Ecology Bureau, Hongbo Mining chooses to plant forages suitable for the local soil environment and climate, such as elymus dahuricus, caragana korshinskii, alfalfa, astragalus huangheensis and tartary buckwheat, and aspens good for survival, protects wild animals around the well site, strictly prohibits hunting and lays underground pipes in living areas for irrigation of surrounding plants.

1.3 運營地生態保護

土地復墾措施 油田開發建設形成了新的人工生態 系統,對生態環境的影響主要表現 為開挖面未得到完全恢復,導致地 表植被覆蓋度降低,植被生物量損 失,植被結構不穩定。

宏博礦業貫徹落實《關於逐步建立 礦山環境治理和生態恢復責任機制 的指導意見》《關於組織土地復墾編 報和審查有關問題的通知》等相關 文件精神,制定並發佈公司內部的 《土地復墾方案》,將復墾工程和開 發工程緊密結合,重點實施建設項 目全過程環境管理,注重保護生 態,採取土地平整、表土覆蓋、挖 穴填土造林、種植牧草等措施,同 步實施生態恢復,實現「邊開採、 邊復墾」,所有項目均順利通過國 家環保部門驗收。

生物多樣性保護

保護生產運營所在地生態環境,也 是本公司義不容辭的責任。宏博礦 業結合專家和東烏珠穆沁旗生態局 的意見和建議,選擇種植適合當地 土壤環境、氣候的牧草品種,如披 鹼草、小擰條、苜蓿、沙打旺、苦 蕎等,栽種利於存活的白楊,保護 井區周邊野生動物,嚴禁獵殺,在 生活區鋪設地下管道用於灌溉周邊 植物。

1.4 Tackling Climate Change

The Company and its subsidiaries have been continuously paying attention to opportunities and challenges brought by sustainable development and climate change through actively responding to the carbon peaking goal and carbon neutrality vision set by the national government, and using all means at its disposal as an enterprise to respond to climate change and promote ecological civilization and highquality green development.

Climate-related risks include transitional risks associated with a lower-carbon economy and physical risks associated with climate change impact. Transitional risks can be categorised into policy and legal risks, technology risks, market risks and reputation risks, while physical risks include acute physical risk (mainly single events such as typhoon, flood and other extreme weather), and chronic physical risk (referring to longer-term shifts in climate pattern like sustained higher temperatures).

In terms of acute physical risks, Hongbo Mining pays attention to the impact of extreme weather on production and business operations, and identifies natural disasters, extreme weather or adverse meteorological conditions that may affect our business operations, for example:

- It pays real-time attention to local weather forecast and meteorological forecast of geological disasters issued by relevant authorities, and will release alerts through WeCom working group, production meetings and other channels, so as to avoid outdoor operation and transportation under extreme weather;
- (2) It will strengthen the maintenance of backup power generators in project site, gathering and transportation station and production well site, and practically implement the pilot operation system to ensure that the power supply for living and production is guaranteed in case of large-scale and prolonged electricity outages due to extreme weather;

1.4 應對氣候變化

本公司及附屬公司一直在持續關注 可持續發展以及氣候變化對公司帶 來的機遇與挑戰,積極響應國家碳 達峰目標和碳中和願景,以企業力 量應對氣候變化,建設生態文明, 推動高質量綠色發展。

氣候相關風險包括與低碳經濟相關 的轉型風險和與氣候變化影響相關 的實體風險。轉型風險可分為政策 和法規風險、技術風險、市場風 險、聲譽風險,實體風險包括急性 實體風險(以單一事件為主,如台 風、洪水等極端天氣)和慢性實體 風險(指氣候模式的長期變化如持 續性高溫)。

就急性實體風險而言,宏博礦業關 注極端天氣對生產運營帶來的影響,並識別到運營可能面臨的各種 自然災害、極端天氣或不利氣象條 件:

- (1) 實時關注本地天氣預報和相 關部門發佈的地質災害氣象 預報,通過公司微信工作 群、生產會等方式提出預 警,減少極端天氣下的戶外 作業和交通出行;
- (2) 對生活基地、集輸站和採油 井區的備用發電機加強維護 保養,切實執行好試運行制 度,確保在因極端天氣原 因,出現大面積、長時間停 電的情況下,生活、生產用 電有保障;

- It will prepare sufficient materials necessary for production and living, mainly including grain, oil, vegetables and diesel required for backup power generators;
- (4) It will keep one excavator in winter so that in case of road closure due to heavy snow, the snow on the roads could be removed in time to ensure the outward transportation of crude oil and the availability of the roads around the well site, and reduce the losses caused by extreme weather to production and operation.

In terms of transitional risks, on policy and legal risks, as the community becomes more aware of climate change and relevant policies are implemented, the business location may increase energy prices, set caps on energy use, expend the coverage of paid GHG emissions or increase other environmental regulatory requirements, all of which could lead to an increase in the operating costs since we fully respond to policy requirements. In order to actively respond to the national "double carbon" goals of carbon peaking and carbon neutrality and reduce GHG emissions, in FY2021, Hongbo Mining entrusted a gualified third-party evaluation agency to conduct energy-saving evaluation services. Based on onsite investigation and information verification, the agency evaluated energy consumption indicators and energy utilisation effectiveness, analysed the energy-saving potential of the Company, identified issues that exist in energy utilisation, tapped energy-saving potential and provided energy-saving measures and advice, thereby providing guidance in terms of reducing energy consumption and production costs and improving the economic efficiency of the Company, and helping achieve sustainable development.

- (3) 備足生產生活必須的物資, 主要包括糧油、蔬菜以及備 用發電機所需的柴油;
- (4) 在冬季備用一台挖掘機,在 出現暴雪封路的情況下,及 時清除道路積雪,保障原油 外運和井區道路暢通,減少 因極端天氣對生產經營造成 損失。

就轉型風險而言,在政策和法規風 險方面,隨著社會各界對於氣候變 化的認知深入、相關政策的推行落 **實**,經營所在地可能提高能源價 格,設定能源使用上限,擴大溫室 氣體有償排放的覆蓋面或提升環境 方面的其他監管要求,這些均會導 致我們運營成本的增加,我們充分 響應政策要求。為積極應對國家碳 達峰、碳中和的雙碳目標,減少溫 室氣體排放,二零二一財年宏博礦 業委託具資質的第三方評價機構進 行節能診斷服務,通過現場調查、 資料核查,診斷能源消費指標、能 源利用效果評價,企業節能潛力分 析,排查用能方面存在的問題,挖 掘節能潛力、提出節能措施和建 議,為降低能源消耗和生產成本、 提高企業經濟效益提供指引,實現 可持續發展。

2. COMPLIANT BUSINESS OPERATION, MUTUAL BENEFIT AND WIN-WIN

The Company and its subsidiaries adhere to compliant business operation based on relevant internal compliance management policies covering business integrity, external communication, professional ethics, internal relation management, corporate interest maintenance, and taking social responsibility. The Company and its subsidiaries are committed to communicating with all internal and external stakeholders to achieve mutual benefit and win-win.

2.1 Innovation and Safety

2.1.1 Technology Innovation

The Company's innovation-driven performance enhancement policy is underpinned by the principle of "respect for labour, for knowledge, for talent, and for creation" and encouraging team collaboration as well as independent innovation. The Company and its subsidiaries have a Core Talent Development Program (《核心人才培養計劃》) geared to developing high-level talent and making innovations in urgently needed technologies and has formed an innovative team through project research and development which is mainly based on the basic geological research and process transformation of production to nurture corporate leaders in technology innovation to support the innovation-driven sustainable development of the Company. Hongbo Mining, based on its Staff Innovation Workshop (職工創新工作室), has mobilized its staff at various levels to make technological innovations in various ways including joint research to make breakthroughs in key technologies, technological renovation, invention, repair and waste recycling. By organizing activities such as collaborative research in key technologies, management innovation and projectbased research and promoting advanced concepts, technologies and methods, Hongbo Mining has solved technical bottlenecks confronted by its oil blocks and achieved steady progress in the exploration and development capabilities of various projects in the oil blocks.

2. 合規經營 互惠共贏

本公司及附屬公司奉行合規運營的原 則,建立了內部各相關合規管理政策, 包括誠信經營、對外交流、職業操守、 內部關係處理、維護公司利益、承擔社 會責任等。本公司及附屬公司重視與內 外部利益相關方的溝通,實現互惠共贏。

2.1 勇於創新 安全生產 2.1.1 技術創新

本公司在科技創新、創效工 作中貫徹「尊重勞動、尊重知 識、尊重人才、尊重創造」的 原則,鼓勵團結協作、聯合 攻關,鼓勵自主創新。本公 司及附屬公司制定《核心人才 培養計劃》,培養企業發展急 需的技術創新高端人才。通 過項目研發,建立創新團 隊,培養企業技術創新帶頭 人,為本公司技術創新可持 續發展提供保障,其中項目 研發主要是基於生產的基礎 地質研究和工藝改造。宏博 礦業以成立「職工創新工作 室」為依托,引導各級員工廣 泛開展技術攻關、技術革 新、發明創造、修舊利廢等 技術創新活動。宏博礦業通 過組織開展技術攻關、管理 創新、課題研究等活動,推 廣普及先進的創新理念、技 術和方法,解決公司油田區 塊技術發展瓶頸,促進油田 區塊各項目勘探開發能力不 斷發展進步。

Meanwhile, in accordance with the Patent Law of the People's Republic of China (《中華人民共和國專利法》), the Trademark Law of the People's Republic of China (《中華人民共和國商標法》), and the Copyright Law of the People's Republic of China (《中華人民共和國 著作權法》), the Company continuously enhances its awareness of independent intellectual property rights and clarifies the standards and procedures for the creation, use, management and protection of intellectual property rights. The Company advocates, encourages and insists on independent innovation, creates patents, trademarks and computer software works according to its business needs, and applies for registration in a timely manner.

2.1.2 Safe Production

The Company and its subsidiaries care for every employee and are committed to protecting their health. They strictly comply with the requirements of the Labor Law of the People's Republic of China (《中 華人民共和國勞動法》), the Law of the People's Republic of China on the Protection of Rights and Interests of Women (《中華人民共和國婦女權益保障 法》), the Work Safety Law of the People's Republic of China (《中華人民共和國安全生產法》), and the Law of the People's Republic of China on Prevention and Control of Occupational Diseases (《中華人民共和國 職業病防治法》) and other laws and regulations, and pay five types of social insurances and the housing fund for employees according to national regulations, to protect the physical and mental health of the employees in an all-round way and ensure a safe working environment to avoid any occupational hazards. The Company is committed to creating an energetic and happy working atmosphere for employees and carries out various activities to strengthen their communications for a more united team, such as employee sports games, birthday parties, holiday celebrations, etc.. The Company also organizes regular medical examination for in-service employees and requires new employees to undergo medical examination as required.

同時,根據《中華人民共和國 專利法》《中華人民共和國 標法》及《中華人民共和國著 作權法》,本公司不斷增強自 主知識產權意識,明確知識 產權創造、運用、管理和保 護標準及流程。本公司主 張、鼓勵、堅持自主創新, 根據業務需要創造專利、商 標、計算機軟件作品,並及 時進行申報。

2.1.2 安全生產

本公司及附屬公司珍惜員工 的生命,重視員工的健康, 嚴格遵守《中華人民共和國勞 動法》《中華人民共和國婦女 權益保障法》《中華人民共和 國安全生產法》《中華人民共 和國職業病防治法》等法律法 規的要求,為員工繳納國家 規定的五險一金,全方位守 護員工的身心健康,保障工 作環境的安全,避免員工遭 受職業性危害。本公司致力 於為員工營造充滿活力和幸 福感的工作氛圍,開展豐富 多彩的員工活動,如員工運 動會、生日會、節日慶祝活 動等,增進員工間的溝通與 交流,提升團隊的凝聚力。 本公司定期組織在職員工進 行體檢,並要求新入職員工 按要求進行體檢。

Hongbo Mining adheres to the guideline of "safety first, prevention foremost, and integrated management", always highlighting occupational health, work safety and environmental protection as an important part of its corporate social responsibility and reflecting this commitment into the full life cycle of Hongbo Mining's production and operation activities. It has established a health, safety and environment ("**HSE**") management system and an operating mechanism which integrate decision management, business operation, technical support, and regulation and incentivization.

Since 2019, the Company and its subsidiaries did not have any violation of China's relevant existing labour and safety laws and regulations or experience any major accident seriously jeopardizing employee safety or causing employee death. Zero lost workday due to work-related injury in FY2021.

Improvement of HSE System

Hongbo Mining, follows the PDCA management model, that is, Plan-Do-Check-Action, which forms an HSE system of cycles and continuous improvement. The main contents include:

(1) Leadership commitment, policy objectives and responsibilities. The top leader of Hongbo Mining has made a top-down commitment and established an HSE guarantee system; formulated policy objectives and performed management, and established the guiding ideology of the HSE management system; established an organization to clarify the responsibilities of different departments, different positions, and different types of jobs. 宏博礦業堅持「安全第一、預 防為主、綜合治理」的方針, 始終將職業健康、安全生 產、環境保護作為履行社會 責任的一項重要內容,貫全 開,建立融合決策管理、 期,建立融合決策管理、 東為一體的健康、安全和環 境(「**HSE**」)管理體制和環行 機制。

自二零一九年起,本公司及 附屬公司未發生違反中國現 行相關勞動及安全法規的情 況,未發生重大危及僱員安 全的事宜,未發生員工因工 死亡事件。二零二一財年因 工傷損失工作日數為0。

完善HSE體系

宏博礦業遵循 PDCA管理模 式,即計劃(Plan) — 實施(Do) — 檢查(Check) — 持續改進 (Action),形成循環和持續改 進的 HSE 制度體系,主要內 容包括:

(1) 領導承諾、方針目標和 責任。宏博礦業最高領 導自上而下的做出承 諾,並建立HSE保障體 系;制訂方針目標並管 理,建立HSE管理體系 的指導思想;建立組織 機構,明確不同部門、 不同崗位、不同工種的 責任。

- (2) Organization, responsibility, resources and document management. Hongbo Mining has established an HSE management organization, clarifying responsibilities, authorities and affiliation; reasonably allocating human, financial and material resources to conduct extensive training, so as to improve the awareness and skills of all employees.
- (3) Risk assessment and hidden danger management. Hongbo Mining has clarified the evaluation object, established evaluation methods and procedures, determined the influencing factors of hazards and accidents, selected the judgment criteria and made records; conducted assessment and treatment of hidden dangers in the course of production.
- (4) Safety, health and environment system management requirements of contractors and suppliers.
- (5) Design and construction of devices (facilities).
- (6) Operation, maintenance, inspection and supervision of the HSE management system.
- (7) Change management and emergency management.
- (8) Accident handling and prevention.
- (9) System audit, review and continuous improvement.

(2) 組織機構、職責、資源 和文件管理。宏博礦業 建立HSE管理機構,明 確職責、權限和隸屬關 係;合理配置人力、財 力和物力資源廣泛開展 培訓,提高全員的意識 和技能。

(3) 風險評價和隱患治理。 宏博礦業明確評價對 象,建立評價方法和程 序,確定危害和事故的 影響因素,選擇判別標 準,做好記錄;進行生 產過程中存在的隱患評 估和治理。

(4) 承包商和供應商的安 全、健康與環境體系管 理要求。

- (5) 裝置(設施)的設計和建 設。
- (6) HSE管理體系的運行、
 維修、檢查和監督。
- (7) 變更管理和應急管理。
- (8) 事故處理和預防。
- (9) 體系的審核、評審和持 續改進。

186

Hongbo Mining, has formulated the Employee Safety Manual (《員工安全手冊》), Customary Violations and Corrective Methods (《習慣性違章及糾正方法》), Hazard Source Identification and Risk Assessment Control Management System (《危險源辨識與風險評 估控制管理制度》, Operation Permit Management System (《作業許可管理制度》), Traffic Safety Management System (《交通安全管理制度》), Safety Rewards and Punishment System (《安全獎懲制度》), Special Equipment Safety Management System (《特 種設備安全管理制度》, Emergency Management System (《應急管理制度》), etc., including 36 safety management systems and regulations, 30 job safety responsibilities, 52 job operation regulations, 7 assessment rules and 6 emergency plans, in accordance with the HSE system standard framework planning.

During the reporting period, Hongbo Mining has formulated and revised 17 systems such as the Emergency Plan for the Prevention and Control of Novel Coronavirus Pandemic (《新型冠狀病毒感染疫 情防控應急預案》), the Plan for Regular Epidemic Prevention and Control (《常態化疫情防控工作方案》), the Personnel Access Management System for Regular Epidemic Prevention and Control (《常態化疫 情防控人員往返管理制度》) and the Guidelines for Regular Epidemic Prevention and Control (《常態化疫 情防控指南》) in accordance with the outbreak and development of domestic COVID-19 pandemic. Hongbo Mining actively implemented the national and local government policies on epidemic prevention and control, refined plans, and adopted the "Four Checks" epidemic prevention measures, arranged vaccination for all staff and carried out epidemic legal risk and prevention and control publicity. With such targeted epidemic-control measures, Hongbo Mining effectively guarded the epidemic prevention and control line of the Company. During the reporting period, the three-shot vaccination rate for all employees was 100%.

按照HSE制度標準框架規 劃,宏博礦業制定有《員工安 全手冊》《習慣性違章及糾正 方法》《危險源辨識與風險評 估控制管理制度》《ぐ通安全管理制度》《ぐ通安全管理制度》《《安全獎懲制度》《特種 爾安全管理制度》《總急管理 制度》等安全管理制度與規定 36項,崗位安全職責30項, 崗位操作規程52項,考核細 則7項,應急預案6項。

報告期內根據國內新冠疫情 發生、發展的狀況,宏博礦 業制定及修訂了《新型冠狀病 毒感染疫情防控應急預案》 《常態化疫情防控工作方案》 《常熊化疫情防控人員往返管 理制度》《常態化疫情防控指 南》等17個制度。宏博礦業 積極落實國家和地方政府防 疫政策,細化方案,採取「四 驗」防疫措施,安排全員接種 疫苗,開展疫情法律風險和 防控宣傳,精準防疫,有效 守住了本公司疫情防控線。 報告期內,全員三針接種率 100% °

Hongbo Mining has established a safety organization with the general manager as the team leader, and built an operating system guided by the decision making management, implemented by the management and achieved by the operation management, so as to fully implement the safety management among the production team and each employee, with its functions of all levels as follows:

- The decision making management is responsible for establishing and improving Hongbo Mining's HSE responsibility system, setting up management institutions and personnel, organizing the formulation of rules and operating procedures, and establishing and improving relevant records and files; ensuring adequate HSE investment and effective implementation; urging and checking HSE work, timely controlling and eliminating the source of danger; organizing to formulate and implement its HSE accident emergency plan, and reporting the HSE accident timely and truthfully.
- The management implements the systems and procedures in the HSE management system according to the division of labor of the departments, and guides the subordinate departments or employees to carry out identification assessment, risk control and performance assessment.
- The operation management accepts the HSE education and training, and strictly implements the operation-level documents of this position, including operation instructions, job operation regulations, etc..

宏博礦業成立了以總經理為 組長的安全組織領導機構, 構建了以決策層為指導、管 理層執行和操作層落地的操 作體系,把安全管理工作全 面落實到生產班組及每個員 工,各層級職能包括:

- 決策層負責建立健全宏 博礦業HSE責任制,設 置管理機構和人員,組 織制定規章制度和操作 規程及建立健全有關記 錄和檔案;保證充分的 HSE投入並有效實施; 督促、檢查HSE工作, 及時控制、消除危險 源;組織制定並實施本 單位的HSE事故應急預 案,及時、如實報告 HSE事故。
- 管理層按照部門分工, 執行HSE管理體系中的 制度、程序,並指導下 級部門或員工進行識別 評估、風險控制和績效 評估。
- 操作層接受HSE教育培 訓,嚴格實行本崗位的 作業層文件(包括作業 指導書、崗位操作規程 等)。

Strengthening Risk Management and Control

Hongbo Mining, has established a dual prevention mechanism comprising hierarchical management of safety risks as well as safety hazard identification and rectification. With the overall work policy of "full participation, risk control, continuous improvement. performance assurance" and in accordance with the requirement of "double duties in one position", Hongbo Mining required departments at all levels and relevant departments not only to undertake the work within the scope of their own responsibilities, but also to assume the management of relevant production safety targets and perform the responsibilities of production safety in accordance with the principles of "responsibilities vest to those in charge" and "safety keeps abreast of production". Hongbo Mining also divided the HSE policy and objectives into all grassroots units, and puts the measures of hazards identification and risk reduction into positions step by step, so as to truly standardize the operation of HSE management system from top to bottom and promote the implementation of safety and environmental responsibilities. Hongbo Mining attaches great importance to safety management, and the Safety and Environmental Protection Department is responsible for improving the building of full-time and part-time emergency team; formulates and organizes relevant emergency drill plans every year; identifies, analyzes and evaluates the risks caused by hazard sources, considers the adequacy and effectiveness of existing control measures, determines the acceptability of risks, and compiles the accident risk assessment reports. Meanwhile, Hongbo Mining is equipped with registered safety engineers to carry out its safety supervision and management work, including industrial hot work, pipelines, temporary electricity, access to restricted space, hoisting, climbing, etc..

強化風險管控

宏博礦業構建安全風險分級 管控和隱患排查治理雙重預 防機制,以「全員參加、控制 風險、持續改進、確保績效| 為總體工作方針,按照[一崗 雙責」,要求各層級、相關部 門在承擔本職範圍內工作的 同時,還應承擔相關安全生 產目標管理工作,按照「誰主 管、誰負責」、「抓生產必須 抓安全」的原則履行安全生產 職責。宏博礦業還將HSE方 針、目標分解到各基層單 位,把識別危害、削減風險 的措施逐級落實到崗位人 員,真正使HSE管理體系從 上到下的規範運作,推動安 全環保責任落實。宏博礦業 重視安全管理,由安全環保 部負責完善專、兼職應急隊 伍建設;每年制定相關應急 演練計劃並組織開展; 對危 險源導致的風險進行識別、 分析、評價,對現有管控措 施的充分性、有效性加以考 慮,以及對風險是否可接受 予以確定,完成事故風險評 價報告等。同時,宏博礦業 配備註冊安全工程師開展公 司安全監督管理工作,包括: 工業動火、管線、臨時用 電、進入受限空間、吊裝、 登高等。

Safety Education for Employees

Safety training covers employees at all levels of the Company and its subsidiaries and HSE induction training covers all new recruits. With highly attaching importance to the improvement of employees' safety awareness. Hongbo Mining has established an integrated HSE training system based on HSE theory, which covers various and comprehensive aspects such as HSE management concept, job responsibility awareness and emergency response management. Hongbo Mining also arranges different types of safety trainings on an ongoing basis to carry out omnidirectional promotion of HSE through different channels, such as safety education for employee orientation, special equipment safety learning, traffic safety training, daily safety education, safety education for workers from contractors and educational safety video watching activities, so as to improve employees' competence on safety production. During the reporting period, Hongbo Mining has completed retraining of the safety training for the principal responsible persons and safety management personnel of onshore petroleum and natural gas exploitation enterprises, attended the qualification examinations organized by the competent authorities and obtained relevant qualification certificates.

員工安全教育

本公司及附屬公司的各級員 工安全培訓覆蓋率達100%, 新員工HSE入職培訓覆蓋率 達100%。宏博礦業重視提升 員工的安全意識,建立了 HSE系統化培訓體系,以 HSE理論體系為基礎,內容 豐富且全面,包括:HSE管 理理念、崗位職責意識、應 急管理等,並持續開展形式 多樣的安全培訓,多渠道、 全方位宣傳HSE,例如:員 工入職安全教育、特種設備 安全學習、交通安全培訓、 日常安全教育、外包單位作 業人員安全教育、組織觀看 安全生產警示教育片等,從 而增強員工安全生產操作能 力。報告期內宏博礦業完成 陸上石油天然氣開採企業主 要負責人和安全管理人員的 安全培訓的複訓,並參加主 管部門組織的資格考試,取 得相關資格證書。

Protection of Occupational Health of Employees The Company and its subsidiaries have been committed to strengthening their employee occupational health management systems and Hongbo Mining established an occupational health management accountability mechanism which stipulates that:

- The Safety and Environmental Protection Department is responsible for establishing and improving the occupational health management system and the occupational health records, formulating the occupational disease prevention programme and implementation plan and the emergency rescue plan for occupational hazard accidents, organizing employee medical examination; while also responsible for occupational disease prevention and statistical management, including identifying and evaluating occupational hazards factors, conducting promotion and education of occupational disease prevention, contacting the Center for Disease Control and Prevention on a regular basis, conducting inspection of dust, noise and other occupational hazards sites of each construction and production department, and promptly notifying relevant departments to implement rectification on the ungualified items identified on the sites.
- The administration and personnel department shall be responsible for signing labor contracts with employees, and shall disclose to employees the occupational hazards that may occur during the work process and their consequences as well as wages and benefits, which shall be stated in the labor contracts. The employees who are found to be suffering from occupational hazards during occupational health examinations shall be transferred in time and properly settled and the labor contracts with employees can be annulled or terminated only after they have undergone pre-departure occupational health examinations.

職業健康保障

本公司及附屬公司加強員工 職業健康管理體系建設,宏 博礦業建立了職業健康管理 責任制,明確由:

- 安全環保部負責建立、 健全職業衛生管理制 度, 職業衛生健康檔 案,制定職業病防治計 **劃**和實施方案,職業病 危害事故應急救援預 案,組織職工進行體 檢;負責職業病預防、 統計管理工作,包括職 業危害因素的辨識、評 價·開展職業病防治的 **宣傳、教育,**定期與疾 病防治控制中心取得聯 繫,對各施工生產部門 的粉塵、噪聲等職業危 害的作業場所進行檢 **測**,對現場存在的不合 格檢測項目,及時通知 相關部門落實整改。
- 行政人事部負責與員工 簽訂勞動合同,同時將 工作過程中可能產生的 職業宿待遇如動合同能產生的 職業資待進行遇加重。 可,並在開動合同中 時現的職業病患者 可 時進行離職工,不得解 除或終止與其訂立的勞 動合同。

- All grass-roots department are responsible for the implementation of the prevention and control measures on occupational hazards. They should carry out regular inspection, maintenance and testing of occupational hazards prevention and control equipment to ensure their normal operation, and receive and distribute personal hygiene and protective equipment to employees according to regulations; and they shall not arrange employees with occupational contraindications to engage in tasks with occupational hazards, and shall establish and improve occupational health management archives for employees.
- Employees should strictly abide by the requirements of the occupational hazards prevention and management system and occupational safety and health operational rules during the production process, and shall be entitled to the rights in terms of the prevention, treatment and rehabilitation of occupational hazards.

During the reporting period, Hongbo Mining still entrusted a gualified technical service company to provide occupational hazard testing for on-site workers, and to detect noise, toxic and harmful substances and other hazardous factors. The test results all meet the requirements of occupational health limits, and the pass rate is 100%. The Company and its subsidiaries also provide occupational health check for employees before employment, on the job and before separation and maintain their occupational health records, in addition to providing all employees with safe working conditions and adequate labour protection and carrying out employee occupational health monitoring and education, thereby implementing occupational health management in a comprehensive, well regulated way. During the reporting period, the Company and its subsidiaries experienced no new occupational disease case.

- 各基層部門負責落實職 業病防治設備進行定期檢 查、維護、保養和檢 測,保持正常運轉,並 按規定領取及為員工部 按規定領取及為員工部 按規定領取及為員工部 方得安排有職業禁病危 害的作業,建立、健全 員工職業衛生健康管理 檔案。
- 員工在施工生產勞動過程中,嚴格遵守職業病防治管理制度和職業安全衛生操作規程,並享有職業病預防、治療和 原復的權利。

報告期內,宏博礦業依舊委 託了具有資質的技術服務公 司,為現場作業員工提供職 業病危害檢測,對噪聲、有 毒有害物質等危害因素進行 檢測,檢測結果均滿足職業 衛生限值的要求,合格率為 100%。本公司及附屬公司組 織從業人員進行上崗前、在 崗期間、離崗前職業健康體 檢,建立職業健康檔案,而 且為所有員工提供健康和勞 動保護條件,開展員工健康 監護和宣傳教育,全面規範 職業健康管理。本報告期 内,本公司及附屬公司未發 牛新增職業病案例。

192

2.2 Ensuring Production Quality and Consolidating Customer Relationship

Product Quality

The Company attaches importance to product quality responsibility, and Hongbo Mining, as the Company's product manufacturing subsidiary, has always deemed engineering quality as the lifeline for its existence and development and inculcated the management goal of "building top projects with excellence in every detail" in the mind of every employee. Besides strictly complying with national standards and quality specifications for the petroleum and natural gas industry, Hongbo Mining, in the light of the latest industry standards and its own operational characteristics every year, has reviewed and constantly amended a number of engineering quality management systems including the Well Drilling Engineering Quality Management System (《鑽井工程質量管理制度》), the Well Testing Engineering Quality Management System (《測井工 程質量管理制度》, the Geological Well Logging Quality Management System (《地質錄井質量管理制度》), the Downhole Operation Quality Management System (《井下作 業質量管理制度》) and the Fracturing Engineering Quality Management System (《壓裂工程質量管理制度》), analyzing equipment requirements, operational procedures, acceptance standards, information guality and others one by one to enhance the position management and internal control system.

2.2 保障產品質量 鞏固客戶關係

產品質量

本公司以保障產品質量為己仟,宏 博礦業作為本公司的產品生產附屬 公司,也始終將工程質量視為企業 生存和發展的命脈,長期以來「嚴 抓施工細節,打造精品工程」的管 理目標已經深深地烙在每一位員工 的腦海中。在嚴格遵循國家石油天 然氣行業標準和質量評定規範的基 礎上, 宏博礦業結合每年最新的行 業規範和自身運營特點,對《鑽井 工程質量管理制度》《測井工程質量 管理制度》《地質錄井質量管理制 度》《井下作業質量管理制度》《壓裂 工程質量管理制度》等各項工程質 量管理制度進行了修訂,從設備要 求、操作流程、驗收標準、資料品 質等方面進行了逐條梳理,完善崗 位管理和內控機制。

193

In product guality management, Hongbo Mining has always asked their employees to focus on the three dimensions of "safety, quality and speed", where managers have the whole picture in mind and pay attention to detail as well throughout the project by directly controlling major processes, supervising key links, eliminating all hazards. and strictly enforcing acceptance standards. It has focused on the technical disclosure before construction and acceptance of conditions for commencement of construction, further promoted workplace standardization and emphasized process control in engineering. It has put in place a "three inspections" system, namely selfinspection by the construction teams, mutual inspection by collaborative entities, and special inspection by the supervision department, to ensure its effective implementation based on clear accountability. In line with the principles of "fairness, justice and openness", Hongbo Mining has put the construction teams under comprehensive oversight and management in extensive aspects including materials, manning, construction progress, project quality, work safety and environmental protection, and given rewards to excellent construction teams, with clearly defined punishments for noncompliances and violations. Through the combination of rewards and punishments, Hongbo Mining has urged the engineering teams to learn from other's strong points to offset its weakness. Through these measures, Hongbo Mining has put in place a fairly comprehensive quality supervision system.

在產品質量管理方面, 宏博礦業對 員工始終堅持三抓,即「抓安全, 抓質量,抓進度」,從工程初始到 最後完畢,管理人員從細節著手, 控制重點工序,嚴格把握好關鍵環 節,不放過任何隱患,規範驗收標 準。著重做好施工前技術交底和開 工驗收,進一步推進工作場地標準 化,在工程中強調過程控制,實行 三檢制度,施工隊伍自檢,協作單 位互檢,監督部門專檢,責任細 化,落實到人。宏博礦業本著 [公 平、公正、公開」的原則,從材料 組織、人員配備、施工進程、工程 質量、生產安全到環境保護等多項 對施工隊伍實行考核,實行全方位 監督和管理,對優秀施工隊伍實施 獎勵,對一些未達工程質量標準或 違反操作規定的情況予以相應的處 罰,獎罰並舉,敦促各工程隊伍相 互學習,取長補短。通過以上措 施,宏博礦業已形成了一套比較完 整的質量監管體系。

Hongbo Mining has taken the following specific measures to control product quality:

- engaging globally recognized third-party agencies to perform product testing;
- (2) increasing product quality testing frequency and conducting product quality testing every half year;
- (3) increasing standby weighing equipment for sales to improve weighing accuracy;
- (4) requesting the quality inspection authority to calibrate its measuring equipment on a regular basis to increase measuring equipment accuracy and avoid measuring errors.

In addition, Hongbo Mining has strictly complied with relevant regulations including the Measures for the Administration of the Crude Oil Market (《原油市場管理辦法》) and the Administrative Measures for Oil Prices (《石油 價格管理辦法》) in product pricing and sale.

Privacy Protection and Customer Relationship

Hongbo Mining has committed to protecting customer privacy in accordance with the law and has included a confidentiality clause in contracts, among other measures.

Hongbo Mining is striving to build healthy customer relationship, listen to customers' opinions and suggestions, and achieve continuous improvement in its service quality. During the reporting period, the Company did not receive any relevant complaints from customers.

During the reporting period, the Company and its subsidiaries did not have any significant violation regarding product and service liability and privacy matters. The Company and its subsidiaries did not involve advertising and labeling in the process of providing products. 在控制產品質量方面,宏博礦業採 取的具體舉措包括:

- 聘請全球公認的第三方機構 為產品做檢測;
- (2) 提高產品品質的檢測頻率, 每半年進行一次產品品質檢 測;
- (3) 增加備用銷售稱量設備,提 高產品稱量準確性;
- (4) 請質檢局定期對計量工具進行校準,提高計量工具的準確性,避免計量誤差的出現。

此外,宏博礦業嚴格遵循《原油市 場管理辦法》《石油價格管理辦法》 等相關規定,進行產品定價和銷 售。

隱私保護及客戶關係

宏博礦業為維護客戶隱私信息不被 洩露,在合同中添加了隱私條款, 依法保護客戶隱私不被侵犯。

宏博礦業致力於構建良好的客戶關 係,悉心傾聽客戶的意見和建議, 實現自身服務質量的不斷優化進 步。於報告期內,本公司未收到相 關客戶投訴。

於報告期內,本公司及附屬公司未 發生對公司有重大影響的產品和服 務責任違規事項,未發生有關隱私 事宜的違規現象。本公司及附屬公 司在提供產品的過程中不涉及廣告 和標籤等事宜。

2.3 Service Provider Management

During the reporting period, by service type, Hongbo Mining's service providers are divided into engineering contractors (35: 11 in Xilin Gol League and 26 outside) and material suppliers (51: 19 in Xilin Gol League and 32 outside).

With highly valuing the responsibility management on its engineering contractors and material suppliers, Hongbo Mining continuously improving the engineering contracting and procurement process and system by strictly implementing its admission, maintenance, management and removal procedures on service providers during the reporting period. In addition to ensuring the satisfactory of various requirements of its products or services, Hongbo Mining also streamlined certain approval procedures during the reporting period, which further improved the practicality and operational efficiency of the system.

Hongbo Mining has strictly controlled the environmental and social risks that may be involved in the performance of its service providers. During the commercial research, Hongbo Mining focused on examining the relevant gualifications, and strictly examined the qualifications of special operations, flame retardant and explosion-proof, limited space operations, and construction enterprises, as well as certifications for quality management system, environmental management system, occupational health and safety management system, which might be involved in various projects. The HSE contract will be signed immediately after confirming the signing of the master contract with the engineering service provider. Careful screening is conducted to ensure the product quality of each supplier which involves national standards, industry standards and some enterprise standards as well as the American Petroleum Institute (API) certification of key materials. While eliminating the introduction of products that are uncertified, dateless and produced by a nameless factory, Hongbo Mining also adheres to the principle of not purchasing products that are unsanitary, substandard or not environmentally friendly. In addition, the environmental performance of the products will be considered when selecting suppliers so as to ensure the products we purchase meet the requirements of the relevant environmental indicators, and give priority to environmentally friendly products under the same conditions.

2.3 服務商管理

於報告期內,宏博礦業的服務商按 其服務類型分為工程承包商(35家: 錫林郭勒盟內11家,錫林郭勒盟 外26家)和物資供應商(51家:錫 林郭勒盟內19家,錫林郭勒盟外 32家)。

宏博礦業高度重視工程承包商和物 資供應商的責任管理,報告期內繼 續完善了工程承包與採購業務流程 和制度,嚴格執行服務商的准入、 維護、管理、淘汰流程制度,本報 告期內,在確保產品或服務符合各 項要求的同時,精化了部分審批手 續,進一步提高了制度實操性和運 行效率。

宏博礦業對於服務商履約過程中可 能涉及的環境及社會風險嚴格把 控。在商務調研期間重點審核相關 資質,對於各工程項目可能涉及到 的特種作業資質、阻燃防爆資質、 有限空間作業資質、建築企業資質 以及質量管理體系認證、環境管理 體系認證、職業健康安全管理體系 認證等做到嚴格審查,在確認工程 服務商簽署主體合同後,同時簽署 HSE合同;對於各供應商產品質量 涉及到國標、行標和部分企業標準 以及重點物資的美國石油學會 (American Petroleum Institute, 「API」)認證等做到認真篩選,在杜 絕引入「三無產品」的同時,也做 到不衛生不採購、不環保不採購、 不合標不採購的 [三不] 原則。另 外,我們在選擇供應商時會考慮產 品的環保性能,確保採購產品符合 相關環保指標要求,並在同等條件 下優先採購環保產品。

The processes of Hongbo Mining's service provider management system include:

- Conducting strict preliminary review, with focus on obtaining the background information of the enterprise, such as the strength in technology, management, capital and other aspects. Hongbo Mining has established a service provider assessment group with members comprising the heads of its various business departments to select service providers through tender and negotiation based on the principles of quality first and fair competition;
- In light of the accumulated experience and market conditions over the years, analysing the cost structure in detail, formulating reasonable price range, and eliminating malicious competition through low price;
- Signing HSE contracts with engineering contractors and including them in Hongbo Mining's safety management system, and organizing on-site engineering contractors to attend the meetings on safety convened by the safety and environmental department of Hongbo Mining on a regular basis;
- Focusing on strengthening process tracking and enforcing comprehensive supervision by implementing comprehensive management on service providers to ensure high-quality services and products;
- Further improving the requirements of construction safety and product quality, and urging service providers to update concepts and upgrade equipment, in order to advance with the times to achieve technological progress and increase production efficiency;
- Conducting graded evaluation and regular quality assessment of the products or services provided, continuously improving the awareness of responsibility and service ability of suppliers and striving to build a sustainable service chain and supply chain to achieve win-win and mutual development with the suppliers;

宏博礦業服務商管理制度流程包 括:

- 嚴格初審,重點了解企業背景,如技術、管理、資金等各方面實力。宏博礦業成立了各業務部門主管領導組成服務商評判的小組,通過招標、議標方式,本著質量優先,公平競爭的原則選擇服務商;
- 結合歷年的經驗積累和市場 行情,詳細分析成本構成, 制定合理取價範圍,杜絕低 價惡意競爭;
- 與工程承包商簽署HSE合同 書,將其納入宏博礦業的安 全管理體系中,定期組織現 場工程承包商參加宏博礦業 安環部門召開的安全會議;
- 重點強化過程跟蹤,充分行 使監督職能,對服務商實行 全程管理,使其服務及產品 達到優質;
- 進一步提高了施工安全和產品質量的要求,敦促服務商更新觀念和升級設備,與時俱進實現技術進步,增加生產效率;
- 對提供的產品或服務進行分級評價和定期質量評比,不 斷提升供應商責任意識和服務能力,致力於打造可持續的服務鏈和供應鏈,與供應 商實現互惠雙贏,共同發展;

197

- Carrying out year-end inspection on major product suppliers and visiting them to register and verify basic information, inspecting their management systems and having face-to-face communication with managerial personnel in order to get a truthful understanding and comprehensive assessment of their business operation and reduce the operating risk to a controllable level;
- Procuring within a radius of approximately 1,500 kilometres surrounding the oilfields and from qualified oilfield equipment manufacturers which hold API certification and have been approved by China National Petroleum Corporation and Sinopec Group, based on the principle of mainly sourcing from suppliers possessing certifications of ISO9001 quality management system, ISO14001 environmental management system and OHSAS18001 health management system and complementing it with local procurement of small spare parts, with all service providers being confirmed in the Company's service provider database under a well-documented procedure-based system;
- Strengthening internal control by optimizing the Company's material purchase process and strictly approving the purchases, as well as optimizing the responsibility system for excess or waste of material storage to further deepen the concept of reasonable procurement and proper use of materials in various departments.

During the reporting period, Hongbo Mining added a new supplier of electric tracing band, which is a company participating in the development of national standards. As of the end of the reporting period, Hongbo Mining included all its engineering contractors in its supplier management system, with 18 material suppliers obtaining API certification or management system certifications.

- 在年底對各大產品供應商進 行考察、回訪,對其基本信息進行登記核實,著重對其 管理體系進行檢查,與管理 人員面對面的溝通,得到供 應商的真實運營情況,對其 進行全面評估,將運營風險 降低至可控範圍之內;
- 加強內控,優化了物資申購 的流程,同時嚴格申購審 批,優化物資存儲過剩或浪 費的責任制,將物資採購量 合理與使用得當的理念進一 步深入各使用部門。

於報告期內,宏博礦業新增一家電 伴熱帶供應商,該供應商為國標制 定參與企業。截至報告期末,宏博 礦業已將所有工程承包商納入供應 商管理體系中,物資供應商中18 家取得API認證或管理體系認證。

2.4 Community Services and Contribution to the Society

The Company and its subsidiaries have committed to developing a platform for communication with local community, and Hongbo Mining has established the public relations department serving as the interface of communication in line with the guideline of "mutual benefit, win-win and common development" to listen to and understand their expectations and concerns, increase mutual understanding, respect local traditions and customs, and actively promote community engagement, thereby delivering value on different dimensions including job creation, environmental protection, poverty alleviation, and tax payment and driving and promoting local economic, social and cultural development. Due to the COVID-19 pandemic, the Company did not carry out any charity activities during the reporting period in consideration of the pandemic prevention and control requirements. In terms of employment, the Company actively arranged employment for the local community, with some employees coming from the local community.

Through the cooperation with the local governments, nonprofit organizations and non-governmental entities, the Company and its subsidiaries have built a positive image within the local community, created a harmonious social environment and made contribution to the overall development and harmonious improvement of the community.

2.5 Internal Control and Anti-corruption

Internal Control Management

In accordance with the Guidelines for the Internal Control of the Company (《企業內部控制配套指引》) and based on our operating characteristics and management requirements, the Company and its subsidiaries sorted out and optimized our current systems and processes with the guidance of risk management and the principle of efficiency and usefulness, so as to steadily promote the construction of our internal control system and maximize our risk prevention capability and operation management ability.

2.4 服務社區 奉獻社會

本公司及附屬公司致力於構建與當 地社區居民交流的平台,堅持 [互 利互贏、共同發展|的方針,宏博 礦業設立公共關係部作為溝通窗 口,傾聽和理解他們的期望與訴 求,增進彼此的了解,尊重生產地 文化傳統和習俗,積極推動社區參 與,從創造就業、保護環境、扶貧 幫困、貢獻税收等多方面創造價 值,帶動和促進當地經濟、社會、 文化的發展。受到新冠疫情影響, 考慮到疫情防控要求,本公司在報 告期內未開展相關公益活動。在創 造就業方面,我們積極安置社區人 員就業,本公司部分員工來自社 品。

通過與社區政府、非盈利組織和民 辦團體的合作,本公司及附屬公司 在社區樹立了良好的形象,構建了 和諧的社會氛圍,為社區的整體發 展與和諧進步做出了貢獻。

2.5 內控及反貪污

內控管理

本公司及其附屬公司根據《企業內 部控制配套指引》規定,結合本公 司經營特點和管理要求,以風險管 理為導向,以高效有用為原則,對 現行制度和流程進行梳理優化,穩 步推進本公司內控體系建設,最大 程度提高企業風險防範能力和經營 管理水平。

Hongbo Mining has prepared the Implementation Plan for the Construction of Internal Control System (《內部控制體 系建設實施方案》) and completed the preparation of the Comprehensive Risk Control Document (《全面風險控制 文檔》) by sorting out our current management system and workflow. The internal control focused on 5 departments as the pilot, with 76 documents prepared.

Anti-corruption

The Company and its subsidiaries strictly comply with laws and regulations relating to anti-corruption, anti-extortion, antifraud and anti-money laundering including the Criminal Law of the People's Republic of China (《中華人民共和國刑法》, the Anti-money Laundering Law of the People's Republic of China (《中華人民共和國反洗錢法》) and the Prevention of Bribery Ordinance (《防止賄賂條例》). According to the requirements of modern enterprise system, the Company and its subsidiaries have proceeded in a way which combines clean governance and business growth by building an ideological and institutional firewall against corruption, which clearly defines the rights and obligations of the shareholders' meeting, board of directors and the management under a check and balance mechanism where the decision making, management and supervision functions are relatively independent from one another, and inculcating correct values. The Company has formulated the Regulations on Anti-corruption Management (《反腐敗管理規 定》). The Company has established an internal management committee led by the president with members comprising vice presidents in charge of various divisions, and organized trainings on anti-corruption laws and regulations for members of the management committee during the reporting period. Our major decisions were made under the principle of democratic centralism to eliminate "rule by the voice of one man alone" and backroom dealing, and enforce coordination, mutual supervision, and synergistic collaboration.

宏博礦業編製了《內部控制體系建 設實施方案》,並對本公司現行管 理制度及工作流程進行梳理,完成 《全面風險控制文檔》編製。本次內 控重點以5個部門為試點,共編製 76個文檔。

反貪污

本公司及附屬公司嚴格遵守《中華 人民共和國刑法》《中華人民共和國 反洗錢法》《防止賄賂條例》等相關 反貪污、反勒索、反欺詐及反洗錢 的法律及規章制度,根據現代企業 制度的要求,將反腐倡廉建設與企 業發展緊密結合,通過構建思想防 腐堤、制度防火牆,規範企業股東 會、董事會和經營管理者的權利和 責任,建立決策、管理和監督相對 獨立的制衡機制,樹立正確的價值 觀,制定《反腐敗管理規定》。本公 司內部成立了由總裁領銜各分管副 總裁組成的管理班子,並於報告期 內,組織管理班子成員開展反貪污 法律法規普法培訓。本公司重大決 策採取民主集中制原則,杜絕[一 言堂」或暗箱操作,相互協作、相 互監管,依靠集體的智慧和力量, 形成了整體合力。

The Company and its subsidiaries make continuous innovation in education methods and carry out in-depth education of honest practices. On one hand, the Company and its subsidiaries have provided special coverage of anticorruption in the section headed Basic Literacy and Business Etiquettes of Employees (《員工的基本素養及商務禮儀》) in the induction training materials and training video for new employees; on the other hand, the Company and its subsidiaries have distributed the Employee Handbook (《員工手冊》) which clearly prohibits deliberate fabrication, leakage of confidential information, corruption, embezzlement, misappropriation, dinner invitation and gift exchange among the employees to improve employee loyalty and integrity.

The Company has established a comprehensive top-down system, which requires continuously improving the systems in various aspects such as corporate operation, procurement, sales, project budget and final accounting, capital and finance and strengthening corporate selfdiscipline and internal control mechanisms. The Company's subsidiary Hongbo Mining requires service providers and contractors to sign statements of honest practice to prevent commercial bribery while encouraging employees to file complaints or blow the whistle directly by passing the immediate leadership for non-compliance identified. If the non-compliance is proven to be true, the responsible person will be dismissed immediately, subject to further sanctions through litigation if the circumstance is severe. This represents an approach of combining process control and violation punishment to prevent non-compliance.

The Company and its subsidiaries, in response to the national call to improve party conduct, uphold integrity and fight corruption, has organized various party member and non-party member employee workshops and trainings on relevant topics to increase the overall integrity awareness of the staff, build a corporate firewall against corruption and resolutely put an end to the violation of the national call to improve party conduct, uphold integrity and fight corruption.

During the reporting period, the Company and its subsidiaries experienced no litigation brought against it or its employees on corruption charge, and there were no corruption-related violations that had a significant impact on the Company. 本公司及附屬公司不斷創新教育形 式,深入開展廉潔從業教育,一方 面在新員工入職培訓教材中《員工 的基本素養及商務禮儀》一章和培 訓視頻中設立針對反貪污專門的篇 章,另一方面下發了《員工手冊》, 明確禁止員工故意虛構、洩密、貪 污、挪用、侵佔、宴請及禮品往來 等事件發生,提高員工忠誠度與道 德水平。

本公司從上至下建立了一套完整的 體系,不斷完善企業經營、採購、 銷售、項目預決算、資金、財務等 各個環節的制度,強化企業自律和 內控機制。本公司附屬公司宏博和 內控機制。本公司附屬公司宏博和 與服務商和施工單位簽訂廉潔從 業責,鼓勵員工發現電話越級投訴 或舉報,一經發現行為屬實立即解 聘及視情節惡劣程度保留訴訟權 利,通過規範制度流程和打擊懲罰 機制來以打促防。

本公司及附屬公司積極響應國家倡 導的黨風廉政建設和反腐倡廉建 設,多次組織黨員、群眾召開組織 生活和專題培訓,提高員工的整體 意識,使企業建立事先防範的防火 牆,堅決杜絕違反黨風廉政和反腐 倡廉建設事情的發生。

於報告期內,本公司及附屬公司未 發生針對本公司或附屬公司員工的 貪污訴訟事件,未發生對本公司有 重大影響的與貪污有關違規事項。

3. CARE FOR EMPLOYEES AND MUTUAL DEVELOPMENT

3.1 Employment and Protection of Employees' Rights and Benefits

The Company and its subsidiaries put people first, respect and protect the lawful rights and interests of their employees and implement an employment policy of equality and non-discrimination, and are committed to continuously refining its democratic system, building an excellent career development platform for employees, advancing workforce localization and diversification, providing employees with a fair and harmonious work environment, and achieving common growth of the enterprise and the employees.

Employment Policy

The Company and its subsidiaries strictly comply with the Law of Employment Promotion of the People's Republic of China (《中華人民共和國就業促進法》), Labor Contract Law of the People's Republic of China (《中華人民共和國勞動合 同法》 and other laws and regulations on recruitment and promotion, dismissal, working hours, etc., and have established comprehensive employment management rules and systems, implemented fair and non-discriminatory employment policy, including fair and just treatment to employees with different nationalities, skin colors, ethnicities, genders, religions and culture background. The employees of the Company and its subsidiaries strictly implement the requirements of the Employee Handbook (《員工手冊》), and have formulated various systems such as the Staff Reward and Punishment Management System 《員 工獎懲管理制度》, the Staff Leaves Management System (《員工休假管理制度》), the Staff Occupational Accident Management Policy (《員工工傷事故管理制度》), the Employee Attendance Management System (《員工考勤管 理制度》, the Employee Training Management System (《員 工培訓管理制度》, the Employee Transaction Management System (《員工異動管理制度》), the Administrative Measures on Echelon Personnel (《梯隊人員管理辦法》), the Rules for Recommending Talents (《員工推薦人才獎勵規定》), the Management System for Skill Rating of Operating Staff and the Social Insurance (《操作崗位員工技能等級評定管理制度》) and the Housing Provident Fund Management System (《社會 保險和住房公積金管理制度》) and strictly implement.

3. 關愛員工 共同成長

3.1 僱傭及員工權益保護

本公司及附屬公司秉承以人為本的 理念,尊重和維護員工合法權益, 倡導平等和非歧視用工政策,健全 民主機制,為員工搭建良好成長平 台,推進員工本土化和多元化,為 員工創造公平、和諧的工作環境, 實現企業與員工共同成長。

傭工政策

本公司及附屬公司嚴格遵守《中華 人民共和國就業促進法》《中華人民 共和國勞動合同法》等關於招聘及 晉升、解僱、工作時間等的法律法 規,建立健全用工管理規章制度體 系,奉行平等、非歧視的用工政 策,公平公正的對待不同國籍、虜 色、種族、性別、宗教信仰和文化 背景的員工。本公司及附屬公司員 工嚴格執行《員工手冊》要求,制定 有《員工獎懲管理制度》《員工休假 管理制度》《員工工傷事故管理制 度》《員工考勤管理制度》《員工培訓 管理制度》《員工異動管理制度》《梯 隊人員管理辦法》《員工推薦人才獎 勵規定》《操作崗位員工技能等級評 定管理制度》《社會保險和住房公積 金管理制度》等制度,並嚴格執行。

The Company enters into labour contracts with its employees in obedience to the laws, with a signing rate of 100%. The Company has set up an 8-hour daily working system. The Company confirms the age of job applicants by reviewing the identity, verifying the gualification and checking the contribution to social insurance, and strictly prohibits and boycotts the employment of child labour in any form. In order to implement the paid leave system, the Company has taken various measures such as signing of agreements and strict supervision of work time to eliminate forced labour. The Company has established a staff recruitment system, of which reasonable and fair recruitment of personnel meets the requirements of the Company's positions. Meanwhile, the Company attaches great importance to the business ability of human resources personnel in all levels, and has organized various trainings related to labour policies and regulations during the reporting period.

During the reporting period, the Company and its subsidiaries did not have any violation relating to employee rights and other labour regulations, and no child labour and forced labour incidents occurred.

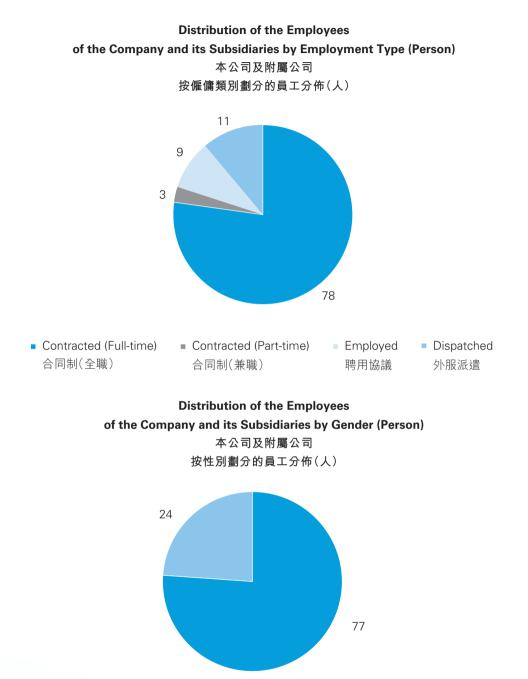
During the reporting period, the Company and its subsidiaries had a total of 101 employees, with 26 employees leaving⁸. In view of factors such as the business scope and work environment of the Company, it has more male employees than female employees, but there is no discrimination against gender, race and region. 本公司依法與員工簽訂勞動合同, 簽訂率為100%;制定員工每日工 作時間不超過8小時的工時制度; 通過應聘人員身份覆核、資質反 驗、繳納社會保險等方式確認人員 年齡,嚴禁和抵制任何形式的僱用 童工。落實員工帶薪休假制度,本 公司採取簽署協議、嚴格監督」。 在間制定了員工招聘制度,合理, 公平的招聘符合公司崗位要求的人 才。本公司高度重視各級人力資 工作者的業務能力,報告期內多次 組織相關人員參加勞動政策和法規 的培訓。

於報告期內,本公司及附屬公司未 發生任何與僱員權利和其他勞動準 則相關違規事件,未發生僱傭童工 及強制勞工事件。

於報告期內,本公司及附屬公司共 有員工101人,流失員工26人⁸。 由於本公司業務範圍、工作環境等 原因,男員工數量多於女員工數 量,但不存在任何性別、種族、地 區歧視現象。

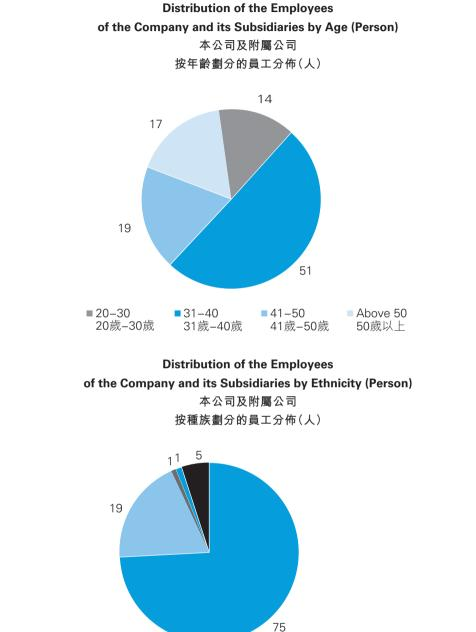
⁸ Since Weipin has been excluded from the scope of this report compared to the ESG report of the previous year, the number of employees and the data of employee turnover for the reporting period have changed significantly.

⁸ 由於本報告範圍相比上一年度ESG報告減少了Weipin,因此報告期內員工人數及流失員工數據變化較大。



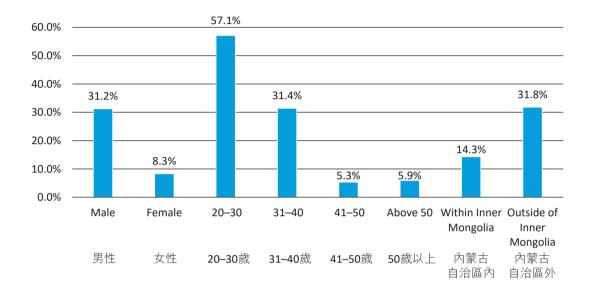
■ Male ■ Female 男性 女性

204



■ Han
 ■ Mongol
 ■ Hui
 ■ Manchu
 ■ Other (Hong Kong and foreign employees)
 漢族
 蒙古族
 回族
 滿族
 其他(香港和外國員工)

Employees Turnover Rate of the Company and its Subsidiaries by Gender, Age and Region (%) 本公司及附屬公司 按性別、年齡和地區劃分的員工流失比率(%)



Democratic Management

The Company and its subsidiaries have established a sound mechanism of democratic management with the labor union as the main body under the assistance of the administrative and personnel department, which emphasizes on giving play to the employees' function in democratic management, democratic participation and democratic supervision, and publish all matters related to the rights and benefits of their employees, such as soliciting employees' advices on the Company's related management system and feedbacks on holiday arrangements of the Company. The Company and its subsidiaries insist on implementing democratic procedures, strengthen the disclosure of factory operation through multiple channels such as departmental meetings and regular meetings of the Company, special meetings for business discussion, face-to-face conversations, internal publications and WeChat platform, encourage the employees to participate in the discussion and receive opinions from the employees.

During the reporting period, no complaints were received from employees. Hongbo Mining issues the breakdown of their current month's leave, leave days taken in the previous month and the remaining leave days of the year to each employee on the 27th day of each month. In terms of remuneration, the Company adheres to the distribution system with labor-based distribution dominant and a variety of distribution modes coexisting with fair grading. The Company pays on or before the 5th day of each month with the wage strips recording it on time; In terms of logistics, the Company conducts satisfaction surveys twice and 1 employee discussion every year to collect all the advice from employees on the spot.

民主管理

本公司及附屬公司建立健全以工會 為主體,行政人事部協助的民主管 理機制,注重發揮員工民主管理、 民主監督的職能效用, 向員工、民主監督的職能效用, 例如徵求員工對於公司相關 管理的意見反饋等。本公司及附屬引 。本公司及附屬之司 人。 一、通過部門物、微信平台等多渠 道加強廠務公開,推進員工參與討 論,廣泛聽取員工意見。

本報告期內,我們未收到員工相關 意見。宏博礦業於每月27日向每 名員工下發當月休假明細和上月休 假天數及本年度剩餘天數;薪酬 類,堅持按勞分配為主體,多種分 配方式並存,做到公平定級,每月 不晚於5日發放薪酬,工資條按時 跟進;後勤類,每年組織2次員工 滿意度調查,1次員工座談,現場 充分聽取員工的意見。

Remuneration and Benefits

The Company and its subsidiaries have established a sound, protective and competitive system of remuneration and benefits and built a system of remuneration management based on job values, personal ability and performance, which geared to achieving effective interaction between corporate performance and employees' income. The Company and its subsidiaries have committed to optimizing their remuneration structures with innovative incentives and remuneration communication mechanisms to make allocation fair and scientific. The Company has complied with national social security, employee welfare and other relevant regulations by making corporate contributions to social securities such as pension, medical care, work-related injury, maternity, unemployment and housing provident fund with a social security coverage rate of 100%. The Company also provides group accident insurance in addition to the national social insurance, giving further accident assurance for our employees. In terms of holidays, in addition to the paid holidays, annual leave, marriage leave, maternity leave, paternity leave and other holidays stipulated by the country and the region, the Company also provides lactation leave for female employees, that is, one to two hours of lactation leave per day for female employees with child less than one year old.

During the reporting period, Hongbo Mining reviewed the existing rules and regulations and made certain amendments and supplements thereto according to the development needs of the Company after taking into account the feasibility, standardability and practicality, including the Staff Quarters Management System (《 員 工 宿 舍 管 理 制 度 》), the Part-time Firefighter Management System (《 兼 職 消 防 員 管 理 制 度 》), the Labour Protection Equipment Management System (《勞動防護用口管理制度》) and the Official Documents Management System (《 公 文 管理制度》). Moreover, Hongbo Mining also examined the implementation condition of such rules, so as to eliminate hidden dangers and improve management efficiency.

During the reporting period, the Company and its subsidiaries did not have any violation relating to the employee remuneration, working time, equal opportunities, anti-discrimination and other welfare matters.

薪酬福利

本公司及附屬公司建立健全具有保 障及競爭力的薪酬福利體系,構建 崗位價值、個人能力和績效結果為 基礎的薪酬管理體系, 實現公司業 績和員工收入的良性互動;優化薪 酬結構,創新激勵機制,建立薪酬 溝通機制,提升分配公平性和科學 性;本公司遵守國家社會保障、福 利等相關規定,依法為員工繳納養 老、醫療、工傷、生育和失業保險 及住房公積金等各項社會保險,社 會保險覆蓋率100%;為員工提供 團體意外保險,在國家社會保險的 基礎上,再提供一層意外保障;假 期方面,員工除享受國家及地區規 定的帶薪節假日、年假、婚假、產 假、陪產假等假期以外,還為女性 員工提供額外的哺乳假,即在女性 員工的孩子年滿一周歲之前,每天 有1-2小時哺乳假。

於報告期內,宏博礦業根據公司發展需要,按照可行性、規範性、操作性相結合的原則,對公司現有規 章制度包括《員工宿舍管理制度》 《兼職消防員管理制度》《勞動防護 用口管理制度》《公文管理制度》等 進行梳理,有針對性地進行修訂、 補充,並對制度執行情況進行檢查 督導,用制度杜絕隱患,用管理提 高效率。

於報告期內,本公司及附屬公司未 發生與員工薪酬待遇、工作時間、 平等機會、反歧視及其他待遇福利 等方面有關違規事項。

3.2 Employee Training and Career Development

The Company and its subsidiaries support talent cultivation, attach importance to facilitating talent education, pay attention to the improvement of professional ability and comprehensive quality of their employees, establish a career development platform that enables mutual development of the Company and its employees and adhere to the guidelines of "providing quality training to facilitate development". During the reporting period, the Company and its subsidiaries revised the Employee Training System (《員工培訓管理制度》) to further clarify the summary and sharing of the training effects as well as the management of training certificates, and Hongbo Mining also developed the Skill Rating Management System for Operating Staff (《操作崗位員工技能等級評定管理制度》) with the aim of improving the staff's operating skills, which formed a comprehensive training system with multiple layers, and formulated training plans based on the advices and recommendations from the employees, providing the employees with planned trainings related to corporate culture, professional knowledge, post skills and comprehensive quality. In addition to face-to-face trainings, the Company and its subsidiaries also offer other trainings in various forms such as self-learning, special seminars, exchange sessions and job rotation, in order to enhance the training efficiency and effects and continuously improve the employees' knowledge and working initiatives. During the reporting period, the training program of the Company and its subsidiaries covered 100% of the employees, with each employee receiving an average of 6.0 hours of training.

3.2 員工培訓及職業發展

本公司及附屬公司支持人才培養, 注重推動人才教育,關注員工專業 能力和綜合素質的提升,打造員工 與公司共同成長的職業發展平台, 堅持「向培訓要素質、以素質促發 展」的方針。於報告期內,本公司 及附屬公司修訂了《員工培訓管理 制度》,進一步明確了培訓效果的 總結、分享,及培訓證件的管理要 求,並為了進一步提升員工操作技 能,宏博礦業制定了《操作崗位員 工技能等級評定管理制度》,形成 多層次、全方位的培訓體系,結合 員工意見與建議制定培訓方案,有 計劃的對員工進行企業文化、專業 知識、崗位技能和綜合素質培訓。 除面授培訓,本公司及附屬公司還 提供員工自我學習、專題講座、交 流會、崗位輪換等多形式的培訓方 式,提升培訓效率和效果,不斷提 高員工的知識水平和工作能動性。 於報告期內,本公司及附屬公司員 工培訓覆蓋率為100%,每名僱員 平均受訓小時數為6.0小時。

Based on the training needs collected from different departments, the Company and its subsidiaries formulate a training plan for all employees at the beginning of every year and implement such plan quarterly throughout the year on a priority basis. After the completion of relevant professional and personal improvement trainings, the Company and its subsidiaries collect feedbacks from the trained employees in a timely manner. The trainings during the reporting period were well received, which in the opinion of our employees actively provided supplemental knowledge and skills improvement for the employees' career development.

During the reporting period, trainings organized by the Company and its subsidiaries included: 3 sessions of investment and management trainings, 9 sessions of professional technical trainings, 4 sessions of personal improvement trainings, 6 sessions of safety trainings, and other special trainings. 本公司及附屬公司每年根據向各部 門收集的培訓需求,於年初設定全 員培訓計劃,並於全年按照優先級 分季度實施。相關專業及個人提升 類培訓完成後,本公司及附屬公司 及時收集受訓人反饋。本報告期間 員工對於培訓實施情況反饋良好, 認為在員工個人的職業發展上起到 了積極的知識補充與技術完善的作 用。

於報告期內,本公司及附屬公司組 織的培訓包括:投資及管理類3 期,專業技術類培訓9期,個人提 升類培訓4期,安全培訓6期及其 他特殊培訓等。

Investment and Management Trainings			
投資及管理類培訓			
Interpretation of the new regulations of the China Securities Regulatory Commission on overseas listing	Trainings on confidentiality obligations		
中國證監會境外上市新規解讀	保密義務培訓		
ESG training for all employees			
全員ESG培訓			
Professional Technical Trainings (Hongbo Mining)			
專業技術類培訓(宏博礦業)			
Special operation trainings (height climbing, pressure vessel, welding, high and low pressure)	Oil production, gathering and transportation technology competition		
特種作業培訓(登高、壓力容器、焊接、高低壓)	採油、集輸技術比武		
Well control trainings	Hydrogen sulphide protection technology trainings		
井控培訓	硫化氫防護技術培訓		
HSE management position trainings	Level 3 drilling supervision trainings		
HSE管理崗位培訓	三級鑽井監督培訓		
Special trainings on HSE laws and regulations	Document writing trainings		
HSE法律法規專題培訓	公文寫作培訓		
Trainings for key personnel in charge of onshore oil and gas exploration and production safety management personnel			
陸上石油天然氣開採主要負責人和安全生產管理人員培訓			

211

Personal Improvement Trainings		
個人提升類培訓		
Corporate culture and professional quality	Leadership development trainings	
企業文化與職業素養	領導力發展培訓	
New individual income tax practice trainings (2 sessions)	New employee orientation trainings (2 sessions)	
新個税實務操作培訓(2期)	新員工入職培訓(2期)	
Safety Trainings		
安全培訓		
Special trainings on HSE laws and regulations	Special trainings on safety hazard detection	
HSE法律法規專題培訓	安全隱患排查專題培訓	
Full-time and part-time safety officer certification trainings	ings Fire drill (7 sessions)	
專兼職安全員證書培訓	消防演練(共7期)	
Full-time and part-time driver trainings	Outsourcing unit entry trainings	
專兼職駕駛員培訓	外包單位入場培訓	

Employee Promotion Mechanism

The Company and its subsidiaries, in view of employees' career development needs and in the light of the characteristics of different types of talent, have committed to improving its two-channel career development system where employees can choose to develop towards the managerial or specialised direction, and establishing a platforms and mechanisms geared to "unleashing and utilising the talent of everyone". In this regard, it has put in place fair and scientific assessment methods to ensure that high-calibre employees stand out while continuously expanding the room for career development for all employees and providing them with a career development ladder in management and professional skills and the corresponding resources to support the talent development.

員工晉升機制

本公司及附屬公司重視員工對職業 發展的成長訴求,根據各類人才的 特點,不斷完善員工職業發展雙通 路建設,持續建設管理和專業人才 的職業發展信道,搭建「人人可成 才」的平台和機制。通過公平、科 學的評價方式確保優秀人才脱穎而 出,不斷拓寬職業發展空間,為員 工提供管理、專業技術等多種發展 序列,並為人才發展提供相應的配 套資源保障。

Hongbo Mining formulated the Administrative Measures on Echelon Personnel (《梯隊人員管理辦法》) in relation to the employee promotion management system, which strictly made a clear echelon boundary between middle management and junior management as well as screened and defined the backup personnel at each level of management. During the reporting period, in accordance with the professional title assessment document of the Human Resources and Social Security Bureau and the requirements of the Assessment Conditions of Professional and Technical Qualification in Inner Mongolia Autonomous Region (《內蒙古自治區專業技術資格評審條件》), Hongbo Mining submitted professional title assessment materials for three qualified employees, all of whom were junior engineers, specializing in geological engineering and drilling engineering, which made the professional and technical skills of employees reach a new level. As of the end of the reporting period, Hongbo Mining had 5 employees for special operations and 7 employees for safety management. The rate of employment with certificate reached 100%.

3.3 Employee Care

The Company and its subsidiaries make contributions to the five major social insurance programs and housing provident fund for employees to protect their basic interests. The Company organizes related activities on occasions of holidays. Meanwhile, the Company actively promotes the construction of the department and provides each regular employee with team-building expenses on a guarterly basis. In order to improve the living standards of families of employees with difficulties, the Company and its subsidiaries gradually implement employee assistance programs to care for employees with difficulties, establish a regular mechanism for visits and condolences to employees in difficulties, carry out the activities of "sending warmth and giving love" and set up a system for helping employees with major illnesses, thus gradually forming a sustainable poverty alleviation system with full coverage, strong support and multi-party participation.

3.3 員工關懷

本公司及附屬公司為員工購買五險 一金,來保障員工基本權益。每逢 節假日,本公司組織相關活動,同 時,本公司積極推動部門建設,向 每位正式員工每季度提供團建費 用。本公司及附屬公司以提高困費 員工家庭生活水平為目標,逐步 開展「送溫暖、獻愛心」活動, 廣之面、保障有力、多方參與、 可持續運行的扶貧幫困體系。

In the context of normalized epidemic prevention and control for COVID-19, in order to protect the health of the Company's employees and actively respond to the national epidemic prevention and control requirements, the Company and its subsidiaries strictly implemented the requirements of the local governments' epidemic prevention and control measures and improved normalized epidemic prevention and control management system. Hongbo Mining strictly implemented the "two codes and one permit" for entry and exit inspection, daily temperature checks, round-trip reporting research, environmental site disinfection, setting up a guarantine room and other epidemic prevention and control measures, and stockpiled sufficient prevention and control materials to deal with unexpected emergencies, ensuring that all production work is safe and orderly and that epidemic prevention and control is effective.

The Company and its subsidiaries have always placed employee health at the core of the Company's development, integrated corporate health management resources to promote the integrated management of employees' occupational health, physical health and mental health based on occupational disease prevention and control, and at the same time strengthened the construction of cultural and sports venues and fitness facilities for employees, organized the investigation of employees' health status risks. We care about the development of employees' mentalities by means of questionnaires and seminars, organized activities that employees beloved to improve their living and working environment; we also carried out outdoor activities, film watching, summer sunstroke prevention, Party building and other cultural and sports activities to improve the physical and mental health of employees.

Based on the requirement of the Notice on Action of Employee Medical Mutual Protection (《關於開展職工醫療 互助保障行動的通知》), Hongbo Mining mobilized 49 employees participate in the Employee Medical Mutual Protection project through work groups and production meetings. Upon the coverage period, the reimbursement amount for hospitalization is increased on top of the maximum reimbursement of medical insurance, which avoid the occurrence of poverty due to illness to the maximum extent possible. 疫情常態化防控期間,為了保障公司員工的健康和積極響應國家防 疫、抗疫要求,本公司及附屬公司 嚴格落實屬地政府疫情防控工作部 署,完博礦業嚴格執行出入確。 「兩碼一證」,每日體溫測量、定 爾碼研判、環境場所消殺、設置防 離當等多種防疫措施,足量儲備防 控物資應對突發緊急情況,確保各 項生產工作安全有序,疫情防控有 力有效。

宏博礦業根據東烏旗總工會《關於 開展職工醫療互助保障行動的通 知》要求,通過工作群、生產會積 極動員,最終49人參加職工醫療 互助保障。進入保障期後,參與人 員生病住院在醫療保險最高報銷的 基礎上又提升了報銷額度,最大限 度避免員工因病致貧現象的出現。

APPENDIX — INDEX TO THE ENVIRONMENTAL, 附錄 — 聯交所《環境、社會及管治報 SOCIAL AND GOVERNANCE REPORTING GUIDE 告指引》內容索引 OF THE STOCK EXCHANGE

Environmental, Social and Governance Reporting Guide 《環境 [、] 社會及管治報告指引》			Content of the Report 報告內容		
Subject Area A. Environmental 主要範疇A.環境 Aspect A1: Emissions 層面A1:排放物					
A1			1. ENVIRONMENTAL PROTECTION, ENERGY SAVING AND EMISSION REDUCTION		
			1.保護環境 節能減排		
	(a)	the policies; and	1.1 Emissions Management 1.1 排放物管理		
	(a)	政策;及			
	(b)	compliance with relevant laws and regulations that have a significant impact on the issuer			
	(b)	遵守對發行人有重大影響的相關法律及規例的資料。			
	relating to air and greenhouse gas emissions, discharges into water and land, and generation of hazardous and non-hazardous waste.				
	Note: 註:	Air emissions include NOx, SOx and other pollutants regulated under national laws and regulations. 廢氣排放包括氮氧化物、硫氧化物及其他受國家法律及規例規管的污染物。			
	hydro	nhouse gases include carbon dioxide, methane, nitrous oxide, ofluorocarbons, perfluorocarbons and sulphur hexafluoride. 氣體包括二氧化碳、甲烷、氧化亞氮、氫氟碳化合物、全氟化碳及六氟化硫。			

Hazardous wastes are those defined by national regulations. 有害廢棄物指國家規例所界定者。

	nental, Social and Governance Reporting Guide 社會及管治報告指引》	Content of the Report 報告內容
A1.1 A1.1	The types of emissions and respective emissions data. 排放物種類及相關排放數據。	1.1 Emissions Management 1.1排放物管理
A1.2	Greenhouse gas emissions in total (in tonnes) and, where appropriate, intensity (e.g. per unit of production volume, per facility).	1.1 Emissions Management
A1.2	溫室氣體總排放量(以噸計算)及(如適用)密度(如以每產量單位、每項設施計算)。	1.1 排放物管理
A1.3	Total hazardous waste produced (in tonnes) and, where appropriate, intensity (e.g. per unit of production volume, per facility).	1.1 Emissions Management
A1.3	所產生有害廢棄物總量(以噸計算)及(如適用)密度(如以每產量單位、每項設施計算)。	1.1排放物管理
A1.4	Total non-hazardous waste produced (in tonnes) and, where appropriate, intensity (e.g. per unit of production volume, per facility).	1.1 Emissions Management
A1.4	所產生無害廢棄物總量(以噸計算)及(如適用)密度(如以每產量單位、每項設施計算)。	1.1排放物管理
A1.5 A1.5	Description of emissions target(s) set and steps taken to achieve them. 描述所訂立的排放量目標及為達到這些目標所採取的步驟。	1.1 Emissions Management 1.1 排放物管理
A1.6	Description of how hazardous and non-hazardous wastes are handled, and a	1.1 Emissions Management
A1.6	description of reduction target(s) set and steps taken to achieve them. 描述處理有害及無害廢棄物的方法,及描述所訂立的減廢目標及為達到這些目標所採 取的步驟。	1.1排放物管理

	mental, Social and Governance Reporting Guide 社會及管治報告指引》	Content of the Report 報告內容
Aspect /	A2: Use of Resources 層面 A2∶資源使用	
A2	General Disclosure 一般披露	1.2 Use of Resources and Management 1.2 資源使用及管理
	Policies on the efficient use of resources, including energy, water and other raw materials. 有效使用資源(包括能源、水及其他原材料)的政策。	
	Note: Resources may be used in production, in storage, transportation, in buildings, electronic equipment, etc 註: 資源可用於生產、儲存、運輸、樓宇、電子設備等。	
A2.1	Direct and/or indirect energy consumption by type (e.g. electricity, gas or oil) in total (kWh in '000s) and intensity (e.g. per unit of production volume, per facility).	1.2 Use of Resources and Management
A2.1	按類型劃分的直接及/或間接能源(如電、氣或油)總耗量(以千個千瓦時計算)及密度 (如以每產量單位、每項設施計算)。	1.2資源使用及管理
A2.2	Water consumption in total and intensity (e.g. per unit of production volume, per facility).	1.2 Use of Resources and Management
A2.2	總耗水量及密度(如以每產量單位、每項設施計算)。	1.2資源使用及管理
A2.3 A2.3	Description of energy use efficiency target(s) set and steps taken to achieve them. 描述所訂立的能源使用效益目標及為達到這些目標所採取的步驟。	1.2 Use of Resources and Management 1.2 資源使用及管理
A2.4	Description of whether there is any issue in sourcing water that is fit for purpose, water efficiency target(s) set and steps taken to achieve them.	1.2 Use of Resources and Management
A2.4	描述求取適用水源上可有任何問題,以及所訂立的用水效益目標及為達到這些目標所 採取的步驟。	1.2資源使用及管理
A2.5	Total packaging material used for finished products (in tonnes) and, if applicable, with reference to per unit produced.	It is not applicable as no packaging materials are required due to the product of Hongbo Mining, a subsidiary of the Company, is crude oil
A2.5	製成品所用包裝材料的總量(以噸計算)及(如適用)每生產單位佔量。	本公司附屬公司宏博礦業產品為原油, 無須包裝材料,因此並不適用

217

	mental, Social and Governance Reporting Guide 社會及管治報告指引》	Content of the Report 報告內容
Aspect /	A3: Environment and Natural Resources 層面 A3︰環境及天然資源	
A3	General Disclosure 一般披露	1.3 Ecological Protection in Operating Regions 1.3 運營地生態保護
	Policies on minimising the issuers' significant impact on the environment and natural resources.	
	減低發行人對環境及天然資源造成重大影響的政策。	
A3.1	Description of the significant impacts of activities on the environment and natural resources and the actions taken to manage them.	1.3 Ecological Protection in Operating Regions
A3.1	描述業務活動對環境及天然資源的重大影響及已採取管理有關影響的行動。	1.3運營地生態保護
Aspect /	A4: Climate Change 層面 A4:氣候變化	
A4	General Disclosure 一般披露	1.4 Tackling Climate Change 1.4應對氣候變化
	Policies on identification and mitigation of significant climate-related issues which have impacted, and those which may impact, the issuer. 識別及應對已經及可能會對發行人產生影響的重大氣候相關事宜的政策。	
A4.1	Description of the significant climate-related issues which have impacted, and those which may impact, the issuer, and the actions taken to manage them.	1.4 Tackling Climate Change
A4.1	描述已經及可能會對發行人產生影響的重大氣候相關事宜,及應對行動。	1.4應對氣候變化

	Environmental, Social and Governance Reporting Guide Content of the Report 《環境、社會及管治報告指引》 報告內容		
Employ	ment a	b. Social 主要範疇B.社會 nd Labour Practices 僱傭及勞工常規	
Aspect	B1: Em	ployment 層面 B1︰僱傭	
B1	Gene 一般	eral Disclosure 披露	3.1 Employment and Protection of Employees' Rights and Benefits 3.1 僱傭及員工權益保護
	有關	mation on: 薪酬及解僱、招聘及晉升、工作時數、假期、平等機會、多元化、反歧視以及其 遇及福利的:	
	(a) (a)	the policies; and 政策:及	
	(b)	compliance with relevant laws and regulations that have a significant impact on the issuer	
	(b)	遵守對發行人有重大影響的相關法律及規例的資料。	
		ng to compensation and dismissal, recruitment and promotion, working hours, periods, equal opportunity, diversity, anti-discrimination, and other benefits and are.	
B1.1		workforce by gender, employment type (e.g. full-time or part-time), age group geographical region.	3.1 Employment and Protection of Employees' Rights and Benefits
B1.1		別、僱傭類型(如全職或兼職)、年齡組別及地區劃分的僱員總數。	3.1僱傭及員工權益保護
B1.2	Empl	loyee turnover rate by gender, age group and geographical region.	3.1 Employment and Protection of Employees' Rights and Benefits
	누구 빠누		○ 1 后傳亚昌工攝关但諾

B1.2 按性別、年齡組別及地區劃分的僱員流失比率。

3.1 僱傭及員工權益保護

		, Social and Governance Reporting Guide ^會 治報告指引》	Content of the Report 報告內容
Aspect E B2		Ith and Safety 層面B2:健康與安全 eral Disclosure 披露	2.1 Innovation and Safety 2.1 勇於創新 安全生產
		mation on: 提供安全工作環境及保障僱員避免職業性危害的:	
	(a) (a)	the policies; and 政策;及	
	(b)	compliance with relevant laws and regulations that have a significant impact on the issuer 満つ料路にした手上影響を提問に使用に使いない	
		遵守對發行人有重大影響的相關法律及規例的資料。 ng to providing a safe working environment and protecting employees from pational hazards.	
B2.1		ber and rate of work-related fatalities occurred in each of the past three years ding the reporting year.	2.1 Innovation and Safety
B2.1		三年(包括匯報年度)每年因工亡故的人數及比率。	2.1 勇於創新 安全生產
B2.2 B2.2		days due to work injury. 傷損失工作日數。	2.1 Innovation and Safety 2.1 勇於創新 安全生產
B2.3		ription of occupational health and safety measures adopted, and how they are emented and monitored.	2.1 Innovation and Safety
B2.3	描述	所採納的職業健康與安全措施,以及相關執行及監察方法。	2.1 勇於創新 安全生產

	mental, Social and Governance Reporting Guide	Content of the Report
	社會及管治報告指引》 ————————————————————————————————————	報告內容
Aspect B3	B3: Development and Training 層面B3:發展及培訓 General Disclosure 一般披露	3.2 Employee Training and Career Development 3.2 員工培訓及職業發展
	Policies on improving employees' knowledge and skills for discharging duties at work. Description of training activities. 有關提升僱員履行工作職責的知識及技能的政策。描述培訓活動。	
	 Note: Training refers to vocational training. It may include internal and external courses paid by the employer. 註: 培訓指職業培訓,可包括由僱主付費的內外部課程。 	
B3.1	The percentage of employees trained by gender and employee category (e.g. senior management, middle management).	3.2 Employee Training and Career Development
B3.1	按性別及僱員類別(如高級管理層、中級管理層等)劃分的受訓僱員百分比。	3.2員工培訓及職業發展
B3.2	The average training hours completed per employee by gender and employee category.	3.2 Employee Training and Career Development
B3.2	按性別及僱員類別劃分,每名僱員完成受訓的平均時數。	3.2員工培訓及職業發展
Aspect B4	B4: Labour Standards 層面 B4 :勞工準則 General Disclosure 一般披露	3.1 Employment and Protection of Employees' Rights and Benefits 3.1 僱傭及員工權益保護
	Information on: 有關防止童工或強制勞工的:	
	(a) the policies; and(a) 政策;及	
	 (b) compliance with relevant laws and regulations that have a significant impact on the issuer (b) 遵守對發行人有重大影響的相關法律及規例的資料。 	
	relating to preventing child and forced labour.	
B4.1	Description of measures to review employment practices to avoid child and forced labour.	3.1 Employment and Protection of Employees' Rights and Benefits
B4.1	描述檢討招聘慣例的措施以避免童工及強制勞工。	3.1僱傭及員工權益保護
B4.2	Description of steps taken to eliminate such practices when discovered.	3.1 Employment and Protection of Employees' Rights and Benefits
B4.2	描述在發現違規情況時消除有關情況所採取的步驟。	3.1僱傭及員工權益保護

	mental, Social and Governance Reporting Guide 社會及管治報告指引》	Content of the Report 報告內容
•	ng Practices 營運慣例 35: Supply Chain Management 層面 B5:供應鏈管理	
B5	General Disclosure 一般披露	2.3 Service Provider Management 2.3服務商管理
	Policies on managing environmental and social risks of the supply chain. 管理供應鏈的環境及社會風險政策。	
B5.1 B5.1	Number of suppliers by geographical region. 按地區劃分的供貨商數目。	2.3 Service Provider Management 2.3服務商管理
B5.2	Description of practices relating to engaging suppliers, number of suppliers where the practices are being implemented, how they are implemented and monitored.	2.3 Service Provider Management
B5.2	描述有關聘用供貨商的慣例,向其執行有關慣例的供貨商數目、以及有關慣例的執行 及監察方法。	2.3服務商管理
B5.3	Description of practices used to identify environmental and social risks along the supply chain and how they are implemented and monitored.	2.3 Service Provider Management
B5.3	描述有關識別供應鏈每個環節的環境及社會風險的慣例,以及相關執行及監察方法。	2.3服務商管理
B5.4	Description of practices used to promote environmentally preferable products and services when selecting suppliers and how they are implemented and monitored.	2.3 Service Provider Management
B5.4	描述在揀選供貨商時促使多用環保產品及服務的慣例,以及相關執行及監察方法。	2.3服務商管理

	nental, Social and Governance Reporting Guide :會及管治報告指引》	Content of the Report 報告內容
Aspect B B6	6: Product Responsibility 層面B6:產品責任 General Disclosure 一般披露	2.2 Ensuring Product Quality and Consolidating Customer Relationship 2.2保障產品質量 鞏固客戶關係
	Information on: 有關所提供產品和服務的健康與安全、廣告、標籤及私隱事宜以及補救方法的:	
	(a) the policies; and(a) 政策;及	
	 (b) compliance with relevant laws and regulations that have a significant impact on the issuer (b) 遵守對發行人有重大影響的相關法律及規例的資料。 	
	relating to health and safety, advertising, labelling and privacy matters relating to products and services provided and methods of redress.	
B6.1	Percentage of total products sold or shipped subject to recalls for safety and health reasons.	Not applicable
B6.1	已售或已運送產品總數中因安全與健康理由而須回收的百分比。	不適用
B6.2 B6.2	Number of products and service-related complaints received and how they are dealt with. 接獲關於產品及服務的投訴數目以及應對方法。	2.2 Ensuring Product Quality and Consolidating Customer Relationship 2.2保障產品質量 鞏固客戶關係
B6.3	Description of practices relating to observing and protecting intellectual property rights.	2.1 Innovation and Safety
B6.3	描述與維護及保障知識產權有關的慣例。	2.1 勇於創新 安全生產
B6.4	Description of quality assurance process and product recall procedures.	2.2 Ensuring Product Quality and Consolidating Customer Relationship
B6.4	描述質量檢定過程及產品回收程序。	The business of the Company does not involve product recalls 2.2保障產品質量 鞏固客戶關係
		本公司業務不涉及產品回收情況
B6.5	Description of consumer data protection and privacy policies, how they are implemented and monitored.	2.2 Ensuring Product Quality and Consolidating Customer Relationship
B6.5	描述消費者數據保障及私隱政策,以及相關執行及監察方法。	2.2保障產品質量 鞏固客戶關係

	nental, Social and Governance Reporting Guide t會及管治報告指引》	Content of the Report 報告內容
Commur		
-	7: Anti-corruption 層面 B7:反貪污	
B7	General Disclosure 一般披露	2.5 Internal Control and Anti-corruption 2.5內控及反貪污
		2.Jr1]工区区具/J
	Information on:	
	有關防止賄賂、勒索、欺詐及洗黑錢的:	
	(a) the policies; and	
	(a) 政策;及	
	 (b) compliance with relevant laws and regulations that have a significant impact on the issuer 	
	(b) 遵守對發行人有重大影響的相關法律及規例的資料。	
	relating to preventing bribery, extortion, fraud and money laundering.	
B7.1	Number of concluded legal cases regarding corrupt practices brought against the	2.5 Internal Control and Anti-corruption
	issuer or its employees during the reporting period and the outcomes of the cases.	
B7.1	於匯報期內對發行人或其僱員提出並已審結的貪污訴訟案件的數目及訴訟結果。	2.5內控及反貪污
B7.2	Description of preventive measures and whistle-blowing procedures, how they are	2.5 Internal Control and Anti-corruption
27.2	implemented and monitored.	
B7.2	描述防範措施及舉報程序,以及相關執行及監察方法。	2.5內控及反貪污
		2. Eliptoreal Control and Arthurson if
B7.3 B7.3	Description of anti-corruption training provided to directors and staff. 描述向董事及員工提供的反貪污培訓。	2.5 Internal Control and Anti-corruption 2.5內控及反貪污
0.10	ヨートーーーーーーーーーーーーーーーーーーーーーーーーーーーーーーーーーーー	
-	8: Community Investment 層面 B8:社區投資	
B8	General Disclosure	2.4 Community Services and
	一般披露	Contribution to the Society 2.4服務社區 奉獻社會
	Policies on community engagement to understand the needs of the communities	
	where the issuer operates and to ensure its activities take into consideration the	
	communities' interests. 左關以社區參閱來了解際演派左社區電面和確保甘業政活動会老者社區利益的政策。	
	有關以社區參與來了解營運所在社區需要和確保其業務活動會考慮社區利益的政策。	
B8.1	Focus areas of contribution (e.g. education, environmental concerns, labour needs,	Explained
	health, culture, sport).	
B8.1	專注貢獻範疇(如教育、環境事宜、勞工需求、健康、文化、體育)。	已解釋
B8.2	Resources contributed (e.g. money or time) to the focus area.	Explained
B8.2	在專注範疇所動用資源(如金錢或時間)。	已解釋

INDEPENDENT AUDITOR'S REPORT TO THE SHAREHOLDERS OF IDG ENERGY INVESTMENT LIMITED

(incorporated in Bermuda with limited liability)

OPINION

We have audited the consolidated financial statements of IDG Energy Investment Limited (the "**Company**") and its subsidiaries (the "**Group**") set out on pages 233 to 356, which comprise the consolidated statement of financial position as at 31 March 2022, the consolidated statement of profit or loss, the consolidated statement of profit or loss and other comprehensive income, the consolidated statement of changes in equity and the consolidated statement of cash flows for the year then ended and notes to the consolidated financial statements, including a summary of significant accounting policies.

In our opinion, the consolidated financial statements give a true and fair view of the consolidated financial position of the Group as at 31 March 2022 and of its consolidated financial performance and its consolidated cash flows for the year then ended in accordance with Hong Kong Financial Reporting Standards ("**HKFRSs**") issued by the Hong Kong Institute of Certified Public Accountants ("**HKICPA**") and have been properly prepared in compliance with the disclosure requirements of the Hong Kong Companies Ordinance.

BASIS FOR OPINION

We conducted our audit in accordance with Hong Kong Standards on Auditing ("**HKSAs**") issued by the HKICPA. Our responsibilities under those standards are further described in the *Auditor's responsibilities* for the audit of the consolidated financial statements section of our report. We are independent of the Group in accordance with the HKICPA's *Code of Ethics for Professional Accountants* (the "**Code**") together with any ethical requirements that are relevant to our audit of the consolidated financial statements in Bermuda, and we have fulfilled our other ethical responsibilities in accordance with these requirements and the Code. We believe that the audit evidence we have obtained is sufficient and appropriate to provide a basis for our opinion.

獨立核數師報告致IDG能源投資有限 公司股東

(於百慕達註冊成立的有限公司)

意見

本核數師(以下簡稱「我們」)已審計列載於第 233至356頁的IDG能源投資有限公司(以下簡 稱「貴公司」)及其附屬公司(以下統稱「貴集 團」)的綜合財務報表,此財務報表包括於二零 二二年三月三十一日的綜合財務狀況表與截至 該日止年度的綜合損益表、綜合損益及其他全 面收益表、綜合權益變動表和綜合現金流量 表,以及綜合財務報表附註,包括主要會計政 策概要。

我們認為,該等綜合財務報表已根據香港會計 師公會頒佈的《香港財務報告準則》真實而中 肯地反映了貴集團於二零二二年三月三十一日 的綜合財務狀況及截至該日止年度的綜合財務 表現及綜合現金流量,並已遵照香港《公司條 例》的披露要求妥為擬備。

意見的基礎

我們已根據香港會計師公會頒佈的《香港審計 準則》進行審計。我們在該等準則下承擔的責 任已在本報告「核數師就審計綜合財務報表承 擔的責任」部分中作進一步闡述。根據香港會 計師公會頒佈的《專業會計師道德守則》(以下 簡稱「守則」)以及與我們對百慕達綜合財務報 表的審計相關的道德要求,我們獨立於貴集 團,並已履行這些道德要求以及守則中的其他 專業道德責任。我們相信,我們所獲得的審計 憑能充足及適當地為我們的審計意見提供基 礎。

KEY AUDIT MATTER

Key audit matter is the matter that, in our professional judgement, was of most significance in our audit of the consolidated financial statements of the current period. The matter was addressed in the context of our audit of the consolidated financial statements as a whole, and in forming our opinion thereon, and we do not provide a separate opinion on this matter.

Valuation of the Stonehold investment

單獨的意見。

關鍵審計事項

Refer to note 21(a) to the consolidated financial statements and the accounting policies on page 249.

Stonehold 投資估值

請參閱綜合財務報表附註21(a)及第249頁的 會計政策。

關鍵審計事項是根據我們的專業判斷,認為對

本期綜合財務報表的審計最為重要的事項。這

些事項是在我們審計整體綜合財務報表及出具

意見時進行處理的。我們不會對這些事項提供

The Key Audit Matter	How the matter was addressed in our audit
關鍵審計事項	我們的審計如何處理該事項

The Group entered into a credit agreement with Stonehold Energy Corporation ("**Stonehold**") in August 2017, for the purpose of financing Stonehold's acquisition of certain oil and gas related assets of Stonegate Production Company, LLC (the

"Target Assets") and the subsequent operations of such assets (the "Stonehold investment"). The initial payment was released to Stonehold and the acquisition of the Target Assets was completed in September 2017. The maturity date of the Stonehold investment is 10 years after the initial payment.

於二零一七年八月,貴集團與Stonehold Energy Corporation (「Stonehold」)訂立信貸協議,以支持Stonehold向Stonegate Production Company, LLC收購若干油氣相關資產(「目標資產」) 以及對目標資產的後期運營(「Stonehold投資」)。於二零一七 年九月,首筆付款已發放予Stonehold,對目標資產的收購亦 已完成。Stonehold投資之到期日為支付首筆付款日期滿十年 當日。 Our audit procedures to assess the valuation of the Stonehold investment included the following: 我們就Stonehold投資估值採取的審計程序包括以下 程序:

- evaluating the independence, competence and objectivity of the external valuers engaged by management to perform the valuation;
- 評估管理層委聘的外部估值專家在進行估值時 的獨立性、能力和客觀性;
- involving our internal valuation specialists to assist us in evaluating the appropriateness of the methodology with reference to the prevailing accounting standard and performing our own valuation and comparing the results with the valuation report issued by the external valuer;
- 引入本所內部估值專家的工作,參照現行會計 準則協助我們評估管理層在進行估值時所採用 的方法的適當性,並將我們獨立執行的估值結 果與外部評估師出具的估值報告進行對比;

KEY AUDIT MATTER (continued)

Valuation of the Stonehold investment (continued)

Refer to note 21(a) to the consolidated financial statements and the accounting policies on page 249.

關鍵審計事項(續)

Stonehold 投資估值(續) 請參閱綜合財務報表附註21(a)及第249頁的 會計政策。

The Key Audit Matter	How the matter was addressed in our audit
關鍵審計事項	我們的審計如何處理該事項

The Group is entitled to interest on the principal amount of the Stonehold investment at a rate of 8% per annum (after the making of or the allocation of any applicable withholding tax). The Group is also entitled to additional interest at an amount equal to 92.5% of the remainder cash proceeds received or recovered by Stonehold in respect of any disposal of the Target Assets after payment of sharing amount, if applicable, fees, costs and expenses reasonably incurred by Stonehold with respect to such disposal and repayment of outstanding principal and interest.

貴集團享有Stonehold投資按本金利息8%的年化利息(於作出 或分配任何適用預扣税後)。貴集團還享有就Stonehold出售任 何目標資產所收取或收回的現金於支付Stonehold就有關出售 合理產生的分成款(尚適用)、費用、成本及開支並歸還未償還 本金及利息後的剩餘所得款項的92.5%作為額外利息。

The Stonehold investment has been measured at fair value through profit or loss since initial recognition. Stonehold 投資自初始確認起透過損益按公允價值列賬。

In March 2022, the Group received and accepted a memorandum of understanding from Stonehold and was advised that Stonehold would undertake a process for the sale of Target Assets as soon as reasonably practicable. In June 2022, Stonehold entered into a purchase and sale agreement with a buyer, pursuant to which Stonehold agreed to sell and assign to the buyer all of its right, title and interest in the Target Assets (the "**Disposal**") with consideration of US\$70.0 million (approximately HK\$549.5 million). The Disposal is expected to be completed in late July 2022.

於二零二二年三月,貴集團收到及接納Stonehold發出的一份 諒解備忘錄,並被告知Stonehold將在合理切實可行的情況下 儘快出售目標資產。於二零二二年六月,Stonehold與買方簽 訂買賣協議,據此,Stonehold同意以70,000,000美元(約 549,500,000港元)的代價向買方出售並轉讓其於目標資產的所 有權利、所有權和權益(「**出售事項**」)。出售事項預計將於二零 二二年七月底完成。

- involving our internal valuation specialists to assist us in assessing whether the discount rates applied within the range adopted by other companies operating in the same industry;
- 引入本所內部估值專家的工作,協助我們評估 管理層使用的折現率是否在同行業其他公司所 使用的範圍內;
- checking the computation logic with the key terms of the agreements and legal documents relating to the Stonehold investment;
- 根據Stonehold投資協定和法律文件相關的關鍵 條款檢查其計算邏輯;
- challenging oil price by comparing with forecasts by external analysts;
- 對比外部分析師的油價預測並質疑油價假設;
- comparing proved reserves with the oil and gas reserves reports issued by the reserves specialists;
- 將探明儲量與儲量專家發佈的油氣儲量報告進 行對比;

KEY AUDIT MATTER (continued)

Valuation of the Stonehold investment (continued)

Refer to note 21(a) to the consolidated financial statements and the accounting policies on page 249.

關鍵審計事項(續)

Stonehold 投資估值(續) 請參閱綜合財務報表附註21(a)及第249頁的 會計政策。

The Key Audit Matter	How the matter was addressed in our audit
關鍵審計事項	我們的審計如何處理該事項

The carrying amount of the Stonehold investment formed a significant part of the Group's assets. On 31 March 2022, the fair value of the Stonehold investment was HK\$523.3 million, which was determined by the directors of the Company with reference to a valuation report issued by an external valuer. Valuation of the Stonehold investment is based on a combination of market data and a valuation model which requires a considerable number of inputs, including oil price, proved reserves and discount rates.

Stonehold投資的賬面價值構成貴集團資產的重要部分。在二零二二年三月三十一日,貴公司董事參考外部評估師出具的估值報告釐定Stonehold投資的公允價值為523,300,000港元。對Stonehold投資的估值是以市場數據和需要考慮大量的包括油價、探明儲量和折現率在內的輸入數據的估值模型為基礎的。

We identified the valuation of the Stonehold investment as a key audit matter because of the degree of complexity involved in valuing the Stonehold investment and the degree of judgement exercised by management in determining the inputs used in the valuation model.

由於Stonehold投資估值的複雜性以及估值模型使用的輸入數 據涉及大量管理層判斷,我們識別出Stonehold投資估值為關 鍵審計事項。

INFORMATION OTHER THAN THE CONSOLIDATED FINANCIAL STATEMENTS AND AUDITOR'S REPORT THEREON

The directors are responsible for the other information. The other information comprises all the information included in the annual report, other than the consolidated financial statements and our auditor's report thereon.

Our opinion on the consolidated financial statements does not cover the other information and we do not express any form of assurance conclusion thereon.

- evaluating the sensitivity analysis of key assumptions, including discount rates, oil price and proved reserves, considering the resulting impact on the valuation results and whether there were any indicators of management bias; and
- 評估包括折現率、油價和探明儲量在內的關鍵 假設的敏感度分析,考慮對估值結果的影響以 及是否存在管理層偏見;及
- evaluating the reasonableness of the disclosures in the consolidated financial statements in respect of the fair value measurement of the Stonehold investment with reference to the requirements of the prevailing accounting standards.
- 參考現行會計準則的要求評估Stonehold投資於 綜合財務報表中公允價值計量相關披露的合理 性。

綜合財務報表及其核數師報告以外的 信息

董事需對其他信息負責。其他信息包括刊載於 年報內的全部信息,但不包括綜合財務報表及 我們的核數師報告。

我們對綜合財務報表的意見並不涵蓋其他信 息,我們亦不對該等其他信息發表任何形式的 鑒證結論。

INFORMATION OTHER THAN THE CONSOLIDATED FINANCIAL STATEMENTS AND AUDITOR'S REPORT THEREON (continued)

In connection with our audit of the consolidated financial statements, our responsibility is to read the other information and, in doing so, consider whether the other information is materially inconsistent with the consolidated financial statements or our knowledge obtained in the audit or otherwise appears to be materially misstated.

If, based on the work we have performed, we conclude that there is a material misstatement of this other information, we are required to report that fact. We have nothing to report in this regard.

RESPONSIBILITIES OF THE DIRECTORS FOR THE CONSOLIDATED FINANCIAL STATEMENTS

The directors are responsible for the preparation of the consolidated financial statements that give a true and fair view in accordance with HKFRSs issued by the HKICPA and the disclosure requirements of the Hong Kong Companies Ordinance and for such internal control as the directors determine is necessary to enable the preparation of consolidated financial statements that are free from material misstatement, whether due to fraud or error.

In preparing the consolidated financial statements, the directors are responsible for assessing the Group's ability to continue as a going concern, disclosing, as applicable, matters related to going concern and using the going concern basis of accounting unless the directors either intend to liquidate the Group or to cease operations, or have no realistic alternative but to do so.

The directors are assisted by the Audit Committee in discharging their responsibilities for overseeing the Group's financial reporting process.

綜合財務報表及其核數師報告以外的 信息(續)

結合我們對綜合財務報表的審計,我們的責任 是閱讀其他信息,在此過程中,考慮其他信息 是否與綜合財務報表或我們在審計過程中所了 解的情況存在重大抵觸或者似乎存在重大錯誤 陳述的情況。

基於我們已執行的工作,如果我們認為其他信 息存在重大錯誤陳述,我們需要報告該事實。 在這方面,我們沒有任何報告。

董事就綜合財務報表須承擔的責任

董事須負責根據香港會計師公會頒佈的《香港 財務報告準則》及香港《公司條例》的披露要求 擬備真實而中肯的綜合財務報表,並對其認為 為使綜合財務報表的擬備不存在由於欺詐或錯 誤而導致的重大錯誤陳述所需的內部控制負 責。

在擬備綜合財務報表時,董事負責評估貴集團 持續經營的能力,並在適用情況下披露與持續 經營有關的事項,以及使用持續經營為會計基 礎,除非董事有意將貴集團清盤或停止經營, 或別無其他實際的替代方案。

審計委員會協助董事履行監督貴集團的財務報 告過程的責任。

AUDITOR'S RESPONSIBILITIES FOR THE AUDIT OF THE CONSOLIDATED FINANCIAL STATEMENTS

Our objectives are to obtain reasonable assurance about whether the consolidated financial statements as a whole are free from material misstatement, whether due to fraud or error, and to issue an auditor's report that includes our opinion. This report is made solely to you, as a body, in accordance with Section 90 of the Bermuda Companies Act 1981, and for no other purpose. We do not assume responsibility towards or accept liability to any other person for the contents of this report.

Reasonable assurance is a high level of assurance, but is not a guarantee that an audit conducted in accordance with HKSAs will always detect a material misstatement when it exists. Misstatements can arise from fraud or error and are considered material if, individually or in the aggregate, they could reasonably be expected to influence the economic decisions of users taken on the basis of these consolidated financial statements.

As part of an audit in accordance with HKSAs, we exercise professional judgement and maintain professional scepticism throughout the audit. We also:

- Identify and assess the risks of material misstatement of the consolidated financial statements, whether due to fraud or error, design and perform audit procedures responsive to those risks, and obtain audit evidence that is sufficient and appropriate to provide a basis for our opinion. The risk of not detecting a material misstatement resulting from fraud is higher than for one resulting from error, as fraud may involve collusion, forgery, intentional omissions, misrepresentations, or the override of internal control.
- Obtain an understanding of internal control relevant to the audit in order to design audit procedures that are appropriate in the circumstances, but not for the purpose of expressing an opinion on the effectiveness of the Group's internal control.
- Evaluate the appropriateness of accounting policies used and the reasonableness of accounting estimates and related disclosures made by the directors.

核數師就審計綜合財務報表承擔的責 任

我們的目標,是對綜合財務報表整體是否不存 在由於欺詐或錯誤而導致的重大錯誤陳述取得 合理保證,並出具包括我們意見的核數師報 告。我們是按照百慕達1981年《公司法案》第 90條的規定,僅向整體股東報告。除此以外, 我們的報告不可用作其他用途。我們概不就本 報告的內容,對任何其他人士負責或承擔法律 責任。

合理保證是高水平的保證,但不能保證按照 《香港審計準則》進行的審計,在某一重大錯誤 陳述存在時總能發現。錯誤陳述可以由欺詐或 錯誤引起,如果合理預期它們單獨或匯總起來 可能影響綜合財務報表使用者依賴財務報表所 作出的經濟決定,則有關的錯誤陳述可被視作 重大。

在根據《香港審計準則》進行審計的過程中, 我們運用了專業判斷,保持了專業懷疑態度。 我們亦:

- 識別和評估由於欺詐或錯誤而導致綜合 財務報表存在重大錯誤陳述的風險,設 計及執行審計程序以應對這些風險,以 及獲取充足和適當的審計憑證,作為我 們意見的基礎。由於欺詐可能涉及串 謀、偽造、蓄意遺漏、虛假陳述,或凌 駕於內部控制之上,因此未能發現因欺 詐而導致的重大錯誤陳述的風險高於未 能發現因錯誤而導致的重大錯誤陳述的 風險。
- 了解與審計相關的內部控制,以設計適 當的審計程序,但目的並非對貴集團內 部控制的有效性發表意見。
- 評價董事所採用會計政策的恰當性及作 出會計估計和相關披露的合理性。

AUDITOR'S RESPONSIBILITIES FOR THE AUDIT OF THE CONSOLIDATED FINANCIAL

STATEMENTS (continued)

- Conclude on the appropriateness of the directors' use of the going concern basis of accounting and, based on the audit evidence obtained, whether a material uncertainty exists related to events or conditions that may cast significant doubt on the Group's ability to continue as a going concern. If we conclude that a material uncertainty exists, we are required to draw attention in our auditor's report to the related disclosures in the consolidated financial statements or, if such disclosures are inadequate, to modify our opinion. Our conclusions are based on the audit evidence obtained up to the date of our auditor's report. However, future events or conditions may cause the Group to cease to continue as a going concern.
- Evaluate the overall presentation, structure and content of the consolidated financial statements, including the disclosures, and whether the consolidated financial statements represent the underlying transactions and events in a manner that achieves fair presentation.
- Obtain sufficient appropriate audit evidence regarding the financial information of the entities or business activities within the Group to express an opinion on the consolidated financial statements. We are responsible for the direction, supervision and performance of the group audit. We remain solely responsible for our audit opinion.

We communicate with the Audit Committee regarding, among other matters, the planned scope and timing of the audit and significant audit findings, including any significant deficiencies in internal control that we identify during our audit.

We also provide the Audit Committee with a statement that we have complied with relevant ethical requirements regarding independence and communicate with them all relationships and other matters that may reasonably be thought to bear on our independence and, where applicable, actions taken to eliminate threats or safeguards applied.

核數師就審計綜合財務報表承擔的責 任(續)

- 對董事採用持續經營會計基礎的恰當性 作出結論。根據所獲取的審計憑證,確 定是否存在與事項或情況有關的重大不 確定性,從而可能導致對貴集團的持續 經營能力產生重大疑慮。如果我們認為 存在重大不確定性,則有必要在核數師 報告中提請使用者注意綜合財務報表中 的相關披露。假若有關的披露不足,則 我們應當發表非無保留意見。我們的結 論是基於核數師報告日止所取得的審計 憑證。然而,未來事項或情況可能導致 貴集團不能持續經營。
- 評價綜合財務報表的整體列報方式、結 構和內容,包括披露,以及綜合財務報 表是否中肯反映交易和事項。
- 就貴集團內實體或業務活動的財務信息 獲取充足、適當的審計憑證,以便對綜 合財務報表發表意見。我們負責貴集團 審計的方向、監督和執行。我們為審計 意見承擔全部責任。

除其他事項外,我們與審計委員會溝通了計劃 的審計範圍、時間安排、重大審計發現等,包 括我們在審計中識別出內部控制的任何重大缺 陷。

我們還向審計委員會提交聲明,說明我們已符 合有關獨立性的相關專業道德要求,並與他們 溝通有可能合理地被認為會影響我們獨立性的 所有關係和其他事項,以及為消除對獨立性的 威脅所採取的行動或防範措施(若適用)。

From the matters communicated with the Audit Committee, we determine those matters that were of most significance in the audit of the consolidated financial statements of the current period and are therefore the key audit matters. We describe these matters in our auditor's report unless law or regulation precludes public disclosure about the matter or when, in extremely rare circumstances, we determine that a matter should not be communicated in our report because the adverse consequences of doing so would reasonably be expected to outweigh the public interest benefits of such communication.

The engagement partner on the audit resulting in this independent auditor's report is Ng Kwok Keung Raymond.

KPMG

Certified Public Accountants

8th Floor, Prince's Building 10 Chater Road Central, Hong Kong

29 June 2022

從與審計委員會溝通的事項中,我們確定哪些 事項對本期綜合財務報表的審計最為重要,因 而構成關鍵審計事項。我們在核數師報告中描 述這些事項,除非法律法規不允許公開披露這 些事項,或在極端罕見的情況下,如果合理預 期在我們報告中溝通某事項造成的負面後果超 過產生的公眾利益,我們決定不應在報告中溝 通該事項。

出具本獨立核數師報告的審計項目合夥人是吳 國強。

畢馬威會計師事務所 執業會計師

香港中環 遮打道十號 太子大廈八樓

二零二二年六月二十九日

CONSOLIDATED STATEMENT OF PROFIT OR LOSS 综合損益表

For the year ended 31 March 2022 (Expressed in Hong Kong dollars) 截至二零二二年三月三十一日止年度(以港元列示)

			Year ended 31 March 截至三月三十一日止年度		
		Note 附註	截至三月三1 2022 二零二二年 HK\$'000 千港元	- ー日正年度 2021 二零二一年 HK\$'000 千港元 (Restated) (經重述)	
Continuing operations	持續經營業務				
Revenue from sales Cost of sales	銷售收入 銷售成本		138,326 (97,156)	90,008 (79,521)	
			41,170	10,487	
Investment loss	投資虧損		(328,640)	(297,577)	
Total loss from principal business activities, net of cost	主要業務活動總虧損,扣除成本	4(a)	(287,470)	(287,090)	
Other net gains	其他淨收益	5	246	1,970	
Administrative expenses Taxes other than income tax Research and development expenses Selling and marketing expenses	行政開支 除所得税以外的税項 研發開支 銷售及營銷開支	6	(120,346) (17,837) (3,878) (2,257)	(56,998) (6,842) –	
Exploration expenses, including dry holes Impairment loss on trade and	助探開支,包括乾井 應收賬款及其他應收款項	7	(822)	(15,613)	
other receivables	之減值虧損	34(a)	(46,445)		
Loss before net finance income and taxation from continuing operation	來自持續經營業務之扣除融資 ns 收入淨額及税項前虧損		(478,809)	(364,573)	
Finance income Finance cost	融資收入 融資成本		11,308 (7,599)	14,382 (8,965)	
Net finance income	融資收入淨額	8(a)	3,709	5,417	

CONSOLIDATED STATEMENT OF PROFIT OR LOSS 綜合損益表

For the year ended 31 March 2022 (Expressed in Hong Kong dollars) 截至二零二二年三月三十一日止年度(以港元列示)

			Year ended 31 March			
			截至三月三┤			
		Note 附註	2022 二零二二年 HK\$′000 千港元	2021 二零二一年 HK\$′000 千港元 (Restated) (經重述)		
Loss before taxation from continuing operations	來自持續經營業務之除税前虧損	8	(475,100)	(359,156)		
Income tax	所得税	9	(7,878)	(205)		
Loss for the year from continuing operations	來自持續經營業務之年度虧損		(482,978)	(359,361)		
Discontinued operation	已終止經營業務					
Profit/(loss) for the year from discontinued operation	來自已終止經營業務之年度 溢利/(虧損)	12	56,924	(77,015)		
Loss for the year	年度虧損		(426,054)	(436,376)		
Attributable to: Equity shareholders of the company Non-controlling interests	應佔: 本公司權益股東 非控股權益		(403,761) (22,293)	(386,701) (49,675)		
Loss for the year	年度虧損		(426,054)	(436,376)		
Earnings/(loss) per share	每股盈利/(虧損)	13				
 Basic and diluted — Continuing and discontinued operations — Continuing operations 	基本及攤薄 一 持續及已終止經營業務 一 持續經營業務		HK\$ (5.830 cent) 港仙 HK\$ (6.974 cent) 港仙	HK\$ (5.849 cent) 港仙 HK\$ (5.435 cent) 港仙		
— Discontinued operation	一已終止經營業務		HK\$ 1.144 cent	HK\$ (0.414 cent)		
			港仙	港仙		

The notes on pages 242 to 356 form part of these financial 刊載於第242頁至第356頁的附註為該等財務 statements.

報表的組成部分。

CONSOLIDATED STATEMENT OF PROFIT OR LOSS AND OTHER COMPREHENSIVE INCOME 綜合損益及其他全面收益表

For the year ended 31 March 2022 (Expressed in Hong Kong dollars) 截至二零二二年三月三十一日止年度(以港元列示)

		Year ended 31 March		
		截至三月三十	一日止年度	
		2022	2021	
		二零二二年	二零二一年	
		HK\$′000	HK\$'000	
		千港元	千港元	
			(Restated)	
			(經重述)	
Loss for the year	年度虧損	(426,054)	(436,376)	
Other comprehensive income for the year (after tax and reclassification adjustments)	年度其他全面收益(除税後及重新 分類調整後)			
Items that will not be reclassified to profit or loss:	不會重新分類至損益之項目:			
Equity investment at FVOCI - net	透過其他全面收益按公允價值			
movement in fair value reserve	列賬的權益投資 — 公允價值			
(non-recycling)	儲備淨變動(不得轉入損益)	-	(6,372)	
Items that may be reclassified subsequently to profit or loss:	可能於其後重新分類至損益之項目:			
Exchange reserve released upon disposal	於出售業務後撥回的匯兑儲備			
of business		(6,111)	_	
Exchange differences on translation of	換算海外附屬公司之財務報表的			
financial statements of overseas	匯兑差額			
subsidiaries		27,048	62,918	
Other comprehensive income for the year	年度甘仲夺而收送	20,937	56,546	
other comprehensive income for the year	十反共祀主闻权重	20,337	50,540	
Total comprehensive income for the year	年度全面收益總額	(405,117)	(379,830)	
Attributable to:	應佔:			
Equity shareholders of the company	本公司權益股東	(385,034)	(342,799)	
Non-controlling interests	非控股權益	(20,083)	(342,793)	
	2F1工/1X11年 皿	(20,003)	(37,031)	
Total comprehensive income for the year	年度全面收益總額	(405,117)	(379,830)	
rotar comprehensive income for the year	て反土山沢皿裕沢	(+03,117)	(079,000)	

The notes on pages 242 to 356 form part of these financial 刊載於第242頁至第356頁的附註為該等財務 statements.

報表的組成部分。

CONSOLIDATED STATEMENT OF FINANCIAL POSITION 综合財務狀況表

At 31 March 2022 (Expressed in Hong Kong dollars) 於二零二二年三月三十一日(以港元列示)

		At 31 March	At 31 March
		2022	2021
		於二零二二年	於二零二一年
		三月三十一日	三月三十一日
	Note	HK\$'000	HK\$'000
	附註	千港元	千港元
Non-current assets 非流動資產			
Property, plant and equipment 物業、廠房及	設備 14	545,749	570,161
Construction in progress 在建工程	15	3,855	3,106
Intangible assets 無形資產	16	25,774	333,806
Goodwill 商譽	17	-	112,837
Right-of-use assets 使用權資產	18	19,028	18,661
Interest in associates 於聯營公司的	權益 20	290,326	46,597
Financial assets at fair value through 透過損益按公	允價值列賬的		
profit or loss 金融資產	21	72,809	1,288,153
Other non-current assets 其他非流動資	產 22	23,584	33,632
Deferred tax assets 遞延税項資產	31(b)	-	10,101
		981,125	2,417,054
Current assets 流動資產			
Inventories 存貨	23	9,187	4,718
Trade receivables 應收賬款	24	10,845	54,648
Bills receivables 應收票據	24	8,878	24,965
Other receivables 其他應收款項	24	42,365	19,003
Prepayment 預付款項		41,437	26,974
Financial assets at fair value through 透過損益按公	允價值列賬的		
profit or loss 金融資產	21	849,950	35,495
Time deposits with maturities over three 到期日為三個	月以上一年以內		
Time deposits with maturities over three 到期日為三個, months but within one year 的定期存款	月以上一年以內	383,552	38,875
		383,552 545,767	38,875 983,792
months but within one year 的定期存款			

CONSOLIDATED STATEMENT OF FINANCIAL POSITION 综合財務狀況表

At 31 March 2022 (Expressed in Hong Kong dollars) 於二零二二年三月三十一日(以港元列示)

		Note 附註	At 31 March 2022 於二零二二年 三月三十一日 HK\$'000 千港元	At 31 March 2021 於二零二一年 三月三十一日 HK\$'000 千港元
Current liabilities	流動負債			
Trade and other payables	應付賬款及其他應付款項	26	165,159	326,622
Contract liabilities	合同負債	20	-	368
Bank and other borrowings	銀行及其他借款	27	7,398	23,664
Lease liabilities	租賃負債	29	4,834	5,189
Derivative financial instruments	衍生金融工具		1,321	_
			178,712	355,843
Net current assets	流動資產淨額		1,713,269	832,627
Total assets less current liabilities	總資產減流動負債		2,694,394	3,249,681
Non-current liabilities	非流動負債			
Convertible bond	可換股債券	30	-	36,145
Lease liabilities	租賃負債	29	4,946	4,164
Deferred tax liabilities	遞延税項負債	31(b)	28,881	107,913
Provisions	撥備	32	67,113	57,180
			100,940	205,402
NET ASSETS	資產淨值		2,593,454	3,044,279

CONSOLIDATED STATEMENT OF FINANCIAL POSITION 綜合財務狀況表

At 31 March 2022 (Expressed in Hong Kong dollars) 於二零二二年三月三十一日(以港元列示)

		Note 附註	At 31 March 2022 於二零二二年 三月三十一日 HK\$′000 千港元	At 31 March 2021 於二零二一年 三月三十一日 HK\$'000 千港元
CAPITAL AND RESERVES	資本及儲備			
Share capital	股本	33(c)	75,644	68,917
Treasury shares	庫存股份		(525)	-
Reserves	儲備	33(d)	2,518,335	2,835,316
Total equity attributable to equity	本公司權益股東應佔權益總額			
shareholders of the company			2,593,454	2,904,233
Non-controlling interests	非控股權益		-	140,046
TOTAL EQUITY	權益總額		2,593,454	3,044,279

Approved and authorised for issue by the board of directors on 29 於二零二二年六月二十九日經董事會批准及授 June 2022.

權發佈。

/	
)	
)	Director 董事
)	
)	
)))

The notes on pages 242 to 356 form part of these financial 刊載於第242頁至第356頁的附註為該等財務 statements.

報表的組成部分。

IDG ENERGY INVESTMENT LIMITED / Annual Report 2022

CONSOLIDATED STATEMENT OF CHANGES IN EQUITY 综合權益變動表

For the year ended 31 March 2022 (Expressed in Hong Kong dollars) 截至二零二二年三月三十一日止年度(以港元列示)

			Attributable to equity shareholders of the Company 本公司權益股東應佔										
			Share capital	Treasury shares	Share premium	≄ Specific reserve	公可催益放来原 Exchange reserve	™ Fair value reserve (non- recycling) 公允價值儲備 (不得轉入	Other reserve	Accumulated Iosses	Total	Non- controlling interests	Total equity
		Note 附註	股本 HK\$'000 千港元 (note 33(c)) (附註33(c))	庫存股份 HK\$'000 千港元				損益) HK\$'000 千港元 (note 33(d)(iv)) (附註33(d)(iv))		累計虧損 HK\$'000 千港元	總計 HK\$'000 千港元	非控股權益 HK\$'000 千港元	權益總額 HK\$'000 千港元
Balance at 1 April 2020	於二零二零年四月一日 結餘		65,959	(680)	4,235,186	6,807	(33,875)	(13,548)	(114,800)	(915,338)	3,229,711	177,077	3,406,788
Changes in equity for the year ended 31 March 2020: Loss for the year Other comprehensive income	截至二零二零年 三月三十一日止年度 之權益變動: 年度虧損 其他全面收益		-	-	-	-	- 50,274	- (6,372)	-	(386,701)	(386,701) 43,902	(49,675) 12,644	(436,376) 56,546
	全面收益總額			_			50,274	(6,372)		(386,701)	(342,799)	(37,031)	(379,830)
Appropriation of safety production fund Utilisation of safety	主國 (A 國) 高 联 計提安全生產基金 使用安全生產基金		-	-	-	834		-	-	(834)	-	-	-
production fund Conversion of convertible bond Purchase of own shares Disposal of financial assets at fair value through other comprehensive income	購回自身股份	30(f) 33(c)	_ 2,976 (18) _	- 680 -	- 43,707 (1,317) -	(127) 	-	- - 19,920	_ (28,707) _	127 - (19,920)	_ 17,976 (655) _	-	– 17,976 (655) –
Balance at 31 March 2021 and 1 April 2021	於二零二一年 三月三十一日及 二零二一年四月一日 結餘		68,917	-	4,277,576	7,514	16,399	-	(143,507)	(1,322,666)	2,904,233	140,046	3,044,279
Changes in equity for the year ended 31 March 2022: Loss for the year Other comprehensive income	截至二零二二年 三月三十一日止年度 之權益變動: 年度虧損 其他全面收益		-	-	-	-	- 18,727	-	-	(403,761)	(403,761) 18,727	(22,293) 2,210	(426,054) 20,937
Total comprehensive income	全面收益總額		-	-	-	-	18,727	-	-	(403,761)	(385,034)	(20,083)	(405,117)
Issuance of shares Equity settled	發行股份 權益結算股份交易	33(c)	775	(775)	-	-	-	-	-	-	-	-	-
sharebased transaction Appropriation of safety	催血和异版切义 ത 計提安全生產基金	28	-	250	-	-	-	-	34,441	-	34,691	-	34,691
production fund Utilisation of safety production fund	使用安全生產基金	20(a)	-	-	-	803 (789)	-	-	-	(803) 789	20 564	-	
Conversion of convertible bond Deemed disposal of Weipin	轉換可換放頂奈 視作出售Weipin	30(g)	5,952 -	-	91,026	-	-	-	(57,414) -	-	39,564 -	_ (119,963)	39,564 (119,963)
Balance at 31 March 2022	於二零二二年 三月三十一日結餘		75,644	(525)	4,368,602	7,528	35,126	-	(166,480)	(1,726,441)	2,593,454	-	2,593,454

The notes on pages 242 to 356 form part of these financial statements.

刊載於第242頁至第356頁的附註為該等財務 報表的組成部分。

CONSOLIDATED CASH FLOW STATEMENT 综合現金流量表

For the year ended 31 March 2022 (Expressed in Hong Kong dollars) 截至二零二二年三月三十一日止年度(以港元列示)

		Note 附註	2022 二零二二年 HK\$′000 千港元	2021 二零二一年 HK\$'000 千港元
Operating activities	經營活動			
Cash (used in)/generated from operations	經營活動(使用)/產生之現金	25(b)	(93,901)	82,899
Net cash (used in)/generated from operating activities	經營活動(使用)/產生之 現金淨額		(93,901)	82,899
Investing activities	投資活動			
Payment for the purchase of property,	購置物業、廠房及設備付款			
plant and equipment			(2,782)	(39,181)
Payment for the purchase of intangible assets	購置無形資產付款		(5,153)	(7,886)
Proceeds from sales of property, plant	出售物業、廠房及設備的			
and equipment	所得款項		69	32
Loan to a third party	向一名第三方貸款		(45,400)	-
Increase in time deposits with maturitie over three months	S 到期日為二個月以上的定期 存款增加		(344,677)	(38,764)
Net cash outflow from	日秋頃加 其他投資產生之現金流出淨額		(344,077)	(30,704)
other investments	六個以負性工之机並加田府限		(347,972)	(420,484)
Proceeds from interest generated	Stonehold投資所產生的利息			, -, -, ,
from the Stonehold investment	之所得款項		78,740	_
Dividends received	已收股息		4,758	896
Proceeds from sales of	出售其他投資所得款項			
other investments			349,690	357,412
Net cash outflow for deemed disposal	視作出售Weipin之現金流出淨額	10(-)	(40.045)	
of Weipin Net cash inflow from disposal	出售附屬公司之現金流入淨額	12(c)	(16,315)	-
of subsidiaries	山石凹風ムりと切立加八才銀		_	19
				10
Net cash used in investing activities	投資活動使用之現金淨額		(329,042)	(147,956)

CONSOLIDATED CASH FLOW STATEMENT 综合現金流量表

For the year ended 31 March 2022 (Expressed in Hong Kong dollars) 截至二零二二年三月三十一日止年度(以港元列示)

		Note 附註	2022 二零二二年 HK\$′000 千港元	2021 二零二一年 HK\$'000 千港元
Financing activities	融資活動			
Proceeds from advances	來自墊款及借款所得款項			
and borrowings		25(c)	7,276	23,046
Purchase of own shares	回購自身股份	33(c)	-	(655)
Repayment of advances and borrowings	; 償還墊款及借款	25(c)	(24,253)	(77,538)
Capital element of lease rentals paid	已付租賃租金的資本部分	25(c)	(3,998)	(6,220)
Interest element of lease rentals paid	已付租賃租金的利息部分	25(c)	(484)	(570)
Interest paid	已付利息	25(c)	(1,170)	(2,061)
Other cash outflow arising from	融資活動產生之其他現金流出			
financing activities			(160)	(107)
Net cash used in financing activities	融資活動使用之現金淨額		(22,789)	(64,105)
Net decrease in cash and	現金及現金等值物減少淨額			
cash equivalents			(445,732)	(129,162)
Cash and cash equivalents at the	報告期初之現金及現金等值物			
beginning of the reporting period			983,792	1,114,201
Effect of foreign exchange	外匯匯率變動之影響			
rate changes			7,707	(1,247)
Cash and cash equivalents at the end	報告期末之現金及現金等值物			
of the reporting period		25(a)	545,767	983,792

The notes on pages 242 to 356 form part of these financial 刊載於第242頁至第356頁的附註為該等財務 statements.

報表的組成部分。

NOTES TO THE CONSOLIDATED FINANCIAL STATEMENTS 综合財務報表附註

(Expressed in Hong Kong dollars unless otherwise indicated)(除另有註明外,均以港元列示)

1 CORPORATE INFORMATION

IDG Energy Investment Limited (the "**Company**") is an investment holding company, which was incorporated in Bermuda as an exempted company with limited liability and its shares are listed on the Main Board of The Stock Exchange of Hong Kong Limited (the "**Stock Exchange**"). The Company's registered office is located at Clarendon House, 2 Church Street, Hamilton HM 11, Bermuda and its head office and principal place of business is located at Unit 5507, 55/F., The Center, 99 Queen's Road Central, Hong Kong.

On 29 July 2016, the Company completed a reverse takeover transaction which involved, among others, the acquisition by the Company of the entire equity interest of Xilin Gol League Hongbo Mining Development Company Limited 錫林郭勒盟宏博礦業開發 有限公司 ("Hongbo Mining"), a limited liability company established in the People's Republic of China ("PRC").

During the year ended 31 March 2022, the Company is engaged in advanced manufacturing of productivity-driven equipment applied in semiconductor and solar power businesses. It also operates an oil and gas production project in China.

2 SIGNIFICANT ACCOUNTING POLICIES

(a) Statement of compliance

These financial statements have been prepared in accordance with all applicable Hong Kong Financial Reporting Standards (HKFRSs), which collective term includes all applicable individual Hong Kong Financial Reporting Standards, Hong Kong Accounting Standards (HKASs) and Interpretations issued by the Hong Kong Institute of Certified Public Accountants (HKICPA), accounting principles generally accepted in Hong Kong and the requirements of the Hong Kong Companies Ordinance. These financial statements also comply with the applicable disclosure provisions of the Rules Governing the Listing of Securities on The Stock Exchange of Hong Kong Limited. Significant accounting policies adopted by the Group are disclosed below.

1 公司資料

IDG能源投資有限公司(「本公司」)為一 間投資控股公司,於百慕達註冊成立為 獲豁免有限責任公司,其股份於香港聯 合交易所有限公司(「聯交所」)主板上 市。本公司之註冊辦事處位於Clarendon House, 2 Church Street, Hamilton HM 11, Bermuda,而其總辦事處及主要營業 地點位於香港皇后大道中99號中環中心 55樓5507室。

於二零一六年七月二十九日,本公司完 成一項反向收購交易,內容有關(其中包 括)本公司收購錫林郭勒盟宏博礦業開發 有限公司(「宏博礦業」,於中華人民共和 國(「中國」)成立之有限責任公司)全部股 權。

截至二零二二年三月三十一日止年度, 本公司從事應用於半導體及太陽能業務 的生產力驅動型設備的先進製造業。其 亦於中國經營一項油氣生產項目。

2 重要會計政策

(a) 合規聲明 該等財務報表乃根據香港會計師公 會頒佈的所有適用香港財務報告準 則(包括所有適用的個別香港財務 報告準則、香港會計準則及詮釋之 統稱)、香港公認會計準則及香港 公司條例的規定而編製。該等財務 報表亦遵守香港聯合交易所有限公 司證券上市規則之適用披露規定。 本集團所採納之重要會計政策披露 於下文。

NOTES TO THE CONSOLIDATED FINANCIAL STATEMENTS 综合財務報表附註

(Expressed in Hong Kong dollars unless otherwise indicated) (除另有註明外,均以港元列示)

2 SIGNIFICANT ACCOUNTING POLICIES

(continued)

(a) Statement of compliance (continued)

The HKICPA has issued certain amendments to HKFRSs that are first effective or available for early adoption for the current accounting period of the Group. Note 2(c) provides information on any changes in accounting policies resulting from initial application of these developments to the extent that they are relevant to the Group for the current accounting period reflected in these financial statements.

(b) Basis of preparation of the financial statements

The consolidated financial statements for the year ended 31 March 2022 comprises the Company and its subsidiaries and the Group's interest in associates.

The measurement basis used in the preparation of the financial statements is the historical cost basis except that the following assets and liabilities are stated at their fair value as explained in the accounting policies set out below:

- Financial assets at fair value through profit or loss (see note 2(g));
- Derivative financial instruments (see note 2(h));

The preparation of financial statements in conformity with HKFRSs requires management to make judgements, estimates and assumptions that affect the application of policies and reported amounts of assets, liabilities, income and expenses. The estimates and associated assumptions are based on historical experience and various other factors that are believed to be reasonable under the circumstances, the results of which form the basis of making the judgements about carrying values of assets and liabilities that are not readily apparent from other sources. Actual results may differ from these estimates.

The estimates and underlying assumptions are reviewed on an ongoing basis. Revisions to accounting estimates are recognised in the period in which the estimate is revised if the revision affects only that period, or in the period of the revision and future periods if the revision affects both current and future periods.

2 重要會計政策(續)

(a) 合規聲明(續)

香港會計師公會已頒佈多項於本集 團本會計期間首次生效或可提早採 用的香港財務報告準則修訂本。初 次應用該等與本集團有關的香港財 務報告準則所引致當前會計期間之 會計政策變動已於該等財務資料反 映,有關資料載列於附註2(c)。

(b) 財務報表之編製基準

截至二零二二年三月三十一日止年 度之綜合財務報表包括本公司及其 附屬公司以及本集團於聯營公司的 權益。

除以下資產及負債按下文所載之會 計政策以彼等公允價值列示外,編 製財務資料時所採用的計量基準為 歷史成本基準:

- 透過損益按公允價值列賬的
 金融資產(見附註 2(g));
- 一 衍生金融工具(見附註2(h));

遵從香港財務報告準則編製財務報 表要求管理層作出會影響政策的採 用及資產、負債及收支匯報金額的 判斷、估計及假設。估計及相關假 設乃根據過往經驗及在相關情況下 認為合理的多項其他因素作出,在 其他來源並不顯而易見的情況下, 有關結果構成對資產及負債賬面值 作出判斷的基礎。實際結果可能有 別於該等估計。

估計及相關假設持續進行檢討。對 會計估計作出的修訂於修訂估計期 間(倘修訂僅影響該期間)或修訂期 間及未來期間(倘修訂影響當前及 未來期間)內確認。

NOTES TO THE CONSOLIDATED FINANCIAL STATEMENTS 综合財務報表附註

(Expressed in Hong Kong dollars unless otherwise indicated)(除另有註明外,均以港元列示)

2 SIGNIFICANT ACCOUNTING POLICIES

(continued)

(b) Basis of preparation of the financial statements (continued)

In determining the appropriate basis of preparation of the financial statements, the directors of the Company have reviewed Group's cash flow projections prepared by management based on estimations of future cashflow, taking into account of the plan for transformation to advanced manufacturing of equipment and the availability of financing, which cover a period of twelve months from the reporting period end date. They are of the opinion that the Group will have sufficient working capital to meet its financial obligations as and when they fall due and committed future expenditures within the next twelve months from the end of the current reporting period and that there are no material uncertainties in this respect which individually or collectively, may cast significant doubt on the Group's ability to continue as a going concern.

(c) Changes in accounting policies

The HKICPA has issued the following amendments to HKFRSs that are first effective for the current accounting period of the Group:

- Amendment to HKFRS 16, *Covid-19-related rent* concessions beyond 30 June 2021
- Amendments to HKFRS 9, HKAS 39, HKFRS 7, HKFRS 4 and HKFRS 16, *Interest rate benchmark reform — phase 2*

None of these developments have had a material effect on how the Group's results and financial position for the current or prior periods have been prepared or presented. The Group has not applied any new standard or interpretation that is not yet effective for the current accounting period.

2 重要會計政策(續)

(b) 財務報表之編製基準(續)

在釐定適當的財務報表編製基準 時,本公司董事審閱了管理層經考 慮向先進設備製造業轉型的計劃以 及融資可行性,根據未來現金流量 預測編製的自報告期末起計十二個 月期間內本集團有足夠的營運資金履 行其自報告期末起的十二個月內的 未來支出到期時的財務義務,且不 存在單獨或匯總起來可能導致對本 集團的持續經營能力產生重大疑慮 的重大不確定性。

(c) 會計政策變動

香港會計師公會已頒佈以下於本集 團本會計期間首次生效的若干香港 財務報告準則之修訂本:

- 香港財務報告準則第16號(修 訂本),二零二一年六月三十 日後Covid-19相關租金減讓
- 香港財務報告準則第9號、 香港會計準則第39號、香港 財務報告準則第7號、香港 財務報告準則第4號及香港 財務報告準則第16號(修訂 本),利率基準改革 — 第二 階段

概無有關發展對本集團所編製或呈 列之當前或過往期間之業績及財務 狀況產生重大影響。本集團並無於 本會計期間應用任何尚未生效之新 訂準則或詮釋。

NOTES TO THE CONSOLIDATED FINANCIAL STATEMENTS 综合財務報表附註

(Expressed in Hong Kong dollars unless otherwise indicated)(除另有註明外,均以港元列示)

2 SIGNIFICANT ACCOUNTING POLICIES (continued)

2 重要會計政策(續)

(d) Subsidiaries and non-controlling interests

Subsidiaries are entities controlled by the Group. The Group controls an entity when it is exposed, or has rights, to variable returns from its involvement with the entity and has the ability to affect those returns through its power over the entity. When assessing whether the Group has power, only substantive rights (held by the Group and other parties) are considered.

The Group does not have any equity interest in certain structured entities. However, as a result of the contractual arrangements, the Group has rights to exercise power over these structured entities, receive variable returns from its involvement with these structured entities and has the ability to affect those returns through its power over these structured entities and is considered to control these structured entities. Consequently, the Company regards these structured entities as indirect subsidiaries under HKFRS 10. The Group has consolidated the financial position and results of these structured entities in the consolidated financial statements of the Group.

Nevertheless, the Contractual Arrangements may not be as effective as direct legal ownership in providing the Group with direct control over Consolidated Affiliated Entities and uncertainties presented by the PRC legal system could impede the Group's beneficiary rights of the results, assets and liabilities of Consolidated Affiliated Entities. The directors of the Company, based on the advice of its legal counsel, consider that the Contractual Arrangements are in compliance with the relevant PRC laws and regulations and are legally binding and enforceable.

An investment in a subsidiary is consolidated into the consolidated financial statements from the date that control commences until the date that control ceases. Intra-group balances, transactions and cash flows and any unrealised profits arising from intra-group transactions are eliminated in full in preparing the consolidated financial statements. Unrealised losses resulting from intra-group transactions are eliminated in the same way as unrealised gains but only to the extent that there is no evidence of impairment.

(d) 附屬公司及非控股權益

附屬公司乃本集團控制的實體。倘 本集團就參與實體業務所得可變回 報而承擔風險或享有權利並且能夠 利用其對該實體的控制權影響該實 體的回報,則本集團對該實體有控 制權。在評估本集團是否有控制權 時,僅將本集團及其他方持有的實 質性權力考慮在內。

本集團並無於若干結構性實體中擁 有任何股權。然而,由於合約安 排,本集團有權對該等結構性實體 行使權力、自參與該等結構性實體 獲得可變回報及有能力通過其對該 等結構性實體的權力影響該等回 報,故被視為對該等結構性實體 的權力影響該等回 報,故被視為對該等結構性實體 務報告準則第10號將該等結構性 實體視為間接附屬公司。本集團已 將該等結構性實體的財務狀況及業 績綜合入賬至本集團之綜合財務報 表。

然而, 合約安排在給予本集團對該 等綜合聯屬實體的直接控制權方面 未必如直接合法所有權有效, 及中 國法律制度的不確定因素可能會妨 礙本集團對於等綜合聯屬實體的業 績、資產及負債的實益權利。基於 法律顧問的意見, 本公司董事認為 合約安排符合有關中國法律法規, 具法律約束力及可強制執行。

於附屬公司的投資自控制開始日期 起至控制終止日期止合併入綜合財 務報表。集團內公司間的結餘、交 易及現金流量,以及集團內公司間 交易所產生的任何未變現溢利,在 編製綜合財務報表時均全數抵銷。 集團內公司間交易所產生的未變現 虧損的抵銷方式與未變現收益相 同,但僅以沒有證據顯示已出現減 值為限。

245

NOTES TO THE CONSOLIDATED FINANCIAL STATEMENTS 综合財務報表附註

(Expressed in Hong Kong dollars unless otherwise indicated)(除另有註明外,均以港元列示)

2 SIGNIFICANT ACCOUNTING POLICIES

(continued)

(d) Subsidiaries and non-controlling interests (continued)

Non-controlling interests represent the equity in a subsidiary not attributable directly or indirectly to the Company, and in respect of which the Group has not agreed any additional terms with the holders of those interests which would result in the Group as a whole having a contractual obligation in respect of those interests that meets the definition of a financial liability. For each business combination, the Group can elect to measure any non-controlling interests either at fair value or at the noncontrolling interests.

Non-controlling interests are presented in the consolidated statement of financial position within equity, separately from equity attributable to the equity shareholders of the company. Non-controlling interests in the results of the Group are presented on the face of the consolidated statement of profit or loss and the consolidated statement of profit or loss and other comprehensive income as an allocation of the total profit or loss and total comprehensive income for the year between non-controlling interests and the equity shareholders of the Company.

Changes in the Group's interests in a subsidiary that do not result in a loss of control are accounted for as equity transactions, whereby adjustments are made to the amounts of controlling and non-controlling interests within consolidated equity to reflect the change in relative interests, but no adjustments are made to goodwill and no gain or loss is recognised.

When the Group loses control of a subsidiary, it is accounted for as a disposal of the entire interest in that subsidiary, with a resulting gain or loss being recognised in profit or loss. Any interest retained in that former subsidiary at the date when control is lost is recognised at fair value and this amount is regarded as the fair value on initial recognition of a financial asset or, when appropriate, the cost on initial recognition of an investment in an associate or joint venture.

2 重要會計政策(續)

(d) 附屬公司及非控股權益(續)

非控股權益指非直接或間接歸屬於 本公司之附屬公司權益,且本集團 就此並無與該等權益持有人協定任 何額外條款,致使本集團整體須就 該等符合金融負債定義之權益承擔 合約責任。就各業務合併而言,本 集團可選擇按公允價值或非控股權 益按佔附屬公司可識別資產淨值之 比例計量任何非控股權益。

非控股權益於綜合財務狀況表之權 益內呈列,並獨立於本公司權益股 東應佔之權益。本集團業績之非控 股權益乃於綜合損益表以及綜合損 益及其他全面收益表列作本公司非 控股權益及權益股東之間年內之損 益總額及全面收入總額之分配結 果。

本集團於附屬公司中並無導致失去 控制權之權益變動以權益交易入 賬,藉此對綜合權益中的控股與非 控股權益之金額作出調整,以反映 於附屬公司有關權益之變動,但不 調整商譽,亦不確認盈虧。

當本集團喪失對一間附屬公司之控 股權,將按出售該附屬公司之所有 權益入賬,而所產生的收益或虧損 於損益中確認。任何在喪失控股權 日仍保留該前度附屬公司之權益按 公允價值確認,而此金額被視為初 始確認金融資產的公允價值,或 (如適用)於初始確認聯營公司或合 營公司投資的成本。

NOTES TO THE CONSOLIDATED FINANCIAL STATEMENTS 综合財務報表附註

(Expressed in Hong Kong dollars unless otherwise indicated)(除另有註明外,均以港元列示)

2 SIGNIFICANT ACCOUNTING POLICIES

(continued)

(d) Subsidiaries and non-controlling interests (continued)

In the Company's statement of financial position, investments in subsidiaries are stated at cost less impairment losses (see note 2(m)(ii)).

(e) Associates

An associate is an entity in which the Group or Company has significant influence, but not control or joint control, over its management, including participation in the financial and operating policy decisions.

An investment in an associate is accounted for in the consolidated financial statements under the equity method, unless it is classified as held for sale (or included in a disposal Group that is classified as held for sale). Under the equity method, the investment is initially recorded at cost, adjusted for any excess of the Group's share of the acquisition-date fair values of the investee's identifiable net assets over the cost of the investment (if any). The cost of the investment includes purchase price, other costs directly attributable to the acquisition of the investment, and any direct investment into the associate that forms part of the Group's equity investment. Thereafter, the investment is adjusted for the post acquisition change in the Group's share of the investee's net assets and any impairment loss relating to the investment (see note 2(m)(ii)). At each reporting date, the Group assesses whether there is any objective evidence that the investment is impaired. Any acquisition date excess over cost, the Group's share of the post-acquisition, post-tax results of the investees and any impairment losses for the year are recognised in the consolidated statement of profit or loss, whereas the Group's share of the post-acquisition post-tax items of the investees' other comprehensive income is recognised in the consolidated statement of profit or loss and other comprehensive income.

2 重要會計政策(續)

(d) 附屬公司及非控股權益(續)

於本公司之財務狀況表中,於附屬 公司之投資按成本減減值虧損後入 賬(見附註2(m)(ii))。

(e) 聯營公司

聯營公司是指本集團或本公司對其 具有重大影響但並非控制或共同控 制其管理(包括參與財務及經營決 策)之實體。

於聯營公司的投資,除已歸類為持 作出售(或計入歸為持作出售之出 售組別內)外,乃按權益法於綜合 財務報表入賬。根據權益法,該項 投資初步以成本入賬,並就本集團 分佔該投資對象可識別資產淨值的 收購日期公允價值超出投資成本 (如有)的任何差額作出調整。投資 成本包括購買價、收購該投資的直 接應佔其他成本,及構成本集團權 益投資一部分的於該聯營公司的任 何直接投資。其後,該項投資因本 集團在收購後應佔該投資對象資產 淨值的變動及任何投資相關的減值 虧損而作出調整(見附註2(m)(ii))。 於各報告日期,本集團評估是否存 在任何客觀證據顯示投資已經減 值。於收購日超出成本的任何差 額、本集團應佔該投資對象收購後 的除税後業績及年內任何減值虧損 均在綜合損益表內確認,而本集團 應佔該投資對象收購後的其他全面 收益的除税後項目,則在綜合損益 及其他全面收益表內確認。

NOTES TO THE CONSOLIDATED FINANCIAL STATEMENTS 综合財務報表附註

(Expressed in Hong Kong dollars unless otherwise indicated)(除另有註明外,均以港元列示)

2 SIGNIFICANT ACCOUNTING POLICIES

(continued)

(e) Associates (continued)

When the Group's share of losses exceeds its interest in the associate, the Group's interest is reduced to nil and recognition of further losses is discontinued except to the extent that the Group has incurred legal or constructive obligations or made payments on behalf of the investee. For this purpose, the Group's interest is the carrying amount of the investment under the equity method, together with any other long-term interests that in substance form part of the Group's net investment in the associate.

Unrealised profits and losses resulting from transactions between the Group and its associates are eliminated to the extent of the Group's interest in the investee, except where unrealised losses provide evidence of an impairment of the asset transferred, in which case they are recognised immediately in profit or loss.

In all other cases, when the Group ceases to have significant influence over an associate, it is accounted for as a disposal of the entire interest in that investee, with a resulting gain or loss being recognised in profit or loss. Any interest retained in that former investee at the date when significant influence is lost is recognised at fair value and this amount is regarded as the fair value on initial recognition of a financial asset (see note 2(g)).

In the Company's statement of financial position, investments in associates are stated at cost less impairment losses (see note 2(m)(ii)), unless classified as held for sale (or included in a disposal Group that is classified as held for sale).

2 重要會計政策(續)

(e) 聯營公司(續)

如本集團應佔聯營公司之虧損超過 其應佔權益,則本集團的權益將減 至零,並會終止確認進一步虧損, 惟本集團所承擔之法律或推定責任 或代表被投資對象償付之承擔除 外。就此而言,本集團之權益為按 權益法計算之投資賬面值,連同實 質上構成本集團於聯營公司的投資 淨值之任何其他長期權益。

本集團與其聯營公司之間交易所產 生之未變現損益,均按本集團於被 投資對象所佔的權益比率抵銷,倘 未變現虧損顯示已轉讓資產出現減 值,則該等未變現虧損會即時於損 益中確認。

於所有其他情況下,當本集團不再 對聯營公司擁有重大影響時,則按 出售於該被投資對象的全部權益入 賬,所產生之收益或虧損於損益中 確認。任何於失去重大影響之日在 前被投資公司保留的權益按公允價 值確認及該金額被視為於初步確認 金融資產時的公允價值(見附註 2(g))。

除已歸類為持作出售(或計入歸為 持作出售之出售組別內)外,對聯 營公司的投資乃按成本減減值虧損 於本公司財務狀況表列賬(見附註 2(m)(ii))

NOTES TO THE CONSOLIDATED FINANCIAL STATEMENTS 综合財務報表附註

(Expressed in Hong Kong dollars unless otherwise indicated) (除另有註明外,均以港元列示)

2 SIGNIFICANT ACCOUNTING POLICIES

(continued)

(f) Goodwill

Goodwill represents the excess of

- the aggregate of the fair value of the consideration transferred, the amount of any non-controlling interest in the acquiree and the fair value of the Group's previously held equity interest in the acquiree; over
- (ii) the net fair value of the acquiree's identifiable assets and liabilities measured as at the acquisition date.

When (ii) is greater than (i), then this excess is recognised immediately in profit or loss as a gain on a bargain purchase.

Goodwill is stated at cost less accumulated impairment losses. Goodwill arising on a business combination is allocated to each cash-generating unit, or Groups of cash generating units, that is expected to benefit from the synergies of the combination and is tested annually for impairment (see note 2(m)(ii)).

On disposal of a cash generating unit during the year, any attributable amount of purchased goodwill is included in the calculation of the profit or loss on disposal.

(g) Other investments in debt and equity securities

The Group's policies for investments in debt and equity securities, other than investments in subsidiaries and associates are set out below.

Investments in debt and equity securities are recognised/ derecognised on the date the Group commits to purchase/ sell the investment. The investments are initially stated at fair value plus directly attributable transaction costs, except for those investments measured at fair value through profit or loss (FVTPL) for which transaction costs are recognised directly in profit or loss. For an explanation of how the Group determines fair value of financial instruments, see note 34(g). These investments are subsequently accounted for as follows, depending on their classification.

2 重要會計政策(續)

- (f) 商譽 商譽指
 - (i) 已轉讓代價之公允價值、於 被收購方之任何非控股權益
 金額及本集團先前於被收購
 方持有的股本權益之公允價
 值三者之總合;超出
 - (ii) 於收購日期計量之被收購方 之可識別資產及負債公允價 值淨額的部分。

當(ii)大於(i),則該差額會作為議價 購買收益即時於損益確認。

商譽按成本減累計減值虧損列賬。 因業務合併所產生之商譽乃分配至 預期自合併的協同效應得益的各現 金產生單位(或現金產生單位組別) 及每年進行減值測試(見附註2(m) (ii))。

於年內出售現金產生單位時,所產 生的任何購入商譽金額於出售時均 計入損益的計算內。

(g) 其他債務及股本證券投資

本集團的債務及股本證券投資(附 屬公司及聯營公司投資除外)政策 載列於下文。

本集團在承諾購入/出售投資當日 確認/終止確認債務及股本證券投 資。投資初步按公允價值加直接應 佔交易成本列報,惟透過損益按公 允價值列賬之投資除外,該等投資 之交易成本直接於損益內確認。有 關本集團釐定金融工具公允價值之 方法的解釋,請參閱附註34(g)。 該等投資隨後根據其分類按以下方 法入賬。

NOTES TO THE CONSOLIDATED FINANCIAL STATEMENTS 综合財務報表附註

(Expressed in Hong Kong dollars unless otherwise indicated)(除另有註明外,均以港元列示)

2 SIGNIFICANT ACCOUNTING POLICIES

(continued)

- (g) Other investments in debt and equity securities (continued)
 - (i) Investments other than equity investments Non-equity investments held by the Group are classified into one of the following measurement categories:
 - amortised cost, if the investment is held for the collection of contractual cash flows which represent solely payments of principal and interest. Interest income from the investment is calculated using the effective interest method.
 - fair value through other comprehensive income (FVOCI) - recycling, if the contractual cash flows of the investment comprise solely payments of principal and interest and the investment is held within a business model whose objective is achieved by both the collection of contractual cash flows and sale. Changes in fair value are recognised in other comprehensive income, except for the recognition in profit or loss of expected credit losses, interest income (calculated using the effective interest method) and foreign exchange gains and losses. When the investment is derecognised, the amount accumulated in other comprehensive income is recycled from equity to profit or loss.
 - fair value at profit or loss (FVTPL) if the investment does not meet the criteria for being measured at amortised cost or FVOCI (recycling). Changes in the fair value of the investment (including interest) are recognised in profit or loss.

2 重要會計政策(續)

- (g) 其他債務及股本證券投資(續)
 - (i) 於股本投資以外的投資 本集團所持有之非股本投資 分類為以下計量類別之一:
 - 攤銷成本,倘所持投資
 用作收回合約現金流量
 (僅代表本金及利息付
 款)。投資之利息收入
 按實際利率法計算。
 - 透過其他全面收益按公 允價值列賬(可劃轉), 倘投資之合約現金流量 僅包括本金及利息付 款,且該投資是在以收 回合約現金流量及出售 為目的之業務模式下持 有。公允價值之變動於 其他全面收益內確認, 惟預期信貸虧損、利息 收入(按實際利率法計 算)及匯兑收益及虧損 於損益內確認。當終止 確認該投資時,於其他 全面收益內累計之金額 由權益劃轉至損益。
 - 透過損益按公允價值列 賬,倘該投資不符合按 攤銷成本或透過其他全 面收益按公允價值列賬 (可劃轉)計量之標準。 該投資之公允價值變動 (包括利息)於損益內確 認。

NOTES TO THE CONSOLIDATED FINANCIAL STATEMENTS 综合財務報表附註

(Expressed in Hong Kong dollars unless otherwise indicated)(除另有註明外,均以港元列示)

2 SIGNIFICANT ACCOUNTING POLICIES

(continued)

(g) Other investments in debt and equity securities (continued)

(ii) Equity investments

An investment in equity securities is classified as FVTPL unless the equity investment is not held for trading purposes and on initial recognition of the investment the Group makes an election to designate the investment at FVOCI (non-recycling) such that subsequent changes in fair value are recognised in other comprehensive income. Such elections are made on an instrument-by-instrument basis, but may only be made if the investment meets the definition of equity from the issuer's perspective. Where such an election is made, the amount accumulated in other comprehensive income remains in the fair value reserve (non-recycling) until the investment is disposed of. At the time of disposal, the amount accumulated in the fair value reserve (non-recycling) is transferred to retained earnings. It is not recycled through profit or loss. Dividends from an investment in equity securities, irrespective of whether classified as at FVTPL or FVOCI, are recognised in profit or loss as investment income/(loss).

(h) Derivative financial instruments

Derivative financial instruments are recognised at fair value. At the end of each reporting period the fair value is remeasured. The gain or loss on remeasurement to fair value is recognised immediately in profit or loss, except where the derivatives qualify for cash flow hedge accounting or hedges of net investment in a foreign operation, in which case recognition of any resultant gain or loss depends on the nature of the item being hedged.

2 重要會計政策(續)

(g) 其他債務及股本證券投資(續)

(ii) 股本投資

於股本證券之投資被分類為 透過損益按公允價值列賬, 除非該股本投資並非以交易 為目的持有,且於初步確認 投資時,本集團選擇指定投 資透過其他全面收益按公允 價值列賬(不可劃轉),由 此, 隨後公允價值之變動於 其他全面收益內確認。該等 選擇乃按個別工具基準作 出,惟僅當發行人認為投資 符合權益定義時方可作出。 作出該選擇後,於其他全面 收益內累計之金額仍將保留 在公允價值儲備(不可劃 轉),直至投資被出售為止。 於出售時,於公允價值儲備 (不可劃轉)內累計之金額轉 撥至保留盈利,而非透過損 益賬劃轉。股本證券投資產 生之股息(不論分類為透過損 益按公允價值列賬或透過其 他全面收益按公允價值列賬) 作為投資收益/(虧損)於損 益內確認。

(h) 衍生金融工具

衍生金融工具按公允價值確認。公 允價值於各報告期末重新計量。重 新計量至公允價值的收益或虧損即 時於損益確認,惟符合現金流量對 沖會計或海外業務投資淨額對沖情 況的衍生工具除外,於該情況下, 視乎對沖項目的性質確認任何由此 產生的收益或虧損。

(Expressed in Hong Kong dollars unless otherwise indicated) (除另有註明外,均以港元列示)

2 SIGNIFICANT ACCOUNTING POLICIES

(continued)

(i) Property, plant and equipment

Property, plant and equipment are stated at cost less accumulated depreciation and impairment losses (see note 2(m)(ii)).

The cost of self-constructed items of property, plant and equipment includes the cost of materials, direct labour, the initial estimate, where relevant, of the costs of dismantling and removing the items and restoring the site on which they are located, and an appropriate proportion of production overheads and borrowing costs (see note 2(z)).

Gains or losses arising from the retirement or disposal of an item of property, plant and equipment are determined as the difference between the net disposal proceeds and the carrying amount of the item and are recognised in profit or loss on the date of retirement or disposal.

Depreciation is calculated to write off the cost or valuation of items of property, plant and equipment, other than oil and gas properties, less their estimated residual value, if any, using the straight line method over their estimated useful lives as follows:

— Buildings and structures	40 years
— Machinery and equipment	14 years
— Motor vehicle	5–8 years
— Others	3–5 years

Where parts of an item of property, plant and equipment have different useful lives, the cost of the item is allocated on a reasonable basis between the parts and each part is depreciated separately. Both the useful life of an asset and its residual value, if any, are reviewed annually.

Oil and gas properties for the relevant area are amortised on a unit-of-production basis. Unit-of-production rate is based on oil and gas reserves estimated to be recoverable from known reservoirs.

2 重要會計政策(續)

(i) 物業、廠房及設備 物業、廠房及設備按成本減去累計 折舊及減值虧損列賬(見附註2(m) (ii))。

自建物業、廠房及設備項目的成本 包括材料成本、直接勞工、拆卸及 搬遷項目與恢復項目所在地原貌的 初步估計成本(如有關),以及適當 比例的生產間接成本及借貸成本 (見附註2(z))。

停用或出售物業、廠房及設備項目 所產生的收益或虧損按出售所得款 項淨額與該項目賬面值的差額釐 定,並於停用或出售當日於損益確 認。

折舊乃採用直線法按估計可使用年 期撇銷物業、廠房及設備項目(油 氣資產除外)的成本或估值並扣除 其估計剩餘價值(如有)計算,詳情 如下:

一樓宇及構築物	40年
一機器及設備	14年
一汽車	5-8年
一其他	3-5年

倘物業、廠房及設備項目各部分的 可使用年期不同,該項目的成本按 合理基準於各部分之間分配,且每 部分單獨折舊。每年審閱資產的可 使用年期及其剩餘價值(如有)。

相關區域內的油氣資產按單位產量 法攤銷。單位產量折舊率乃基於估 計可於已知儲集層回收的油氣儲量 估算得出。

(Expressed in Hong Kong dollars unless otherwise indicated)(除另有註明外,均以港元列示)

2 SIGNIFICANT ACCOUNTING POLICIES

(continued)

(j) Exploration and evaluation costs

Geological and geophysical costs are charged to profit or loss as incurred.

Costs directly associated with an exploration well are initially capitalised as exploration and evaluation assets until the drilling of the well is complete and the results have been evaluated. These costs include employee remuneration, materials and fuel used, rig costs and payments made to contractors.

Costs directly associated with appraisal activity undertaken to determine the size, characteristics and commercial potential of a reservoir following the initial discovery of hydrocarbons, including the costs of appraisal wells where hydrocarbons were not found, are initially capitalised as exploration and evaluation assets.

If no potentially commercial hydrocarbons are discovered, the exploration and evaluation asset is written off through the profit or loss as a dry hole. If extractable hydrocarbons are found and, subject to further appraisal activity (e.g., the drilling of additional wells), it is probable that they can be commercially developed, the costs continue to be carried as exploration and evaluation assets while sufficient/ continued progress is made in assessing the commerciality of the hydrocarbons.

Regular review is undertaken for each area to determine the appropriateness of continuing to carry forward accumulated capitalised exploration and evaluation expenditure. To the extent that capitalised exploration and evaluation expenditure is no longer expected to be recovered, it is charged to profit or loss.

No amortisation is charged during the exploration and evaluation phase.

2 重要會計政策(續)

(j) 勘探及評估成本 地質及地質物理成本於發生時在損益中扣除。

在鑽井完工及評估結果之前,與勘 探井直接相關的成本初步資本化為 勘探及評估資產。該等成本包括僱 員薪酬、所用材料及燃料、鑽機成 本及向承包商支付的款項。

與最初發現碳氫化合物之後進行的 釐定儲集層的大小、特性及商業潛 力的評估活動直接相關的成本(包 括尚未發現碳氫化合物的評價井的 成本)初步資本化為勘探及評估資 產。

倘未發現具有潛在商業價值的碳氫 化合物,則勘探及評估資產在損益 撇銷為乾井。倘發現可萃取碳氫化 合物,惟須作出進一步評估(即新 井鑽探)後,方可確定能夠進行商 業開發,同時評估碳氫化合物的商 業價值的活動已取得充分/持續進 展,成本將繼續作為勘探及評估資 產入賬。

對各區域進行定期審閱以釐定是否 適合持續結轉累計資本化勘探及評 估開支。倘資本化勘探及評估開支 預期不能收回,則於損益中扣除。

於勘探及評估階段不會計提攤銷。

(Expressed in Hong Kong dollars unless otherwise indicated)(除另有註明外,均以港元列示)

2 SIGNIFICANT ACCOUNTING POLICIES

(continued)

(j) Exploration and evaluation costs (continued)

When the technical feasibility and commercial viability of extracting natural resources become demonstrable, the relevant capitalised expenditure is first assessed for impairment and (if required) any impairment loss is recognised, then the remaining balance is transferred to property, plant and equipment — oil and gas properties.

(k) Intangible assets (other than goodwill)

Expenditure on research activities is recognised as an expense in the period in which it is incurred. Expenditure on development activities is capitalised if the product or process is technically and commercially feasible and the group has sufficient resources and the intention to complete development. The expenditure capitalised includes the costs of materials, direct labour, and an appropriate proportion of overheads and borrowing costs, where applicable (see note 2(z)). Capitalised development costs are stated at cost less accumulated amortisation and impairment losses (see note 2(m)(ii)). Other development expenditure is recognised as an expense in the period in which it is incurred.

Other intangible assets that are acquired by the Group are stated at cost less accumulated amortisation (where the estimated useful life is finite) and impairment losses (see note 2(m)(ii)). Expenditure on internally generated goodwill and brands is recognised as an expense in the period in which it is incurred.

Amortisation of intangible assets with finite useful lives is charged to profit or loss. Cooperation right is amortised on a unit-of-production basis. Unit-of-production rate is based on oil and gas reserves estimated to be recoverable from known reservoirs. Other intangible assets are amortised on a straight-line basis over the assets' estimated useful lives as follows:

- Online car-hailing license	4–6 years
— Drivers list	5 years
— Business relationship	5 years
— Others	4–10 years

2 重要會計政策(續)

(j) 勘探及評估成本(續) 當開採自然資源的技術可行性及商 業可行性可予以證明時,有關資本 化開支將首先接受減值評估及確認 任何減值虧損(如必要),其後,剩 餘結餘將轉撥至物業、廠房及設備 一油氣資產。

(k) 無形資產(除商譽外)

研究活動的支出於其產生期間確認 為開支。倘產品或程序在技術及商 業上可行且本集團擁有足夠資源及 意圖完成開發,則開發活動的支出 予以資本化。資本化支出包括材料 成本、直接勞工及適當比例的生產 間接成本及借貸成本(如適用)(見 附註2(z))。資本化的開發成本按成 本減累計攤銷及減值虧損列賬(見 附註2(m)(ii))。其他開發支出於其 產生期間確認為開支。

本集團所收購的其他無形資產以成 本減累計攤銷(倘估計可使用年期 有限)及減值虧損列賬(見附註2(m) (ii))。內部產生商譽及品牌支出於 其產生期間確認為開支。

具有有限使用年期之無形資產的攤 銷是在損益中扣除。合作權乃按單 位產量法攤銷。單位產量折舊率乃 基於估計可於已知儲集層回收的油 氣儲量估算所得。其他無形資產按 直線法於以下資產的估計可使用年 期內攤銷:

一網約車牌照	4-6年
一司機名單	5年
一業務關係	5年
一其他	4-10年

(Expressed in Hong Kong dollars unless otherwise indicated)(除另有註明外,均以港元列示)

2 SIGNIFICANT ACCOUNTING POLICIES

(continued)

(k) Intangible assets (other than goodwill) (continued)

Both the period and method of amortisation are reviewed annually.

(I) Leased assets

At inception of a contract, the Group as a lessee assesses whether the contract is, or contains, a lease. A contract is, or contains, a lease if the contract conveys the right to control the use of an identified asset for a period of time in exchange for consideration. Control is conveyed where the customer has both the right to direct the use of the identified asset and to obtain substantially all of the economic benefits from that use.

As a lessee

At the lease commencement date, the Group recognises a right-of-use asset and a lease liability, except for short-term leases that have a lease term of 12 months or less. The lease payments associated with those leases which are not capitalised are recognised as an expense on a systematic basis over the lease term.

Where the lease is capitalised, the lease liability is initially recognised at the present value of the lease payments payable over the lease term, discounted using the interest rate implicit in the lease or, if that rate cannot be readily determined, using a relevant incremental borrowing rate. After initial recognition, the lease liability is measured at amortised cost and interest expense is calculated using the effective interest method. Variable lease payments that do not depend on an index or rate are not included in the measurement of the lease liability and hence are charged to profit or loss in the accounting period in which they are incurred.

2 重要會計政策(續)

(1)

- (k) 無形資產(除商譽外)(續) 攤銷期間及方式均每年進行審閱。
 - 租賃資產 作為承租人,本集團會於合約初始 生效時評估該合約是否屬租賃或包 含租賃。倘合約為換取代價而給予 在一段時間內控制可識別資產用途 的權利,則該合約屬租賃或包含租 賃。倘客戶有權主導已識別資產的 用途,亦有權自該用途中獲得絕大 部分經濟利益,即已轉讓控制權。

作為承租人

於租賃開始日期,本集團確認使用 權資產及租賃負債,惟租賃期為12 個月或以下的短期租賃除外。與未 資本化租賃相關的租賃付款會在租 賃期內有系統地確認為開支。

若租賃被資本化,則租賃負債以租 賃期內應付租賃付款的現值進行初 始確認,並使用該項租賃的內含利 率貼現;或如果內含利率無法輕易 釐定,則使用相關的增量借款利 率。初始確認後,租賃負債以攤銷 成本計量,且利息開支則採用實際 利率法計算。不取決於指數或利率 的可變租賃付款並不計入租賃負債 計量,並因此於其產生的會計期間 於損益中扣除。

(Expressed in Hong Kong dollars unless otherwise indicated) (除另有註明外,均以港元列示)

2 SIGNIFICANT ACCOUNTING POLICIES

(continued)

(I) Leased assets (continued)

As a lessee (continued)

The right-of-use asset recognised when a lease is capitalised is initially measured at cost, which comprises the initial amount of the lease liability plus any lease payments made at or before the commencement date, and any initial direct costs incurred. Where applicable, the cost of the right-of-use assets also includes an estimate of costs to dismantle and remove the underlying asset or to restore the underlying asset or the site on which it is located, discounted to their present value, less any lease incentives received. The right-of-use asset is subsequently stated at cost less accumulated depreciation and impairment losses (see note 2(m)(ii)).

The lease liability is remeasured when there is a change in future lease payments arising from a change in an index or rate, or there is a change in the Group's estimate of the amount expected to be payable under a residual value guarantee, or there is a change arising from the reassessment of whether the Group will be reasonably certain to exercise a purchase, extension or termination option. When the lease liability is remeasured in this way, a corresponding adjustment is made to the carrying amount of the right-of-use asset, or is recorded in profit or loss if the carrying amount of the right-of-use asset has been reduced to zero.

2 重要會計政策(續)

(I) 租賃資產(續)

作為承租人(續)

租賃資本化時已確認的使用權資產 按成本進行初始計量,其中包括租 賃負債的初始金額加上任何於開始 日期或之前作出的租賃付款,以及 產生的任何初始直接費用。在適用 的情況下,使用權資產的成本亦包 括將拆卸、搬移相關資產或復原相 關資產或資產所在地點的費用估算 貼現至其現值,減去已收到的任何 租賃優惠。使用權資產隨後按成本 減去累計折舊和減值虧損列賬(見 附註2(m)(ii))。

倘指數或利率變化引致未來租賃付 款變動;或本集團預期根據剩餘價 值擔保預計應付的估計金額變化; 或重新評估本集團是否合理確定行 使購買、續租或終止選擇權時產生 變化,則租賃負債將重新計量。按 該方式重新計量租賃負債時,應當 相應地對使用權資產的賬面值已調 減至零,則調減的金額應計入損 益。

(Expressed in Hong Kong dollars unless otherwise indicated)(除另有註明外,均以港元列示)

2 SIGNIFICANT ACCOUNTING POLICIES

(continued)

(I) Leased assets (continued)

As a lessee (continued)

The lease liability is also remeasured when there is a change in the scope of a lease or the consideration for a lease that is not originally provided for in the lease contract ("lease modification") that is not accounted for as a separate lease. In this case the lease liability is remeasured based on the revised lease payments and lease term using a revised discount rate at the effective date of the modification. The only exceptions are rent concessions that occurred as a direct consequence of the COVID-19 pandemic and met the conditions set out in paragraph 46B of HKFRS 16 Leases. In such cases, the Group has taken advantage of the practical expedient not to assess whether the rent concessions are lease modifications, and recognised the change in consideration as negative variable lease payments in profit or loss in the period in which the event or condition that triggers the rent concessions occurred.

In the consolidated statement of financial position, the current portion of long-term lease liabilities is determined as the present value of contractual payments that are due to be settled within twelve months after the reporting period.

Lease prepayments represent land use rights paid to the relevant government authorities. Land use rights are carried at cost less accumulated amortisation and impairment losses. The cost of lease prepayments is amortised on a straight line basis over the respective periods of the land use rights.

2 重要會計政策(續)

(I) 租賃資產(續)

作為承租人(續) 當租賃範疇發生變化或租賃合約原 先並無規定的租賃代價發生變化 (「租賃修訂」),且未作為單獨的租 賃入賬時,則亦要對租賃負債進行 重新計量。在此情況下,租賃負債 根據經修訂的租賃付款及租期,使 用經修訂的貼現率於修訂生效日重 新計量。唯一例外為因COVID-19 疫情而直接產生的任何租金減讓, 且其符合香港財務報告準則第16 號租賃第46B段所載的條件。在該 等情況下,本集團利用可行權宜方 法,而非評估租金減讓是否屬租賃 修訂,並於出現觸發租金減讓的事 件或條件期間於損益將代價變動確 認為負的可變租賃付款。

在綜合財務狀況表中,長期租賃負 債的即期部分釐定為須於報告期後 十二個月內清償之合約付款現值。

租賃預付款指支付予相關政府機關 的土地使用權費用。土地使用權按 成本減累計攤銷及減值虧損列賬。 租賃預付款成本於相關的土地使用 權期限內按直線基準攤銷。

(Expressed in Hong Kong dollars unless otherwise indicated) (除另有註明外,均以港元列示)

2 SIGNIFICANT ACCOUNTING POLICIES

(continued)

(m) Credit losses and impairment of assets

(i) Credit losses from financial instruments

The Group recognises a loss allowance for expected credit losses (ECLs) on the financial assets measured at amortised cost (including cash and cash equivalents and trade and other receivables); Financial assets measured at fair value, including equity securities measured at FVTPL, and equity securities designated at FVOCI (non-recycling), are not subject to the ECL assessment.

Measurement of ECLs

ECLs are a probability-weighted estimate of credit losses. Credit losses are measured as the present value of all expected cash shortfalls (i.e. the difference between the cash flows due to the Group in accordance with the contract and the cash flows that the Group expects to receive).

The expected cash shortfalls are discounted using the following discount rates where the effect of discounting is material:

- trade and other receivables: effective interest rate determined at initial recognition or an approximation thereof; and
- variable-rate financial assets: current effective interest rate.

The maximum period considered when estimating ECLs is the maximum contractual period over which the Group is exposed to credit risk.

In measuring ECLs, the Group takes into account reasonable and supportable information that is available without undue cost or effort. This includes information about past events, current conditions and forecasts of future economic conditions.

2 重要會計政策(續)

(m) 信貸虧損及資產減值

(i) 金融工具之信貸虧損 本集團就按攤銷成本計量之 金融資產(包括現金及現金等 值物以及應收賬款及其他應 收款項)的預期信貸虧損確認 虧損撥備。按公允價值計量 的金融資產(包括透過損益按 公允價值列賬的股本證券及 指定為透過其他全面收益按 公允價值列賬(不得轉入損 益)的股本證券)無須進行預 期信貸虧損評估。

預期信貸虧損之計量

預期信貸虧損為按概率加權 估計之信貸虧損。信貸虧損 以所有預期現金差額(即本集 團按合約應收現金流量與本 集團預期可收取之現金流量 之間的差額)的現值計量。

倘貼現影響重大,則預期現 金差額將採用以下貼現率貼 現:

- 應收賬款及其他應收款
 項:於初步確認時釐定
 的實際利率或其近似
 值;及
- 一 浮息金融資產:即期實
 際利率。

估計預期信貸虧損時所考慮 的最長期間是以本集團面對 信貸風險的最長合約期間為 準。

於計量預期信貸虧損時,本 集團會考慮在無需付出過多 成本或努力下即可獲得之合 理可靠資料。這包括有關過 往事件、現時狀況及未來經 濟狀況預測的資料。

(Expressed in Hong Kong dollars unless otherwise indicated)(除另有註明外,均以港元列示)

2 SIGNIFICANT ACCOUNTING POLICIES (continued)

(m) Credit losses and impairment of assets (continued)

- (i) Credit losses from financial instruments

 (continued)
 Measurement of ECLs (continued)
 ECLs are measured on either of the following bases:
 - 12-month ECLs: these are losses that are expected to result from possible default events within the 12 months after the reporting date; and
 - lifetime ECLs: these are losses that are expected to result from all possible default events over the expected lives of the items to which the ECL model applies.

Loss allowances for trade receivables are always measured at an amount equal to lifetime ECLs. ECLs on these financial assets are estimated using a provision matrix based on the Group's historical credit loss experience, adjusted for factors that are specific to the debtors and an assessment of both the current and forecast general economic conditions at the reporting date.

Significant increases in credit risk

In assessing whether the credit risk of a financial instrument has increased significantly since initial recognition, the Group compares the risk of default occurring on the financial instrument assessed at the reporting date with that assessed at the date of initial recognition. In making this reassessment, the Group considers that a default event occurs. The Group considers both quantitative and qualitative information that is reasonable and supportable, including historical experience and forward-looking information that is available without undue cost or effort.

2 重要會計政策(續)

- (m) 信貸虧損及資產減值(續)
 - (i) 金融工具之信貸虧損(續)

預期信貸虧損之計量(續) 預期信貸虧損將採用以下基 準計量:

- 12個月預期信貸虧損:
 指報告日期後12個月
 內可能發生的違約事件
 而導致的預期虧損;及
- 整個存續期預期信貸虧 損:指應用預期信貸虧 損模型的項目在預計年 期內因所有可能違約事 件而導致的預期虧損。

應收賬款的虧損撥備一直按 等同於整個存續期預期信貸 虧損的金額計量。於報告日 期,該等金融資產的預期告 貸虧損乃根據本集團的歷 定 虧損乃根據本集團的歷 定 置虧損經驗使用撥備矩陣 進行評估,並根據前及預計 整體經濟狀況的評估進行調 整。

信貸風險大幅上升

(Expressed in Hong Kong dollars unless otherwise indicated) (除另有註明外,均以港元列示)

2 SIGNIFICANT ACCOUNTING POLICIES

(continued)

(m) Credit losses and impairment of assets (continued)

(i) Credit losses from financial instruments

(continued)

Basis of calculation of interest income

Interest income recognised in accordance with note 2(x)(iv) is calculated based on the gross carrying amount of the financial asset unless the financial asset is credit-impaired, in which case interest income is calculated based on the amortised cost (i.e. the gross carrying amount less loss allowance) of the financial asset.

At each reporting date, the Group assesses whether a financial asset is credit-impaired. A financial asset is credit-impaired when one or more events that have a detrimental impact on the estimated future cash flows of the financial asset have occurred.

Evidence that a financial asset is credit-impaired includes the following observable events:

- significant financial difficulty of the debtor;
- a breach of contract, such as a default or delinquency in interest or principal payments;
- it becoming probable that the debtor will enter bankruptcy or other financial reorganisation;
- significant changes in the technological, market, economic or legal environment that have an adverse effect on the debtor.

Write-off policy

The gross carrying amount of a financial asset is written off (either partially or in full) to the extent that there is no realistic prospect of recovery. This is generally the case when the Group determines that the debtor does not have assets or sources of income that could generate sufficient cash flows to repay the amounts subject to the write-off.

2 重要會計政策(續)

(m) 信貸虧損及資產減值(續)

(i) 金融工具之信貸虧損(續)

利息收入之計算基準 根據附註2(x)(iv)確認的利息 收入按金融資產的總賬面值 計算,除非該金融資產出現 信貸減值,則利息收入按金 融資產的攤銷成本(即總賬面 值減虧損撥備)計算。

在各個報告日期,本集團評 估金融資產是否出現信貸減 值。當發生一項或多項對金 融資產預計未來現金流量有 不利影響的事件時,金融資 產產生信貸減值。

金融資產信貸減值的證據包 括以下可觀察事件:

- 違反合約,如欠繳或拖
 欠利息或本金付款;
- 科技、市場、經濟或法 律環境出現重大變動, 對債務人有不利影響。

撇銷政策

若日後實際上不可收回款 項,本集團則會撇銷(部分或 全部)金融資產的總賬面值。 該情況通常出現在本集團確 定債務人沒有資產或收入來 源以可產生足夠的現金流量 來償還應撇銷的金額時。

(Expressed in Hong Kong dollars unless otherwise indicated)(除另有註明外,均以港元列示)

2 SIGNIFICANT ACCOUNTING POLICIES

(continued)

(m) Credit losses and impairment of assets (continued)

(i) Credit losses from financial instruments

(continued)

Write-off policy (continued)

Subsequent recoveries of an asset that was previously written off are recognised as a reversal of impairment in profit or loss in the period in which the recovery occurs.

(ii) Impairment of other non-current assets

Internal and external sources of information are reviewed at the end of each reporting period to identify indications that the following assets may be impaired or, except the case of goodwill, an impairment loss previously recognised no longer exists or may have decreased:

- property, plant and equipment;
- right-of-use assets;
- construction in progress;
- intangible assets;
- goodwill; and
- investment in subsidiaries and associates in the Company's statement of financial position.

If any such indication exists, the asset's recoverable amount is estimated. In addition, for goodwill, and intangible assets that have indefinite useful lives, the recoverable amount is estimated annually whether or not there is any indication of impairment.

2 重要會計政策(續)

(m) 信貸虧損及資產減值(續)

(i) 金融工具之信貸虧損(續)

撇銷政策(續) 之前撇銷之資產隨後之收回 在作出收回的期間於損益內 確認為減值撥回。

- (ii) 其他非流動資產之減值 本集團會在每個報告期末審 閱內部及外界資料,以識別 下列資產是否可能出現減值 跡象,或除商譽外,過往確 認的減值虧損是否已不再存 在或可能已減少:
 - 一 物業、廠房及設備;
 - 一 使用權資產;
 - 一 在建工程;
 - 一 無形資產;
 - 一 商譽;及
 - 本公司財務狀況表中於
 附屬公司及聯營公司的
 投資。

若有上述任何跡象存在,將 會估計有關資產的可收回金 額。此外,就商譽及具無限 可使用年期之無形資產而 言,每年會估計可收回金額 以釐定是否有任何減值跡象。

(Expressed in Hong Kong dollars unless otherwise indicated) (除另有註明外,均以港元列示)

2 SIGNIFICANT ACCOUNTING POLICIES

(continued)

(m) Credit losses and impairment of assets (continued)

- (ii) Impairment of other non-current assets (continued)
 - Calculation of recoverable amount The recoverable amount of an asset is the greater of its fair value less costs of disposal and value in use. In assessing value in use, the estimated future cash flows are discounted to their present value using a pre-tax discount rate that reflects current market assessments of the time value of money and the risks specific to the asset. Where an asset does not generate cash inflows largely independent of those from other assets, the recoverable amount is determined for the smallest Group of assets that generates cash inflows independently (i.e. a cash-generating unit). A portion of the carrying amount of a corporate asset (for example, head office building) is allocated to an individual cashgenerating unit if the allocation can be done on a reasonable and consistent basis, or to the smallest group of cash-generating units if otherwise.
 - Recognition of impairment losses

An impairment loss is recognised in profit or loss if the carrying amount of an asset, or the cash-generating unit to which it belongs, exceeds its recoverable amount. Impairment losses recognised in respect of cash-generating units are allocated first to reduce the carrying amount of any goodwill allocated to the cashgenerating unit (or group of units) and then, to reduce the carrying amount of the other assets in the unit (or group of units) on a pro rata basis, except that the carrying value of an asset will not be reduced below its individual fair value less costs of disposal (if measurable) or value in use (if determinable).

2 重要會計政策(續)

(m) 信貸虧損及資產減值(續)

(ii) 其他非流動資產之減值(續)

計算可收回金額 資產的可收回金額為其 公允價值減出售成本與 使用價值的較高者。在 評估使用價值時,估計 未來現金流量會按照可 以反映當時市場對貨幣 時間價值的評估及該項 資產的特定風險的税前 貼現率, 貼現至其現 值。倘資產所產生現金 流入基本上並非獨立於 其他資產所產生的現金 流入,則以能獨立產生 現金流入的最小資產組 別(即現金產生單位)釐 定可收回金額。倘能作 出合理持續的分配,則 公司資產(如總部大樓) 的部分賬面值分配予個 別現金產生單位,或以 其他方式分配給最小的 現金產牛單位。

確認減值虧損 倘資產或其所屬現金產 生單位的賬面值超過其 可收回金額時,減值虧 損於損益確認。就現金 產生單位確認的減值虧 損會首先分配以減少分 配至該現金產生單位 (或單位組別)中任何商 譽的賬面值,其後按比 例分配以減少該現金產 生單位(或單位組別)中 其他資產的賬面值,惟 資產賬面值不會減至低 於其個別公允價值減去 出售成本(如能測定)或 使用價值(如能釐定)。

(Expressed in Hong Kong dollars unless otherwise indicated) (除另有註明外,均以港元列示)

2 SIGNIFICANT ACCOUNTING POLICIES

(continued)

(m) Credit losses and impairment of assets (continued)

- (ii) Impairment of other non-current assets (continued)
 - Reversals of impairment losses
 In respect of assets other than goodwill, an
 impairment loss is reversed if there has been a
 favourable change in the estimates used to
 determine the recoverable amount. An
 impairment loss in respect of goodwill is not
 reserved.

A reversal of an impairment loss is limited to the asset's carrying amount that would have been determined had no impairment loss been recognised in prior years. Reversals of impairment losses are credited to profit or loss in the year in which the reversals are recognised.

(iii) Interim financial reporting and impairment

Under the Rules Governing the Listing of Securities on the Stock Exchange of Hong Kong Limited, the Group is required to prepare an interim financial report in compliance with HKAS 34, *Interim financial reporting*, in respect of the first six months of the financial year. At the end of the interim period, the Group applies the same impairment testing, recognition, and reversal criteria as it would at the end of the financial year (see note 2(m)(i) and (ii)).

(n) Inventories

Inventories are carried at the lower of cost and net realisable value.

Cost is calculated using the weighted average cost formula and comprises all costs of purchase, costs of conversion and other costs incurred in bringing the inventories to their present location and condition.

2 重要會計政策(續)

(m) 信貸虧損及資產減值(續)

(ii) 其他非流動資產之減值(續)

撥回減值虧損 就資產(不包括商譽)而 言,倘用作釐定可收回 金額的估計出現有利變 化,減值虧損便會撥 回。商譽的減值虧損不 會撥回。

所撥回的減值虧損限於 過往年度並未確認減值 虧損而應釐定的資產賬 面值。所撥回減值虧損 在確認撥回的年度計入 損益。

(iii) 中期財務報告及減值 根據香港聯合交易所有限公司證券上市規則要求,本集 團須按香港會計準則第34號 中期財務報告就本財政年度 首六個月編製中期財務報 告。於中期期末,本集團採 用了與財政年度末相同的減 值測試、確認及撥回標準(見 附註2(m)(i)及(ii))。

(n) 存貨

存貨以成本與可變現淨值兩者中之 較低者列賬。

成本以加權平均成本法計算,包括 所有採購成本、加工成本及將存貨 運往現時位置及變成現狀所產生的 其他成本。

(Expressed in Hong Kong dollars unless otherwise indicated) (除另有註明外,均以港元列示)

2 SIGNIFICANT ACCOUNTING POLICIES

(continued)

(n) Inventories (continued)

Net realisable value is the estimated selling price in the ordinary course of business less the estimated costs of completion and the estimated costs necessary to make the sale.

When inventories are sold, the carrying amount of those inventories is recognised as an expense in the period in which the related revenue is recognised. The amount of any write-down of inventories to net realisable value and all losses of inventories are recognised as an expense in the period the write-down or loss occurs. The amount of any reversal of any write-down of inventories is recognised as a reduction in the amount of inventories recognised as an expense in the period in which the reversal occurs.

(o) Contract liabilities

A contract liability is recognised when the customer pays non-refundable consideration before the Group recognises the related revenue (see note 2(x)).

(p) Trade and other receivables

Trade receivables that do not contain a significant financing component are initially measured at their transaction price. Trade receivables that contain a significant financing component and other receivables are initially measured at fair value plus transaction costs. All receivables are subsequently stated at amortised cost, using the effective interest method and including an allowance for credit losses (see note 2(m)(i)).

(q) Cash and cash equivalents

Cash and cash equivalents comprise cash at bank and on hand, demand deposits with banks and other financial institutions, and short-term, highly liquid investments that are readily convertible into known amounts of cash and which are subject to an insignificant risk of changes in value, having been within three months of maturity at acquisition.

2 重要會計政策(續)

(n) 存貨(續) 可變現淨值是以日常業務過程中的 估計售價減去銷售所需的估計完工 成本及估計成本。

所出售存貨的賬面值在確認相關收 入期間內確認為支出。存貨撇減至 可變現淨值數額及所有存貨虧損的 金額均在撇減或虧損產生期間確認 為支出。存貨的任何撇減撥回金 額,均在撥回期間確認為已確認為 支出的存貨數額減少。

(o) 合約負債 當客戶在本集團確認相關收入前支 付不可退還代價,則確認合約負債 (見附註2(x))。

(p) 應收賬款及其他應收款項 不包含重大融資組成部分的應收賬 款初步按其交易價格計量。包含重 大融資組成部分的應收賬款及其他 應收款項初步按公允價值加交易成 本計量。所有應收款項其後使用實 際利率法按攤銷成本列賬(包含信 貸虧損撥備)(見附註2(m)(i))。

(q) 現金及現金等值物

現金及現金等值物包括銀行存款及 手頭現金、存放於銀行和其他金融 機構的活期存款,以及可隨時轉換 為已知金額現金且其價值變動風險 不大,並在購入後三個月內到期的 短期和高流動性投資。

(Expressed in Hong Kong dollars unless otherwise indicated)(除另有註明外,均以港元列示)

2 SIGNIFICANT ACCOUNTING POLICIES

(continued)

(r) Trade and other payables

Trade and other payables are initially recognised at fair value and subsequently stated at amortised cost unless the effect of discounting would be immaterial, in which case they are stated at invoice amounts.

(s) Interest-bearing borrowings

Interest-bearing borrowings are recognised initially at fair value less attributable transaction costs. Subsequent to initial recognition, interest-bearing borrowings are stated at amortised cost with any difference between the amount initially recognised and redemption value being recognised in profit or loss over the period of the borrowings, together with any interest and fees payable, using the effective interest method.

(t) Convertible bond

Convertible bond that can be converted to equity share capital at the option of the holder, where a fixed number of shares that would be issued on conversion and the value of the consideration that would be received at that time do not vary, are accounted for as compound financial instruments which contain both a liability component and an equity component.

At initial recognition of the liability component of the convertible bond is measured as the present value of the future interest and principal payments, discounted at the market rate of interest applicable at the time of initial recognition to similar liabilities that do not have a conversion option. Any excess of proceeds over the amount initially recognised as liability component is recognised as the equity component. Transaction costs that relate to the issue of a compound financial instrument are allocated to the liability and equity components in proportion to the allocation of proceeds.

2 重要會計政策(續)

(r) 應付賬款及其他應付款項 應付賬款及其他應付款項初步按公 允價值確認,而其後以攤銷成本列 賬,除非折現影響並不重大,在該 情況下則按發票金額列賬。

(s) 計息借款

計息借款初步按公允價值減去應佔 交易成本確認。初步確認後,計息 借款以攤銷成本列賬,而初步確認 的金額與贖回價值之間的任何差 額,連同任何應付利息和費用,使 用實際利率法在借款期間於損益確 認。

(t) 可換股債券

可按持有人選擇轉換為權益股本的 可換股債券,倘於轉換時將予發行 的固定股份數目及屆時將可收取的 代價價值並無變動,則按同時含有 負債部分和權益部分的複合金融工 具入賬。

於初步確認時,可換股債券的負債 部分按未來利息和本金付款之現值 計量,並按於初步確認時適用於無 轉換權之相若負債之市場利率貼 現。所得款項超過已初步確認為負 債部分的任何金額獲確認為權益部 分。與發行複合金融工具有關的交 易成本按所得款項的分配比例分配 至負債及權益部分。

(Expressed in Hong Kong dollars unless otherwise indicated) (除另有註明外,均以港元列示)

2 SIGNIFICANT ACCOUNTING POLICIES

(continued)

(t) Convertible bond (continued)

The liability component is subsequently carried at amortised cost. The interest expense recognised in profit or loss on the liability component is calculated using the effective interest method. The equity component is not remeasured and is recognised in the capital reserve until the bond is converted or redeemed.

If the bond is converted, the capital reserve, together with the carrying amount of the liability component at the time of conversion, is transferred to share capital and share premium as consideration for the shares issued.

(u) Employee benefits

(i) Short-term employee benefits and contributions to defined contribution retirement plans

Salaries, annual bonuses, paid annual leave, contributions to defined contribution retirement plans and the cost of non-monetary benefits are accrued in the year in which the associated services are rendered by employees. Where payment or settlement is deferred and the effect would be material, these amounts are stated at their present values.

(ii) Share-based payments

The grant-date fair value of equity-settled share-based payment arrangements granted to employees is generally recognised as an expense, with a corresponding increase in equity, over the vesting period of the awards. The amount recognised as an expense is adjusted to reflect the number of awards for which the related service and non-market performance conditions are expected to be met, such that the amount ultimately recognised is based on the number of awards that meet the related service and non-market performance conditions at the vesting date. For share-based payment awards with nonvesting conditions, the grant-date fair value of the share-based payment is measured to reflect such conditions and there is no true-up for differences between expected and actual outcomes.

2 重要會計政策(續)

(t) 可換股債券(續) 負債部分其後按攤銷成本計量。於 損益確認的負債部分的利息開支以 實際利率法計算。權益部分不會重 新計量並於資本儲備確認,直至債 券獲轉換或贖回。

倘債券獲轉換,資本儲備連同負債 部分於轉換時的賬面值將轉移至股 本及股份溢價作為已發行股份的代 價。

(u) 僱員福利

(i) 短期僱員福利及向定額供款 退休計劃供款

> 薪金、年度花紅、帶薪年 假、向定額供款退休計劃供 款及非貨幣性福利成本於僱 員提供相關服務的年度入 賬。倘延期支付或清償該等 成本且其影響重大,則該等 金額以現值呈列。

(ii) 股份付款 授予僱員以權益結算的股份 付款安排於授出日期的公允 價值一般於獎勵歸屬期間確 認為開支,且權益相應增 加。確認為開支的金額將作 調整以反映有關服務及非市 場表現條件預期將獲達成的 獎勵數目,使最終確認為開 支的金額按於歸屬日期符合 相關服務及非市場表現條件 的獎勵數目計算。就不符合 歸屬條件的股份付款獎勵而 言,股份付款的授出日期公 允價值計量會反映有關條 件,且並無調整預期及實際 結果之間的差額。

(Expressed in Hong Kong dollars unless otherwise indicated)(除另有註明外,均以港元列示)

2 SIGNIFICANT ACCOUNTING POLICIES

(continued)

(u) Employee benefits (continued)

(iii) Termination benefits

Termination benefits are recognised at the earlier of when the Group can no longer withdraw the offer of those benefits and when it recognises restructuring costs involving the payment of termination benefits.

(v) Income tax

Income tax for the year comprises current tax and movements in deferred tax assets and liabilities. Current tax and movements in deferred tax assets and liabilities are recognised in profit or loss except to the extent that they relate to items recognised in other comprehensive income or directly in equity, in which case the relevant amounts of tax are recognised in other comprehensive income or directly in equity, respectively.

Current tax is the expected tax payable on the taxable income for the year, using tax rates enacted or substantively enacted at the end of the reporting period, and any adjustment to tax payable in respect of previous years.

Deferred tax assets and liabilities arise from deductible and taxable temporary differences respectively, being the differences between the carrying amounts of assets and liabilities for financial reporting purposes and their tax bases. Deferred tax assets also arise from unused tax losses and unused tax credits.

2 重要會計政策(續)

(u) **僱員福利**(續)

(iii) 離職福利 離職福利會在本集團不能再 撤回該等福利的要約或確認 涉及支付離職福利的重組成 本時(以較早者為準)確認。

(v) 所得税

年內所得税包括即期税項及遞延税 項資產與負債的變動。即期税項及 遞延税項資產與負債的變動均在損 益確認,惟與於其他全面收益或直 接於權益中確認的項目有關者除 外,在此情況下,有關税項金額分 別於其他全面收益或直接於權益中 確認。

即期税項為年內應課税收入的預期 應付税項,採用於報告期末已頒佈 或實質已頒佈的税率,以及就過往 年度應付税項作出的任何調整。

遞延税項資產及負債分別產生自可 扣税及應課税暫時性差額,即作財 務申報之用的資產及負債賬面值與 彼等税基之間的差額。遞延税項資 產亦會因未動用税項虧損及未動用 税項抵免而產生。

(Expressed in Hong Kong dollars unless otherwise indicated) (除另有註明外,均以港元列示)

2 SIGNIFICANT ACCOUNTING POLICIES

(continued)

(v) Income tax (continued)

Apart from certain limited exceptions, all deferred tax liabilities, and all deferred tax assets to the extent that it is probable that future taxable profits will be available against which the asset can be utilised, are recognised. Future taxable profits that may support the recognition of deferred tax assets arising from deductible temporary differences include those that will arise from the reversal of existing taxable temporary differences, provided those differences relate to the same taxation authority and the same taxable entity, and are expected to reverse either in the same period as the expected reversal of the deductible temporary difference or in periods into which a tax loss arising from the deferred tax asset can be carried back or forward. The same criteria are adopted when determining whether existing taxable temporary differences support the recognition of deferred tax assets arising from unused tax losses and credits, that is, those differences are taken into account if they relate to the same taxation authority and the same taxable entity, and are expected to reverse in a period, or periods, in which the tax loss or credit can be utilised.

The limited exceptions to recognition of deferred tax assets and liabilities are those temporary difference arising from goodwill not deductible for tax purpose, the initial recognition of assets or liabilities that affect neither accounting nor taxable profit (provided they are not part of a business combination), and temporary differences relating to investments in subsidiaries to the extent that, in the case of taxable differences, the Group controls the timing of the reversal and it is probable that the differences will not reverse in the foreseeable future, or in the case of deductible differences, unless it is probable that they will reverse in the future.

2 重要會計政策(續)

(v) 所得税(續)

除若干少數例外情況外,所有遞延 税項負債及所有遞延税項資產均於 日後可能有應課税溢利用以抵銷可 動用資產時確認。可支持確認源自 可扣税暫時性差額的遞延税項資產 的日後應課税溢利,包括該等源自 撥回現有應課税暫時性差額的金 額,惟該等差額須與相同税務機關 及相同應課税實體有關,並預期於 可扣税暫時性差額預期撥回的同一 期間或源自遞延税項資產的税項虧 損可撥回或結轉的期間撥回。在評 定現有應課税暫時性差額是否支持 確認因未動用税項虧損及抵免產生 的遞延税項資產時採用相同的標準 (即倘該等差額與相同税務機關及 相同應課税實體有關,且預期在可 使用税項虧損或抵免期間內撥回則 會計入該等差額)。

該等確認遞延税項資產及負債的少 數例外情況是就不可扣税的商譽產 生的暫時性差額,並不影響會計溢 利或應課税溢利的資產或負債的初 步確認(惟其須不屬於業務合併的 一部分),及與於附屬公司投資有 關的暫時性差額(如為應課税差 額,只限於本集團控制撥回時間, 並且不大可能在可見未來撥回的差 額,或如為可予扣減差額,則只限 於可能在未來撥回的差額)。

(Expressed in Hong Kong dollars unless otherwise indicated)(除另有註明外,均以港元列示)

2 SIGNIFICANT ACCOUNTING POLICIES

(continued)

(v) Income tax (continued)

The amount of deferred tax recognised is measured based on the expected manner of realisation or settlement of the carrying amount of the assets and liabilities, using tax rates enacted or substantively enacted at the end of the reporting period. Deferred tax assets and liabilities are not discounted.

The carrying amount of a deferred tax asset is reviewed at the end of each reporting period and is reduced to the extent that it is no longer probable that sufficient taxable profits will be available to allow the related tax benefit to be utilised. Any such reduction is reversed to the extent that it becomes probable that sufficient taxable profits will be available.

Current tax balances and deferred tax balances, and movements therein, are presented separately from each other and are not offset. Current tax assets are offset against current tax liabilities, and deferred tax assets against deferred tax liabilities, if the Company or the Group has the legally enforceable right to set off current tax assets against current tax liabilities and the following additional conditions are met:

 in the case of current tax assets and liabilities, the Company or the Group intends either to settle on a net basis, or to realise the asset and settle the liability simultaneously; or

2 重要會計政策(續)

(v) 所得税(續)

所確認的遞延税項數額乃按資產及 負債賬面值的預期變現或清償方 式,使用於報告期末已頒佈或實質 已頒佈的税率計算。遞延税項資產 及負債並未貼現。

遞延税項資產的賬面值會於各報告 期末審閱,並減至不再可能取得足 夠應課税溢利以動用有關税務優惠 時為止。任何減幅會於可能取得足 夠應課税溢利時撥回。

即期税項結餘及遞延税項結餘及其 變動額單獨列示,並不予抵銷。倘 本公司或本集團有法定執行權以即 期税項資產抵銷即期税項負債,並 符合下列附帶條件,則即期税項資 產及即期税項負債以及遞延税項資 產及遞延税項負債可互相抵銷:

即期税項資產及負債方面,
 本公司或本集團計劃按淨額
 基準結算,或同時變現該資
 產及清償該負債;或

(Expressed in Hong Kong dollars unless otherwise indicated) (除另有註明外,均以港元列示)

2 SIGNIFICANT ACCOUNTING POLICIES

(continued)

- (v) Income tax (continued)
 - in the case of deferred tax assets and liabilities, if they relate to income taxes levied by the same taxation authority on either:
 - the same taxable entity; or
 - different taxable entities, which, in each future period in which significant amounts of deferred tax liabilities or assets are expected to be settled or recovered, intend to realise the current tax assets and settle the current tax liabilities on a net basis or realise and settle simultaneously.

(w) Provisions and contingent liabilities

Provisions are recognised for liabilities of uncertain timing or amount when the Group has a legal or constructive obligation arising as a result of a past event, it is probable that an outflow of economic benefits will be required to settle the obligation and a reliable estimate can be made. Where the time value of money is material, provisions are stated at the present value of the expenditure expected to settle the obligation.

Where it is not probable that an outflow of economic benefits will be required, or the amount cannot be estimated reliably, the obligation is disclosed as a contingent liability, unless the probability of outflow of economic benefits is remote. Possible obligations, whose existence will only be confirmed by the occurrence or nonoccurrence of one or more future events are also disclosed as contingent liabilities unless the probability of outflow of economic benefits is remote.

2 重要會計政策(續)

(v) 所得税(續)

- 遞延税項資產及負債方面, 該資產及負債須與相同税務
 機關就以下其中一項徵收的
 所得税有關:
- 一 相同應課税實體;或
- 一不同應課税實體,計劃在預 期有重大金額的遞延税項負 債或資產須予清償或收回的 每個未來期間,擬按淨額基 準變現即期税項資產及清償 即期税項負債,或同時變現 即期税項資產及清償即期税 項負債。

(w) 撥備及或然負債

當本集團須就過往事件承擔法定或 推定責任,且履行責任可能須流出 經濟利益並可作出可靠估計時,便 會就尚未肯定時間或金額之負債確 認撥備。倘貨幣的時間價值重大, 則按預計履行該責任所需支出之現 值計提撥備。

倘不大可能要求流出經濟利益,或 有關數額無法可靠估計,則該責任 披露為或然負債,惟流出經濟利益 之可能性極低則除外。須視乎一宗 或多宗未來事件是否發生才能確定 存在與否的可能責任亦披露為或然 負債,惟流出經濟利益之可能性極 低則除外。

(Expressed in Hong Kong dollars unless otherwise indicated)(除另有註明外,均以港元列示)

2 SIGNIFICANT ACCOUNTING POLICIES (continued)

(w) Provisions and contingent liabilities (continued)

Where some or all of the expenditure required to settle a provision is expected to be reimbursed by another party, a separate asset is recognised for any expected reimbursement that would be virtually certain. The amount recognised for the reimbursement is limited to the carrying amount of the provision.

Provisions for future dismantlement costs are initially recognised based on the present value of the future costs expected to be incurred in respect of the Group's expected dismantlement and abandonment costs at the end of related oil and gas development and production activities. Any subsequent change in the present value of the estimated costs, other than the change due to passage of time which is regarded as interest cost, is reflected as an adjustment to the provision and the oil and gas properties.

(x) Revenue recognition

Income is classified by the Group as revenue when it arises from the sale of goods, and the rendering of services in the ordinary course of the Group's business.

Revenue is recognised when the Group satisfied the performance obligation in the contract by transferring the control over relevant goods or services to the customers, at the amount of promised consideration to which the Group is expected to be entitled, excluding those amounts collected on behalf of third parties. Revenue excludes value added tax or other sales taxes and is after deduction of any trade discounts.

Further details of the Group's revenue and other income recognition policies are as follows:

(i) Sales of goods

Customers obtain control of the goods when the goods are delivered and have been accepted at the Group's premises. Revenue of sales of goods is recognised at that point in time.

2 重要會計政策(續)

(w) 撥備及或然負債(續)

倘若部分或全部需要確認撥備的支 出預計將由另一方補償的,補償金 額只有在基本確定能夠收到時才能 作為資產單獨確認。確認的補償金 額僅限於撥備的賬面值。

日後拆除成本撥備最初是根據預期 將要發生的關於本集團在油氣發展 及生產活動結束時的預期拆除及棄 置成本的未來成本現值確認。除因 時間推移確認為利息成本引起的變 動以外,任何後續的估計成本的現 值變動會反映為該撥備和油氣資產 的調整。

(x) 收入確認

本集團將其日常業務過程中源自銷 售商品及提供服務的收益分類為收 入。

當本集團履行了合約中的履約義 務,即將有關商品或服務的控制權 按本集團預期有權獲得的承諾代價 金額轉移至客戶時,收入予以確 認,惟不包括代表第三方收取的該 等金額。收入不包括增值税或其他 銷售税,並經扣除任何貿易折扣。

本集團收入及其他收益確認政策的 進一步詳情如下:

(i) 銷售商品 商品於本集團處所交付並獲 接受時,客戶取得商品的控 制權。銷售商品的收入於客 戶取得商品的控制權的時間

點確認。

(Expressed in Hong Kong dollars unless otherwise indicated) (除另有註明外,均以港元列示)

2 SIGNIFICANT ACCOUNTING POLICIES

(continued)

(x) Revenue recognition (continued)

(ii) Rendering of service

Revenue of rendering of services is recognised at point in time when relevant services are delivered to and have been accepted by the customers.

- (iii) Dividends
 - Dividend income from unlisted investments is recognised when the shareholder's right to receive payment is established.
 - Dividend income from listed investments is recognised when the share price of the investment goes ex-dividend.

(iv) Interest income

Interest income is recognised as it accrues under the effective interest method using the rate that exactly discounts estimated future cash receipts through the expected life of the financial assets to the gross carrying amount of the financial asset. For creditimpaired financial assets, the effective interest rate is applied to the amortised cost (i.e. gross carrying amount net of loss allowance) of the asset (see note 2(m)(i)).

(y) Translation of foreign currencies

Foreign currency transactions during the year are translated at the foreign exchange rates ruling at the transaction dates. Monetary assets and liabilities denominated in foreign currencies are translated at the foreign exchange rates ruling at the end of the reporting period. Exchange gains and losses are recognised in profit or loss.

Non-monetary assets and liabilities that are measured in terms of historical cost in a foreign currency are translated using the foreign exchange rates ruling at the transaction dates. Non-monetary assets and liabilities denominated in foreign currencies that are stated at fair value are translated using the foreign exchange rates ruling at the dates the fair value was measured.

2 重要會計政策(續)

- (x) 收入確認(續)
 - (ii) 提供服務 提供服務收入乃於有關服務 交付客戶並獲接受的時間點 確認。
 - (iii) 股息
 - 非上市投資的股息收入
 於確定股東收取付款的
 權利時確認。
 - 一上市投資的股息收入於
 投資的股價除息時確
 認。
 - (iv) 利息收入 利息收入於其應計時按實際 利率法確認,採用的利率為 於金融資產預期可用年期內 估計未來現金收入準確貼現 至金融資產賬面總值的利 率。就出現信貸減值的金融 資產而言,實際利率應用於 資產的攤銷成本(即總賬面值 扣除虧損撥備)(見附註2(m) ())。

(y) 外匯換算

年內外幣交易按交易日的通行外匯 匯率換算。以外幣計值的貨幣資產 及負債按報告期末的通行外匯匯率 換算。匯兑盈虧於損益確認。

以外幣按歷史成本計量的非貨幣資 產及負債使用交易日的通行外匯匯 率換算。按公允價值列賬以外幣計 值的非貨幣資產及負債使用公允價 值計量當日的通行外匯匯率換算。

(Expressed in Hong Kong dollars unless otherwise indicated)(除另有註明外,均以港元列示)

2 SIGNIFICANT ACCOUNTING POLICIES

(continued)

(y) Translation of foreign currencies (continued)

The results of foreign operations are translated into Hong Kong dollars at the exchange rates approximating the foreign exchange rates ruling at the dates of the transactions. Statement of financial position items, are translated into Hong Kong dollars at the closing foreign exchange rates at the end of the reporting period. The resulting exchange differences are recognised in other comprehensive income and accumulated separately in equity in the exchange reserve.

On disposal of a foreign operation, the cumulative amount of the exchange differences relating to that foreign operation is reclassified from equity to profit or loss when the profit or loss on disposal is recognised.

(z) Borrowing costs

Borrowing costs that are directly attributable to the acquisition, construction or production of an asset which necessarily takes a substantial period of time to get ready for its intended use or sale are capitalised as part of the cost of that asset. Other borrowing costs are expensed in the period in which they are incurred.

The capitalisation of borrowing costs as part of the cost of a qualifying asset commences when expenditure for the asset is being incurred, borrowing costs are being incurred and activities that are necessary to prepare the asset for its intended use or sale are in progress. Capitalisation of borrowing costs is suspended or ceases when substantially all the activities necessary to prepare the qualifying asset for its intended use or sale are interrupted or complete.

(aa) Discontinued operation

A discontinued operation is a component of the group's business, the operations and cash flows of which can be clearly distinguished from the rest of the group and which represents a separate major line of business or geographical area of operations, or is part of a single coordinated plan to dispose of a separate major line of business or geographical area of operations, or is a subsidiary acquired exclusively with a view to resale.

2 重要會計政策(續)

(y) 外匯換算(續)

海外業務的業績按交易日現行外匯 匯率的近似匯率換算為港元。財務 狀況表項目按報告期末的收市外匯 匯率換算為港元。所產生的匯兑差 額於其他全面收益確認,並單獨於 外匯儲備的權益累計。

於出售海外業務時,於有關海外業 務的匯兑差額之累計金額於確認出 售損益時自權益重新分類至損益。

(z) 借貸成本

購置、興建或生產某項資產(該資 產必須經過頗長時間籌備以作擬定 用途或出售)直接應佔借貸成本撥 充為該資產之部分成本。其他借貸 成本於產生期間支銷。

當資產產生開支與產生借貸成本以 及正進行籌備資產作擬定用途或出 售的必要工作時,開始將借貸成本 資本化為合資格資產的部分成本。 當籌備合資格資產作擬定用途或出 售的絕大部分必要工作中斷或完成 時,會暫停或終止將借貸成本資本 化。

(aa) 已終止經營業務

已終止經營業務為集團業務之組成 部分,其營運及現金流量可與集團 其餘業績清楚區分,並為按業務或 經營地區劃分之獨立主要業務,或 屬於出售按業務或經營地區劃分之 獨立主要業務之單一統籌計劃之一 部分,或屬於僅為轉售而購入之附 屬公司。

(Expressed in Hong Kong dollars unless otherwise indicated) (除另有註明外,均以港元列示)

2 SIGNIFICANT ACCOUNTING POLICIES

(continued)

(aa) Discontinued operation (continued)

Classification as a discontinued operation occurs upon disposal or when the operation meets the criteria to be classified as held for sale, if earlier. It also occurs if the operation is abandoned.

Where an operation is classified as discontinued, a single amount is presented on the face of the statement of profit or loss, which comprises:

- the post-tax profit or loss of the discontinued operation; and
- the post-tax gain or loss recognised on the measurement to fair value less costs to sell, or on the disposal, of the assets or disposal group(s) constituting the discontinued operation.

(bb) Related parties

- (a) A person, or a close member of that person's family, is related to the Group if that person:
 - (i) has control or joint control over the Group;
 - (ii) has significant influence over the Group; or
 - (iii) is a member of the key management personnel of the Group or the Group's parent.
- (b) An entity is related to the Group if any of the following conditions applies:
 - (i) The entity and the Group are members of the same Group (which means that each parent, subsidiary and fellow subsidiary is related to the others).
 - One entity is an associate or joint venture of the other entity (or an associate or joint venture of a member of a Group of which the other entity is a member).

2 重要會計政策(續)

(aa) 已終止經營業務(續)

一項業務於出售時或符合條件分類 為持作出售時(以較早者為準),或 被廢止時分類為已終止經營業務。

當一項業務分類為已終止經營,則 會以單一金額於損益表內呈列,當 中包括:

- 已終止經營業務之除税後溢
 利或虧損;及
- 於計量已終止經營業務之公 允價值減銷售成本,或於出 售構成已終止經營業務之資 產或出售組別時確認之除税 後溢利或虧損。

(bb) 關聯方

(a) 倘某位人士:

- (i) 能夠控制或共同控制本 集團;
- (ii) 能夠對本集團施加重大 影響;或
- (iii) 為本集團或本集團母公司的主要管理人員,則該名人士或該名人士家族之近親與本集團關聯。
- (b) 倘任何下列情況出現, 實體 與本集團關聯:
 - (i) 該實體與本集團為同一 集團公司內成員(即各 母公司、附屬公司及同 系附屬公司之間互相有 關聯)。
 - (ii) 一個實體屬另一實體的 聯營或合營公司(或屬 另一實體為其成員的集 團成員的聯營或合營公 司)。

IDG ENERGY INVESTMENT LIMITED / Annual Report 2022

(Expressed in Hong Kong dollars unless otherwise indicated)(除另有註明外,均以港元列示)

SIGNIFICANT ACCOUNTING POLICIES 重要會計政策(續) 2 2 (continued) (bb) Related parties (continued) (bb) 關聯方(續) (b) An entity is related to the Group if any of the following (b) 倘任何下列情況出現, 實體 conditions applies: (continued) 與本集團關聯:(續) (iii) Both entities are joint ventures of the same 兩間實體屬同一第三方 (iii) third party. 的合營公司。 (iv) One entity is a joint venture of a third entity and (iv) 一個實體屬第三方實體 the other entity is an associate of the third 的合營公司,而另一實 entity. 體為第三方實體的聯營 公司。 (v) The entity is a post-employment benefit plan for (v) 該實體為本集團或與本 the benefit of employees of either the Group or 集團關聯的實體的僱員 an entity related to the Group. 利益而設立的退休福利 計劃。 The entity is controlled or jointly controlled by a (vi) (vi) 該 實 體 受 (a) 所 述 的 個 person identified in (a). 人所控制或共同控制。 (vii) A person identified in (a)(i) has significant (vii) (a)(i)所述個人對實體有 influence over the entity or is a member of the 重大影響,或是該實體 key management personnel of the entity (or of a (或該實體的母公司)的 parent of the entity). 其中一名主要管理人 員。

(viii) The entity, or any member of a Group of which it is a part, provides key management personnel services to the Group or to the Group's parent.

Close members of the family of a person are those family members who may be expected to influence, or be influenced by, that person in their dealings with the entity. (viii) 該實體或其所屬集團內 的任何成員向本集團或 本集團之母公司提供主 要管理人員服務。

個人的家族近親指與該實體交易時 預期可影響該個人,或受該個人影 響的家庭成員。

(Expressed in Hong Kong dollars unless otherwise indicated)(除另有註明外,均以港元列示)

2 SIGNIFICANT ACCOUNTING POLICIES

(continued)

(cc) Segment reporting

Operating segments, and the amounts of each segment item reported in the financial statements, are identified from the financial information provided regularly to the most senior executive management for the purposes of allocating resources to, and assessing the performance of, the Company and its subsidiaries' various lines of business and geographical locations.

Individually material operating segments are not aggregated for financial reporting purposes unless the segments have similar economic characteristics and are similar in respect of the nature of products and services, the nature of production processes, the type or class of customers, the methods used to distribute the products or provide the services, and the nature of the regulatory environment. Operating segments which are not individually material may be aggregated if they share a majority of these criteria.

3 ACCOUNTING JUDGEMENT AND ESTIMATES

Key sources of estimation uncertainty are as follow:

(a) Oil and gas properties and reserves

The accounting for the oil and gas exploration and production activities is subject to accounting rules that are unique to the oil and gas industry. Engineering estimates of the oil and gas reserves are inherently imprecise and represent only approximate amounts because of the subjective judgements involved in developing such information. There are authoritative guidelines regarding the engineering criteria that have to be met before estimated oil and gas reserves can be designated as "proved" or "probable".

Proved and probable reserves estimates are updated at least annually and take into account recent production and technical information about each field. In addition, as prices and cost levels change from year to year, the estimate of proved and probable reserves also changes. This change is considered a change in estimate for accounting purposes and is reflected on a prospective basis in relation to depreciation rates.

2 重要會計政策(續)

(cc) 分部報告

本集團為分配資源予本公司及其附 屬公司各項業務及各個地區以及評 估各項業務及各個地區的業績,而 定期向最高行政管理人員提供財務 資料。從該等資料中可找出於財務 報表報告的經營分部及各分部項目 的金額。

個別而言屬重大的經營分部不會就 財務報告而予以匯總,除非該等分 部擁有相若的經濟特性,且其產品 及服務性質、生產流程性質、客戶 類型或類別、用以分銷產品或提供 服務的方法以及監管環境的性質均 相若。倘個別而言並非屬重大的經 營分部擁有大部分該等特徵,則會 匯總。

3 會計判斷及估計

估計不確定性之主要來源如下:

(a) 油氣資產及儲備

油氣勘探及生產活動的會計處理受 專為油氣行業而設的會計法規所規 限。由於編製相關資料時涉及主觀 判斷,油氣儲量的工程估計存有內 在的不精確性,並僅屬概略數值。 於估計油氣儲量可確定為「證實儲 量」或「概略儲量」之前,需要遵從 有關工程標準的權威性指引。

證實及概略儲量的估計須至少每年 更新一次,並計入各個油田最近的 生產和技術資料。此外,由於價格 及成本水平各年不同,因此,證實 及概略儲量的估計也會出現變動。 就會計目的而言,該變動視為估計 變更處理,並按預期基準反映在相 關的折舊率中。

(Expressed in Hong Kong dollars unless otherwise indicated)(除另有註明外,均以港元列示)

3 ACCOUNTING JUDGEMENT AND ESTIMATES (continued)

(a) Oil and gas properties and reserves (continued)

Future dismantlement costs for oil and gas properties are estimated with reference to engineering estimates after taking into consideration the anticipated method of dismantlement required in accordance with industry practices in similar geographic area, including estimation of economic life of oil and gas properties, technology and price level. The present values of these estimated future dismantlement costs are capitalised as oil and gas properties with equivalent amounts recognised as provisions for dismantlement costs.

Despite the inherent imprecision in these engineering estimates, these estimates are used in determining depreciation expense, impairment loss and future dismantlement costs. Depreciation rates are determined based on estimated proved developed reserve quantities (the denominator) and capitalised costs of producing properties (the numerator). Producing properties' capitalised costs are amortised based on the units of oil or gas produced.

3 會計判斷及估計(續)

(a) 油氣資產及儲備(續) 對油氣資產未來的拆除費用的估計 乃按照類似區域的行業慣例考慮所 須的預期拆除方法,包括油氣資產 預期的經濟年限、技術及價格水平 的因素,並參考工程估計後進行。 預計未來拆除費用的現值資本化為 油氣資產,同等金額確認為拆除費 用撥備。

儘管該等工程估計存有內在的不精 確性,該等估計被用作釐定折舊費 用、減值虧損及未來拆除費用的基 準。折舊率按評估的探明已開發儲 量(分母)及生產資產的已資本化成 本(分子)計算。生產資產的已資本 化成本按油氣產量攤銷。

(Expressed in Hong Kong dollars unless otherwise indicated)(除另有註明外,均以港元列示)

3 ACCOUNTING JUDGEMENT AND ESTIMATES (continued)

(b) Impairment losses of non-financial assets

If circumstances indicate that the carrying amount of a nonfinancial asset may not be recoverable, the asset may be considered "impaired", and an impairment loss may be recognised. The carrying amounts of non-financial assets are reviewed periodically in order to assess whether the recoverable amounts have declined below the carrying amounts. These assets are tested for impairment whenever events or changes in circumstances indicate that their recorded carrying amounts may not be recoverable. Goodwill is tested annually for impairment. When such a decline has occurred, the carrying amount is reduced to recoverable amount. The recoverable amount of the cashgenerating unit containing goodwill is the greater of the fair value less costs to sell and the value in use. It is difficult to precisely estimate selling price because quoted market prices for these assets or cash-generating units are not readily available. In determining the value in use, expected cash flows generated by the asset or the cash-generating unit are discounted to their present value, which requires significant judgement relating to level of sale volume, selling price and amount of operating costs. Management uses all readily available information in determining an amount that is a reasonable approximation of recoverable amount, including estimates based on reasonable and supportable assumptions and projections of sale volume, selling price and amount of operating costs.

(c) Depreciation

Property, plant and equipment, other than oil and gas properties, are depreciated on a straight line basis over the estimated useful lives of the assets, after taking into account the estimated residual values, if any. The Group reviews the estimated useful lives and the residual values of the assets regularly in order to determine the amount of depreciation charge to be recorded during any reporting period. The determination of the useful lives and the residual values are based on the historical experience with similar assets and taking into account anticipated technological changes. The depreciation charge for future periods is adjusted if there are significant changes from previous estimates.

3 會計判斷及估計(續)

(b) 非金融資產之減值虧損

倘有情況顯示非金融資產的賬面值 可能無法收回時,該資產會被視為 「已減值」,並確認減值虧損。非金 融資產的賬面值將定期審核,以評 估可收回金額是否已減至低於賬面 值。於有事件或情況變動顯示資產 錄得的賬面值無法回收時,該等資 產會作減值測試。商譽每年予以減 值測試。 倘發生減值,賬面值會減 至可收回金額。商譽所屬現金產生 單位的可收回金額為公允價值減銷 售成本及使用價值之較高者。由於 尚無該資產或現金產生單位的既得 市場報價,故難以準確估計售價。 在釐定使用價值時,該資產或現金 產生單位產生的預期現金流量會被 貼現至其現值,而此需要對銷量、 售價及營運成本金額作重大判斷。 管理層利用所有既得資料釐定可收 回金額的合理概約金額,包括基於 銷量、售價及營運成本金額的合理 及有依據的假設及預測而作出的估 計。

(c) 折舊

物業、廠房及設備(油氣資產除外) 經計及估計剩餘價值(如有)後按估 計資產可使用年期以直線法折舊。 本集團定期審閱資產的估計可使用 年期及剩餘價值,以釐定於任何報 告期內應計折舊開支金額。資產的 可使用年期及剩餘價值乃基於類似 資產的過往經驗並計及預期的技術 變動而釐定。倘與過往估計存在重 大變動,未來期間的折舊開支將予 調整。

(Expressed in Hong Kong dollars unless otherwise indicated)(除另有註明外,均以港元列示)

4 TOTAL LOSS FROM PRINCIPAL BUSINESS ACTIVITIES, NET OF COST AND SEGMENT REPORTING

(a) Total loss from principal business activities, net of cost

As disclosed in note 12, the total loss from principal business activities, net of cost generated by the mobility services businesses segment is presented as discontinued operation. The amount of each significant category of revenue from continuing operations and discontinued operation recognised is as follows: 4 主要業務活動總虧損[,]扣除成本 及分部報告

(a) 主要業務活動總虧損[,]扣除成 本

誠如附註12所披露,主要業務活 動的總虧損乃扣除已呈列為已終止 經營業務的出行服務業務分部產生 的成本。已確認來自持續經營業務 及已終止經營業務的各項重要收入 分類的金額如下:

		Continuing operations 持續經營業務 Year ended 31 March 截至三月三十一日止年度		Discontinued operation 已終止經營業務 Year ended 31 March 截至三月三十一日止年度		Total 總計 Year ended 31 March 截至三月三十一日止年度	
		2022 二零二二年 HK\$'000 千港元	2021 二零二一年 HK\$'000 千港元 (Restated) (經重述)	2022 二零二二年 HK\$'000 千港元	2021 二零二一年 HK\$'000 千港元 (Restated) (經重述)	2022 二零二二年 HK\$'000 千港元	2021 二零二一年 HK\$'000 千港元 (Restated) (經重述)
Revenue from contracts with customers and recognised at point in time within the scope of HKERS 15	香港財務報告準則第15號 範疇內的客戶合約收入, 並於某一時間點確認						
 sales of crude oil (note (i)) rendering of mobility services (note (ii)) 	— 原油銷售(附註(i)) — 提供出行服務(附註(ii))	138,326	90,008	- 751,157	- 1,670,507	138,326 751,157	90,008 1,670,507
Cost of sales and services — sales of crude oil — rendering of	銷售及服務成本 一 原油銷售 一 提供出行服務	(97,156)	(79,521)	-	-	(97,156)	(79,521)
mobility services		41,170	- 10,487	(760,166) (9,009)	(1,686,387)	(760,166) 32,161	(1,686,387)
Investment loss (note (iii))	投資虧損(附註(iii))	(328,640)	(297,577)	-	-	(328,640)	(297,577)
Total loss from principal business activities, net of cost	主要業務活動總虧損, 扣除成本	(287,470)	(287,090)	(9,009)	(15,880)	(296,479)	(302,970)

(Expressed in Hong Kong dollars unless otherwise indicated) (除另有註明外,均以港元列示)

4 TOTAL LOSS FROM PRINCIPAL BUSINESS ACTIVITIES, NET OF COST AND SEGMENT REPORTING (continued)

- (a) Total loss from principal business activities, net of cost (continued) Notes:
 - (i) Revenue from sales of crude oil is generated by Hongbo Mining. Hongbo Mining, one of the Company's wholly-owned subsidiaries, entered into an exploration and production cooperation contract ("EPCC") with Shaanxi Yanchang Petroleum (Group) Company Limited (Yanchang Oil Mineral Administrative Bureau) (陝西延長石油 (集團)有限責任公司(延長油礦管理局), "Yanchang") in July 2010. The EPCC gives Hongbo Mining the right to explore, develop, produce and sell the crude oil extracted from the two blocks (Block 212 and Block 378) located at Xilin Gol League, Inner Mongolia and shared between Hongbo Mining and Yanchang in the proportion of 80% and 20% respectively. Hongbo Mining commenced production in Block 212 in 2010. The EPCC was renewed in January 2021 to extend the expiry date of the EPCC to 30 June 2022. Yanchang had obtained from the Ministry of Land and Resources of the PRC a 15year valid production permit covering Unit 2, Unit 19 and other areas in Block 212 in May 2017. Each of Block 212 and Block 378 has been subject to an exploration permit which are renewable for a term of two years after expiration. The current exploration permit for Block 212 expired on 3 April 2022 and the application for a renewal is in progress, whereas the exploration permit for Block 378 will expire on 20 February 2026.

The amount of revenue represents the sales value of crude oil supplied to the customers, net of value added tax. There is one major customer with whom transactions have exceeded 10% of the revenue from sales of crude oil.

(ii) Revenue from rendering of mobility services is generated by Weipin from rendering of online ride-hailing services to the passengers through Gaode, Didi and other platforms. Passengers send requests for mobility service through these platforms, and the system automatically matches the requests with the registered drivers. The amount of revenue recognised from rendering of mobility services represents the value of full fares paid by the passengers, net of value added tax and surcharge.

- 4 主要業務活動總虧損,扣除成本 及分部報告(續)
 - (a) 主要業務活動總虧損,扣除成
 本(續)
 M計:

(i)

原油銷售收入來自宏博礦業。本公司 其中一間全資附屬公司宏博礦業於二 零一零年七月與陝西延長石油(集團) 有限責任公司(延長油礦管理局)(「延 長」)訂立合作開採協議(「**合作開採協** 議」)。合作開採協議賦予宏博礦業勘 探、開發、生產及出售內蒙古錫林郭 勒盟兩個區塊(212區塊及378區塊) 採掘的原油的權利,並於宏博礦業與 延長之間分別按80%及20%的比例 進行分配。宏博礦業於二零一零年開 始於212區塊進行生產。合作開採協 議已於二零二一年一月完成續簽,到 期日延長至二零二二年六月三十日。 延長已於二零一十年五月獲中國國土 資源部頒發有效期為15年的212區塊 開採許可證(涵蓋單元2、單元19及 其他區域)。212區塊及378區塊均已 取得可於到期後續期兩年的勘探許可 證。212區塊的現有勘探許可證已於 二零二二年四月三日屆滿,且許可證 續期的申請正在進行中,而378區塊 的勘探許可證將於二零二六年二月 二十日屆滿。

該收入金額指供應予客戶的原油銷售 額扣除增值税後的金額。與一名主要 客戶的交易超過原油銷售收入10%。

(ii) 提供出行服務收入來自Weipin,其收入是通過高德、滴滴出行及其他平台提供網約車服務。乘客通過該等平台發送出行服務請求,而系統會自動將請求與註冊司機進行匹配。提供出行服務的已確認收入金額指乘客已支付之全部車費扣除增值税與附加費後的金額。

(Expressed in Hong Kong dollars unless otherwise indicated)(除另有註明外,均以港元列示)

4 TOTAL LOSS FROM PRINCIPAL BUSINESS ACTIVITIES, NET OF COST AND SEGMENT REPORTING (continued)

(a) Total loss from principal business activities, net of cost (continued)

Notes: (continued)

(iii) Investment loss

- 4 主要業務活動總虧損,扣除成本 及分部報告(續)
 - (a) 主要業務活動總虧損,扣除成 本(續) M註:(續)

(iii) 投資虧損

				截至三月三十 2022	
				年 二零二二年	2021 二零二一年
				HK\$'000	HK\$'000
				千港元	千港元
Stone	ehold investment (note (1))	Stonehold投資(附註(1))		(362,418)	(300,421)
) investment (note (1)) io Infrastructure investment (formerly	九豐投資(附註(1)) Symbio Infrastructure投資(前稱為		144,631	30,629
kno	own as GNL Quebec investment (formerly ng securities listed in the U.S. and France			(68,342)	(6,719)
(no	te (1))	(附註(1))		-	1,491
	investment (note (1))	LNGL投資(附註(1))		-	(26,144)
	G solution investment (note (1)) investment (note (1))	ssLNG解決方案投資(附註(1)) 基金投資(附註(1))		(21,981) (2,063)	1,845 8,161
	end income (note (2))	型型设置(mtt(1)) 股息收入(附註(2))		4,758	896
Share	e of losses of associates (note (3))	應佔聯營公司虧損(附註(3))		(21,904)	(7,334)
	nrealised losses on derivative financial	衍生金融工具未變現虧損淨額		(4.004)	
Othei	truments (note (4)) 's	(附註(4)) 其他		(1,321) _	- 19
				(328,640)	(297,577)
Notes	5:		Й	1註:	
(1) These amounts represent fair value changes of the Stonehold investment, JOVO investment, Symbio Infrastructure investment (formerly known as GNL Quebec investment), trading securities listed in the U.S. and France, LNGL investment, ssLNG solution investment and investment income from the fund during the year ended 31 March 2022 and 2021. Such assets are measured at FVTPL (see note 21), any interest income arising from such assets is included in fair value changes.		(1	二度資資資易解的。 Syu 前於 新 於 新 於 券 方 代 一 動 。 二 定 む Syu 定 の 、 () 、 三 変 的 、 Syu 定 る 、 Syu 定 る 、 () 、 一 窓 次 の 、 () 、 一 窓 次 の 、 () 、 三 の 、 () 、) 二 の の 、 () 、) 二 の の 、 () 、) の 、 () 、) の 、 () 、) の 、 () 、) の 、 () 、) の 、 () 、) の 、 () 、) の 、 ()) の 、 ()) の) の 、 ()) の) の 、 ()) の) の 、 ()) の) の ()) の) の ()) の) の ()) の) の	項為截至二零二二年及 一年三月三十一日止年 onehold投資、九豐招 稱 為GNL Quebec 終美國及法國上市的3 案投資及基金投資收2 資投公允價值列賬(見附 由此等資產產生的行 收入均納入公允價值髮	
(2) The amount represents the dividend income from equity investment designated as FVOCI, JOVO investment, trading securities listed in the U.S., and Fund investment.		(2	收益按: 資、九	指指定為透過其他全面 公允價值列賬的股權投 豐投資、於美國上市的 券及基金投資的股息收	
(3)	The amount represents share of associates' profit and loss by using equity method (see note 20).		(3	(3) 該款項指使用權益法計算 佔聯營公司損益(附註20)	
(4)	As at 31 March 2022, the Company held one crude oil price swap contract in place to manage certain exposure to the fluctuation of crude oil price. As the swap contract did not meet the hedge accounting criteria, relevant fair value changes have been charged to profit or loss for the year ended 31 March 2022.		(2	本公司 合約,」 致的若 符合對 項相應	二二年三月三十一日, 片有一份原油價格掉動弓 小原油價格波動引 原油價格加合約7 中會計處理條件,該 款 公允價值變動計入截至 二年三月三十一日止年 內。

(Expressed in Hong Kong dollars unless otherwise indicated)(除另有註明外,均以港元列示)

4 TOTAL LOSS FROM PRINCIPAL BUSINESS ACTIVITIES, NET OF COST AND SEGMENT REPORTING (continued)

(b) Segment reporting

The Company and its subsidiaries manage their businesses by divisions, which are organised by a mixture of both business lines (products and services). In a manner consistent with the way in which information is reported internally to the Company and its subsidiaries' most senior executive management for the purposes of resource allocation and performance assessment, the Company and its subsidiaries have presented two reportable segments. Details of the reportable segments as follows:

- Oil and gas (formerly known as Global energy investment): this segment invests and operates upstream oil and gas business, LNG business, and generates income from processing of oil and gas and LNG, as well as investing in and managing energyrelated industries and businesses.
- Mobility services businesses: this segment manages and operates the drivers and vehicles for rendering of online ride-hailing services to the passengers through aggregation traffic platforms and generates income from rendering of mobility services.

The Group lost control over the mobility services businesses segment on 21 June 2021. The results of the mobility services business segment for the period from 1 April 2021 to 21 June 2021 was classified as discontinued operation accordingly. The discontinued operation has resulted in a change in the Company and its subsidiaries' structure and composition of reporting segments. The comparative figures of segment disclosure have been represented to conform to current year presentation.

4 主要業務活動總虧損,扣除成本 及分部報告(續)

(b) 分部報告

本公司及其附屬公司按分部管理其 業務,分部由兩條業務線(產品及 服務)共同組成。本公司及其附屬 公司按照與向本公司及其附屬公司 最高行政管理人員內部呈報資料以 進行資源分配及表現評估所採用者 一致之方式呈報下列兩個可呈報分 部。可呈報分部的詳情如下:

- 油氣(前稱全球能源投資):
 此分部投資並經營上游油氣
 業務、LNG業務,並自加工
 油氣及LNG以及投資及管理
 能源相關行業及企業產生收益。
- 出行服務業務:此分部管理
 及經營司機及車輛,以透過
 聚合流量平台向乘客提供線
 上出行服務並自提供出行服
 務產生收益。

本集團於二零二一年六月二十一日 失去對出行服務業務分部的控制, 因此,出行服務業務分部於二零 二一年四月一日至二零二一年六月 二十一日期間的業績相應地歸類為 已終止經營業務。已終止經營業務 引致本公司及其附屬公司架構變 動,並改變其可呈報分部組成。分 部披露的比較數字已呈列,以符合 本年度之呈列方式。

(Expressed in Hong Kong dollars unless otherwise indicated) (除另有註明外,均以港元列示)

4 TOTAL LOSS FROM PRINCIPAL BUSINESS ACTIVITIES, NET OF COST AND SEGMENT REPORTING (continued)

(b) Segment reporting (continued)

(i) Segment results, assets and liabilities For the purposes of assessing segment performance and allocating resources between segments, the Company and its subsidiaries' senior executive management monitors the results, assets and liabilities attributable to each reportable segment on the following basis:

Segment assets include all tangible, intangible assets and current assets with the exception of deferred tax assets. Segment liabilities include all liabilities with the exception of deferred tax liabilities.

Revenue and expenses are allocated to the reportable segments with reference to revenue from sales and services generated by those segments and the expenses incurred by those segments or which otherwise arise from the depreciation or amortisation of assets attributable to those segments. Segment profit/loss includes investment income/loss.

The measure used for reporting segment profit/loss is "adjusted EBITDA" i.e. "adjusted earnings before interest, taxes, depreciation and amortisation". In addition to receiving segment information concerning adjusted EBITDA, management is provided with segment information concerning interest income and expense from cash balances and borrowings managed directly by the segments, depreciation and amortisation, and additions to non-current segment assets used by the segments in their operations.

The accounting policies of the reportable segments are the same as the Group's accounting policies described in note 2(cc).

4 主要業務活動總虧損,扣除成本 及分部報告(續)

(b) 分部報告(續)

(i) 分部業績、資產及負債 為評估分部表現及於分部間 分配資源,本公司及其附屬 公司之最高行政管理人員根 據以下基準對各可呈報分部 應佔之業績、資產及負債進 行監控:

> 分部資產包括所有有形、無 形資產及流動資產,不包含 遞延税項資產。分部負債包 括除遞延税項負債外的所有 負債。

> 收入及開支乃參照該等分部 所產生之銷售及服務收入及 該等分部所產生之開支或因 該等分部之資產折舊或攤銷 而產生之其他開支分配至可 呈報分部。分部利潤/虧損 包括投資收益/虧損。

> 用於呈報分部利潤/虧損的表 示方式為「經調整EBITDA」, 即「經調整除利息、税項、折 舊及攤銷前盈利」。除獲提供 有關經調整EBITDA的分部資 料外,管理層獲提供有關各 分部直接管理之現金結餘及 借款之利息收入及開支、各 分部運營時所使用非流動分 部資產之折舊、攤銷及添置 之分部資料。

可呈報分部的會計政策與附 註2(cc)所述本集團會計政策 相同。

(Expressed in Hong Kong dollars unless otherwise indicated)(除另有註明外,均以港元列示)

4 TOTAL LOSS FROM PRINCIPAL BUSINESS ACTIVITIES, NET OF COST AND SEGMENT REPORTING (continued)

(b) Segment reporting (continued)

- (i) Segment results, assets and liabilities (continued) Disaggregation of revenue from contracts with customers, as well as information regarding the Company and its subsidiaries' reportable segments as provided to the Company and its subsidiaries' most senior executive management for the purposes of resource allocation and assessment of segment performance for the years ended 31 March 2022 and 2021 is set out below.
- 4 主要業務活動總虧損,扣除成本 及分部報告(續)

(b) 分部報告(續)

(i) 分部業績、資產及負債(續) 客戶合約收入細分,以及截 至二零二二年及二零二一年 三月三十一日止年度向本公 司及其附屬公司最高行政管 理人員提供以進行分配資源 及評估分部表現的有關本公 司及其附屬公司可呈報分部 資料列載如下。

		Continuing operations 持續經營業務 Oil and gas 油氣 Year ended 31 March 截至三月三十一日止年度		出行服	^{巠營業務} services esses 務業務 d 31 March	Total 總計 Year ended 31 March 截至三月三十一日止年度		
		2022 二零二二年 HK\$'000 千港元	2021 二零二一年 HK\$'000 千港元 (Restated) (經重述)	2022 二零二二年 HK\$'000 千港元	2021 二零二一年 HK\$'000 千港元 (Restated) (經重述)	2022 二零二二年 HK\$'000 千港元	2021 二零二一年 HK\$'000 千港元 (Restated) (經重述)	
Revenue from sales and services (note) Investment loss Gain on deemed disposal of Weipin	銷售及服務收入(附註) 投資虧損 視作出售Weipin之收益	138,326 (328,640) –	90,008 (297,577) –	751,157 - 91,246	1,670,507 _ _	889,483 (328,640) 91,246	1,760,515 (297,577) –	
Reportable segment loss (adjusted EBITDA)	可呈報分部虧損 (經調整 EBITDA)	(410,649)	(299,197)	68,752	(14,860)	(341,897)	(314,057)	
Depreciation and amortisation Interest income Interest expense Impairment loss on trade and other receivables	折舊及攤銷 利息收入 利息開支 應收賬款及其他應收 款項減值虧損	(59,494) 5,926 (4,717) (46,445)	(52,672) 12,510 (6,372) –	(23,998) 99 (382) (4,394)	(90,224) 204 (1,064) (13,550)	(83,492) 6,025 (5,099) (50,839)	(142,896) 12,714 (7,436) (13,550)	
Reportable segment assets (including interest in associates)	可呈報分部資產 (包括於聯營公司的 權益)	2,873,106 290,326	3,022,112 46,597	-	586,058	2,873,106 290,326	3,608,170 46,597	
Additions to non-current segment assets during the year Reportable segment liabilities	年內添置非流動分部 資產 可呈報分部負債	15,197 (250,771)	1,949 (260,874)	13,551	9,826 (205,205)	28,748 (250,771)	11,775 (466,079)	

IDG ENERGY INVESTMENT LIMITED / Annual Report 2022

(Expressed in Hong Kong dollars unless otherwise indicated)(除另有註明外,均以港元列示)

4 **TOTAL LOSS FROM PRINCIPAL BUSINESS ACTIVITIES, NET OF COST AND SEGMENT REPORTING** (continued)

- (b) Segment reporting (continued)
 - (i) Segment results, assets and liabilities (continued) Note: Revenue from sales and services reported above represents reportable segment revenue generated from external customers. There was no inter-segment revenue during current and prior year.
 - (ii) Reconciliations of reportable segment revenues, profit or loss, assets and liabilities

- 主要業務活動總虧損,扣除成本 4 及分部報告(續)
 - (b) 分部報告(續)
 - (i) 分部業績、資產及負債(續) 附註: 上文所呈報之銷售及服務收入 指來自外部客戶之可呈報分部 收入。本年度及過往年度均無 分部間收入。

(ii) 可呈報分部收入、損益、資 產及負債之對賬

		Continuing operations 持續經營業務 Year ended 31 March 截至三月三十一日止年度		Discontinue 已終止終 Year endec 截至三月三十	≝營業務 I 31 March	Year ended 31 March 截至三月三十一日止年度		
		2022 二零二二年 HK\$′000 千港元	2021 二零二一年 HK\$'000 千港元 (Restated)	2022 二零二二年 HK\$′000 千港元	2021 二零二一年 HK\$'000 千港元 (Restated)	2022 二零二二年 HK\$′000 千港元	2021 二零二一年 HK\$'000 千港元 (Restated)	
Revenue from sales	銷售及服務收入	138.326	(Mestated) (經重述) 90.008	751.157	(Mestated) (經重述) 1.670.507	889.483	(把Estated) (經重述)	

			operations 營業務 d 31 March 一日止年度	Discontinue 已終止終 Year endec 截至三月三十	⊻營業務 I 31 March	Year ended 31 March 截至三月三十一日止年度		
Profit/(loss)	溢利/(虧損)	2022 二零二二年 HK\$′000 千港元	2021 二零二一年 HK\$'000 千港元 (Restated) (經重述)	2022 二零二二年 HK\$′000 千港元	2021 二零二一年 HK\$'000 千港元 (Restated) (經重述)	2022 二零二二年 HK\$′000 千港元	2021 二零二一年 HK\$'000 千港元 (Restated) (經重述)	
Reportable segment (loss)/ profit (adjusted EBITDA) Elimination of	可呈報分部(虧損)/ 溢利(經調整EBITDA) 分部間溢利對銷	(410,649)	(299,197)	68,752	(14,860)	(341,897)	(314,057)	
inter-segment profits		(240)	(915)	-	-	(240)	(915)	
Depreciation and amortisation Interest expense	折舊及攤銷 利息開支	(59,494) (4,717)	(52,672) (6,372)	(23,998) (142)	(90,224) (149)	(83,492) (4,859)	(142,896) (6,521)	
Consolidated (loss)/profit before taxation	除税前綜合(虧損)/ 溢利	(475,100)	(359,156)	44,612	(105,233)	(430,488)	(464,389)	

(Expressed in Hong Kong dollars unless otherwise indicated)(除另有註明外,均以港元列示)

4 **TOTAL LOSS FROM PRINCIPAL BUSINESS ACTIVITIES, NET OF COST AND SEGMENT REPORTING** (continued)

- (b) Segment reporting (continued)
 - (ii) Reconciliations of reportable segment revenues, profit or loss, assets and liabilities (continued)
- 主要業務活動總虧損,扣除成本 4 及分部報告(續)

(b) 分部報告(續)

(ii) 可呈報分部收入、損益、資 **產及負債之對賬**(續)

Assets	資產	At 31 March 2022 於二零二二年 三月三十一日 HK\$'000 千港元	At 31 March 2021 於二零二一年 三月三十一日 HK\$'000 千港元
Reportable segment assets Deferred tax assets Elimination of inter-segment receivables	可呈報分部資產 遞延税項資產 分部間應收款項對銷	2,873,106 –	3,608,170 10,101 (12,747)
Consolidated total assets	綜合資產總值	2,873,106	3,605,524
Liabilities	負債	At 31 March 2022 於二零二二年 三月三十一日 HK\$'000 千港元	At 31 March 2021 於二零二一年 三月三十一日 HK\$'000 千港元
Reportable segment liabilities Deferred tax liabilities Elimination of inter-segment payables	可呈報分部負債 遞延税項負債 分部間應付款項對銷	250,771 28,881 	466,079 107,913 (12,747)
Consolidated total liabilities	綜合負債總額	279,652	561,245
Geographic information The external customers and no (excluded deferred tax assets, ri			z非流動資產(不包 頁資產、使用權資

financial instruments and interests in associates) are located in the PRC.

產、金融工具及於聯營公司 的權益)均位於中國。

(iii)

(Expressed in Hong Kong dollars unless otherwise indicated)(除另有註明外,均以港元列示)

5 OTHER NET GAINS

	Continuing operations 持續經營業務 Year ended 31 March 截至三月三十一日止年度		業務 已終止經營業務 1 March Year ended 31 March		Total 總計 Vear ended 31 March 截至三月三十一日止年度	
	2022 二零二二年 HK\$'000 千港元	2021 二零二一年 HK\$'000 千港元 (Restated) (經重述)	2022 二零二二年 HK\$'000 千港元	2021 二零二一年 HK\$'000 千港元 (Restated) (經重述)	2022 二零二二年 HK\$'000 千港元	2021 二零二一年 HK\$'000 千港元 (Restated) (經重述)
Net loss on disposal of property, plant 出售物業、廠房及設備淨虧損 and equipment Net gain on debt waiver 債務豁免淨收益 Net gain on lease modification 租賃修訂淨收益	(49) _ 295	(2) 1,910 62		- - (6)	(49) – 295	(2) 1,910 56
	246	1,970	_	(6)	246	1,964

6 TAXES OTHER THAN INCOME TAX

6 除所得稅以外的稅項

		- 持續經 Year ende	Continuing operations 持續經營業務 Year ended 31 March 截至三月三十一日止年度		營業務 已終止經營業務 I 31 March Year ended 31 March		總 Year ende	tal 計 d 31 March ├一日止年度
		2022 二零二二年 HK\$'000 千港元	2021 二零二一年 HK\$'000 千港元 (Restated) (經重述)	2022 二零二二年 HK\$′000 千港元	2021 二零二一年 HK\$'000 千港元 (Restated) (經重述)	2022 二零二二年 HK\$′000 千港元	2021 二零二一年 HK\$'000 千港元 (Restated) (經重述)	
Resources tax Petroleum special profit taxation City construction tax Education surcharge Water resources tax	資源税 石油特別收益金 城建税 教育附加税 水資源税	8,301 7,447 784 784 521	5,401 - 526 526 389	_ _ 548 140 _	- - 74 69 -	8,301 7,447 1,332 924 521	5,401 - 600 595 389	
		17,837	6,842	688	143	18,525	6,985	

(Expressed in Hong Kong dollars unless otherwise indicated)(除另有註明外,均以港元列示)

7 EXPLORATION EXPENSES, INCLUDING DRY 7 勘探開支[,]包括乾井 HOLES

		持續經 Year endec	Continuing operations 持續經營業務 Year ended 31 March 截至三月三十一日止年度		
		2022 二零二二年 HK\$′000 千港元	2021 二零二一年 HK\$'000 千港元		
Dry holes Staff cost	乾井 員工成本	- 822 822	13,321 2,292 15,613		

Exploration expenses, including dry holes were related to the exploration activities conducted by Hongbo Mining.

8 LOSS BEFORE TAXATION

Loss before taxation is arrived at after charging/(crediting):

(a) Net finance income

勘探開支,包括乾井,與宏博礦業開展 的勘探活動有關。

8 除稅前虧損

除税前虧損經扣除/(計入):

(a) 融資收入淨額

		Continuing operations 持續經營業務 Year ended 31 March 截至三月三十一日止年度		Discontinued operations 已終止經營業務 Year ended 31 March 截至三月三十一日止年度		Total 總計 Year ended 31 March 截至三月三十一日止年度	
		2022 二零二二年 HK\$′000 千港元	2021 二零二一年 HK\$'000 千港元 (Restated) (經重述)	2022 二零二二年 HK\$′000 千港元	2021 二零二一年 HK\$'000 千港元 (Restated) (經重述)	2022 二零二二年 HK\$′000 千港元	2021 二零二一年 HK\$'000 千港元 (Restated) (經重述)
Interest income	利息收入	5,686	11,595	99	204	5,785	11,799
Net gain on bank financing products	銀行理財產品淨收益	1,592	1,253	_	_	1,592	1,253
Foreign exchange gain, net Interest on bank and	匯兑收益淨額 銀行及其他借款之利息	4,030	1,534	-	-	4,030	1,534
other borrowings		(583)	(1,247)	-	-	(583)	(1,247)
Interest on lease liabilities Interest on convertible bond	租賃負債之利息 可換股債券之利息	(341)	(421)	(142)	(149)	(483)	(570)
(note 30)	(附註30)	(3,793)	(4,704)	-	-	(3,793)	(4,704)
Accretion expenses (note 32)	遞增開支(附註32)	(2,802)	(2,539)	-	-	(2,802)	(2,539)
Others	其他	(80)	(54)	(79)	(240)	(159)	(294)
Total	總計	3,709	5,417	(122)	(185)	3,587	5,232

(Expressed in Hong Kong dollars unless otherwise indicated)(除另有註明外,均以港元列示)

8 LOSS BEFORE TAXATION (continued)

8 除稅前虧損(續) (b) 員工成本

(b) Staff costs

		Continuing operations 持續經營業務 Year ended 31 March 截至三月三十一日止年度		Discontinued operations 已終止經營業務 Year ended 31 March 截至三月三十一日止年度		Total 總計 Year ended 31 March 截至三月三十一日止年,	
		2022 二零二二年 HK\$'000 千港元	2021 二零二一年 HK\$'000 千港元 (Restated) (經重述)	2022 二零二二年 HK\$'000 千港元	2021 二零二一年 HK\$'000 千港元 (Restated) (經重述)	2022 二零二二年 HK\$'000 千港元	2021 二零二一年 HK\$'000 千港元 (Restated) (經重述)
Salaries, wages and other benefits Equity settled share-based compensation (note 28)	薪金、工資及其他福利 以股權結算並以股份為 基礎的薪酬(附註28)	45,110 34,691	42,409	15,142	43,785	60,252 34,691	86,194
Contributions to defined contribution retirement plan	定額供款退休計劃供款	2,444 82,245	498 42,907	513	778	2,957 97,900	1,276

Pursuant to the relevant labour rules and regulations in the PRC, the Company and its subsidiaries participate in defined contribution retirement scheme (the "**Scheme**") organised by the relevant local government authority for their employees. The Company and its subsidiaries are required to make contributions to the Scheme. The local government authority is responsible for the entire pension obligations payable to retired employees. The Company and its subsidiaries have no other material obligation to make payments in respect of pension benefits associated with this scheme other than the annual contribution described above.

The Group has no forfeiture of pension scheme contributions (i.e. contributions processed by the employer on behalf of the employees who have exited the scheme prior to vesting of such contributions). As at 31 March 2022, no forfeited contributions under the pension scheme of the Group is available for deduction of contributions payable in coming years. 根據中國相關勞動規則及法規,本公司 及其附屬公司為其僱員參與由相關地方 政府機關組織的定額供款退休計劃(「計 劃」)。本公司及其附屬公司須向計劃作 出供款。地方政府機關負責向退休僱員 支付全數退休金。除上文所述的年度供 款外,本公司及其附屬公司並無就計劃 涉及的退休金福利須作出付款的其他重 大責任。

本集團並無沒收任何退休福利計劃供款 (即僱員在有關供款歸其所有前退出該計 劃,由僱主代僱員處理的供款)。於二零 二二年三月三十一日,本集團之退休福 利計劃項下並無任何被沒收供款可用於 扣減未來年度之應繳供款。

(Expressed in Hong Kong dollars unless otherwise indicated)(除另有註明外,均以港元列示)

8 LOSS BEFORE TAXATION (continued)

8 除稅前虧損(續) (c) 其他項目

(c) Other items

		持續經 Year ended	inuing operations Discontinued operations Tota 持續經營業務 已終止經營業務 總計 r ended 31 March Year ended 31 March Year ended 31 March Year ended 31 March Xear ended 31 March Xear ended 3		已終止經營業務 Year ended 31 March		計 d 31 March
		2022 二零二二年 HK\$′000 千港元	2021 二零二一年 HK\$'000 千港元 (Restated) (經重述)	2022 二零二二年 HK\$′000 千港元	2021 二零二一年 HK\$'000 千港元 (Restated) (經重述)	2022 二零二二年 HK\$′000 千港元	2021 二零二一年 HK\$'000 千港元 (Restated) (經重述)
Amortisation — intangible assets — other non-current assets	 攤銷 一 無形資產 一 其他非流動資產 	841 2,041	855 1,925	22,824 58	85,920 972	23,665 2,099	86,775 2,897
Depreciation — property, plant and equipment — right-of-use assets	折舊 一物業、廠房及設備 一使用權資產	52,692 3,920	46,149 3,743	106 1,010	241 3,091	52,798 4,930	46,390 6,834
Auditors' remuneration — audit services	核數師酬金 — 核數服務	2,862	3,124	-	_	2,862	3,124
Cost of inventories# (note 23(b))	存貨成本*(附註23(b))	97,156	79,521	-	-	97,156	79,521

Cost of inventories includes HK\$63,932,000 (2021: HK\$56,063,000) relating to staff costs, depreciation and amortisation expenses, which amount is also included in the respective total amounts disclosed separately above or in note 8(c) for each of these types of expenses.

9 INCOME TAX IN THE CONSOLIDATED STATEMENT OF PROFIT OR LOSS

9 綜合損益表內之所得稅

#

(a) Taxation in the consolidated statement of profit or loss represents:

(a) 綜合損益表內的税項指:

存貨成本包括有關員工成本、折舊及攤銷費

用63,932,000港元(二零二一年:56,063,000 港元),上述金額亦列入上文單獨披露的相關

總額或附註8(c)的各類該等開支內。

		持續經 Year ended			已終止經營業務 Year ended 31 March		tal 計 d 31 March ├一日止年度
		2022 二零二二年 HK\$′000 千港元	2021 二零二一年 HK\$'000 千港元 (Restated) (經重述)	2022 二零二二年 HK\$′000 千港元	2021 二零二一年 HK\$'000 千港元 (Restated) (經重述)	2022 二零二二年 HK\$′000 千港元	2021 二零二一年 HK\$'000 千港元 (Restated) (經重述)
Current tax — Hong Kong Profits Tax	即期税項 一 香港利得税						
Provision for the year	年度撥備	-	-	-	-	-	-
Current tax – Outside of Hong Kong	即期税項 一 香港以外地區						
Provision for the year	年度撥備	14,501	-	-	-	14,501	-
Deferred tax Origination and reversal of	遞延税項 暫時差額的產生及撥回	(0.000)	205	(40.040)	(20.010)	(40.025)	(20.012)
temporary differences		(6,623)	205	(12,312)	(28,218)	(18,935)	(28,013)
		7,878	205	(12,312)	(28,218)	(4,434)	(28,013)

IDG ENERGY INVESTMENT LIMITED / Annual Report 2022

(Expressed in Hong Kong dollars unless otherwise indicated)(除另有註明外,均以港元列示)

9 INCOME TAX IN THE CONSOLIDATED STATEMENT OF PROFIT OR LOSS (continued)

- (b) Reconciliation between tax expense and
 - accounting loss at applicable tax rate:

9 綜合損益表內之所得稅(續)

(b) 按適用税率計算的税項開支及 會計虧損的對賬:

		, 持續經 Year ended	持續經營業務 Year ended 31 March		Discontinued operation 已終止經營業務 Year ended 31 March 截至三月三十一日止年度		tal 計 d 31 March ├一日止年度
		2022 二零二二年 HK\$'000 千港元	2021 二零二一年 HK\$'000 千港元 (Restated) (經重述)	2022 二零二二年 HK\$′000 千港元	2021 二零二一年 HK\$'000 千港元 (Restated) (經重述)	2022 二零二二年 HK\$′000 千港元	2021 二零二一年 HK\$'000 千港元 (Restated) (經重述)
Loss before taxation	除税前虧損	(475,100)	(359,156)	44,612	(105,233)	(430,488)	(464,389)
Notional tax on profit before taxation, calculated at the rates applicable to profits in the	按相關國家溢利適用税率 計算的除税前溢利的 名義税項						
countries concerned		(3,802)	(4,317)	11,153	(26,308)	7,351	(30,625)
R&D expenses plus deduction	研發開支加計抵扣	-	-	(1,204)	(2,179)	(1,204)	(2,179)
Effect of non-taxable income	毋須課税收入的影響	(11,805)	(3,896)	(22,872)	-	(34,677)	(3,896)
Effect of non-deductible expenses		7,365	667	611	269	7,976	936
Effect of unrecognised tax losses	木唯認怳垻齨損旳影響	16,120	7,751	-	-	16,120	7,751
Actual tax expense	實際税項開支	7,878	205	(12,312)	(28,218)	(4,434)	(28,013)

Pursuant to the rules and regulations of Cayman, Bermuda and the British Virgin Islands (the "**BVI**"), the Company and its subsidiaries are not subject to any income tax in Cayman Islands, Bermuda and the BVI.

No provision for Hong Kong profits tax has been made as the Company and its subsidiaries' operations in Hong Kong had no assessable profits for the year. The provision for Hong Kong profits tax is calculated at 16.5% (2021: 16.5%) of the estimated assessable profit for the years.

The provision for PRC current income tax is based on a statutory rate of 25% (2021: 25%) of the assessable profit as determined in accordance with the relevant income tax rules and regulations of the PRC.

根據開曼群島、百慕達及英屬處女 群島(「**英屬處女群島**」)之規則及規 例,本公司及其附屬公司毋須在開 曼群島、百慕達或英屬處女群島繳 納任何所得税。

由於本年度本公司及其附屬公司於 香港的經營並無產生應課税利潤, 故並未就香港利得税作出撥備。各 年度之香港利得税撥備乃按估計應 課税利潤之16.5%(二零二一年: 16.5%)計算。

中國現時所得税撥備乃按應課税利 潤之25%(二零二一年:25%)之 法定税率(根據中國相關所得税規 則及規例釐定)計算。

(Expressed in Hong Kong dollars unless otherwise indicated)(除另有註明外,均以港元列示)

10 DIRECTORS' EMOLUMENTS

Directors' emoluments disclosed pursuant to section 383(1) of the Hong Kong Companies Ordinance and Part 2 of the Companies (Disclosure of Information about Benefits of Directors) Regulation are as follows:

10 董事薪酬

根據香港公司條例第383(1)條及公司(披露董事利益資料)規例第2部分披露的董事薪酬如下:

			Year ended 31 March 2022 截至二零二二年三月三十一日止年度					
			≞ ≞ ,Salaries	-令	二十一日止牛皮			
			allowances		Retirement			
		Directors'		Discretionary				
		fees	in kind		contributions	Total		
		1000	薪金、津貼	Donaboo	退休	. otu		
		董事袍金	及實物利益	酌情花紅	計劃供款	總計		
		HK\$'000	HK\$'000	HK\$'000		HK\$'000		
		千港元	千港元	千港元	千港元	千港元		
Executive directors	執行董事							
Wang Jingbo	王靜波	-	-	-	-	-		
Liu Zhihai	劉知海	-	2,834	-	48	2,882		
Non-executive directors	非執行董事							
Lin Dongliang	林棟梁	-	-	-	-	-		
Shong Hugo	熊曉鴿	-	-	-	-	-		
Independent non-executive	獨立非執行董事							
directors								
Shi Cen	石岑	300	-	-	-	300		
Chau Shing Yim	周承炎	300	-	-	-	300		
Ge Aiji	葛艾繼	300	-	-	-	300		
Total	總計	900	2,834	-	48	3,782		

(Expressed in Hong Kong dollars unless otherwise indicated)(除另有註明外,均以港元列示)

10 DIRECTORS' EMOLUMENTS (continued)

10 董事薪酬(續)

		Year ended 31 March 2021 截至二零二一年三月三十一日止年度 Salaries,					
		Directors' fees	allowances and benefits in kind	Discretionary Bonuses	Retirement scheme contributions	Total	
		董事袍金 HK\$'000 千港元	薪金、津貼 及實物利益 HK\$'000 千港元	酌情花紅 HK \$'000 千港元	退休 計劃供款 HK\$′000 千港元	總計 HK\$'000 千港元	
Executive directors	執行董事						
Wang Jingbo	王靜波	-	_	_	_	_	
Liu Zhihai	劉知海	-	2,320	-	25	2,345	
Non-executive directors	非執行董事						
Lin Dongliang	林棟梁	-	-	-	-	-	
Shong Hugo	熊曉鴿	-	-	-	-	-	
Independent non-executive directors	獨立非執行董事						
Shi Cen	石岑	300	_	_	_	300	
Chau Shing Yim	周承炎	300	-	-	-	300	
Ge Aiji	葛艾繼	300	-	-	-	300	
Total	總計	900	2,320	-	25	3,245	

(Expressed in Hong Kong dollars unless otherwise indicated)(除另有註明外,均以港元列示)

11 INDIVIDUALS WITH HIGHEST EMOLUMENTS

Of the five individuals with the highest emoluments during the year ended 31 March 2022, one (2021: one) is director whose emolument during his/her appointment as a director of the Company is set out in note 10 above. The aggregate of the emoluments of the five highest paid individuals are as follows:

11 最高薪酬人士

截至二零二二年三月三十一日止年度, 五位最高薪酬人士中包括一位(二零二一 年:一位)董事,彼任職本公司董事期間 之薪酬載於上文附註10。五位最高薪酬 人士之薪酬合計如下:

		Year ended 截至三月三┤	
		2022 二零二二年 HK\$′000 千港元	2021 二零二一年 HK\$'000 千港元
Salaries and other emoluments Share-based compensation expenses Discretionary bonuses Retirement scheme contributions	薪金及其他薪酬 以股份為基礎的薪酬開支 酌情花紅 退休計劃供款	11,286 32,337 2,264 278	8,387 - 3,019 68
		46,165	11,474

The emoluments of the 5 (2021: 5) individuals with the highest emoluments are within the following bands:

5位(二零二一年:5位)最高薪酬人士之 薪酬介乎以下範圍內:

		Year endec 截至三月三十	
		2022 二零二二年 Number of	2021 二零二一年 Number of
		individuals 人數	individuals 人數
HK\$	港元		
1,500,001–2,000,000 2,000,001–2,500,000	1,500,001–2,000,000 2,000,001–2,500,000	- 2	1 3
2,500,001–3,000,000 35,500,001–36,000,000	2,500,001–3,000,000 35,500,001–36,000,000	2	1

(Expressed in Hong Kong dollars unless otherwise indicated)(除另有註明外,均以港元列示)

12 DISCONTINUED OPERATION

On 15 November 2019, Triple Talents Limited ("**Triple Talents**"), a wholly-owned subsidiary of the Company, entered into a series of agreements with Weipin and its affiliates, pursuant to which Triple Talents agreed to subscribe for certain equity shares in Weipin. Upon completion of this transaction, the Group has become the controlling shareholder of Weipin effectively holding 35.5% of its total share capital and Weipin has become the holding company of the mobility services platform business.

On 21 June 2021, to provide the management of Weipin with more flexibility in terms of decision making over its operations, through amicable negotiations, the shareholders of Weipin agreed to enter into an amended shareholders' agreement so as to, among other things, make adjustments to the structure of the board of Weipin, of which the Group agrees to lower its number of designated directors from 3 to 2 directors in the board of Weipin (the "**Adjustment**"). After the Adjustment, the Group lost control over the relevant activities of Weipin. Pursuant to the relevant regulatory requirements and accounting standards, Weipin ceased to be consolidated into the financial statements of the Company with effect from 21 June 2021 ("**Deemed Disposal of Weipin**"). The shareholding percentage held by the Company in Weipin remains unchanged (i.e. 35.5%), and Weipin continues to be a portfolio company invested by the Company.

Weipin is principally engaged in the online ride-hailing services business. The results of Weipin for the period from 1 April 2021 to 21 June 2021 have been presented as discontinued operation in the financial statements in accordance with HKFRS 5, *Noncurrent Assets Held for Sale and Discontinued Operation*, and the comparative figures of the statement of profit or loss and other comprehensive income and corresponding notes have been restated to show the discontinued operation separately from continuing operations.

12 已終止經營業務

於二零一九年十一月十五日,本公司的 全資附屬公司Triple Talents Limited (「**Triple Talents**」)與Weipin及其聯屬 人訂立一系列協議,據此,Triple Talents 已同意認購Weipin的若干權益股份。該 交易完成後,本集團已成為Weipin控股 股東,實際持有其股本總額的35.5%, 而Weipin已成為出行服務平台業務的控 股公司。

為了讓Weipin管理層就其營運決策擁有 更大的靈活性,於二零二一年六月 二十一日,經過友好磋商,Weipin的股 東同意訂立經修訂的股東協議,以(其中 包括)就Weipin董事會的架構作出調整, 其中本集團同意其在Weipin董事會中指 派董事的人數由三名減少至兩名董事 (「該調整」)。於該調整後,本集團對 Weipin相關業務活動失去控制。根據有 關監管要求及會計準則,Weipin自二零 二一年六月二十一日起不再綜合併入本 公司的財務報表(「視作出售Weipin」)。 本公司於Weipin的持股比例保持不變(即 35.5%),Weipin仍為本公司的投資組合 公司。

Weipin主要從事網約車服務業務。 Weipin於二零二一年四月一日至二零 二一年六月二十一日期間之業績已根據 香港財務報告準則第5號持作出售的非 流動資產及已終止經營業務於財務報表 中呈列為已終止經營業務,而損益及其 他全面收益表之比較數字及對應附註已 予以重列,以將已終止經營業務與持續 經營業務分開呈列。

(Expressed in Hong Kong dollars unless otherwise indicated) (除另有註明外,均以港元列示)

12 **DISCONTINUED OPERATION** (continued)

12 已終止經營業務(續)

6.15 (a) R

Results of discontinued operation:		(a)	已終止經營業務之業績:		
		Note 附註	For the period from 1 April 2021 to 21 June 2021 於二零二一年 四月一日 至二零二一年 六月二十一日 期間 HK\$'000 千港元	Year ended 31 March 2021 截至 二零二一年 三月三十一日 止年度 HK\$'000 千港元	
Revenue from services Cost of services	服務收入 服務成本	4(b)	751,157 (760,166) (9,009)	1,670,507 (1,686,387) (15,880)	
Other net losses Administrative expenses Taxes other than income tax Impairment loss on trade receivables	其他淨虧損 行政開支 除所得税以外的税項 應收賬款之減值虧損	5	– (32,421) (688) (4,394)	(6) (75,469) (143) (13,550)	
Loss from operation	經營虧損		(46,512)	(105,048)	
Net finance costs	融資成本淨額	8(a)	(122)	(185)	
Loss before taxation	除税前虧損		(46,634)	(105,233)	
Income tax	所得税	9	12,312	28,218	
Loss for the period	期內虧損		(34,322)	(77,015)	
Gain on deemed disposal of Weipin	視作出售 Weipin 之收益	12(c)	91,246		

Profit/(loss) from 來自已終止經營業務之 discontinued operation 利潤/(虧損) 56,924 (77,015)

(Expressed in Hong Kong dollars unless otherwise indicated) (除另有註明外,均以港元列示)

12 **DISCONTINUED OPERATION** (continued)

12 已終止經營業務(續)

- (b) Cash flows generated from discontinued operation:
- (b) 已終止經營業務產生之現金流 量:

		For the period	
		from 1 April	
		2021 to	Year ended
		21 June	31 March
		2021	2021
		於二零二一年	
		四月一日	截至
		至二零二一年	二零二一年
		六月二十一日	三月三十一日
		期間	止年度
		HK\$'000	HK\$'000
		千港元	千港元
Net cash (used in)/generated from	經營活動(使用)/產生之		
operating activities	現金淨額	(61,357)	62,735
Net cash used in investing activities	投資活動使用之現金淨額	(4,077)	(6,117)
Net cash used in financing activities	融資活動使用之現金淨額	(645)	(1,948)
Net cash (outflow)/inflow	現金(流出)/流入淨額	(66,079)	54,670

(Expressed in Hong Kong dollars unless otherwise indicated) (除另有註明外,均以港元列示)

12 DISCONTINUED OPERATION (continued) (c) Gain on deemed disposal of Weipin

12 已終止經營業務(續)

(c) 視作出售Weipin之收益

As at 21 June 2021 於二零二一年 HK\$'000 Fair value of the interests retained in Weipin Weipin餘下權益之公允價值 263.998 Less: 減: Property, plant and equipment 物業、廠房及設備 1,685 Intangible assets 無形資產 290.715 Right-of-use assets 使用權資產 8.086 Other non-current assets 其他非流動資產 1.027 Goodwill 商譽 112,837 Deferred tax assets 遞延税項資產 17,042 Trade and other receivables 應收賬款及其他應收款項 95,014 Cash and cash equivalents 現金及現金等價物 16,315 Trade and other payables 應付賬款及其他應付款項 (166, 246)Lease liabilities 租賃負債 (8,278)Deferred tax liability 遞延税項負債 (69, 371)Exchange reserve released upon deemed 於視作出售Weipin後撥回的匯兑儲備 disposal of Weipin (6, 111)Non-controlling interests 非控股權益 (119,963)

Gain on deemed disposal of Weipin

視作出售Weipin 之收益

91,246

The fair value of the interests retained was determined based on a discounted cash flow forecast. The Company used best-low scenarios with 50% possibilities applied separately to each scenario to reach a fair value. These calculations used cash flow projections based on financial budgets approved by management of Weipin covering a five-year period.

Under the best scenario, the Company used an estimated weighted average growth rate of 3% for cash flows beyond the five-year period which was consistent with the forecasts included in industry reports. The growth rates used did not exceed the long-term average growth rates for the business in which Weipin operates.

餘下權益之公允價值乃根據貼現現金流 量預測而釐定。本公司採用最佳 — 低度 設想,對各項設想單獨應用50%的概率 以達致公允價值。該等計算方法採用基 於Weipin管理層批准之涵蓋五年期之財 務預算之現金流量預測作出。

根據最佳設想,本公司就五年期後的現 金流量採用3%的估計加權平均增長率, 其與行業報告所載預測一致。所採用的 增長率並無超過Weipin經營所在業務領 域的長期平均增長率。

(Expressed in Hong Kong dollars unless otherwise indicated)(除另有註明外,均以港元列示)

12 DISCONTINUED OPERATION (continued)

(c) Gain on deemed disposal of Weipin (continued)

Under the low scenario, the Company didn't consider the cash flows beyond five-year period, while referred to the market multiplier of comparable listed companies as the exit multiple to calculate the terminal value at the end of five-year period. EV/revenue multiple of 2.7 was adopted after considering the discount for lack of marketability ("**DLOM**") of 30%.

The cash flows in sustainable growth method were discounted using a discount rate of 29%, which was posttax and reflected specific risks relating to the relevant segment.

13 EARNINGS/(LOSS) PER SHARE

(a) Basic earning/(loss) per share

The calculation of basic and diluted earnings/(loss) per share is based on the loss attributable to ordinary equity shareholders of the Company of HK\$403,761,000 and the weighted average of 6,925,854,000 ordinary shares in issue during the year, calculated as follows:

(1) (Loss)/profit attributable to ordinary equity shareholders of the Company

12 已終止經營業務(續)

(c) 視作出售Weipin之收益(續)

根據低度設想,本公司並無考慮五 年期後的現金流量,而參考可資比 較上市公司的市場乘數作為五年期 末處置收益倍數以計算最終值。本 公司於考慮30%的缺乏市場流通 性貼現(「缺乏市場流通性貼現」)後 採納2.7的企業價值與收益的倍數。

可持續增長方法中的現金流量乃採 用29%的貼現率貼現。所採用的 貼現率為除税後並反映與有關分部 相關的特定風險。

13 每股盈利 (虧損)

(a) 每股基本盈利/(虧損)

計算每股基本及攤薄盈利/(虧損) 乃以本公司普通權益股東應佔虧損 403,761,000港元及年內已發行普 通股的加權平均數6,925,854,000 股為依據,計算如下:

(1) 本公司普通權益股東應佔(虧 損)/利潤

		Year endec 截至三月三十	
		2022 二零二二年 HK\$′000 千港元	2021 二零二一年 HK\$'000 千港元 (Restated) (經重述)
From continuing operations From discontinued operation	來自持續經營業務 來自已終止經營業務	(482,978) 79,217 (403,761)	(359,361) (27,340) (386,701)

(Expressed in Hong Kong dollars unless otherwise indicated)(除另有註明外,均以港元列示)

13 EARNINGS/(LOSS) PER SHARE (continued)

13 每股盈利/(虧損)(續)

- (a) Basic earning/(loss) per share (continued)
- (2) Weighted average number of ordinary shares

(a) 每股基本盈利/(虧損)(續) (2) 普通股加權平均數

		Year ended 31 March 截至三月三十一日止年度	
		2022 二零二二年 ′000 千股	2021 二零二一年 ′000 千股
Issued ordinary shares at 1 April Effect of conversion of convertible	於四月一日已發行的普通股 轉換可換股債券的影響	6,891,710	6,594,867
bond (note 30(f) and (g)) Effect of shares repurchased	(附註30(f)及(g)) 已購回股份的影響	22,831	17,123
(note 33(c)) Effect of equity settled share-based	(附註33(c)) 權益結算股份付款交易的	-	(776)
transaction (note 28)	影響(附註28)	11,313	
Weighted average number of ordinary shares at 31 March	於三月三十一日的 普通股加權平均數	6,925,854	6,611,214

(b) Diluted loss per share

There were no potential dilutive shares as at the year ended 31 March 2022, and the diluted earnings/(loss) per share are equal to the basic earnings/(loss) per share.

No adjustment has been made to the basic loss per share amounts presented for the year ended 31 March 2021 in respective of a dilution as the impact of the conversional bond had an anti-dilutive effect on the basic loss from continuing operations per share amounts presented.

(b) 每股攤薄虧損

截至二零二二年三月三十一日止年 度概無任何潛在攤薄股份,故每股 攤薄盈利/(虧損)等於每股基本盈 利/(虧損)。

由於可換股債券之影響對所呈列之 來自持續經營業務之每股基本虧損 金額具反攤薄效應,故並無就截至 二零二一年三月三十一日止年度所 呈列之每股基本虧損金額作出攤薄 調整。

(Expressed in Hong Kong dollars unless otherwise indicated)(除另有註明外,均以港元列示)

14 PROPERTY, PLANT AND EQUIPMENT 14 物業、廠房及設備

		Note 附註	Buildings and structures 樓宇及結構 HK\$'000 千港元	Machinery and equipment 機器及設備 HK\$'000 千港元	Motor vehicle 汽車 HK\$'000 千港元	Oil and gas properties 油氣資產 HK\$'000 千港元	Others <u>其他</u> HK\$'000 千港元	Total 總計 HK\$'000 千港元
Cost: At 31 March 2020 Additions Reassessment of provision Disposals	成本: 於二零二零年三月三十一日 添置 撥備重估 出售	32	103,057 _ _ _	79,573 119 – (408)	10,049 _ _ _	890,087 (1,474) 	21,990 878 – (153)	1,104,756 997 (1,474) (561)
Exchange adjustments At 31 March 2021	匯兑調整 於二零二一年三月三十一日		8,355	6,441 85,725	10,863	72,110 960,723	1,810 24,525	89,530
Additions Reassessment of provision Disposals Deemed disposal of Weipin Exchange adjustments	添置 撥備重估 出售 視作出售Weipin 匯兑調整	32 12	- - - - 4,694	610 - (86) - 3,621	642 (1,180) (105) 466	4,598 - - 40,555	1,102 (591) (2,024) 1,035	2,354 4,598 (1,857) (2,129) 50,371
At 31 March 2022	於二零二二年三月三十一日		116,106	89,870	10,686	1,005,876	24,047	1,246,585
Accumulated depreciation: At 31 March 2020 Charge for the year Written back on disposals Exchange adjustments	累計折舊: 於二零二零年三月三十一日 本年度支出 因出售撥回 匯兑調整		(21,356) (2,738) – (1,826)	(45,266) (5,219) 388 (3,837)	(8,010) (704) – (674)	(437,662) (37,507) – (36,782)	(20,470) (222) 139 (1,341)	(532,764) (46,390) 527 (44,460)
At 31 March 2021 Charge for the year Written back on disposals Deemed disposal of Weipin Exchange adjustments	於二零二一年三月三十一日 本年度支出 因出售撥回 視作出售Weipin 匯兑調整	12	(25,920) (2,903) - _ (1,142)	(53,934) (5,414) 82 - (2,362)	(9,388) (401) 1,105 25 (383)	(511,951) (43,536) – – (22,306)	(21,894) (544) 552 419 (941)	(623,087) (52,798) 1,739 444 (27,134)
At 31 March 2022	於二零二二年三月三十一日		(29,965)	(61,628)	(9,042)	(577,793)	(22,408)	(700,836)
Net book value:	賬面淨值:							
At 31 March 2021	於二零二一年三月三十一日		85,492	31,791	1,475	448,772	2,631	570,161
At 31 March 2022	於二零二二年三月三十一日		86,141	28,242	1,644	428,083	1,639	545,749

(Expressed in Hong Kong dollars unless otherwise indicated)(除另有註明外,均以港元列示)

15 CONSTRUCTION IN PROGRESS

15 在建工程

		Cost of wells drilled and other capital expenditure 鑽井成本及 其他資本支出 HK\$'000 千港元
At 1 April 2020	於二零二零年四月一日	15,623
Write off of dry holes	核銷乾井	(13,321)
Exchange adjustments	匯兑調整	804
At 31 March 2021	於二零二一年三月三十一日	3,106
Additions	添置	608
Exchange adjustments	匯兑調整	141
At 31 March 2022	於二零二二年三月三十一日	3,855

16 無形資產

(Expressed in Hong Kong dollars unless otherwise indicated) (除另有註明外,均以港元列示)

16 INTANGIBLE ASSETS

		Note 附註	Cooperation right 合作權 HK\$'000 千港元	Online car-hailing license 網約車牌照 HK\$'000 千港元	Drivers list 司機名單 HK\$'000 千港元	Business relationship 業務關係 HK\$'000 千港元	Others 其他 HK\$'000 千港元	Total 總計 HK\$'000 千港元
Cost:	成本:							
At 1 April 2020	於二零二零年四月一日		32,834	3,869	19,851	363,731	3,685	423,970
Addition	添置		-	1,742	-	-	6,144	7,886
Exchange adjustments	匯兑調整		2,662	427	1,609	29,488	512	34,698
At 31 March 2021	於二零二一年三月三十一日		35,496	6,038	21,460	393,219	10,341	466,554
Addition	添置		-	3,414	-	-	1,739	5,153
Decrease	減少		-	-	-	-	(4,716)	(4,716)
Deemed disposal of Weipin	視作出售Weipin	12	-	(10,211)	(21,798)	(399,409)	(6,664)	(438,082)
Exchange adjustments	匯兑調整		1,495	759	338	6,190	180	8,962
At 31 March 2022	於二零二二年三月三十一日		36,991			_	880	37,871
Accumulated amortisation:	累計攤銷︰							
At 1 April 2020	於二零二零年四月一日		(9,160)	(325)	(1,489)	(28,716)	(4)	(39,694)
Charge for the year	本年度支出		(855)	(1,310)	(4,148)	(80,009)	(453)	(86,775)
Exchange adjustments	匯兑調整		(772)	(125)	(264)	(5,102)	(16)	(6,279)
At 31 March 2021	於二零二一年三月三十一日		(10,787)	(1,760)	(5,901)	(113,827)	(473)	(132,748)
Charge for the year	本年度支出		(834)	(278)	(1,090)	(21,025)	(438)	(23,665)
Deemed disposal of Weipin	視作出售Weipin	12	-	2,730	7,084	136,640	913	147,367
Exchange adjustments	匯兑調整		(469)	(692)	(93)	(1,788)	(9)	(3,051)
At 31 March 2022	於二零二二年三月三十一日		(12,090)				(7)	(12,097)
Net book value: At 31 March 2021	賬面淨值: 於二零二一年三月三十一日		24,709	4,278	15,559	279,392	9,868	333,806
At 31 March 2022	於二零二二年三月三十一日		24,901	_	-	_	873	25,774

The amortisation charge for the year is included in "Cost of sales" and "Administrative expenses" in the consolidated statement of profit or loss.

本年度攤銷支出於綜合損益表計入「銷 售成本」及「行政開支」。

(Expressed in Hong Kong dollars unless otherwise indicated) (除另有註明外,均以港元列示)

17 GOODWILL

17 商譽

		Note 附註	HK\$'000 千港元
Cost:	成本:		
At 31 March 2020 and 2021	於二零二零年及二零二一年		110 007
Deemed disposal of Weipin	三月三十一日 視作出售Weipin	12	112,837 (112,837)
At 31 March 2022	於二零二二年三月三十一日		_

18 RIGHT-OF-USE ASSETS

18 使用權資產

		Note 附註	Land 土地 HK\$'000 千港元	Leasehold property 租賃物業 HK\$'000 千港元	Total 總計 HK\$'000 千港元
Cost:	成本:				
At 1 April 2020	於二零二零年				
	四月一日		9,416	16,585	26,001
Additions	添置		-	2,892	2,892
Decrease	減少		-	(2,127)	(2,127)
Exchange adjustments	匯兑調整	_	763	1,173	1,936
At 31 March 2021	於二零二一年				
	三月三十一日		10,179	18,523	28,702
Additions	添置		-	20,633	20,633
Decrease	減少		-	(14,949)	(14,949)
Exchange adjustments	匯兑調整		429	551	980
Deemed disposal of Weip	in 視作出售Weipin	12	_	(9,962)	(9,962)
At 31 March 2022	於二零二二年				
	三月三十一日		10,608	14,796	25,404

(Expressed in Hong Kong dollars unless otherwise indicated) (除另有註明外,均以港元列示)

18 RIGHT-OF-USE ASSETS (continued)

18 使用權資產(續)

			Land 土地	Leasehold property 租賃物業	Total 總計
		Note	工地 HK\$'000	祖員初業 HK\$'000	總司 HK\$'000
		附註	千港元	千港元	千港元
Accumulated	累計折舊:				
depreciation:					
At 1 April 2020	於二零二零年				
	四月一日		(281)	(2,922)	(3,203)
Charge for the year	本年度支出		(293)	(6,541)	(6,834)
Written back on disposals	因出售撥回		_	384	384
Exchange adjustments	匯兑調整		(33)	(355)	(388)
At 31 March 2021	於二零二一年				
At 51 March 2021	於 三月三十一日		(607)	(9,434)	(10,041)
Charge for the year	本年度支出		(311)	(4,619)	(4,930)
Written back on disposals	因出售撥回		(011)	6,968	6,968
Exchange adjustments	西西百 <u>殿</u> 百 匯兑調整		(31)	(218)	(249)
Deemed disposal of Weipin		12	(01)	1,876	1,876
At 31 March 2022	於二零二二年				
	三月三十一日		(949)	(5,427)	(6,376)
Net book value:	賬面淨值:				
At 31 March 2021	於二零二一年				
	三月三十一日	_	9,572	9,089	18,661
At 31 March 2022	於二零二二年				
			9,659	9,369	19,028
			-		

(Expressed in Hong Kong dollars unless otherwise indicated)(除另有註明外,均以港元列示)

19 INVESTMENTS IN SUBSIDIARIES

The following list contains only the particulars of subsidiaries which principally affected the results, assets or liabilities of the Group. The class of shares held is ordinary unless otherwise stated.

19 於附屬公司之投資

下文僅載列主要影響本集團的業績、資 產或負債的附屬公司的詳情。除另有説 明,所持股份均為普通股。

	Place of incorporation	Particulars of issued registered	Effective perc equity attributa Compa 本公司版 權益實際習	able to the ny 馬佔	
Name of company	and business	and paid up capital 已發行註冊及	Direct	Indirect	Principal activity
公司名稱	註冊成立及業務地點	繳足資本的詳情	直接	間接	主要活動
Hongbo Mining [#]	PRC	RMB434,920,000	-	100%	Exploration, development, production and sale of crude oil
宏博礦業*	中國	人民幣434,920,000元			勘探、開發、生產及銷售原油
Productive Technologies (Shanghai) Limited (" PDT Shanghai ″) [≇]	PRC	United States dollars (" US\$ ") 20,000,000	-	100%	Manufacturing and sales of equipment for semiconductor and solar power
上海普達特半導體設備有限公司 (「 上海普達特 」)≇	中國	20,000,000美元 (「 美元 」)			半導體及太陽能的製造及銷售
Productive Technologies (Xuzhou) Limited (" PDT Xuzhou ") [#]	PRC	US\$30,000,000	-	100%	Manufacturing and sales of equipment for semiconductor and solar power
普達特半導體設備(徐州)有限公司 (「 徐州普達特 」)≇	中國	30,000,000美元			半導體及太陽能的製造及銷售
Think Excel Investments Limited (" Think Excel ")	the BVI	US\$1	100%	-	Investment holding
Think Excel Investments Limited ([Think Excel])	英屬處女群島	1美元			投資控股
Valuevale Investment Limited (" Valuevale ")	Hong Kong (" HK ")	HK\$100,000	100%	-	Investment holding
Valuevale Investment Limited ([Valuevale])	香港(「 香港 」)	100,000港元			投資控股

[#] The Company is established as a Limited Liability in the PRC.

During the year ended 31 March 2022, the Company lost control over the relevant activities of Weipin. Weipin and its subsidiaries ceased to be consolidated into the financial statements of the Company with effect from 21 June 2021 (see note 12). 該公司為於中國成立的有限責任公司。

於截至二零二二年三月三十一日止年 度,本公司對Weipin相關業務活動失去 控制權。自二零二一年六月二十一日 起,Weipin及其附屬公司不再綜合併入 本公司的財務報表(見附註12)。

(Expressed in Hong Kong dollars unless otherwise indicated)(除另有註明外,均以港元列示)

20 INTEREST IN ASSOCIATES

20 於聯營公司的權益

		At 31 March 2022 於二零二二年 三月三十一日 HK\$'000 千港元	At 31 March 2021 於二零二一年 三月三十一日 HK\$'000 千港元
JUSDA (Note) Weipin (Note 12)	準時達(附註) Weipin(附註12)	40,889 249,437 290,326	46,597

Note: On 25 September 2018, Valuevale, a wholly-owned subsidiary of the Company, entered into the agreement for JUSDA Supply Chain Management International CO., LTD. (準時達國際供應鏈管理有限公司) ("JUSDA") and the management team, in relation to the formation of JUSDA Energy Technology (Shanghai) Co Ltd. (準時達能源科技(上海)有限公司), which is engaged in liquefied natural gas logistics services. Pursuant to the above agreement, Valuevale agreed to contribute RMB78.0 million (in equivalent of HK\$85.0 million) to the investee. By 31 March 2022, Valuevale has completed its capital injections with amount of HK\$61.4 million.

21 FINANCIAL ASSETS AT FAIR VALUE THROUGH PROFIT OR LOSS

21 透過損益按公允價值列賬之金融 資產

附註: 於二零一八年九月二十五日,本公司全資附 屬公司Valuevale與準時達國際供應鏈管理有

圖公司[7] **华時達**])及管理團隊訂立協議,內 容有關成立準時達能源科技(上海)有限公司 以從事液化天然氣物流服務。根據上述協

議,Valuevale同意向被投資公司出資人民幣

78,000,000元(相當於85,000,000港元)。截 至二零二二年三月三十一日,Valuevale已完 成金額為61,400,000港元的注資。

		At 31 March 2022 於二零二二年 三月三十一日 HK\$'000 千港元	At 31 March 2021 於二零二一年 三月三十一日 HK\$'000 千港元
Non-current assets Stonehold investment (note (a)) JOVO investment (note (b)) Symbio Infrastructure investment (formerly known as GNL Quebec investment) (note (c)) ssLNG solution investment (note (d)) Fund investment (note (e))	非流動資產 Stonehold 投資(附註(a)) 九豐投資(附註(b)) Symbio Infrastructure 投資 (前稱GNL Quebec 投資) (附註(c)) ssLNG 解決方案投資(附註(d)) 基金投資(附註(e))	- - - 72,809	964,430 170,950 68,342 25,109 59,322
		72,809	1,288,153
Current assets Stonehold investment (note (a)) JOVO investment (note (b)) Bank financing products	流動資產 Stonehold投資(附註(a)) 九豐投資(附註(b)) 銀行理財產品	523,272 315,581 11,097 849,950	- 35,495 35,495

(Expressed in Hong Kong dollars unless otherwise indicated) (除另有註明外,均以港元列示)

21 FINANCIAL ASSETS AT FAIR VALUE THROUGH PROFIT OR LOSS (continued) Notes:

(a) On 14 August 2017 (local time in Houston, Texas, the U.S.), the Company and Think Excel, a wholly-owned subsidiary of the Company, entered into a credit agreement (the "Credit Agreement") with Stonehold Energy Corporation ("Stonehold"), pursuant to which, the Company and Think Excel have conditionally agreed to grant a Term Loan to Stonehold (the "Stonehold investment") for the purpose of financing the acquisition of certain oil and gas related assets (the "Target Assets") and the subsequent operations of such assets by Stonehold. On the same date, Stonehold entered into an acquisition agreement (the "Acquisition Agreement") with Stonegate Production Company, LLC (the "Stonegate"), pursuant to which, Stonegate has conditionally agreed to sell and Stonehold has conditionally agreed to purchase the Target Assets. Stonegate, as one of the nonoperators, held all the Target Assets which are unconventional shale oil and gas assets in the Eagle Ford core region in the U.S.

On 26 September 2017 (local time in Houston, Texas, the U.S.), the initial payment of the Term Loan with an amount of US\$165.0 million (approximately HK\$1,291.1 million) under the Credit Agreement was released to Stonehold and the acquisition of the Target Assets by Stonehold from Stonegate has also been consummated in accordance with the terms of the Acquisition Agreement, and a subsequent payment of the Term Loan with an amount of US\$5.0 million (approximately HK\$39.0 million) was released to Stonehold on 22 November 2017. Under the Credit agreement. the Company and Think Excel are entitled to interest on the principal amount of the Stonehold investment at a rate of 8% per annum (after the making of or the allocation of any applicable withholding tax). Think Excel are also entitled to additional interest at an amount equal to 92.5% of the remainder cash proceeds received or recovered by Stonehold in respect of any disposal of the Target Assets after deducting outstanding principals and interests pursuant to the Credit Agreement, as well as after deducting any sharing amount, fees, costs and expenses reasonably incurred by Stonehold with respect to such disposal, if applicable. The maturity date of the Stonehold investment is 10 years after the initial payment of the Stonehold investment.

In March 2022, the Group received and accepted a memorandum of understanding from Stonehold and was advised that Stonehold would undertake a process for the sale of Target Assets as soon as reasonably practicable.

(b) On 14 July 2017, Valuevale entered into a subscription agreement with Jiangxi Jovo Energy Company Limited ("JOVO"), pursuant to which Valuevale has conditionally agreed to subscribe for, and JOVO has conditionally agreed to allot and issue, shares of JOVO at a consideration of RMB100 million (equivalent to approximately HK\$115.2 million). The completion of the Subscription took place on 28 July 2017.

21 透過損益按公允價值列賬之金融 資產(續) Milt:

(a)

於二零一七年八月十四日(美國德克薩斯州休 斯頓當地時間),本公司及本公司全資附屬公 司Think Excel與Stonehold Energy Corporation (「Stonehold」)訂立信貸協議(「信貸協議」), 據此,本公司及Think Excel已有條件同意向 Stonehold授出定期貸款(「Stonehold投資」), 為Stonehold收購若干油氣相關資產(「目標資 產」)並於其後運營該等資產提供資金。同日, Stonehold與Stonegate Production Company, LLC(「Stonegate」)訂立收購協議(「收購協 議」),據此,Stonegate已有條件同意出售及 Stonehold已有條件同意收購目標資產。 Stonegate以非作業者身份持有在美國鷹灘核 心區域屬非常規頁岩油氣資產的所有目標資 產。

於二零一七年九月二十六日(美國德克薩斯 州休斯頓當地時間),信貸協議項下定期貸款 的 首 筆 付 款165,000,000美 元(約 1,291,100,000港元)已發放予Stonehold,而 Stonehold 亦已根據收購協議條款完成對 Stonegate目標資產的收購,且隨後於二零 39.000.000港元)的定期貸款已發放予 Stonehold。根據信貸協議,本公司及Think Excel 按年利率8%享有Stonehold 投資本金 額之利息(於作出或劃撥任何適用預扣税 後)。根據信貸協議,若Stonehold出售任何 目標資產,扣除未償還本金及利息以及扣除 Stonehold就相關出售合理產生的任何分佔 款項、費用、成本及開支(倘適用)後, Think Excel亦享有Stonehold所收取或收回的剩餘 現金所得款項92.5%的款項的額外利息。 Stonehold投資的到期日為支付Stonehold投 資首筆付款後滿10年當日。

於二零二二年三月,本集團收到及接納 Stonehold發出的一份諒解備忘錄,並獲告知 Stonehold將在合理切實可行情況下盡快出 售目標資產。

(b) 於二零一七年七月十四日,Valuevale與江西 九豐能源有限公司(「九豐」)訂立一份認購協 議,據此,Valuevale已有條件同意認購,而 九豐已有條件同意配發及發行九豐股份,代 價為人民幣100,000,000元(相當於約 115,200,000港元)。認購事項於二零一七年 七月二十八日完成。

(Expressed in Hong Kong dollars unless otherwise indicated) (除另有註明外,均以港元列示)

21 FINANCIAL ASSETS AT FAIR VALUE THROUGH PROFIT OR LOSS (continued)

Notes: (continued)

(b) (continued)

JOVO is a comprehensive clean energy service provider focusing on the mid-stream and terminal aspect of the gas industry. It offers a wide range of clean energy and related products, such as liquefied natural gas (LNG), liquefied petroleum gas (LPG) and methanol, and comprehensive solutions of international energy provision and integrated application.

On 25 May 2021, JOVO successfully completed its IPO and listed its shares on the Shanghai Stock Exchange.

(c) On 30 November 2017, Golden Libra Investment Limited ("Golden Libra"), a wholly-owned subsidiary of the Company, entered into an agreement of purchase and sale with an investment fund for purchasing its interests in Symbio Infrastructure Limited Partnership ("Symbio Infrastructure") (formerly known as "GNL Quebec") at the purchase price of US\$3.15 million (equivalent to approximately HK\$24,633,000). The completion of the acquisition took place on 7 February 2018.

On 26 July 2018, Golden Libra invested another US\$1 million (equivalent to approximately HK\$7,800,000) in Symbio Infrastructure to support ongoing development. On 30 December 2018, Golden Libra transferred Symbio Infrastructure investment to Valuevale.

Symbio Infrastructure, through its wholly-owned subsidiary Symbio Infrastructure Inc., is developing a state-of-the-art and low-carbon-emission LNG exporting terminal (the "**Terminal**") with a maximum nameplate liquefaction capacity of up to eleven million tons per annum.

However, on 21 July 2021, the Quebec Provincial government surprisingly announced that it would not approve environmental permits for the Terminal. On 7 February 2022, the Federal government also announced it would not approve the environmental permits for the Terminal.

- (d) On 15 July 2020, the Company entered into a subscription agreement with a small scale LNG solution provider ("ssLNG solution investment") at an aggregate subscription price of US\$3 million (approximately HK\$23.2 million). LNG solution provider aims to solve defining challenges in strategy, operation, sustainability and new business development for LNG industry clients across Asian Market. The Company existed the ssLNG solution investment during year ended 31 March 2022.
- (e) On 8 June 2020, Valuefort Investment Limited ("Valuefort"), a whollyowned subsidiary of the Company, and general partner of IDG Capital Project Fund II, L.P. entered into an subscription agreement for the admission of Valuefort as the subscriber into the Fund. Pursuant to the agreement, Valuefort proposed to make capital commitments of US\$20 million (equivalent to approximately HK\$155.05 million). As at 31 March 2022, the total capital contributed by Valuefort was US\$8.6 million (equivalent to approximately HK\$66.8 million).

21 透過損益按公允價值列賬之金融 資產(續)

附註:(續)

(b) (續)

九豐為一間專注於燃氣產業中游及終端領域 的綜合清潔能源服務提供商,提供廣泛的清 潔能源及相關產品,例如液化天然氣(LNG)、 液化石油氣(LPG)及甲醇,並為國際能源供 應及整體應用提供全面解決方案。

於二零二一年五月二十五日,九豐成功完成 其首次公開發行,其股份於上海證券交易所 上市。

(c) 於二零一七年十一月三十日,本公司全資附 屬 公 司Golden Libra Investment Limited (「Golden Libra」)與一項投資基金訂立買賣 協 議,以3,150,000美 元(相當於約 24,633,000港元)的購買價購入該基金於 Symbio Infrastructure Limited Partnership (「Symbio Infrastructure」)(前稱「GNL Quebec」)中的權益。收購事項於二零一八 年二月七日完成。

> 於二零一八年七月二十六日,Golden Libra 向Symbio Infrastructure追加投資1,000,000 美元(相當於約7,800,000港元)以支持項目 的持續發展。於二零一八年十二月三十日, Golden Libra已將Symbio Infrastructure投資 轉讓予Valuevale。

> Symbio Infrastructure 正透過其全資附屬公司Symbio Infrastructure Inc. 開發先進及低碳 排放的LNG出口站(「出口站」),其額定液化 產能最高達每年11,000,000噸。

> 然而,於二零二一年七月二十一日,魁北克 省政府宣佈不會批給出口站環境許可證。於 二零二二年二月七日,聯邦政府亦宣佈不會 批給出口站環境許可證。

- (d) 於二零二零年七月十五日,本公司與一家小型LNG解決方案供應商訂立認購協議 (「ssLNG解決方案投資」),總認購價為 3,000,000美元(約23,200,000港元)。LNG 解決方案供應商旨在為LNG行業客戶解決於 亞洲市場的戰略、運營、可持續性及新業務 發展中遇到的決定性挑戰。於截至二零二二 年三月三十一日止年度,本公司退出ssLNG 解決方案投資。
- (e) 於二零二零年六月八日,本公司全資附屬公司 Valuefort Investment Limited (「Valuefort」)與IDG Capital Project Fund II, L.P. 的普通合夥人訂立一項認購協議,以接納 Valuefort作為認購人加入該基金。根據協議,Valuefort 推認繳出資 20,000,000美元(相當於約155,050,000港元)。於二零二二年三月三十一日,Valuefort之注資總額為 8,600,000美元(相當於約66,800,000港元)。

(Expressed in Hong Kong dollars unless otherwise indicated) (除另有註明外,均以港元列示)

22 OTHER NON-CURRENT ASSETS

22 其他非流動資產

		At 31 March 2022 於二零二二年 三月三十一日 HK\$'000 千港元	At 31 March 2021 於二零二一年 三月三十一日 HK\$'000 千港元
Prepayments for construction in progress Performance deposit due from Yanchang Expenditures on public facilities Prepayment for mobility service Loans to employees Loans to a third party Others	在建工程之預付款 應收延長的履約按金 於公共設施的開支 出行服務之預付款 向僱員貸款 向一名第三方貸款 其他	4,207 6,727 11,657 - - - 993	3,156 6,455 13,177 1,039 4,600 5,000 205
		23,584	33,632

23 INVENTORIES

23 存貨

(a) Inventories in the consolidated statement of financial position comprise:

(a) 綜合財務狀況表所示的存貨包 括:

		At 31 March 2022 於二零二二年 三月三十一日 HK\$'000 千港元	At 31 March 2021 於二零二一年 三月三十一日 HK\$'000 千港元
Spare parts and consumables Finished goods	備件及易耗品 製成品	8,219 968 9,187	3,927 791 4,718

(Expressed in Hong Kong dollars unless otherwise indicated) (除另有註明外,均以港元列示)

(b) The analysis of the amount of inventories (b) 確認為開支並計入損益的存貨 recognised as an expense and included in profit 金額分析如下: or loss is as follows: **Continuing operations** 持續經營業務 Year ended 31 March 截至三月三十一日止年度 2022 2021 二零二二年 二零二一年 HK\$'000 HK\$'000 千港元 千港元 Carrying amount of inventories sold 出售存貨的賬面數額 97,156 79,521

24 TRADE AND OTHER RECEIVABLES

23 INVENTORIES (continued)

24 應收賬款及其他應收款項

23 存貨(續)

		At 31 March 2022 於二零二二年 三月三十一日 HK\$'000 千港元	At 31 March 2021 於二零二一年 三月三十一日 HK\$'000 千港元
Trade receivables, net of allowance for doubtful debts Bills receivable	應收賬款(扣除呆賬撥備) 應收票據	10,845 8,878	54,648 24,965
Other receivables	其他應收款項	42,365	98,616

All of the trade and other receivables are expected to be 一年內收回或確認為開支。 recovered or recognised as expense within one year.

所有應收賬款及其他應收款項預期將於

(Expressed in Hong Kong dollars unless otherwise indicated)(除另有註明外,均以港元列示)

24 TRADE AND OTHER RECEIVABLES (continued) Aging analysis

As of the end of the reporting period, the aging analysis of trade receivables, based on the invoice date (or date of revenue recognition, if earlier) and net of allowance for doubtful debts, is as follows:

24 應收賬款及其他應收款項(續)

賬齡分析

截至報告期末,根據發票日期(或確認收 益日期,倘更早)及扣除呆賬撥備的應收 賬款賬齡分析如下:

		At 31 March 2022 於二零二二年 三月三十一日 HK\$'000 千港元	At 31 March 2021 於二零二一年 三月三十一日 HK\$'000 千港元
Within 1 month 1 to 6 months	1個月內 1至6個月	10,845 _ 210,845	51,216 3,432 54,648

Further details on the Group's credit policy and credit risk arising from trade receivables are set out in note 34(a).

有關本集團信貸政策及應收賬款產生之 信貸風險的進一步詳情載於附註34(a)。

25 CASH AND CASH EQUIVALENTS AND OTHER CASH FLOW INFORMATION

(a) Cash and cash equivalents comprise:

25 現金及現金等值物及其他現金流 量資料

(a) 現金及現金等值物包括:

		At 31 March 2022 於二零二二年 三月三十一日 HK\$'000 千港元	At 31 March 2021 於二零二一年 三月三十一日 HK\$'000 千港元
Cash at bank and on hand Time deposits with maturities within three months	銀行及手頭現金 到期日為三個月以內的定期存款	306,511 239,256	473,005 510,787
		545,767	983,792

(Expressed in Hong Kong dollars unless otherwise indicated) (除另有註明外,均以港元列示)

25 CASH AND CASH EQUIVALENTS AND OTHER CASH FLOW INFORMATION (continued)

25 現金及現金等值物及其他現金流

量資料(續)

- (b) Reconciliation of loss before taxation to cash generated from operations:
- (b) 除税前虧損與經營業務產生之 現金的對賬:

		Note 附註	2022 二零二二年 HK\$′000 千港元	2021 二零二一年 HK\$'000 千港元
Loss before taxations, including	包括已終止經營業務的	111 #1	17870	1/1/0
discontinued operation	除税前虧損		(430,488)	(464,389)
Adjustments for:	經調整:			
Depreciation of property, plant and equipment	物業、廠房及設備折舊	8(c)	52,798	46,390
Depreciation of right-of-use assets	使用權資產折舊	8(c)	4,930	6,834
Amortisation of intangible assets	無形資產攤銷	8(c)	23,665	86,775
Amortisation of other	其他非流動資產攤銷			
non-current assets	+6 11	8(c)	2,099	2,897
Dry holes	乾井	7	-	13,321
Impairment loss of trade and other receivables	應收賬款及其他應收款項 之減值虧損		50,839	13,550
Net financial costs	~~~~~~~~~~~~~~~~~~~~~~~~~~~~~~~~~~~~~		3,154	6,567
Net realised and unrealised losses	透過損益按公允價值列賬的		0,104	0,007
on financial assets at FVTPL and	金融資產及衍生金融工具			
derivative financial instruments	的已變現及未變現虧損			
	淨額	4(a)	306,736	290,262
Share of losses of associates	應佔聯營公司虧損	4(a)	21,904	7,334
Net loss on disposal of property,	出售物業、廠房及			
plant and equipment	設備淨虧損	5	49	2
Net gain on lease modification	租賃修訂淨收益	5	(295)	(56)
Net gain on debt waiver	債務豁免淨收益	5	-	(1,910)
Gains on disposal of subsidiaries	出售附屬公司之收益		-	(19)
Net gain on deemed disposal of	視作出售Weipin之淨收益	10	(04.040)	
Weipin	以股權結算並以股份為	12	(91,246)	-
Equity settled share-based transaction	以版權結算並以版[[]為 基礎的交易		34,691	
liansaction	至啶时又勿		54,051	-
Changes in working capital:	營運資金變動:			
(Increase)/decrease in inventories	存貨(增加)/減少		(4,469)	1,774
Increase in trade and other	應收賬款及其他應收款項			
receivables	增加		(42,355)	(96,520)
(Decrease)/increase in trade and	應付賬款及其他應付款項			
other payables	(減少)/增加		(25,913)	170,087
	<u>////////////////////////////////////</u>			
Cash (used in)/generated from	經營業務(使用)/產生之現金		(02.004)	00.000
operations			(93,901)	82,899

(Expressed in Hong Kong dollars unless otherwise indicated) (除另有註明外,均以港元列示)

25 CASH AND CASH EQUIVALENTS AND OTHER CASH FLOW INFORMATION (continued)

- 25 現金及現金等值物及其他現金流 量資料(續)
- (c) Reconciliation of liabilities arising from financing activities
- (c) 融資活動產生之負債對賬

		Note 附註	Bank and other borrowings 銀行及 其他借款 HK\$'000 千港元 (Note 27) (附註27)	Convertible bond 可換股債券 HK\$'000 千港元 (Note 30) (附註30)	Interest payable 應付利息 HK\$'000 千港元 (Note 26) (附註26)	Lease liabilities 租賃負債 HK\$'000 千港元 (Note 29) (附註29)	Total 總計 HK\$'000 千港元
At 1 April 2021	於二零二一年四月一日		23,664	36,145	10,568	9,353	79,730
Changes from financing cash flows:	融資現金流量變動:						
Proceeds from bank borrowings Bank and other borrowings repaid Interest paid Capital element of lease rentals paid Interest element of lease rentals paid	來自銀行借款之所得款項 償還銀行及其他借款 已付利息 已付租賃租金的資本部分 已付租賃租金的利息部分		7,276 (24,253) - - -	- - -	- (1,170) - -	- - (3,998) (484)	7,276 (24,253) (1,170) (3,998) (484)
Total changes from financing cash flows	融資現金流量變動總額		(16,977)	-	(1,170)	(4,482)	(22,629)
Exchange adjustments	匯兑調整		711		90	346	1,147
Other changes:	其他變動:						
Net increase in lease liabilities during the year Interest expenses Interest payable Conversion of convertible bond Decrease in lease liabilities from deemed disposal of Weipin	年內租賃負債增加淨額 利息開支 應付利息 轉換可換股債券 視作出售Weipin導致 租賃負債減少	8(a) 30 12		- 3,793 (373) (39,565) -	- 583 373 -	12,358 483 - - (8,278)	12,358 4,859 - (39,565) (8,278)
Total other changes	其他變動總額			(36,145)	956	4,564	(30,626)
At 31 March 2022	於二零二二年三月三十一日		7,398	-	10,444	9,780	27,622

(Expressed in Hong Kong dollars unless otherwise indicated) (除另有註明外,均以港元列示)

25 CASH AND CASH EQUIVALENTS AND OTHER CASH FLOW INFORMATION (continued)

25 現金及現金等值物及其他現金流

量資料(續)

- (c) Reconciliation of liabilities arising from financing activities (continued)
- (c) 融資活動產生之負債對賬(續)

		Note 附註	Bank and other borrowings 銀行及 其他借款 HK\$'000 千港元	Convertible bond 可換股債券 HK\$'000 千港元 (Note 29) (附註29)	Interest payable 應付利息 HK\$'000 千港元 (Note 26) (附註26)	Lease liabilities 租賃負債 HK\$'000 千港元 (Note 28) (附註28)	Total 總計 HK\$'000 千港元
At 1 April 2020	於二零二零年四月一日		77,543	50,018	9,711	13,667	150,939
Changes from financing cash flows:	融資現金流量變動:						
Proceeds from bank borrowings Bank and other borrowings repaid Interest paid Capital element of lease rentals paid Interest element of lease rentals paid	來自銀行借款之所得款項 償還銀行及其他借款 已付利息 已付租賃租金的資本部分 已付租賃租金的利息部分		23,046 (77,538) _ _ _	- - -	- (2,061) - -	_ (6,220) (570)	23,046 (77,538) (2,061) (6,220) (570)
Total changes from financing cash flows	融資現金流量變動總額		(54,492)	_	(2,061)	(6,790)	(63,343)
Exchange adjustments	匯兑調整		613	-	1,071	814	2,498
Other changes:	其他變動:						
Net increase in lease liabilities during the year Interest expenses Interest payable	年內租賃負債增加淨額 利息開支 應付利息	8(a)	- - -	- 4,704 (600)	- 1,247 600	1,092 570 –	1,092 6,521 -
Conversion of convertible bond Total other changes	轉換可換股債券 其他變動總額			(17,977)	- 1,847	- 1,662	(17,977)
At 31 March 2021	於二零二一年三月三十一日		23,664	36,145	10,568	9,353	79,730

(Expressed in Hong Kong dollars unless otherwise indicated)(除另有註明外,均以港元列示)

25 CASH AND CASH EQUIVALENTS AND OTHER CASH FLOW INFORMATION (continued)

25 現金及現金等值物及其他現金流

(d) Total cash outflow for leases

量資料(續) (d) 租賃現金流出總額

		2022 二零二二年 HK\$′000 千港元	2021 二零二一年 HK\$'000 千港元
Within operating cash flows Within financing cash flows	經營現金流量內 融資現金流量內	139 4,482	988 6,790
		4,621	7,778

These amounts relate to the following:

該等金額與以下項目有關:

		2022 二零二二年 HK\$′000 千港元	2021 二零二一年 HK\$'000 千港元
Lease rentals paid	已付租賃租金	4,621	7,778

26 TRADE AND OTHER PAYABLES

26 應付賬款及其他應付款項

		At 31 March 2022 於二零二二年 三月三十一日 HK\$'000 千港元	At 31 March 2021 於二零二一年 三月三十一日 HK\$'000 千港元
Trade payables Taxes other than income tax payable Income tax payable Payable due to Yanchang Interest payable Others	應付賬款 除應付所得税以外的税項 應付所得税 應付延長之款項 應付利息 其他	39,993 28,401 15,393 60,989 10,444 9,939 165,159	207,463 20,849 1,524 65,346 10,568 20,872 326,622

(Expressed in Hong Kong dollars unless otherwise indicated) (除另有註明外,均以港元列示)

26 TRADE AND OTHER PAYABLES (continued)

All of the trade and other payables are expected to be settled within one year or are repayable on demand.

As of the end of the reporting period, the ageing analysis of trade payables, based on the invoice date (or date of recognition, if earlier), is as follows:

26 應付賬款及其他應付款項(續)

所有應付賬款及其他應付款項預期於一 年內結清或須按要求償還。

截至報告期末,根據發票日期(或確認日 期,倘更早)應付賬款賬齡分析如下:

		At 31 March 2022 於二零二二年 三月三十一日 HK\$'000 千港元	At 31 March 2021 於二零二一年 三月三十一日 HK\$'000 千港元
Within 1 year Over 1 year but within 2 years Over 2 years but within 3 years Over 3 years	一年內 一年以上但二年內 二年以上但三年內 三年以上	20,944 4,706 5,931 8,412 39,993	178,599 15,341 3,376 10,147 207,463

27 BANK AND OTHER BORROWINGS

On 28 August 2020, Hongbo Mining entered into a mortgage loan contract with Dongwuzhumuqin Rural Commercial bank ("**Loan Contract**"), pursuant to which, Hongbo Mining, as the borrower, obtained a credit amount of RMB20.0 million (approximately HK\$22.2 million), with interest rate at floating rate of Loan Prime Rate ("**LPR**") 3.85% +2.03% per annum. Each drawdown under the Loan Contract was repayable within one year and was secured by land and buildings with an aggregate carrying value of HK\$94,353,000 at 31 March 2022.

During the year ended 31 March 2021, Hongbo Mining made drawdown with total amount of RMB20.0 million (approximately HK\$22.9 million) under the Loan Contract and repaid the loans during the year ended 31 March 2022.

During the year ended 31 March 2022, Hongbo Mining made the drawdown with an amount of RMB6.0 million (approximately HK\$7.3 million) under the Loan Contract.

27 銀行及其他借款

於二零二零年八月二十八日,宏博礦業 與東烏珠穆沁旗農村商業銀行訂立按揭 貸款合約(「**貸款合約**」),據此,宏博礦 業作為借款人取得信貸金額人民幣 20,000,000元(約22,200,000港元),按 貸款最優惠利率(「**貸款最優惠利率**」) 3.85%加每年2.03%的浮動利率計息。 根據貸款合約,每筆提款須於一年內償 還,並由於二零二二年三月三十一日賬 面總值為94,353,000港元的土地及樓宇 作抵押。

截至二零二一年三月三十一日止年度, 宏博礦業根據貸款合約合共提取人民幣 20,000,000元(約22,900,000港元),並 已於截至二零二二年三月三十一日止年 度償還該等貸款。

截至二零二二年三月三十一日止年度, 宏博礦業根據貸款合約提取人民幣 6,000,000元(約7,300,000港元)。

(Expressed in Hong Kong dollars unless otherwise indicated) (除另有註明外,均以港元列示)

28 EQUITY SETTLED SHARE-BASED TRANSACTIONS

The Company adopted a share award scheme on 6 August 2021 whereby the directors were authorised, at their discretion, to select any eligible participant (other than any excluded participant) for participation in the share award scheme. On 7 October 2021 and 14 January 2022, the Company granted 60,120,000 and 17,379,000 award shares to 10 employees and 15 employees of the Company and its subsidiaries, respectively, without compensation, pursuant to the share award scheme.

The 60,120,000 awarded shares have been held on trust for the grantees by the trustee which shall transfer the award shares to the grantees in tranches as follows: (i) the first tranche totalling 25,050,000 awarded shares were vested immediately following the date of grant, which are subject to a lock-up period and will be equally released in five tranches from 2022 to 2026; and (ii) the remaining 35,070,000 awarded shares shall be vested in five equal tranches immediately following each anniversary of the date of grant from 2022 to 2026. The vesting of the awarded shares is subject to the satisfaction of non-market and service period conditions specified by the Board or the administration committee in the award notice issued to each of the respective grantees.

The 17,379,000 awarded shares have been held on trust for the grantees by the trustee which shall transfer the awarded shares to the grantees in three tranches as follows: (i) 30% shall be vested immediately following the first anniversary of the date of grant; (ii) 30% shall be vested immediately following the second anniversary of the date of grant; and (iii) the remaining 40% shall be vested immediately following the third anniversary of the date of grant. The vesting of the awarded shares is subject to the satisfaction of non-market and service period conditions specified by the Board or the administration committee in the award notice issued to each of the respective grantees.

28 以股權結算並以股份為基礎的交易。

本公司設有一項於二零二一年八月六日 採納的股份獎勵計劃,據此,董事獲授 權可酌情選擇任何合資格參與者(不包括 任何除外參與者)參與股份獎勵計劃。於 二零二一年十月七日及二零二二年一月 十四日,本公司根據股份獎勵計劃分別 向本公司及其附屬公司的10名僱員及15 名僱員無償授予60,120,000股獎勵股份 及17,379,000股獎勵股份。

60,120,000股獎勵股份由受託人以信託 形式代承授人持有,並將按以下方式分 批轉讓予承授人:(i)第一批合共 25,050,000股獎勵股份已於緊隨授出日 期後歸屬(受限售期所規限,分五批於二 零二二年至二零二六年等額解除限售); 及(ii)餘下35,070,000股獎勵股份將分五 批於二零二二年至二零二六年各年緊隨 授出日期週年日後等額歸屬。獎勵股份 的歸屬須待董事會或管理委員會向各有 關承授人發出的獎勵通知中訂明的非市 場及服務期限條件達成後,方可作實。

17,379,000股獎勵股份由受託人以信託 方式代承授人持有,並將按以下方式分 三批轉讓獎勵股份予承授人:(i)30%將 於緊隨授出日期首週年後歸屬:(ii)30% 將於緊隨授出日期第二週年後歸屬:及 (iii)餘下40%將於緊隨授出日期第三週年 後歸屬。獎勵股份的歸屬須待董事會或 管理委員會向各有關承授人發出的獎勵 通知中訂明的非市場及服務期限條件達 成後,方可作實。

(Expressed in Hong Kong dollars unless otherwise indicated)(除另有註明外,均以港元列示)

28 EQUITY SETTLED SHARE-BASED TRANSACTIONS (continued)

In connection with the implementation of the share award scheme of the Company, the Company has consolidated a structured entity ("Share Scheme Trust") and its particulars are as follows:

28 以股權結算並以股份為基礎的交 易(續)

關於實施本公司的股份獎勵計劃,本公 司已綜合入賬一個結構化實體(「股份計 **劃信託**」),其詳情如下:

Structured entity 結構化實體	Principal activities 主要業務
Share Scheme Trust	Administering and holding the Company's shares acquired for the Share Award Scheme which is set up for the benefits of eligible participants of the scheme
股份計劃信託	管理及持有就股份獎勵計劃(為該計劃合資格參與者的利益而設立) 所購買的本公司股份

The awarded shares granted on 7 October 2021 and 14 January 2022 were valued at HK\$0.99 and HK\$1.10 per share, respectively, which was the market price of the ordinary share at the date of grant.

於二零二一年十月七日及二零二二年一 月十四日授出的獎勵股份價值分別為每 股0.99港元及1.10港元,此乃於授出日 期的普通股市價。

The details of the movements of the outstanding awarded shares were set out below:

尚未行使獎勵股份的變動詳情載列如下:

		Year ended 31 March 2022 截至 二零二二年 三月三十一日 止年度 '000 千股
Outstanding at 1 April 2021 Granted during the year Exercised during the year Forfeited during the year	於二零二一年四月一日尚未行使 年內授出 年內行使 年內沒收	- 77,499 (25,025) (60)
Outstanding at 31 March 2022	於二零二二年三月三十一日尚未行使	52,414

(Expressed in Hong Kong dollars unless otherwise indicated)(除另有註明外,均以港元列示)

29 LEASE LIABILITIES

At 31 March 2022, the lease liabilities were repayable as follows:

29 租賃負債

賃負債如下:

於二零二二年三月三十一日,應付的租

30 CONVERTIBLE BOND

30 可換股債券

		Liability component 負債部分 HK\$'000 千港元	Equity component 權益部分 HK\$'000 千港元	Total 總計 HK\$'000 千港元
At 1 Amril 2020		E0.019	96 110	106 107
At 1 April 2020 Interest expenses	於二零二零年四月一日 利息開支	50,018 4,704	86,119	136,137 4,704
Interest payable	應付利息	(600)	_	(600)
Conversion of convertible bond	轉換可換股債券(附註(f))	(000)		(000)
(note (f))		(17,977)	(28,707)	(46,684)
At 31 March 2021	於二零二一年三月三十一日	36,145	57,412	93,557
Interest expenses	利息開支	3,793	_	3,793
Interest payable	應付利息	(373)	_	(373)
Conversion of convertible bond	轉換可換股債券(附註(g))			
(note (g))	-	(39,565)	(57,412)	(96,977)
At 31 March 2022	於二零二二年三月三十一日	_	_	_

³¹ March 2022 31 March 2021 二零二一年 二零二二年 三月三十一日 三月三十一日 HK\$'000 HK\$'000 千港元 Within 1 year 一年內 4,834 5,189 After 1 year but within 2 years 一年後但兩年內 2,941 3,318 After 2 years but within 5 years 兩年後但五年內 1,820 846 After 5 years 五年後 185 _ 4,946 4,164 9,780 9,353

(Expressed in Hong Kong dollars unless otherwise indicated) (除另有註明外,均以港元列示)

30 CONVERTIBLE BOND (continued)

Notes:

(a) As at 29 July 2016, the convertible bonds originally had total nominal value of HK\$120,000,000 and interest at 1% per annum which were payable half year in arrears. The convertible bonds were convertible into the Company's ordinary shares at a conversion price of HK\$0.0672 per share at any time before 30 April 2018.

The convertible bonds have been accounted for as compound financial instruments containing an equity component and a liability component. The liability component was initially measured at fair value of HK\$114,208,000 at discount rate of 4.12% per annum and carried at amortised cost.

(b) On 15 August 2017, the Company entered into a deed of amendment with Titan Gas, one holder of the convertible bond, to further extend the maturity date of the convertible bond with nominal value of HK\$96,832,526 from 30 April 2018 to 30 April 2022, and to remove certain adjustment events to the conversion price.

The modification resulted in the extinguishment of the financial liability of the convertible bond and the recognition of new financial liability and equity component. The fair value of the new financial liability regarding the convertible bond revised portion immediately following the modification was approximately HK\$63,421,000. The fair value of the liability component was determined by discounted cash flows over the remaining terms of the convertible bonds at an effective interest rate of 10.88% per annum.

- (c) On 25 September 2017, Tanisca Investments Limited, another holder of the convertible bond, exercised the conversion rights to convert all the convertible bond held with the nominal value of HK\$23,167,474 into 344,754,077 ordinary shares.
- (d) On 22 August 2018, Titan Gas transferred parts of the convertible bonds with the nominal value of HK\$16,832,526 to three entities.
- (e) On 18 October 2018 and 17 December 2018, convertible bond holders exercised the conversion rights to convert their convertible bond with the nominal value of HK\$18,432,526 and HK\$18,400,000 into 274,293,540 and 273,809,523 ordinary shares, respectively.
- (f) On 9 March 2021, Titan Gas transferred part of the convertible bond with the nominal value of HK\$6,048,000 to another entity. On 11 March 2021, Titan Gas and the other convertible bond holder exercised the conversion rights to convert their convertible bonds with the nominal value of HK\$13,952,000 and HK\$6,048,000 into 207,619,047 and 90,000,000 ordinary shares, respectively. At 31 March 2021, the remaining convertible bond with the nominal value of HK\$40,000,000 was solely held by Titan Gas.
- (g) On 24 February 2022, Titan Gas made an in-kind distribution of part of the convertible bond with the nominal value of HK\$16,930,766 to another entity. On 18 March 2022, certain bond holders exercised the conversion rights to convert the convertible bond with the nominal value of HK\$40,000,000 into 595,238,095 ordinary shares. At 31 March 2022, there was no outstanding convertible bond in issue.

30 可換股債券(續)

附註:

(a) 於二零一六年七月二十九日,可換股債券的 初始總面值為120,000,000港元,按年利率 1%計息且應每半年支付利息。可換股債券 可於二零一八年四月三十日之前的任何時間 內,按轉換價每股0.0672港元轉換為本公司 之普通股。

> 可換股債券已入賬列為含權益部分及負債部 分的複合金融工具。負債部分初始以每年 4.12%貼現率按公允價值114,208,000港元 進行計量,並按攤銷成本列賬。

(b) 於二零一七年八月十五日,本公司與其中一 名可換股債券持有人Titan Gas訂立修訂契 據,以進一步將面值為96,832,526港元的可 換股債券的到期日從二零一八年四月三十日 延長至二零二二年四月三十日,並撤銷對換 股價的若干調整事件。

> 該修訂導致可換股債券金融負債之清償並確 認新金融負債及權益部分。就可換股債券經 修訂部分而言,新金融負債緊隨修訂後之公 允價值約為63,421,000港元。負債部分之公 允價值乃按照於可換股債券剩餘期間按每年 10.88%實際利率的貼現現金流量釐定。

- (c) 於二零一七年九月二十五日,另一名可換股 債券持有人Tanisca Investments Limited已 行使轉換權,將所持有面值為23,167,474港 元的所有可換股債券轉換為344,754,077股 普通股。
- (d) 於二零一八年八月二十二日, Titan Gas 將部 分可換股債券轉讓予三家實體,轉讓部分之 面值為16,832,526港元。
- (e) 於二零一八年十月十八日及二零一八年十二 月十七日,可換股債券持有人行使轉換權將 其面值為18,432,526港元及18,400,000港元 的可換股債券分別轉換為274,293,540股及 273,809,523股普通股。
- (f) 於二零二一年三月九日,Titan Gas將部分可 換股債券轉讓予另一家實體,轉讓部分之面 值為6,048,000港元。於二零二一年三月十一 日,Titan Gas及其他可換股債券持有人行使 轉換權將其面值為13,952,000港元及 6,048,000港元的可換股債券分別轉換為 207,619,047股及90,000,000股普通股。於 二零二一年三月三十一日,面值40,000,000 港元的剩餘可換股債券全部由Titan Gas持有。
- (g) 於二零二二年二月二十四日, Titan Gas 實物 分派部分可換股債券予另一家實體,轉讓部 分之面值為16,930,766港元。於二零二二年 三月十八日,若干債券持有人行使轉換權將 面值為40,000,000港元的可換股債券轉換為 595,238,095股普通股。於二零二二年三月 三十一日,概無已發行可換股債券。

(Expressed in Hong Kong dollars unless otherwise indicated)(除另有註明外,均以港元列示)

31 INCOME TAX IN THE CONSOLIDATED STATEMENT OF FINANCIAL POSITION

31 綜合財務狀況表之所得稅

(a) Current taxation in the consolidated statement of financial position represents:

(a) 綜合財務狀況表內之即期税項 指:

			d 31 March 十一日止年度
		2022 二零二二年 HK\$′000	2021 二零二一年 HK\$'000
		千港元	千港元
At the beginning of the reporting perio		1,524	1,410
Provision for the year Exchange adjustments	年度撥備 匯兑調整	14,501 (632)	- 114
At the end of the reporting period	於報告期末	15,393	1,524

(b) Deferred tax assets and liabilities recognised:

(i) Movement of each component of deferred tax assets and liabilities

The components of deferred tax (assets)/liabilities recognised in the statement of financial position and the movements during the year are as follows:

- (b) 確認遞延税項資產及負債:
 - (i) 遞延税項資產及負債的各組 成部分的變動 於財務狀況表內確認的遞延 税項(資產)/負債組成部分 及年內變動如下:

		Note 附註	Provision for assets retirement obligation 就資產退廢 義務撥備 HK\$°000 千港元	Property, plant and equipment 物葉・廠房 及設備 HK\$'000 千港元	Intangible assets 無形資產 HK\$'000 千港元	Accruals 應計款項 HK\$'000 千港元	Credit loss allowance 信貸 虧損撥備 HK\$`000 千港元	Accumulated tax losses 累計 税項虧損 HK\$*000 千港元	Fair value adjustment on business combination 業務合併之 公允價值調整 HKS'000 千港元	Total 總計 HK\$'000 千港元
Deferred tax arising from:	遞延税項來自:									
At 1 April 2020	於二零二零年四月一日		(5,040)	47,456	9	(10,564)	(446)	(2,473)	88,344	117,286
(Credited)/charged to profit or loss	(計入損益)/於損益扣除		(635)	1,044	(11)	94	(3,673)	(3,792)	(21,040)	(28,013)
Exchange adjustments	匯兑調整		(431)	3,884	-	(853)	(163)	(332)	6,434	8,539
At 31 March 2021	於二零二一年三月三十一日		(6,106)	52,384	(2)	(11,323)	(4,282)	(6,597)	73,738	97,812
(Credited)/charged to profit or loss	(計入損益)/於損益扣除		(701)	(4,681)	(12)	(1,229)	(1,099)	(5,684)	(5,529)	(18,935)
Deemed disposal of Weipin	視作出售Weipin	12	-	-	-	-	4,658	12,384	(69,371)	(52,329)
Exchange adjustments	匯兑調整		(269)	2,129	-	(498)	(88)	(103)	1,162	2,333
At 31 March 2022	於二零二二年三月三十一日		(7,076)	49,832	(14)	(13,050)	(811)	-	-	28,881

(Expressed in Hong Kong dollars unless otherwise indicated)(除另有註明外,均以港元列示)

31 INCOME TAX IN THE CONSOLIDATED STATEMENT OF FINANCIAL POSITION

(continued)

- (b) Deferred tax assets and liabilities recognised: (continued)
 - (ii) Reconciliation to the consolidated statement of financial position

31 綜合財務狀況表之所得稅(續)

(b) 確認遞延税項資產及負債: (續)

(ii) 綜合財務狀況表之對賬

	31 March 2022 二零二二年 三月三十一日 HK\$′000 千港元	31 March 2021 二零二一年 三月三十一日 HK\$'000 千港元
Net deferred tax asset recognised in 於綜合財務狀況表中確認 the consolidated statement of 的遞延税項資產淨額 financial position Net deferred tax liability recognised 於綜合財務狀況表中確認 in the consolidated statement of 的遞延税項負債淨額	-	(10,101)
financial position	28,881	107,913
	28,881	97,812

(c) Deferred tax assets not recognised

In accordance with the accounting policy set out in note 2(v), the Company and its subsidiaries have not recognized deferred tax assets in respect of cumulative tax losses amounting to HK\$140,684,260 (2021: HK\$100,879,000) by 31 March 2022, as it was not probable that future taxable profits against which the losses can be utilised will be available in the relevant tax jurisdiction of the Company and its subsidiaries.

The unutilised tax losses in the PRC established entities will expire in five years after the tax losses generated under current tax legislation. The tax losses in those Hong Kong incorporated companies can be utilised to offset any future taxable profits under current tax legislation.

(c) 未確認遞延税項資產

根據附註2(v)所載會計政策,本公 司及其附屬公司並無就截至二零 二二年三月三十一日的累計税項虧 損140,684,260港元(二零二一年: 100,879,000港元)確認遞延税項資 產,乃由於在本公司及其附屬公司 的相關税務管轄區產生使用可抵銷 虧損的未來應課税溢利可能性較 小。

中國成立的實體的未動用税項虧損 將於現行税法下產生的税項虧損後 五年內屆滿。香港註冊成立的公司 的税項虧損可用以抵銷現行税法下 的任何未來應課税溢利。

(Expressed in Hong Kong dollars unless otherwise indicated)(除另有註明外,均以港元列示)

32 PROVISIONS

The amount represents provision for future dismantlement costs of oil and gas properties. Movements of provision during the reporting period are set out as follows:

32 撥備

該款項指油氣資產未來拆除成本撥備。 報告期間撥備變動載列如下:

		Assets retirement obligations 資產退廢義務 HK\$'000 千港元
At 1 April 2020	於二零二零年四月一日	51,872
Reassessment	重估	(1,474)
Accretion expense	遞增開支	2,539
Exchange adjustments	匯兑調整	4,243
At 31 March 2021	於二零二一年三月三十一日	57,180
Reassessment	重估	4,598
Accretion expense	遞增開支	2,802
Exchange adjustments	匯兑調整	2,533
At 31 March 2022	於二零二二年三月三十一日	67,113

(Expressed in Hong Kong dollars unless otherwise indicated)(除另有註明外,均以港元列示)

33 CAPITAL, RESERVES AND DIVIDENDS

(a) Movements in components of equity

The reconciliation between the opening and closing balances of each component of the Company's consolidated equity is set out in the consolidated statement of changes in equity. Details of the changes in the Company's individual components of equity between the beginning and the end of the year are set out below:

33 資本、儲備及股息

(a) 權益部分變動

本公司綜合權益的各部分期初及期 末結餘間對賬載列於綜合權益變動 表。本公司於年初與年末之間個別 權益部分的變動詳情載列如下:

Balance at 1 April 2020	於二零二零年四月一日	Share capital 股本 HK\$'000 千港元 (note 33(c)) (附註 33(c))	Treasury shares 庫存股份 HK\$'000 千港元	Share premium 股份溢價 HK\$'000 千港元 (note 33(d)(i)) (附註33(d)(i))	Other reserve 其他儲備 HK\$'000 千港元 (note 33(d)(v)) (附註33(d)(v))	Accumulated losses 累計虧損 HK\$'000 千港元	Total equity 權益總額 HK\$'000 千港元
	之結餘	65,959	(680)	4,235,186	150,517	(738,789)	3,712,193
Changes in equity for the year ended 31 March 2021: Total comprehensive income	截至二零二一年 三月三十一日止年度 之權益變動: 年度全面收益總額						
for the year		-	-	-	-	(8,140)	(8,140)
Conversion of convertible bond	轉換可換股債券	2,976	-	43,707	(28,707)	-	17,976
Purchase of own shares	購回自身股份	(18)	680	(1,317)	-	-	(655)
Balance at 31 March 2021	於二零二一年 三月三十一日之結餘	68,917	-	4,277,576	121,810	(746,929)	3,721,374
Changes in equity for the year ended 31 March 2022: Total comprehensive income	 截至二零二二年 三月三十一日止年度 之權益變動: 年度全面收益總額 						
for the year		_	_	_	_	(818,578)	(818,578)
Conversion of convertible bond	轉換可換股債券	5,952	-	91,026	(57,414)		39,564
Issuance of shares	發行股份	775	(775)	-	-	-	-
Equity settled share-based	以股權結算並以股份						
transaction	為基礎的交易	-	250	-	34,441	-	34,691
Balance at 31 March 2022	於二零二二年						
	三月三十一日之結餘	75,644	(525)	4,368,602	98,837	(1,565,507)	2,977,051

(Expressed in Hong Kong dollars unless otherwise indicated)(除另有註明外,均以港元列示)

33 CAPITAL, RESERVES AND DIVIDENDS

(continued)

(b) Dividends

No dividends were paid, declared or proposed during the year ended 31 March 2022 and 2021.

33 資本、儲備及股息(續)

(c) 股本

(b) 股息 截至二零二二年及二零二一年三月 三十一日止年度,概無派付、宣派 或建議股息。

(c) Share capital

		Ordinary shares 普通股		Preferred shares 優先股		Tot 總	
		Number	Nominal	Number	Nominal	Number	Nominal
		of shares	value	of shares	value	of shares	value
		股數	面值	股數	面值	股數	面值
		'000	HK\$'000	'000	HK\$'000	'000	HK\$'000
		千股	千港元	千股	千港元	千股	千港元
Shares of HK\$0.01 each	每股面值0.01港元之股份						
Authorised:	法定:						
At 1 April 2020, 31 March 2021	於二零二零年四月一日、						
and 31 March 2022	二零二一年三月三十一日及						
	二零二二年三月三十一日	11,000,000	110,000	5,000,000	50,000	16,000,000	160,000
Issued, paid or payable:	已發行、已付或應付:						
At 1 April 2020	於二零二零年四月一日	6,594,867	65,959	-	-	6,594,867	65,959
Purchase of own shares (note)	購回自身股份(附註)	(776)	(18)	-	-	(776)	(18)
Conversion of convertible bond	轉換可換股債券	297,619	2,976	-	-	297,619	2,976
At 31 March 2021	於二零二一年三月三十一日	6,891,710	68,917	_	_	6,891,710	68,917
Issuance of shares	發行股份	77,499	775	_	_	77,499	775
Conversion of convertible bond	轉換可換股債券	595,238	5,952	-	-	595,238	5,952
At 31 March 2022	於二零二二年三月三十一日	7,564,447	75,644	-	-	7,564,447	75,644

(Expressed in Hong Kong dollars unless otherwise indicated) (除另有註明外,均以港元列示)

33 CAPITAL, RESERVES AND DIVIDENDS

(continued)

(c) Share capital (continued)

Note: During the year ended 31 March 2021, the Company repurchased its own shares on the Stock Exchange as follows:

33 資本、儲備及股息(續)

(c) 股本(續)

附註:截至二零二一年三月三十一日止年 度,本公司於聯交所購回其自身股份 如下:

Month/year	年/月	Number of shares repurchased 購回股份數目	Highest price paid per share 已付每股 最高價格 HK\$ 港元	Lowest price paid per share 已付每股 最低價格 HK\$ 港元	Aggregate price paid 已付總價 HK\$'000 千港元
April 2020	二零二零年四月	776,000	0.89	0.80	655

As of 31 March 2021, all the repurchased shares were cancelled by the Company upon such repurchase and, accordingly, the issued share capital of the Company was reduced by the nominal value of these shares. The premium payable on the repurchase was charged against the share premium account.

(d) Nature and purpose of reserves

(i) Share premium

The share premium represents the difference between the nominal value and the subscription price of ordinary shares and preferred shares issued by the Company.

(ii) Specific reserve

According to relevant PRC rules and regulations, Hongbo Mining is required to transfer an amount to specific reserve for the safety production fund based on the production volume of crude oil and natural gas. The amount of safety production fund utilised would be transferred from the specific reserve back to accumulated losses. 截至二零二一年三月三十一日,本公 司已於購回股份後註銷所有購回的股 份,因此,本公司之已發行股本按該 等股份之面值而削減。購回股份應付 之溢價在股份溢價賬中扣除。

(d) 儲備性質及目的

(i) 股份溢價 股份溢價指本公司發行的普 通股及優先股的面值與認購 價差額。

(ii) 特別儲備 根據中國相關法律法規,宏 博礦業須基於原油及天然氣 的產量將一筆款項轉入安全 生產基金的特別儲備。安全 生產基金已動用的金額自特 別儲備轉回累計虧損。

(Expressed in Hong Kong dollars unless otherwise indicated) (除另有註明外,均以港元列示)

33 CAPITAL, RESERVES AND DIVIDENDS

(continued)

(d) Nature and purpose of reserves (continued)

(iii) Exchange reserve

The exchange reserve comprises all foreign exchange differences arising from the translation of the financial statements of foreign operations as well as the effective portion of any foreign exchange differences arising from hedges of the net investment in these foreign operations. The reserve is dealt with in accordance with the accounting policies set out in note 2(y).

(iv) Fair value reserve (non-recycling)

The fair value reserve (non-recycling) comprises the cumulative net change in the fair value of equity investment designated at FVOCI under HKFRS 9 that are held at the end of reporting period in accordance with the accounting policy in note 2(g).

(v) Other reserve

The other reserve comprises the equity component of convertible bond and convertible note, reserves arising from the Reverse Takeover Transaction and reserves arising from equity settle share-based transaction.

(e) Capital management

The Company and its subsidiaries' primary objectives when managing capital are to safeguard the Company and its subsidiaries' ability to continue as a going concern, so that it can continue to provide returns for shareholders and benefits for other stakeholders, by pricing products and services commensurately with the level of risk and by securing access to finance at a reasonable cost.

The Company and its subsidiaries actively and regularly review and manage their capital structure to maintain a balance between the higher shareholder returns that might be possible with higher levels of borrowings and the advantages and security afforded by a sound capital position, and makes adjustments to the capital structure in light of changes in economic conditions.

33 資本、儲備及股息(續)

(d) 儲備性質及目的(續) (iii) 匯兑儲備

> 匯兑儲備包括因換算海外業 務之財務報表而產生之所有 外幣匯兑差額以及因對沖該 等海外業務之投資淨額而產 生之任何外幣匯兑差額之有 效部分。儲備乃根據附註2(y) 所載會計政策處理。

(iv) 公允價值儲備(不得轉入損益) 公允價值儲備(不得轉入損益)包括根據香港財務報告準 則第9號指定為透過其他全 面收益按公允價值列賬的權 益投資公允價值累計淨變 動,於報告期末乃根據附註 2(g)所載會計政策持有。

(∨) 其他儲備 其他儲備包含可換股債券及 可換股票據之權益部分、來 自反向收購交易之儲備及來 自以股權結算並以股份為基 礎的交易之儲備。

(e) 資本管理

本公司及其附屬公司管理資本的主 要目的是保障本公司及其附屬公司 有能力持續經營,從而透過與風險 水平相對應之產品和服務定價以及 獲得合理成本的融資,以使其能繼 續為股東帶來回報並為其他利益攸 關者帶來利益。

本公司及其附屬公司積極定期檢討 及管理其資本架構,以在更高股東 回報(可能有更高水平的借貸)與穩 健資本狀況所具有的優勢及保障之 間保持平衡,並就經濟狀況之轉變 對資本架構進行調整。

(Expressed in Hong Kong dollars unless otherwise indicated)(除另有註明外,均以港元列示)

33 CAPITAL, RESERVES AND DIVIDENDS

(continued)

(e) Capital management (continued)

The Company and its subsidiaries monitor their capital structure on the basis of gearing ratio (ratio of the sum of convertible bond and bank and other borrowings to the total assets).

During the year ended 31 March 2022, the Company and its subsidiaries' strategy, which was unchanged from the year ended 31 March 2021, was to maintain adequate funding from bank and related parties according to the operating needs and the capital commitments, and to maintain the gearing ratio at a range considered reasonable by management.

The Company and its subsidiaries' gearing ratio at 31 March 2022 and 2021 was as follows:

33 資本、儲備及股息(續)

(e) 資本管理(續)

本公司及其附屬公司使用資產負債 比率(比率為可換股債券及銀行及 其他借款的總額與總資產的比例) 監控其資本結構。

截至二零二二年三月三十一日止年 度,本公司及其附屬公司的策略與 截至二零二一年三月三十一日止年 度保持不變,乃為根據經營需要及 資本承擔從銀行及關聯方取得充足 資金,並維持資產負債比率處於管 理層認為合理的範圍內。

本公司及其附屬公司於二零二二年 及二零二一年三月三十一日的資產 負債比率如下:

			31 March 三月三十一日		
		Note 附註	2022 二零二二年 HK\$′000 千港元	2021 二零二一年 HK\$'000 千港元	
Interest-bearing debts: — Bank and other borrowings — Convertible bond	計息債務: — 銀行及其他借款 — 可換股債券	27 30	7,398 –	23,664 36,145	
Total debt	總債務		7,398	59,809	
Total assets	總資產		2,873,106	3,605,524	
Gearing ratio	資產負債比率		0.3%	1.7%	

Neither the Company nor any of its subsidiaries are subject to externally imposed capital requirements. 本公司或其任何附屬公司並無受外部施加的資本要求所規限。

(Expressed in Hong Kong dollars unless otherwise indicated) (除另有註明外,均以港元列示)

34 FINANCIAL RISK MANAGEMENT AND FAIR VALUES OF FINANCIAL INSTRUMENTS

Exposure to credit, liquidity, interest rate, currency, oil price and equity price risks arises in the normal course of the Company and its subsidiaries' business.

The Company and its subsidiaries' exposure to these risks and the financial risk management policies and practices used by the Company and its subsidiaries to manage these risks are described below.

(a) Credit risk

Credit risk refers to the risk that a counterparty will default on its contractual obligations resulting in a financial loss to the Company and its subsidiaries. The Company and its subsidiaries' credit risk is primarily attributable to cash at bank and trade and other receivables. Management has a credit policy in place and the exposures to these credit risks are monitored on an ongoing basis.

The Company and its subsidiaries' credit risk arising from cash at bank and derivative financial instruments are limited because the counterparties are state-owned/controlled or listed bank and well-known financial institutions which the directors assessed the credit risk to be insignificant.

The Company and its subsidiaries does not provide any guarantees which would expose the Company and its subsidiaries to credit risk.

Trade receivables

The Company and its subsidiaries measure loss allowance for trade receivables at amount equal to lifetime ECLs. The ECLs were calculated based on historical actual credit loss experiences. The rates were considered the differences between economic conditions during the period over which the historical data has been collected, current conditions and Company and its subsidiaries' view of economic conditions over the expected lives of the receivables. The Company and its subsidiaries performed the calculation of ECL rates by the operating segment.

34 金融風險管理及金融工具之公允 價值

本公司及其附屬公司業務正常運作時會 面臨信貸、流動資金、利率、貨幣、油 價及股權價格風險。

本公司及其附屬公司所面臨之該等風 險,以及本公司及其附屬公司管理該等 風險所使用的金融風險管理政策及常規 如下所述。

(a) 信貸風險

信貸風險指交易對手方違反其合約 責任而導致本公司及其附屬公司財 務損失的風險。本公司及其附屬公 司之信貸風險主要源自銀行現金及 應收賬款及其他應收款項。管理層 已制定信貸政策並持續監控面臨之 該等信貸風險。

本公司及其附屬公司之產生於銀行 存款及衍生金融工具的信貸風險有 限,原因為交易對手方為國有/國 家控制或上市銀行及知名金融機構 且董事評估其信貸風險甚微。

本公司及其附屬公司並無提供本公 司及其附屬公司須承擔信貸風險的 任何擔保。

應收賬款

本公司及其附屬公司按照相當於整 個存續期預期信貸虧損的金額計量 應收賬款的虧損撥備。預期信貸虧 損基於過往的實際信貸虧損經驗計 算。預期信貸虧損率被視為所收集 的歷史數據期間的經濟狀況、當前 經濟狀況與本公司及其附屬公司所 認為於應收款項的預期年期內的經 濟狀況三者之間的差異。本公司及 其附屬公司按營運分部計算預期信 貸虧損率。

(Expressed in Hong Kong dollars unless otherwise indicated)(除另有註明外,均以港元列示)

34 FINANCIAL RISK MANAGEMENT AND FAIR 34 VALUES OF FINANCIAL INSTRUMENTS

(continued)

(a) Credit risk (continued)

Trade receivables (continued)

The following table provides information about the exposure to credit risk and ECLs for trade receivables as at 31 March 2022 and 2021:

34 金融風險管理及金融工具之公允 價值(續)

(a) 信貸風險(續)

應收賬款(續) 下表提供於二零二二年及二零二一 年三月三十一日有關面臨信貸風險 及應收賬款的預期信貸虧損的資 料:

				Impairment provision n 按撥備矩陣基準		
		Gross carrying amount	Impairment provision on individual basis 按個別基準	Weighted- average loss rate 加權平均	Impairment provision	Loss allowance
		總賬面值 HK\$′000	計提減值撥備 HK\$′000	損失率 %	減值撥備 HK\$′000	虧損撥備 HK\$′000
31 March 2022	二零二二年三月三十一日	千港元	千港元	%	千港元	千港元
With 1 month past due 1 to 6 months past due Over 6 months past due	逾期一個月以內 逾期一至六個月 逾期六個月以上	10,845 - 2,010	- - 2,010	0.00% N/A 不適用 N/A 不適用	- -	- - 2,010
Total	總計	12,855	2,010		-	2,010

				Impairment p provision m 按撥備矩陣基準	atrix basis	
			Impairment			
		Gross	provision on	Weighted-		
		carrying	individual	average	Impairment	Loss
		amount	basis	loss rate	provision	allowance
			按個別基準	加權平均		
		總賬面值	計提減值撥備	損失率	減值撥備	虧損撥備
		HK\$'000	HK\$'000	%	HK\$'000	HK\$'000
31 March 2021	二零二一年三月三十一日	千港元	千港元	%	千港元	千港元
With 1 month post due	逾期一個月以內	E2 9E0		4.91%	2 6 4 2	2 642
With 1 month past due		53,859 13,773	-	4.91% 75.08%	2,643 10,341	2,643 10,341
1 to 6 months past due	逾期一至六個月		1 020		,	
Over 6 months past due	逾期六個月以上	2,964	1,928	100.00%	1,036	2,964
Total	總計	70,596	1,928		14,020	15,948

(Expressed in Hong Kong dollars unless otherwise indicated) (除另有註明外,均以港元列示)

34 FINANCIAL RISK MANAGEMENT AND FAIR VALUES OF FINANCIAL INSTRUMENTS

(continued)

(a) Credit risk (continued)

Other receivables

The Company and its subsidiaries on-going evaluate credit risk for other receivables by taking into account their past history of making payments when due and current ability to pay. Expected credit loss for other receivables amounting to HK\$46,445,000 (2021: Nil) was recognised for the year ended 31 March 2022, which was mainly related to a loan receivable due from a third party.

(b) Liquidity risk

The Company and its individual operating entities are responsible for their own cash management, including the short term investment of cash surpluses and the raising of loans to cover expected cash demands, subject to approval by the parent company's board when the borrowings exceed certain predetermined levels of authority. The policy of Company and its subsidiaries is to regularly monitor its liquidity requirements and its compliance with lending covenants, to ensure that it maintains sufficient reserves of cash and readily realisable marketable securities and adequate committed lines of funding from major financial institutions to meet its liquidity requirements in the short and longer term.

The following tables show the remaining contractual maturities at the end of the reporting period of the Company and its subsidiaries' non-derivative financial liabilities, which are based on contractual undiscounted cash flows (including interest payments computed using contractual rates or, if floating, based on rates current at the end of the reporting period) and the earliest date the Company and its subsidiaries can be required to pay:

34 金融風險管理及金融工具之公允 價值(續)

(a) 信貸風險(續)

其他應收款項 本公司及其附屬公司透過考慮到彼 等過往到期付款記錄及當前支付能 力,持續評估其他應收款項的信貸 風險。截至二零二二年三月三十一 日止年度確認其他應收款項的預期 信貸虧損46,445,000港元(二零 二一年:零),其主要與向一名第 三方提供的應收貸款有關。

(b) 流動資金風險

本公司及其各營運實體負責其自身 的現金管理,包括現金盈餘的短期 投資及籌措貸款以滿足預期現金需 求,惟於借款超過一定的預定授權 水平時須取得母公司董事會之批 准。本公司及其附屬公司的政策是 定期監控其流動資金需求及其遵守 借貸契諾的情況,確保其維持充足 的現金儲備及易於變現的有價證券 及自主要金融機構取得足夠的承諾 貸款額,以滿足其短期及長期流動 資金需求。

下表顯示本公司及其附屬公司非衍 生金融負債於報告期末的餘下合約 到期情況,此乃基於合約未貼現現 金流量(包括使用合約利率(或如屬 浮息,則基於報告期末的利率)計 算的利息付款)及本公司及其附屬 公司可能須付款的最早日期:

(Expressed in Hong Kong dollars unless otherwise indicated) (除另有註明外,均以港元列示)

34 FINANCIAL RISK MANAGEMENT AND FAIR VALUES OF FINANCIAL INSTRUMENTS

(continued)

(b) Liquidity risk (continued)

34 金融風險管理及金融工具之公允 價值(續)

(b) 流動資金風險(續)

			Year ended 31 March 2022 截至二零二二年三月三十一日止年度 Contractual undiscounted cash outflow 合約未貼現現金流出 More than More than							月三十一日止年) unted cash outfl			
		Within	1 year	2 years			Carrying		1 year	2 years			Carrying
		1 year or on demand	but less than 2 years	but less than 5 years	More than 5 years	Total	amount at 31 March 於	1 year or on demand	but less than 2 years	but less than 5 years	More than 5 years	Total	amount at 31 March 於
		於一年內	超過一年	超過兩年			三月三十一日		超過一年	超過兩年			が 三月三十一日
		或按要求 HK\$'000	但不超過兩年 HK\$'000	但不超過五年 HK\$'000	超過五年 HK\$′000	總計 HK\$′000	之賬面值 HK\$′000	或按要求 HK \$ '000	但不超過兩年 HK\$'000	但不超過五年 HK\$'000	超過五年 HK\$'000	總計 HK\$'000	之賬面值 HK\$'000
		千港元	千港元	千港元	千港元	千港元	千港元	千港元	千港元	千港元	千港元	千港元	千港元
Bank and other borrowings Trade and other payables	銀行及其他借款 應付賬款及其他	7,757	-	-	-	7,757	7,398	24,280	-	-	-	24,280	23,664
	應付款項	165,159	-	-	-	165,159	165,159	326,622	-	-	-	326,622	326,622
Convertible bond	可換股債券	-	-	-	-	-	-	400	40,033	-	-	40,433	36,145
Lease liabilities	租賃負債	5,153	3,063	1,869	190	10,275	9,780	5,494	3,475	851	-	9,820	9,353
		178,069	3,063	1,869	190	183,191	182,337	356,796	43,508	851	-	401,155	395,784

(c) Interest rate risk

Interest rate risk is the risk that the fair value or future cash flows of a financial instrument will fluctuate because of changes in market interest rates. The Company and its subsidiaries' interest rate risk arises primarily from interestbearing borrowings. The Company and its subsidiaries regularly review and monitor the mix of fixed and variable rate borrowing in order to manage its interest rate risks.

(c) 利率風險

利率風險為一項金融工具的公允價 值或未來現金流量將因市場利率變 動而波動的風險。本公司及其附屬 公司的利率風險主要來自計息借 款。本公司及其附屬公司定期審核 及監控定息及浮息借款的組合以管 理其利率風險。

(Expressed in Hong Kong dollars unless otherwise indicated)(除另有註明外,均以港元列示)

34 FINANCIAL RISK MANAGEMENT AND FAIR34 SVALUES OF FINANCIAL INSTRUMENTS()

(continued)

(c) Interest rate risk (continued)

(i) Interest rate risk profile

The following table, as reported to the management of the Company and its subsidiaries, details the interest rate risk profile of the Company and its subsidiaries' interest-bearing borrowings at the end of respective reporting period.

34 金融風險管理及金融工具之公允 價值(續)

(c) 利率風險(續)

(i) 利率風險狀況 誠如向本公司及其附屬公司 管理層所報告者,下表詳述 本公司及其附屬公司計息借 款於各報告期末的利率風險 狀況。

		Notional amount 面值			
		31 March 2022 二零二二年 三月三十一日 HK\$′000 千港元	31 March 2021 二零二一年 三月三十一日 HK\$'000 千港元		
Fixed rate borrowings:	定息借款:				
Convertible bond Lease liabilities	可換股債券 租賃負債	– 9,780 9,780	36,145 9,353 45,498		
Variable rate borrowings:	浮息借款:				
Bank and other borrowings	銀行及其他借款	7,398	23,664		
		7,398	23,664		
Net exposure	風險淨值	17,178	69,162		

(ii) Sensitivity analysis

The directors of the Company considered that the Company and its subsidiaries' exposure to interest rate risk was not significant, no sensitivity analysis has been presented accordingly. (ii) 敏感度分析 本公司董事認為本公司及其 附屬公司面對之利率風險並 不重大,因而並無呈列利率 風險之敏感度分析。

(Expressed in Hong Kong dollars unless otherwise indicated) (除另有註明外,均以港元列示)

34 FINANCIAL RISK MANAGEMENT AND FAIR VALUES OF FINANCIAL INSTRUMENTS

(continued)

(d) Currency risk

The Company and its subsidiaries are exposed to currency risk primarily through overseas investment which give rise to other receivables and cash balances that are denominated in a foreign currency, i.e. a currency other than the functional currency of the operations to which the transactions relate. The currencies giving rise to this risk are primarily Hong Kong Dollar, United States Dollar and RMB. The Company and its subsidiaries manage this risk as follows:

(i) Recognised assets and liabilities

In respect of other receivables and payables denominated in foreign currencies, the Company and its subsidiaries ensure that the net exposure is kept to an acceptable level, by buying or selling foreign currencies at spot rates where necessary to address the short-term imbalances. The Company and its subsidiaries' borrowings are denominated in United States dollars and the Company and its subsidiaries' functional currency is Hong Kong dollars. Given this, management did not expect any significant currency risk associated with the Company and its subsidiaries' borrowings.

(ii) Exposure to currency risk

The following table details the Company and its subsidiaries' exposure at the end of the reporting period to currency risk arising from recognised assets or liabilities denominated in a currency other than the functional currency of the entity to which they relate. For presentation purposes, the amounts of the exposure are shown in Hong Kong dollars, translated using the spot rate at the year end. Differences resulting from the translation of the financial statements of foreign operations into the presentation currency are excluded.

34 金融風險管理及金融工具之公允 價值(續)

(d) 貨幣風險

本公司及其附屬公司面臨的貨幣風 險主要來自會產生以外幣(即與交 易有關的營運功能貨幣以外的貨 幣)計值的其他應收款項及現金結 餘的海外投資。產生該風險的貨幣 主要為港元、美元及人民幣。本公 司及其附屬公司從以下方面管理此 風險:

- (i) 已確認資產及負債 就以外幣計值的其他應收款 項及應付款項,本公司及其 附屬公司於需要解決短期不 平衡狀況時會按現貨價買實 外幣,確保風險淨值維持於 可接受水平。本公司及其附 屬公司借款以美元計值,及 本公司及其附屬公司的功能 貨幣為港元。有鑒於此,管 理層預期並無任何與本公司 及其附屬公司借款相關的重 大貨幣風險。
- (ii) 貨幣風險 下表詳述本公司及其附屬公 司於報告期末因以有關實體 的功能貨幣以外的貨幣列值 的已確認資產或負債所產生 的貨幣風險情況。為呈列用 途,風險數值以港元呈列, 按年末的現貨價換算。並無 包括將國外業務財務報表換 算為呈列貨幣而產生的差異。

(Expressed in Hong Kong dollars unless otherwise indicated) (除另有註明外,均以港元列示)

34 FINANCIAL RISK MANAGEMENT AND FAIR VALUES OF FINANCIAL INSTRUMENTS

(continued)

- (d) Currency risk (continued)
 - (ii) Exposure to currency risk (continued)

34 金融風險管理及金融工具之公允 價值(續)

(d) 貨幣風險(續)

(ii) 貨幣風險(續)

		E	xposure to fore		(<mark>expressed in Hong</mark> 以港元列示)	y Kong dollars)		
		3	81 March 2022		31 March 2021			
		二零二	二年三月三十	一日	二零-	二一年三月三十-		
		United States		Hong Kong	United States		Hong Kong	
		dollars	RMB	dollars	dollars	RMB	dollars	
		美元	人民幣	港元	美元	人民幣	港元	
		HK\$'000	HK\$'000	HK\$'000	HK\$'000	HK\$'000	HK\$'000	
		千港元	千港元	千港元	千港元	千港元	千港元	
Cash and cash equivalents	現金及現金等值物	572,516	4,706	6,066	630,374	2,766	3,569	
Trade and other receivables	應收賬款及							
	其他應收款項	1,545	-	-	2,813	-	-	
Net exposure arising	已確認資產及負債							
from recognised assets	產生的風險淨值							
and liabilities		574,061	4,706	6,066	633,187	2,766	3,569	

(iii) Sensitivity analysis

The directors of the Company considered that the Company and its subsidiaries' exposure to currency risk was not significant. It was assumed that the pegged rate between the Hong Kong dollar and the United States dollar would not be materially affected by any changes in movement in value of the United States dollar against other currencies. (iii) 敏感度分析

本公司董事認為本公司及其 附屬公司面對之貨幣風險並 不重大。本集團假設港元與 美元之間的聯繫匯率不會因 美元兑換其他貨幣價值波動 之任何變動而受到重大影響。

(Expressed in Hong Kong dollars unless otherwise indicated)(除另有註明外,均以港元列示)

34 FINANCIAL RISK MANAGEMENT AND FAIR VALUES OF FINANCIAL INSTRUMENTS

(continued)

(e) Oil price risk

The principal activities of the Company's subsidiaries and invested portfolios in the "oil and gas" segment consist of upstream oil and gas business, LNG liquefaction and exporting, LNG importing, processing and sales, and LNG logistics services. Hongbo Mining, a wholly-owned subsidiary of the Company, is engaged in petroleum-related activities in the PRC. The Company also has the Term Loan granted to Stonehold, which is engaged in petroleumrelated activities as well. Prices of crude oil are affected by a wide range of global and domestic political, economic and military factors which are beyond the control of the Company. A decrease in such prices could adversely affect the financial result and financial position of the Company and its subsidiaries.

During the current accounting period, the Company purchased swaps for part of the nine-month production of Hongbo Mining from July 2022 to March 2023. The swaps place the Company in a hedged position, protecting the Company from the risk of decline in the oil price over the stipulated period of time and preserving the value of the assets of Hongbo Mining. As of 31 March 2021, the Company did not hold any swap or option contracts.

34 金融風險管理及金融工具之公允 價值(續)

(e) 油價風險

本公司附屬公司的主要業務活動及 於「油氣」分部的投資組合包括上 游油氣業務、LNG液化及出口、 LNG進口、加工及銷售及LNG物 流服務。宏博礦業(本公司的全資 附屬公司)於中國從事石油相關活 動。本公司亦擁有授予Stonehold (亦從事石油相關活動)的定期貸 款。原油價格受全球及國內政治、 經濟及軍事因素等眾多因素影響, 該等因素並非本公司所能控制。油 價下降可能會對本公司及其附屬公 司的財務業績及財務狀況產生不利 影響。

於本會計期間,本公司為宏博礦業 自二零二二年七月至二零二三年三 月的九個月部分產量買入掉期合 約。該掉期合約為本公司進行對 沖,保障本公司免受油價在特定時 間內下滑風險之影響且有助於保護 宏博礦業的資產價值。截至二零 二一年三月三十一日,本公司並無 持有任何掉期合約或期權合同。

(Expressed in Hong Kong dollars unless otherwise indicated) (除另有註明外,均以港元列示)

34 FINANCIAL RISK MANAGEMENT AND FAIR VALUES OF FINANCIAL INSTRUMENTS

(continued)

(f) Equity price risk

The Company and its subsidiaries were exposed to equity price changes arising from listed securities classified as financial assets at FVTPL (see note 21). Decisions to buy or sell trading securities were based on daily monitoring of the performance of individual securities compared to that of the Index and other industry indicators, as well as the Company and its subsidiaries' liquidity needs.

At 31 March 2022, it was estimated that an increase/ decrease of 5% in the prices of respective listed financial securities investments, with all other variables held constant, would have increased/decreased the profit after tax (and decreased/increased accumulated losses) by HK\$15,779,026 as a result of the change in fair value of financial assets at FVTPL.

(g) Fair value measurement of financial instruments

The fair value of the Company and its subsidiaries' financial instruments measured at the end of the reporting period on a recurring basis, is categorised into the three-level fair value hierarchy as defined in HKFRS 13, *Fair value measurement*. The level into which a fair value measurement is classified is determined with reference to the observability and significance of the inputs used in the valuation technique as follows:

- Level 1 valuations: Fair value measured using only Level 1 inputs i.e. unadjusted quoted prices in active markets for identical assets or liabilities at the measurement date.
- Level 2 valuations: Fair value measured using Level 2 inputs i.e. observable inputs which fail to meet Level 1, and not using significant unobservable inputs. Unobservable inputs are inputs for which market data are not available.

Level 3 valuations: Fair value measured using significant unobservable inputs.

34 金融風險管理及金融工具之公允 價值(續)

(f) 股權價格風險

本公司及其附屬公司須承受分類為 透過損益按公允價值列賬的金融資 產(見附註21)之上市證券所產生 之股權價格變動風險。買入或賣出 買賣證券乃依據對比指數及其他行 業指標的表現而對個別證券的表現 進行的日常監控,以及按本公司及 其附屬公司流動資金需要,而作出 買賣決定。

於二零二二年三月三十一日,估計 各上市金融證券投資的價格上 升/下降5%(所有其他變數維持 不變)會因透過損益按公允價值列 賬的金融資產的公允價值變動而增 加/減少除税後溢利(及減少/增 加累計虧損)15,779,026港元。

(g) 金融工具之公允價值計量

本公司及其附屬公司金融工具之公 允價值會於報告期末以循環法計 量,按香港財務報告準則第13號 公允價值計量所界定的公允價值層 級分類為三個級別。公允價值計量 之級別分類乃參考估值方法採用的 輸入數據的可觀察性及重要性釐 定,詳情載列如下:

- 第一級估值:僅使用第一級 輸入數據計量的公允價值, 即於計量日相同資產或負債 於活躍市場的未經調整報價。
- 第二級估值:使用第二級輸入數據計量的公允價值,即可觀察的輸入數據,其未能滿足第一級的要求,但也未使用重大不可觀察的輸入數據。不可觀察輸入數據為無市場數據的輸入數據。
- 第三級估值:使用重大不可 觀察輸入數據計量的公允價 值。

(Expressed in Hong Kong dollars unless otherwise indicated) (除另有註明外,均以港元列示)

34 FINANCIAL RISK MANAGEMENT AND FAIR VALUES OF FINANCIAL INSTRUMENTS

(continued)

- (g) Fair value measurement of financial instruments (continued)
- 34 金融風險管理及金融工具之公允 價值(續)
 - (g) 金融工具之公允價值計量(續)

		Fair value at 31 March 2022 於二零二二年		ie measuremer h 2022 categori	
		三月三十一日		公允價值計量	
		之公允價值	於二零二二	年三月三十一日	歸類為
			Level 1	Level 2	Level 3
			第一級	第二級	第三級
		HK\$'000	HK\$'000	HK\$'000	HK\$'000
		千港元	千港元	千港元	千港元
Recurring fair value measurements	循環公允價值計量				
Assets:	資産:				
 Stonehold investment 	— Stonehold 投資	523,272	_	_	523,272
— JOVO investment	一九豐投資	315,581	315,581	_	· -
— Bank financing products	一銀行理財產品	11,097	11,097	_	-
— Fund investment	一基金投資	72,809	-	-	72,809
Liabilities:	負債:				
— Crude oil price swaps	一原油價格掉期	1,321	-	1,321	-

(Expressed in Hong Kong dollars unless otherwise indicated)(除另有註明外,均以港元列示)

34 FINANCIAL RISK MANAGEMENT AND FAIR VALUES OF FINANCIAL INSTRUMENTS

(continued)

(g) Fair value measurement of financial instruments (continued)

34	金融風險管理及金融工具之公允
	價值 (續)

(g) 金融工具之公允價值計量(續)

Fair value a 31 Marc 202	n Fair va 1 at 31 Mai	ilue measurem rch 2021 categ	
於二零二一 三月三十一		公允價值計量	
之公允價值		一年三月三十-	
	Level 1	Level 2	Level 3
	第一級	第二級	第三級
HK\$'00 イン# -		HK\$'000 ∽:#=	HK\$'000 て油二
千港方	£ 千港元	千港元	千港元

Recurring fair value	循環公允價值計量				
measurements					
Assets:	資產:				
— Stonehold investment	— Stonehold 投資	964,430	-	-	964,430
— JOVO investment	一九豐投資	170,950	-	-	170,950
— GNL Quebec investment	— GNL Quebec 投資	68,342	-	-	68,342
— Bank financing products	一銀行理財產品	35,495	-	35,495	-
— ssLNG solution investment	— ssLNG 解決方案投資	25,109	-	-	25,109
— Fund investment	一基金投資	59,322	-	-	59,322

During the year ended 31 March 2022, the fair value measurement of the JOVO investment was transferred from level 3 to level 1 for the reasons explained below. There were no other transfers between Level 1 and Level 2, or transfers into or out of Level 3 (2021: nil). The Company and its subsidiaries' policy is to recognise transfers between levels of fair value hierarchy as at the end of the reporting period in which they occur.

截至二零二二年三月三十一日止年 度,九豐投資的公允價值計量由第 三級轉為第一級,原因如下。第一 級與第二級之間並無轉換,亦無轉 入第三級或自第三級轉出(二零 二一年:無)。本公司及其附屬公 司之政策為於發生轉換之報告期末 確認公允價值層級間之轉換。

(Expressed in Hong Kong dollars unless otherwise indicated) (除另有註明外,均以港元列示)

34 FINANCIAL RISK MANAGEMENT AND FAIR VALUES OF FINANCIAL INSTRUMENTS

(continued)

- (g) Fair value measurement of financial instruments (continued)
 - (i) Transfer between Level 1 and Level 3

On 25 May 2021, JOVO completed its IPO and made its shares traded on the Shanghai Stock Exchange (stock code: 605090). As a result, the Group used quoted price in the stock market to measure its fair value at 31 March 2022 and transferred the JOVO investment from level 3 to level 1 in fair value hierarchy.

(ii) Fair value of financial assets measured at fair value

Valuation techniques and inputs used in level 2 fair value measurements

- The fair value of crude oil price swaps in Level 2 was estimated by using the forward curves on a daily basis, taking into account broker quotation.
- The fair value of the bank financing products as at 31 March 2021 was determined by discounting the estimated amount that the Group would receive by using the discount rate that reflected current market assessments of the time value of money and the risk specific to the asset.

- 34 金融風險管理及金融工具之公允 價值(續)
 - (g) 金融工具之公允價值計量(續)
 - (i) 第一級及第三級間的轉換 於二零二一年五月二十五 日,九豐完成首次公開發 行,其股份在上海證券交易 所 買 賣(股份代號: 605090)。因此,於二零二二 年三月三十一日,本集團採 用股市報價,將九豐投資由 公允價值層級的第三級轉至 第一級。

(ii) 按公允價值計量之金融資產 的公允價值 第二級公允價值計量所用估 值方法及輸入數據

- 第二級原油價格掉期之 公允價值經考慮經紀報 價後使用每日的遠期曲 線估算。
- 於二零二一年三月 三十一日銀行理財產品 之公允價值透過使用反 映目前市場對金錢時間 價值之評估及資產特定 風險之貼現率將本集團 將收取之估計金額貼現 後釐定。

(Expressed in Hong Kong dollars unless otherwise indicated) (除另有註明外,均以港元列示)

34 FINANCIAL RISK MANAGEMENT AND FAIR 34 金融風險管理及金融工具之公允 VALUES OF FINANCIAL INSTRUMENTS 價值(續)

(continued)

- (g) Fair value measurement of financial instruments (continued)
 - (ii) Fair value of financial assets measured at fair
 value (continued)
 Information about level 3 fair value measurement
 - Stonehold investment

Valuation techniques	Significant unobservable inputs	31 March 2022 二零二二年	31 March 2021 二零二一年
估值方法	重大不可觀察輸入數據	三月三十一日	三月三十一日
Discounted cash flow 貼現現金流量	Discount rate 貼現率 Oil price	8.7% USD50.6-95.6/bbl	9.5% USD56.0-79.9/bbl
	油價 Proved reserves 已證實儲量	50.6-95.6美元/桶 10,611.7MBOE 10,611.7千桶油當量	56.0-79.9美元/桶 13,267.9MBOE 13,267.9千桶油當量

Given the extent of the Company and its subsidiaries' exposure to the fluctuation in the value of the underlying assets held by Stonehold, the fair value of the Stonehold investment as at 31 March 2022 was estimated using a Discounted Cash Flow Model. The discount rate was estimated by using the debt/equity weights of Stonehold, with Stonehold's cost of equity being determined based on the Capital Asset Pricing Model with additional risk premium built in to reflect the risks specific to Stonehold. The oil prices were forecasted with reference to WTI crude oil price forecast made by an independent valuer adjusted by pricing differentials applied to account for transportation charges, geographical differentials, and quality adjustments. The proved reserves of Stonehold were estimated by an independent valuer.

鑒於本公司及其附屬公司承 受Stonehold所持相關資產價 值波動風險的程度,於二零 二二年三月三十一日, Stonehold投資的公允價值採 用貼現現金流量模型估算。 貼現率使用Stonehold的 債務 ∕ 權 益 權 重 估 算, Stonehold的權益成本根據資 本資產定價模型確定,並附 加額外的風險溢價以反映 Stonehold特有的風險。油價 乃參考獨立評估師作出的 WTI原油價格預測而進行預 測,並經適用於説明運輸費 用、地理差異及質量調整的 定價差異因素而調整。 Stonehold的已證實儲量由獨 立評估師估算。

(a) 金融工具之公允價值計量(續)

的公允價值(續)

資料

(ii) 按公允價值計量之金融資產

有關第三級公允價值計量之

Stonehold投資

(Expressed in Hong Kong dollars unless otherwise indicated) (除另有註明外,均以港元列示)

34 FINANCIAL RISK MANAGEMENT AND FAIR VALUES OF FINANCIAL INSTRUMENTS

(continued)

- (g) Fair value measurement of financial instruments (continued)
 - (ii) Fair value of financial assets measured at fair
 value (continued)

Information about level 3 fair value measurement (continued)

As at 31 March 2022, it was estimated that with all other variables held constant, (i) a decrease/increase in discount rate by 1% would have decreased/ increased the loss after tax (and decreased/increased accumulated losses) by HK\$22,087,000 and HK\$22,952,000 respectively (31 March 2021: HK\$31,748,000 and HK\$30,242,000 respectively); (ii) an increase/decrease in oil price by 10% would have decreased/increased the loss after tax (and decreased/increased accumulated losses) by HK\$119,981,000 and HK\$127,442,000 respectively (31 March 2021: HK\$193,403,000 and HK\$216,877,000 respectively); (iii) an increase/ decrease in the proved reserves by 5% would have decreased/increased the loss after tax (and decreased/increased accumulated losses) by HK\$60,045,000 and HK\$52,308,000 respectively (31 March 2021: HK\$99,398,000 and HK\$110,276,000 respectively).

- 34 金融風險管理及金融工具之公允 價值(續)
 - (g) 金融工具之公允價值計量(續)
 - (ii) 按公允價值計量之金融資產
 的公允價值(續)
 有關第三級公允價值計量之
 資料(續)

於二零二二年三月三十一日, 估計(所有其他變數保持不 變),(i)貼現率減少/增加1% 會分別減少/增加除税後虧 損(及減少/增加累計虧損) 22,087,000港元及22,952,000 港元(二零二一年三月三十一 日:分別31,748,000港元及 30,242,000港元);(ii)油價 上升/下跌10%會分別減 少/增加除税後虧損(及減 少/增加累計虧損) 119,981,000港 元 及 127,442,000港元(二零二一 年三月三十一日:分別 193,403,000港 元 及 216,877,000港元);(iii)已證 實儲量增加/減少5%會分別 減少/增加除税後虧損(及減 少/增加累計虧損) 60,045,000港元及52,308,000 港元(二零二一年三月三十一 日:分別99,398,000港元及 110,276,000港元)。

(Expressed in Hong Kong dollars unless otherwise indicated) (除另有註明外,均以港元列示)

34 FINANCIAL RISK MANAGEMENT AND FAIR VALUES OF FINANCIAL INSTRUMENTS

(continued)

- (g) Fair value measurement of financial instruments (continued)
 - (ii) Fair value of financial assets measured at fair value (continued)

Information about level 3 fair value measurement (continued)

• Fund investment

The fair value of Fund investment was estimated with reference to the fair value of each invested company in portfolio determined by the general partner. Factors considered when determining fair value for the non-public portfolio companies included option pricing models, industry valuation methods, discounted cash flow, valuation comparisons to comparable public companies or other industry benchmarks. Investments in public portfolio companies were valued at a discount from guoted market prices where formal restrictions were placed on the disposition of such securities. If actively traded on a national exchange, the fair value was determined to be the last quoted sales price as at the report date less any discount applicable to the securities.

• Symbio Infrastructure investment (formerly known as GNL Quebec investment)

The fair value as at 31 March 2021 was determined by using market approach by reference to the price of a recent transaction carried out by other investors involving similar instruments with adjustment made to reflect the specific factor to the shares held by Valuevale. Factors considered when determining the fair value as at 31 March 2022 included the veto on permits for the Terminal put by Provincial government and Federal government, Symbio Infrastructure's financial position and probability of switching to alternative investments at the end of the reporting period.

- 34 金融風險管理及金融工具之公允 價值(續)
 - (g) 金融工具之公允價值計量(續)
 - (ii) 按公允價值計量之金融資產 的公允價值(續)
 有關第三級公允價值計量之 資料(續)

基金投資 基金投資之公允價值乃 參考普通合夥人釐定之 投資組合內各被投資公 司之公允價值估計。釐 定非公眾投資組合公司 之公允價值所考慮因素 包括期權定價模式、行 業估值方法、貼現現金 流量、與可資比較上市 公司的估值比較或其他 行業基準。上市投資組 合公司投資乃於對出售 有關證券實施正式限制 的情況下,按市場報價 的貼現進行估值。倘於 全國性交易所活躍交 易,則公允價值釐定為 報告日期的最後銷售報 價減適用於該證券的任 何貼現。

Symbio Infrastructure 投資(前稱GNL Quebec 投資) 於二零二一年三月 三十一日的公允價值經 參考涉及類似工具的其 他投資者進行的近期交 易的價格,並作出調整 以反映Valuevale持有 的股份特有的因素後, 使用市場方法釐定。 釐定於二零二二年 三月三十一日之公允 價值所考慮因素包括 省政府及聯邦政府不會 批准出口站、Symbio Infrastructure的財務狀 況及於報告期末轉換為 替代性投資之可能性。

(Expressed in Hong Kong dollars unless otherwise indicated)(除另有註明外,均以港元列示)

34 FINANCIAL RISK MANAGEMENT AND FAIR VALUES OF FINANCIAL INSTRUMENTS

(continued)

- (g) Fair value measurement of financial instruments (continued)
 - (ii) Fair value of financial assets measured at fair value (continued)

Information about level 3 fair value measurement (continued)

• ssLNG solution investment

The fair value as at 31 March 2021 was determined by using a Discounted Cash Flow Model. The cost of equity was determined based on the Capital Asset Pricing Model with additional risk premium built in to reflect the risks specific to ssLNG solution. The discount rate was then estimated by using the debt/ equity weights of ssLNG solution. As at 31 March 2021, it was estimated that with all other variables held constant, a decrease/increase in discount rate by 5% would have decreased/ increased the loss after tax (and decreased/ increased accumulated losses) by HK\$7,777,000 and HK\$5,626,000 respectively.

- 34 金融風險管理及金融工具之公允 價值(續)
 - (g) 金融工具之公允價值計量(續)

•

- (ii) 按公允價值計量之金融資產
 的公允價值(續)
 有關第三級公允價值計量之
 資料(續)
 - ssLNG解決方案投資 於二零二一年三月 三十一日之公允價值乃 使用貼現現金流量模型 釐定。權益成本乃根據 資本資產定價模型釐 定,並附加額外風險溢 價以反映 ssLNG 解決方 案特有的風險。貼現率 隨後採用ssLNG解決方 案的債務/權益權重進 行估計。於二零二一年 三月三十一日,估計 (所有其他變數維持不 變)貼現率下降/上升 5% 會分別減少/增加 除税後虧損(及減 少/增加累計虧損) 7,777,000港 元 及 5,626,000港元。

(Expressed in Hong Kong dollars unless otherwise indicated)(除另有註明外,均以港元列示)

(con	tinued	S OF FINANCIAL INSTRUN		值 (續)		
		value measurement of financial	instruments (g)	金融	工具之公允	價值計量 (續
	(cont	inued)				
	(ii)	Fair value of financial assets measured value (continued)	ıred at fair	(ii)	按公允價值 的公允價值	[計量之金融] (續)
		Information about level 3 fair value	measurement			公允價值計
		(continued)			資料 (續)	
		The movements during the period in				三級公允價
		Level 3 fair value measurements is as	s follows:		量之餘額變	動如下:
					Year ended 截至三月三十	
					2022	2
					二零二二年	二零二-
					HK\$′000 千港元	HK\$' 千汐
		Stonehold investment:	Stonehold投資:			
		At the beginning of the reporting period	於報告期初		964,430	1,264,8
		Net losses recognised in	期內於損益確認的虧損淨額		504,450	1,204,
		profit or loss during the period			(362,418)	(300,
		Interests received	已收利息	-	(78,740)	
		At the end of the reporting period	於報告期末	-	523,272	964,
		Total losses for the period included in	於報告期末持有之資產			
		profit or loss for assets held at the	已列入損益賬內之		(000,440)	(000
		end of the reporting period	期內虧損總額	_	(362,418)	(300,-
		Fund investment:	基金投資:			
		At the beginning of the reporting period	於報告期初		59,321	
		Purchases	購買 期中が提送旅初の土織理		15,551	51,
		Net unrealised (gains)/loss recognised in profit or loss during the period	期內於損益確認的未變現 (收益)/虧損淨額		(2,063)	8,
		At the end of the reporting period	於報告期末		72,809	59,
		Total losses for the period included in profit or loss for assets held at the	於報告期末持有之資產 已列入損益賬內之期內			
		null or loss for assats hold at the				

(Expressed in Hong Kong dollars unless otherwise indicated)(除另有註明外,均以港元列示)

34 FINANCIAL RISK MANAGEMENT AND FAIR 34 金融風險 VALUES OF FINANCIAL INSTRUMENTS 價值(續)

(continued)

(ii)

- (g) Fair value measurement of financial instruments (continued)
 - (ii) Fair value of financial assets measured at fair value (continued) Information about level 3 fair value measurement (continued)
- 34 金融風險管理及金融工具之公允 價值(續)

(g) 金融工具之公允價值計量(續)

 (ii) 按公允價值計量之金融資產 的公允價值(續)
 有關第三級公允價值計量之 資料(續)

			Year ended 31 March 截至三月三十一日止年度		
			2022 二零二二年 HK\$′000 千港元	2021 二零二一年 HK\$'000 千港元	
Symbio Infrastructure investment (formerly known as GNL Quebec investment)	Symbio Infrastructure 投資 (前稱 GNL Quebec 投資)				
At the beginning of the reporting period Net losses recognised in profit or	於報告期初 期內於損益確認的虧損淨額		68,342	75,061	
loss during the period	别內於預益唯認的虧預津額		(68,342)	(6,719)	
At the end of the reporting period	於報告期末		-	68,342	
Total losses for the period included in profit or loss for assets held at the end of the reporting period	於報告期末持有之資產已列入 損益賬內之期內虧損總額		(68,342)	(6,719)	
ssLNG solution investment At the beginning of the reporting period Purchase Net (losses)/gains recognised in profit or loss during the period	ssLNG解決方案投資 於報告期初 購買 期內於損益確認的 (虧損)/收益淨額		25,109 - (21,904)	_ 23,264 1,845	
Disposal	(個項)/ 收益/伊頓 出售		(21,904) (3,205)	- 1,040	
At the end of the reporting period	於報告期末		-	25,109	
Total (losses)/gains for the period included in profit or loss for assets held at the end of the reporting period	於報告期末持有之資產已列入 損益賬內之期內 (虧損)/收益總額		(21,904)	1,845	
Fair value of financial assets and li at other than fair value The directors of the Company con carrying amounts of financial asset liabilities recorded at amortised cost in financial statements approximate their	sidered that the ets and financial h the consolidated	(ii)	資產及負債 本公司董事 表內按攤銷	認為綜合財務報 前成本入賬之金融 負債之賬面值與	

(Expressed in Hong Kong dollars unless otherwise indicated)(除另有註明外,均以港元列示)

35 COMMITMENTS

35 承擔

Capital commitments outstanding at 31 March not provided for in the financial statements were as follows:

於三月三十一日未於財務報表內計提撥 備的未結付資本承擔如下:

		At 31 March 2022 於二零二二年 三月三十一日 HK\$'000	At 31 March 2021 於二零二一年 三月三十一日 HK\$'000 工共一
Contracted, but not provided for	已訂約但尚未計提撥備	千港元	千港元
— other non-current assets	— 其他非流動資產	2,313	-
— property, plant and equipment	— 物業、廠房及設備	14,609	-

36 MATERIAL RELATED PARTY TRANSACTIONS

(a) Key management personnel remuneration

Remuneration for key management personnel, including amounts paid to the Company's directors as disclosed in note 10 and certain of the highest paid employees as disclosed in note 11, is as follows:

36 重大關聯方交易

(a) 主要管理層員工之薪酬

主要管理層員工之薪酬(包括於附 註10披露的本公司董事及附註11 披露的若干最高薪僱員之薪酬)如 下:

			Year ended 31 March 截至三月三十一日止年度		
		2022 二零二二年 HK\$′000 千港元	2021 二零二一年 HK\$'000 千港元		
Short-term employee benefits Equity settled share-based	短期僱員福利 以權益結算以股份為基礎的	8,912	9,477		
compensation Post-employment benefits	報酬 離職後福利	32,337 161	- 54		
		41,410	9,531		

Total remuneration is included in "staff costs" (see note 8(b)).

「員工成本」包括總薪酬(見附註 8(b))。

(Expressed in Hong Kong dollars unless otherwise indicated)(除另有註明外,均以港元列示)

36 MATERIAL RELATED PARTY TRANSACTIONS (continued)

36 重大關聯方交易(續)

(b) Financing arrangements

(b) 融資安排

		Amounts owed to the Company by related parties 關聯方應付本公司款項 As at 31 March 於三月三十一日			
		2022 二零二二年 HK\$′000 千港元	2021 二零二一年 HK\$′000 千港元	2022 二零二二年 HK\$′000 千港元	2021 二零二一年 HK\$'000 千港元
Loans to members of key management personnel	向主要管理層員工 提供貸款	_	3,000	-	123

(c) Material related party transactions

Apart from the transactions disclosed elsewhere in this annual financial report, there were following material transactions with related parties during the reporting period.

(c) 重大關聯方交易

除本年度財務報告其他部分所披露 的交易外,於報告期內與關聯方有 以下重大交易。

		Year ended 31 March 截至三月三十一日止年度	
		2022 二零二二年 HK\$′000 千港元	2021 二零二一年 HK\$'000 千港元
With the immediate holding company — increase in interest payable on convertible bond (note (i)) — interest paid on the convertible bond		373 (714)	600 (600)
Note:	附註:		
(i) Interest on the convertible bond was payable to Titan Gas at 1% per	(i)		之可換股債券之利息按

- annum. As at 31 March 2022, Titan Gas didn't held the Company's convertible bond (31 March 2021: HK\$40,000,000). Details of the transaction and the terms of the convertible bonds were disclosed in note 30.
-) 應付Titan Gas之可換股債券之利息按 年利率1%計。於二零二二年三月 三十一日,Titan Gas並無持有本公司 之可換股債券(二零二一年三月 三十一日:40,000,000港元)。交易 詳情及可換股債券條款於附註30中披 露。

(Expressed in Hong Kong dollars unless otherwise indicated)(除另有註明外,均以港元列示)

36 MATERIAL RELATED PARTY TRANSACTIONS (continued)

36 重大關聯方交易(續)

(d) Related party balances

(d) 關聯方結餘

The outstanding balances with related parties are as follows:

與關聯方之未償還結餘如下:

		At 31 March 2022 於二零二二年 三月三十一日 HK\$'000 千港元	At 31 March 2021 於二零二一年 三月三十一日 HK\$'000 千港元
Trade and other payables — the immediate holding company	應付賬款及其他應付款項 一直接控股公司	-	341
Convertible bond — the immediate holding company	可換股債券 一直接控股公司	_	36,145

(e) Applicability of the Listing Rules relating to connected transactions

None of the above related party transactions falls under the definition of connected transaction or continuing connected transaction defined in Chapter 14A of the Listing Rules.

37 CONTINGENT LIABILITIES

So far as was known to the Directors, as at 31 March 2022, there had been no litigation, arbitration or claim of material importance in which the Company or its respective subsidiaries was engaged or pending or which as threatened against the Company or its respective subsidiaries. (e) 與關連交易相關之上市規則之 應用性

> 上述關聯方交易均不屬於上市規則 第14A章所界定的關連交易或持續 關連交易。

37 或然負債

據董事所知,於二零二二年三月三十一 日,本公司或其相關附屬公司概無涉及 重大訴訟、仲裁或索償,亦無任何尚未 了結或令本公司或其相關附屬公司面臨 威脅之重大訴訟、仲裁或索償。

(Expressed in Hong Kong dollars unless otherwise indicated) (除另有註明外,均以港元列示)

38 COMPANY-LEVEL STATEMENT OF FINANCIAL POSITION AND COMPANY-LEVEL OF STATEMENT OF PROFIT ON LOSS AND OTHER COMPREHENSIVE INCOME

38 公司層面之財務狀況表及公司層 面之損益及其他全面收益表

	Note 附註	At 31 March 2022 於二零二二年 三月三十一日 HK\$'000 千港元	At 31 March 2021 於二零二一年 三月三十一日 HK\$'000 千港元
Non-current assets Investments in subsidiaries Other non-current assets	非流動資產 於附屬公司之投資 其他非流動資產	921,967 	887,266 9,600
		921,967	896,866
Current assets Prepayments, deposits and other receivables Financial assets at fair value through profit or loss Time deposits with maturities over three months but within one year Cash and cash equivalents	 流動資產 預付款項、訂金及 其他應收款項 透過損益按公允價值 列賬的金融資產 到期日為三個月以上 一年以內的定期存款 現金及現金等值物 	1,335,824 _ 	1,978,675 25,109 233,361 637,705 2,874,850
Current liabilities Other payables and accruals Derivative financial instruments	流動負債 其他應付款項及應計款項 衍生金融工具	12,221 1,321 13,542	14,197 14,197
Net current assets	流動資產淨額	2,055,084	2,860,653
Total assets less current liabilities	資產總值減流動負債	2,977,051	3,757,519

(Expressed in Hong Kong dollars unless otherwise indicated)(除另有註明外,均以港元列示)

38 COMPANY-LEVEL STATEMENT OF FINANCIAL POSITION AND COMPANY-LEVEL OF STATEMENT OF PROFIT ON LOSS AND OTHER COMPREHENSIVE INCOME

38 公司層面之財務狀況表及公司層 面之損益及其他全面收益表(續)

(continued)

		Note 附註	At 31 March 2022 於二零二二年 三月三十一日 HK\$'000 千港元	At 31 March 2021 於二零二一年 三月三十一日 HK\$'000 千港元
Non-current liabilities Convertible bond	非流動負債 可換股債券	30		36,145 36,145
NET ASSETS	資產淨值		2,977,051	3,721,374
CAPITAL AND RESERVES Share capital Treasury shares Reserves	資本及儲備 股本 庫存股份 儲備	33(c)	75,644 (525) 2,901,932	68,917 - 3,652,457
TOTAL EQUITY	權益總額		2,977,051	3,721,374

Approved and authorised for issue by the board of directors on 29 June 2022.

已由董事會於二零二二年六月二十九日 批准及授權刊發。

Wang Jingbo 王靜波 Director 董事 Liu Zhihai 劉知海 Director 董事

(Expressed in Hong Kong dollars unless otherwise indicated)(除另有註明外,均以港元列示)

39 NON-ADJUSTING EVENTS AFTER THE REPORTING PERIOD

(a) Update on Stonehold Investment

39 報告期後毋須調整之事項

(a) 有關Sto

On 10 June 2022, Stonehold entered into a purchase and sale agreement with a buyer (the "**Buyer**") who, to the best of the directors' knowledge, information and belief having made all reasonable enquiries, is a third party independent of the Company and its connected persons as at the date of this announcement, pursuant to which Stonehold agreed to sell and assign to the Buyer all of its right, title and interest in the underlying assets (the "**Disposal**"). The Disposal is expected to be completed in late July 2022.

Stonehold shall, pursuant to the terms of the Credit Agreement, start to repay the entire outstanding principal and all accrued but unpaid interest of the Stonehold investment together with the additional interest, which is expected to be approximately US\$63.5 million (approximately HK\$501.8 million) in total, to Think Excel as soon as reasonably practicable, and in any event within three business days from the completion date of the Disposal. The actual gain or loss from the Disposal will depend on revaluation of the fair value of the Stonehold investment prior to the completion of the Disposal, and the actual amount to be received by Think Excel, which will be disclosed in the interim or annual report to be published by the Company in the future.

(a) 有關Stonehold投資的最新進 展

於 二 零 二 二 年 六 月 十 日, Stonehold 與買方(「**買方**」),(就董 事作出一切合理查詢後所知、所悉 及所信,於本公告日期為一名獨立 於本公司及其關連人士的第三方) 訂立買賣協議,據此,Stonehold 同意向買方出售並轉讓其在相關資 產中的所有權利、所有權及權益 (「**出售事項**」)。預計出售事項將於 二零二二年七月下旬完成。

根據信貸協議的條款,Stonehold 應於合理可行情況下盡快及無論如 何於出售事項完成日期後三個工作 日內向Think Excel開始償還 Stonehold投資全部未償還本金及 所有應計未付利息連同額外利息, 預計合共約63,500,000美元(約 501,800,000港元)。出售事項產生 的實際損益將取決於Stonehold投 資於出售事項完成前的公允價值重 估以及Think Excel將收取的實際金 額,其將於本公司未來刊發的中報 或年報中披露。

(Expressed in Hong Kong dollars unless otherwise indicated) (除另有註明外,均以港元列示)

39 NON-ADJUSTING EVENTS AFTER THE REPORTING PERIOD (continued)

(b) Acquisition of Solar Companies

On 13 June 2022, the Company and Valuevale (a whollyowned subsidiary of the Company) (the "**Purchaser**") entered into a sale and purchase agreement with the RENA Technologies GmbH (the "**Seller**"), pursuant to which the Purchaser has conditionally agreed to purchase, and the Seller has conditionally agreed to sell the entire equity interest in Shanghai Rena Trading Co., Ltd.* (上海瑞耐貿易 有限責任公司) and Rena Solar Technologies (Yiwu) Co., Ltd.* (瑞納太陽能科技(義烏)有限公司) at a consideration of EUR50 million (equivalent to approximately HK\$412.08 million).

(c) Impact of COVID-19

After experiencing the severe disruption to the crude oil market caused by the COVID epidemic in 2020, the international crude oil market was more resilient in 2021. Brent crude oil futures prices rose steadily from US\$70/ barrel in the second guarter of 2021 to US\$139/barrel in the first guarter of 2022, and exceeded US\$80/barrel in the fourth quarter of 2021, showing a continued upward trend especially due to the Russo-Ukrainian conflict. Despite the continuing recovery in oil price, there is still significant uncertainty about future trend of oil price. The rise in oil price is mainly driven by the short-term imbalance between supply and demand as well as geopolitical factors. From the supply side, the increase in crude oil production required by the Organization of Petroleum Exporting Countries (OPEC) was lower than anticipated; from the demand side, the global COVID vaccination progress has been accelerated, and the impact of the epidemic has weakened, altogether driving a recovery of crude oil demand in the global market. It deserves special attention to the restructuring of the energy industry structure around the world, the transition to low-carbon and new energy, and geopolitical factors that may have significant impact on future oil price.

39 報告期後毋須調整之事項(續)

(b) 收購太陽能公司

於二零二二年六月十三日,本公司 及Valuevale(本公司之全資附屬公 司)(「**買方**」)與RENA Technologies GmbH(「**賣方**」)訂立買賣協議,據 此,買方有條件同意購買而賣方有 條件同意出售上海瑞耐貿易有限責 任公司及瑞納太陽能科技(義烏)有 限 公 司 之 全 部 股 權,代 價 為 50,000,000歐 元(相當於約 412,080,000港元)。

(c) COVID-19 的影響

經由二零二零年COVID疫情而產 生的原油市場嚴重干擾後,二零 二一年國際原油市場更具韌性。布 倫特原油期貨價格自二零二一年第 二季度的70美元/桶穩步上漲, 於二零二二年第一季度達139美 元/桶,並於二零二一年第四季度 超過80美元/桶,尤其因俄烏衝 突,價格呈現持續走高勢頭。儘管 油價持續恢復,油價未來趨勢仍存 在重大不確定性。油價上漲主要由 於供需短期不平衡及地緣政治因素 所致。就供給側而言,石油輸出國 組織(OPEC)原油增產幅度低於預 期;就需求側而言,全球COVID疫 苗接種進程加快及疫情影響下降, 共同帶動全球市場原油需求恢復。 更需關注的是,世界各國能源產業 結構調整、向低碳及新能源轉型以 及地緣政治因素等或會對未來油價 造成重大影響。

(Expressed in Hong Kong dollars unless otherwise indicated)(除另有註明外,均以港元列示)

40 IMMEDIATE AND ULTIMATE CONTROLLING PARTY

At 31 March 2022, the directors consider the immediate parent of the Company and its subsidiaries to be Titan Gas, incorporated in the British Virgin Islands, which is 81.20% held by Titan Gas Technology Holdings Limited. Titan Gas Technology Holdings Limited is owned as to 35.13% by Standard Gas Capital Limited, 49.14% by IDG-Accel China Capital II L.P. and IDG-Accel China Capital II Investors L.P., 8.05% by Mr. Wang Jingbo and 6.87% by Kingsbury International Holdings Co., Ltd., 0.73% by Zhang Weiwei and 0.08% by Bryce Wayne Lee.

41 POSSIBLE IMPACT OF AMENDMENTS, NEW STANDARDS AND INTERPRETATIONS ISSUED BUT NOT YET EFFECTIVE FOR THE YEAR ENDED 31 MARCH 2022

Up to the date of issue of these financial statements, the HKICPA has issued a number of amendments and a new standard, HKFRS 17, Insurance contracts, which are not yet effective for the year ended 31 March 2022 and which have not been adopted in these financial statements. These developments include the following which may be relevant to the Group.

40 直接及最終控股方

於二零二二年三月三十一日,董事認為本 公司及其附屬公司之直接母公司為於英屬 處女群島註冊成立之Titan Gas, Titan Gas 由 Titan Gas Technology Holdings Limited 持有81.20%。Titan Gas Technology Holdings Limited 由 Standard Gas Capital Limited 擁 有35.13%、IDG-Accel China Capital II L.P. 及 IDG-Accel China Capital II Investors L.P.擁有49.14%、王靜波先生 擁有8.05%、金世旗國際控股股份有限公 司擁有6.87%、Zhang Weiwei擁有0.73% 及Bryce Wayne Lee 擁有 0.08%。

41 於截至二零二二年三月三十一日 止年度已頒佈但尙未生效之修 訂、新準則及詮釋可能構成的影

直至本財務報表刊發日期為止,香港會 計師公會已頒佈於截至二零二二年三月 三十一日止年度尚未生效及尚未於本財 務報表採納之多項修訂及一項新準則(香 港財務報告準則第17號,保險合約)。 該等發展包括下列可能與本集團有關者。

	Effective for accounting periods beginning on or after 於以下日期或之後 開始的會計期間生效
Amendments to HKAS 1, Classification of liabilities as current or non-current	1 January 2023
香港會計準則第1號(修訂本),將負債分類為流動或非流動	二零二三年一月一日
Amendments to HKAS 1 and HKFRS Practice Statement 2,	
Disclosure of accounting policies	1 January 2023
香港會計準則第1號及香港財務報告準則實務報告第2號(修訂本),會計政策披露	二零二三年一月一日
Amendments to HKAS 8, Definition of accounting estimates	1 January 2023
香港會計準則第8號(修訂本),會計估計之定義	二零二三年一月一日
Amendments to HKAS 12, Deferred tax related to assets and liabilities arising	
from a single transaction	1 January 2023
香港會計準則第12號(修訂本),單一交易產生的資產及負債的相關遞延税項	二零二三年一月一日

(Expressed in Hong Kong dollars unless otherwise indicated)(除另有註明外,均以港元列示)

41 POSSIBLE IMPACT OF AMENDMENTS, NEW STANDARDS AND INTERPRETATIONS ISSUED BUT NOT YET EFFECTIVE FOR THE YEAR ENDED 31 MARCH 2022 (continued)

The Group is in the process of making an assessment of what the impact of these developments is expected to be in the period of initial application. So far it has concluded that the adoption of them is unlikely to have a significant impact on the consolidated financial statements.

41 於截至二零二二年三月三十一日 止年度已頒佈但尚未生效之修 訂、新準則及詮釋可能構成的影 響(續)

本集團現正評估預期該等發展在首次應 用期間的影響。目前本集團已得出結 論,採納該等準則對綜合財務報表產生 重大影響的可能性不大。

