

### **COMPANY PROFILE**

The Group is a renowned operator in the PRC with down apparel brands. Founded in 1976, the Group commenced its operations in extremely difficult conditions under the leadership of Mr. Gao Dekang. On October 11, 2007, the Company was listed on the Main Board of the Stock Exchange (Stock Code: 3998).

With a focus on down apparel business, the Group has developed into an expert in down apparel which has been widely recognized by consumers and a leader in the development of the industry. Currently, the Group's down apparel brands include *Bosideng*, *Snow Flying*, *Bengen*, etc. These brands have been supporting the Group in meeting the needs of different groups of customers and enhancing its position as a leader in the PRC market. Among them, the down apparel business under the *Bosideng* brand maintained a significant lead in the industry for 26 consecutive years (1995-2020) in terms of sales volume in the PRC.

Currently, the Group's ladieswear brands include *JESSIE*, *BUOU BUOU*, *KOREANO*, *KLOVA*; and the school uniform brand is *Sameite*.

The Group has been proactively implementing its strategies of brand development, which brought it a number of honours, including "China's World Famous Brand" (中國世界名牌產品) and "Leading Textile Clothing Brand in China" (中國紡織服裝領軍品牌). Looking forward, the Group will maintain the focus on its core down apparel business, upgrade its products, channels and terminals under the strategies of brand development, stay true to the mission of warming the world, and strive for the goal of becoming the most respected fashionable and multi-functional apparel group in the world.

### **CONTENTS**

02

Financial Highlights

44

Condensed Consolidated Statement of Financial Position

80

General Information 04

Management Discussion and Analysis

46

Condensed Consolidated Statement of Changes in Equity

87

Corporate Information 41

Independent Review Report

48

Condensed Consolidated Cash Flow Statement

89

Shareholder Information 42

Condensed Consolidated Statement of Profit or Loss and Other Comprehensive Income

49

Notes to the Unaudited Condensed Consolidated Interim Financial Statements

90

Definitions

# Financial Highlights



Revenue increased by **15.6%** to approximately **RMB5,389.5 million** 



Gross profit margin increased by

2.7 percentage points to 50.5%




Profit attributable to equity shareholders of the Company increased by 31.4% to approximately RMB638.5 million



The Board
declared payment of an
interim dividend of **HKD4.5 cents** per Share

Interim Results Highlights			
(RMB'000)	2021 Unaudited	2020 Unaudited	Changes
Revenue	5,389,533	4,661,116	15.6%
Gross profit	2,720,777	2,227,342	22.2%
Gross profit margin	50.5%	47.8%	2.7ppt
Profit from operation	797,049	666,364	19.6%
Operating profit margin	14.8%	14.3%	0.5ppt
Profit attributable to equity shareholders of the Company	638,474	486,031	31.4%
Profit margin	11.8%	10.4%	1.4ppt
Earnings per share (RMB cents)			
– Basic	5.95	4.54	31.1%
– Diluted	5.88	4.51	30.4%





great process of reform and opening up, and standing in the forefront of the industry at each stage of development. The momentum of the domestic economy remains stable at present and will continue in the right direction in the long term. A series of national strategies have been implemented, such as highend quality brand development in central cities, city groups and metropolitan areas. Generation Z is the main force attracting national attention, constituting the core group of consumers who feel the enhancement of national strength, embrace national brands and release the improvement of brand concentration and new value growth of consumption empowerment. Various favorable factors have converged at an accelerated pace, which allows the brand to develop in an extensive era stage.

FY2021/22 is the opening year of the New Three-year Strategic Plan of the Group. The Group will adhere to the strategic direction of "focusing on principal business and the key brand" and the "Brand Leadership" development model. Through the comprehensive systematic development of our products, channels, retails and supply chains, we aim to reach the goal of sustainable, stable and high quality development and implement the mission of "Bosideng warms the world".

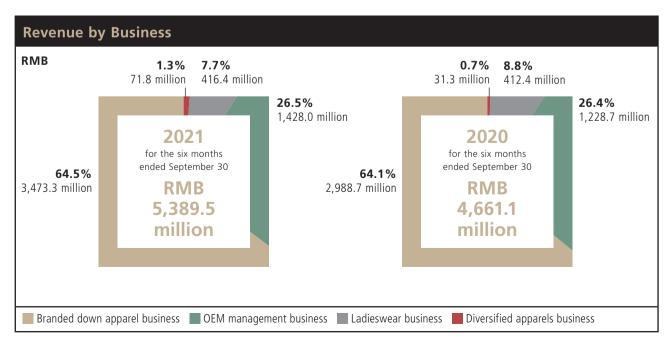
### **REVENUE ANALYSIS**

In FY2021/22, the Group established the objective of being the "world leading expert in down apparel". By centering on users and being guided by brands, we focused on building leading channels, leading commodities, a leading image, leading retails, and leading user operations, which in turn realized the stable and quality growth of the branded down apparel business.

For the six months ended September 30, 2021, the revenue of the Group was approximately RMB5,389.5 million, representing an increase of approximately 15.6% as compared

to the corresponding period of last year. The branded down apparel business, OEM management business, ladieswear business and diversified apparels business are the Group's main business segments.

The branded down apparel business remained the biggest revenue contributor of the Group, and recorded revenue of approximately RMB3,473.3 million, accounting for 64.5% of total revenue, representing a year-on-year increase of 16.2%. The OEM management business recorded revenue of approximately RMB1,428.0 million, accounting for 26.5% of total revenue, representing a year-on-year increase of 16.2%. The ladieswear business recorded revenue of approximately RMB416.4 million, accounting for 7.7% of total revenue, representing a year-on-year increase of 1.0%. The diversified apparels business recorded revenue of approximately RMB71.8 million, accounting for 1.3% of total revenue, representing a year-on-year increase of 129.2%.



# Branded Down Apparel Business:

In the first half of FY2021/22, the Group continued to focus on its "brands, products, channels and terminals" to carry out systematic construction from all angles. In terms of brand upgrading, we adhered to our position as a down apparel expert with our competitive strategy being upgraded from being the "top-selling down apparel expert in the world" to the "world leading expert in down apparel". In terms of product innovation, the Group further took advantage of its own competitiveness, and focused on the research and development of cutting-edge and leading fashionable products, which enabled it to improve the proportion of mid- to high-end products with leading technologies, and to achieve the systemization, fashioning and branding of products with design empowerment. In terms of channel upgrading, the Group paid more attention to the stable upgrading of channel structures. While focusing on the improvement of store layout in local shopping centers and core areas, it also focused on the extension and building of "2+13" key cities (namely Beijing, Shanghai and other 13 first-tier and new firsttier cities). In the meantime, through the repeated iteration of terminal store image and sales promotions in mainstream channel prosperous stores, we consolidated and further enhanced the operating ability and selling efficiency of our terminal stores.

For the six months ended September 30, 2021, the *Bosideng* brand under the Group's branded down apparel business recorded a year-on-year increase of 19.1% in revenue

to approximately RMB3,246.3 million. The revenue of the overall branded down apparel business segment increased by 16.2% to approximately RMB3,473.3 million as compared to that of the corresponding period of last year.

### **Brand Building**

In the past half year, the Group continued to consolidate its brand position as a "down apparel expert", center on the strategic development direction of being the "world leading expert in down apparel" and adhere to the "Brand Leadership" development model. Leveraging on our world-leading market scale and professional strengths, we continuously made innovations and breakthroughs, so as to focus on the main business of down apparel. We also improved our brand image by centering on brand event building, empowerment media and new media advertising, quality brand content establishment and other sectors, continuously upgrading digitalized operation capabilities and enhancing sale chains to contribute to the improvement of our results.

The *Bosideng* brand also attaches great importance to its cooperation with internationally renowned designers and IPs. Through IP cooperation with the international designers, Walt Disney Company and Marvel, the Group launched brand new products which were well received and sought after among young consumers.

According to the *Bosideng* brand health tracking report made by Ipsos, *Bosideng's* current brand recognition and top-of-mind awareness rate are both in the

leading position in China's apparel industry. Among them, the net promoter score (i.e. NPS) was as high as 55, and brand reputation was as high as 8.96. It has been the preferred down apparel expert brand for more than 67% of Chinese consumers. These indicators of brand health have improved over previous years, and the *Bosideng* brand recognition in the minds of consumers has become more positive.

In August 2021, Euromonitor International, an authoritative global market research agency, completed the statistics on sales revenue and sales volume of down apparel products from retail channels in 2020. As shown in the results, the down apparel scale of the *Bosideng* Group ranked first around the world, and also ranked first in terms of sales revenue and sales volume, which means that the *Bosideng* Group ranked in the first echelon of global down apparel brands.





### **Commodity Management**

In the first half of FY2021/22, the Group continued to completely separate order placements of direct sales and wholesale. Single-store orders were applied to self-operated stores, which meant products for sale in single stores would match the demand for orders and products and would be produced with reference to the actual demand. Meanwhile, distributors adopt different flexible modes of order placement and rebate based on their respective scales of operation. In the first half of the financial year, the proportion of first orders placed between the Group and distributors remained at a low level, and the remaining orders shall be replenished based on actual market feedback and demand in the peak seasons. Such a demand-pull mechanism has played a significant role in the Group's centralized management of channel inventory and commodity structure during peak seasons.

In the first half of FY2021/22, the Group continued to stick to the concept of commodity operation management of the last financial year. With the management model of the Group's smart central delivery centre which serves all offline direct stores, franchised stores and e-commerce online to offline (i.e. O2O) businesses throughout the country, the Group unified the inventory management of 9 direct large warehouses and 12 small warehouses of distributors through an integrated inventory management platform. The Group adopted dynamic and static methods of inventory count during the process including suppliers' delivery, storage/return of commodities

from the market to the warehouse, sorting and shelves arrangement to continuously optimize the availability of replenished goods in accordance with market sales conditions in conjunction with different strategies that allocate and store commodities.

In the first half of FY2021/22. the inventory turnover days of the Group were 212 and the inventory turnover days recorded an increase of 12 when compared to the corresponding period of last year. This was mainly due to the following reasons: the Spring Festival of 2022 is earlier than that of the corresponding period of last year; based on the needs of epidemic prevention and control and the stabilization of supply chains, the purchase and order production arrangement of the Group has become more advanced as compared to that of the corresponding period of last year, thus, among which, the total amount of work in progress represented an increase of 82.4% as compared to that of the corresponding period of last year; meanwhile, taking into account the increasing costs of raw materials, the Group correspondingly prepared part of the raw materials in advance based on the needs of our annual quantification plan, representing an increase of 90.9% in the total amount of raw materials prior to the end of September 2021 as compared to that of the corresponding period of last year.

#### Supply Chain Management

The quick response of the Group's quality supply chains is an important competitive strength for our continued success in the industry and core competitiveness

for maintaining the efficient and healthy sustainability of the Group. The Group has implemented the leading futures/spot commodity operation mode. The first batch of orders would be controlled within 40%, whilst the remaining would be continuously replenished on a rolling basis during the peak seasons according to market response, to support a shorter turnover cycle and higher efficiency by demand-pull restocking, quickly launching new products and quickly responding to small orders, thereby comprehensively achieving the target of maintaining high product quality and a quick response in supply.

In the first half of the financial year, the supply chains of the Group underwent systematic innovation upgrading in terms of resource integration, flexible and quick response times, excellent quality maintenance and leading costs. Despite the challenges and difficulties brought to the supply chain management of the Group from the COVID-19 epidemic and the policy regarding restrictions on electricity and production in 2021, the Group mitigated those risks through multilateral planning, coordination and cooperation. In terms of resource integration, the Group has maintained a number of domestic and overseas quality suppliers, which possess extremely strong risk resistance capabilities both in terms of product quality and in response to the policy regarding restrictions on electricity and production, mitigating any substantial impact. In terms of flexibility and quick response times, the Group realized end-to-end supply chain management and

conducted system upgrading in respect of selling and production synergy, planning, cycle management, material preparation on a rolling basis and accurate order resource allocation, which shortened the order cycle from 2 weeks to 1 week in peak seasons and guaranteed accurate selling and inventory risk management. In terms of quality management, the Group regarded excellent quality and users' perception as the core bases for improvement, connected users' needs and experience for comprehensive upgrading of experience quality, aimed at domestic and overseas high-end resources, and controlled the high-end suppliers' qualifications, materials, production lines and standards. It also implemented a digitalized operation system for quality control, broke through the entire quality closed loop and made the whole process controllable and

traceable, so as to ensure online and transparent quality control on a realtime basis. In terms of cost control, despite the increasing uncertainties in the market under the impact of the epidemic and the policy regarding restrictions on electricity and production in 2021, the raw materials market was generally unstable. In this regard, the Group realized a long-term and win-win cooperation strategy by connecting the Bosideng brand empowerment, volume and capital advantages with a long-term win-win strategy, to build a front-to-end supply chain system and to establish a strategic strategy for efficiency improvement and cost reduction jointly with suppliers, which in turn ensured stable costs and protection against external abnormal conditions.

### **Logistics and Delivery**

For logistics and delivery, the Group continuously adopted a system to

automatically match transport and delivery resources for each order based on traffic (mainly based on order quantity, weight and size), factoring in limitations such as the advantages of social transport and delivery resources, transport costs and timeliness. The Group also collects and monitors data in respect of each step of the entire process, including collection, distribution, intransit and sign-off.

In the first half of FY2021/22, the Group has implemented an automatic and smart allocation system based on commodity attributes in conjunction with each carrier's ability and price in all regions of the PRC by way of enhancing the system transportation modules of Extended Warehouse Management (i.e. EWM). Under the premise of maintaining reasonable costs, we maximized our service efficiency and improved users' experience.



### **Digital Operation**

In light of the uncertain environment for development, digitalization is the greatest certainty. The transformation and reform of digital operations has been a top priority of the Group's infrastructure construction in recent years.

In terms of research on digital transformation, in recent years the Group has made significant achievements in digitalization implementation in many aspects, including smart manufacturing, smart logistics and smart commodity

operations. It has gradually entered into the deep waters of digital transformation to unite perception for cohesion. While continuously learn on excellent benchmarking enterprises and successful cases, we have gradually established the focus on users, retailing and commodities as the starting points for future digital transformation.

In terms of digital operation, based on the development trend of modern information technology and combined with the existing system or application usage of the Group, we have released top-level IT architecture design work in line with the trend of the times under the principle of one entrance. one platform and the entire life cycle management of IT products, and comprehensively formulated a three-year implementation plan for downlisting, upgrading, integrating, reconstructing and newly constructing IT products, and ultimately realized the goals of a mobile office, online business, digital operations and intelligent decision-making, thereby providing powerful technical solving tools or solutions for the Group's digital transformation.





### **New Retail Operations**

In the first half of the financial year, the Group continued to use corporate WeChat to build a more convenient communication bridge with customers, and achieved 1.52 million new corporate WeChat fans. The Group had over 6.00 million followers on its Bosideng brand WeChat account and over 2.20 million followers on its Douyin official account. The Tmall platform of Bosideng brand has 4.88 million registered members. Among them, the number of young consumers under the age of 30 accounted for approximately 43.2%, a significant increase from the same period

of last year. Member retention accounted for 38.8% of total member purchases.

In terms of new retail digital innovation, we continued to create customer tags through the Alibaba Data Center, reach customers with high-quality digital content and generate sales through checkout mini programs. At the same time, we provided marketing assistance for each corporate WeChat shopping guide, and used the data center to match interactive content templates for terminal shopping guides to assist them in maintaining good customer relationships.



### Technological Innovation

The Group attaches great importance to the technological innovation of products, incorporating scientific and technological innovation into the core strategy of our supply chain and continuously increasing input. In the first half of the financial year, the Group undertook an Antarctic scientific expedition and research into the technology and quality services of climbing products, applied for an aggregate of 112 patents, including inventions, utilities and appearance patents, and obtained 28 patent certificates applied during previous years, which provided patented technology and endorsement support for down apparel experts. In the first half of the financial year, the Group applied and put odor-removing down apparel into production on a large scale, and has mastered the core technology of odor-removal.

As of the date of this report, the Group has accumulated 311 patents (including invention, utility model and appearance patents).

The Group plays the role of the down apparel sub-committee of the National Clothing Standards Committee and the ISO/TC133 secretariat, the core drafting unit and the first drafter of the Down Clothing standard GB/T14272-2021, and the fourth drafting unit of Ski Clothing, the first drafting unit and the drafter of the Standards for Design Assessment on Green Design Products – Down Clothing (《綠色設計產品評價設計規範-羽絨服裝》). For three consecutive years, the Group has been awarded the top-ranked Corporate Standard Leader for down apparels by the State Administration of Market Regulation, fully demonstrating the Group's image as a standard leader.

# Research and Development of Products

The Group has always attached great importance to product innovation. Product optimization and expansion are the cornerstones for the development of the *Bosideng* brand.

The combination of product design and consumer preferences is the key to product innovation. The Group conducted precise development of different series of products for consumers based on consumer preferences and cognitive models. On the whole, new product development of the Group was articulated in different scenarios: "sports" represented fashion, "business" represented quality, "outdoor" represented functions and "leisure" focused on current fashion trends to create hot-selling products. Through endto-end integration of development for a series of scientific, objective and methodical design processes covering customer research, market research, trend analysis, commodity planning, design planning, promotion planning, product development, customer appreciation, ordering feedback, sales feedback and summary review, we endeavored to present new series of products to consumers. In addition, the Group also attaches great importance to cooperation with international designers and well-known IPs, and develops new products by continuously introducing new ideas and concepts, and combining the unique brand genetic characteristics of the Bosideng brand.

In the first half of the financial year, the urban multifunctional jacket of *Bosideng* won the ISPO Award – Global Design Award. The professional warmth series sponsored the 38th Antarctic expedition mission of the Chinese Antarctic expedition team.

The key product collections in the first half of FY2021/22 included:



City Sport Collection Goosebumps (hereinafter referred to as "GB") was originated from goose bumps resulting from coldness, excitement or touch. Wearing the GB collection, which integrates function and fashion, will enable a more comfortable, relaxed and natural city life. This season, we incorporated more vintage print elements into the existing colourful and workwear style and used 600+ high-loft quality goose down in combination with the trendy silhouette to lead the new fashion.



Stylish Sport Collection Nature has evolved to provide for the sustainability for life, and while creating new things, the burden on them is slowly increasing. Nowadays, we also feel the "agitation" of the earth, while the process of human civilization and the development of the natural environment form two sides. This collection takes the snowy mountains in the nature as the origin, combining fashionable color schemes and 3D streamline shapes to inject a young and energetic style element into the theme products. Meanwhile, it upgrades the process that tightly locks down the craftsmanship spirit to offer downproof and more comfortable apparel to consumers.



#### Puff Collection

With the changing times and environment, people gravitate towards "light" fashion, returning to the most classic comfort experience of a down jacket. Defined by fashionable light-sensitive and super-light-and-soft nylon fabric, exquisite structure design, 3D fashion silhouette and waist classic version with hundreds of different models, the collection is stylish, light and fluffy and can maintain warmth for a long time, which can meet all-round demands for people's daily commuting and socials with their friends. Products of the collection are promoted by celebrities and loved by consumer groups.



### Golf Collection

By using 360-degree high-quality stretch fabric and 3D tailoring, the collection enables people to be comfortable and slim, dynamic and free; the collection is made of 90% high-quality goose down with 600+ fill power, which makes it warm and light with improved quality. In terms of technology, Germany anti-lint technology and antidrilling sewing technology are adopted and the needle holes are smaller so as to effectively prevent the down cluster from sticking out of needle holes.



Light Down Apparel Basic Collection

Carrying forward the *Bosideng's* 45-year classic version, we adopted new 25D super soft yarn and Japan's calendering and softening process to bring a cloud-like gentle touch; we choose fashionable bright colors to meet the needs of different consumers and create a vitality for the winter dreary. The collection is made of 90% highquality duck down with 600+ fill power and thus it is light, comfortable and fit for health, and brings customers peace of mind. In terms of technology, anti-lint technology and antidrilling sewing technology are adopted and the needle holes are smaller so as to effectively prevent the down cluster from sticking out of needle holes.

### **Multi-brand Strategies**

While emphasizing the development of the *Bosideng* brand and reshaping *Bosideng* as a mid-to-high-end functional brand in today's era, the Group maintained the strategy of "Down apparel +" to continuously develop and position its branded down apparel business under its mid-end brand *Snow Flying* and cost-effective brand *Bengen*, as part of its efforts in gaining more market share in the industry.



#### Snow Flying

In the first half of FY2021/22, the *Snow Flying* brand recorded revenue of approximately RMB112.4 million, representing a year-on-year increase of 9.5%. In the past half of year, the *Snow Flying* brand continued to launch its online distribution business, and achieved steady development of the brand.

In the past half year, in terms of channel development, the Snow Flying brand continuously enhanced the "Internet +" business model, gave priority to online channels, established online brands for distribution authorization and new live broadcast retailing as the strategic development business, and utilized top traditional e-commerce platforms and emerging new platforms featured by internet traffic, thus promoting the further expansion and development of online channels. In terms of authorization model innovation, the highquality resources of the superior ODM suppliers in the industry were integrated to seize mainstream sales channels in collaboration with high-quality distribution operators in the industry. In terms of product expansion, while focusing on building hot-selling collections, the Snow Flying brand also expanded products in each season and engaged in innovation for mid-market products.



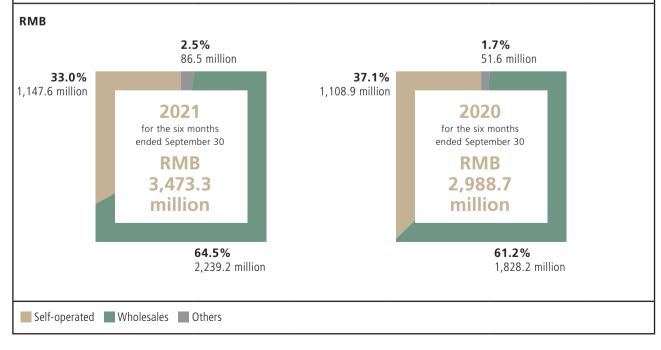
#### Benger

In the first half of FY2021/22, the Bengen brand recorded revenue of approximately RMB28.1 million, representing a year-on-year decrease of 74.1%. According to Bengen's analysis on the then channels and resources for the FY2020/21, Bengen's traditional business model, which was based on wholesale agents, no longer has market year, Bengen has greatly reduced its offline agency channels and begun to develop online channels. In the first half of the financial year, the Bengen brand has been removing its inventory of old collections and reducing offline stores. Meanwhile, the Bengen brand increased product coverage and consumer coverage through an online distribution model, and recorded online distribution authorization revenue of approximately RMB5.1 million, achieving GMV (retailing sales) over RMB130.0 million, representing an increase of more than 110.0% on a year-on-year

Revenue from down apparel business by brand						
		For the six months ended September 30,				
	20	21	20			
Brands	RMB million	% of branded down apparel revenue	RMB million	% of branded down apparel revenue	Change	
Bosideng	3,246.3	93.5%	2,725.8	91.2%	19.1%	
Snow Flying	112.4	3.2%	102.7	3.4%	9.5%	
Bengen	28.1	0.8%	108.6	3.7%	-74.1%	
Others	86.5	2.5%	51.6	1.7%	67.8%	
Total revenue from branded down apparel business	3,473.3	100.0%	2,988.7	100.0%	16.2%	

Revenue from branded down apparel business by sales category						
	For the six months ended September 30,					
	20	21	20			
Sales categories	RMB million	% of branded down apparel revenue	RMB million	% of branded down apparel revenue	Change	
Self-operated	1,147.6	33.0%	1,108.9	37.1%	3.5%	
Wholesale	2,239.2	64.5%	1,828.2	61.2%	22.5%	
Others*	86.5	2.5%	51.6	1.7%	67.8%	
Total revenue from branded down apparel business	3,473.3	100.0%	2,988.7	100.0%	16.2%	

Represents revenue mainly from sales of raw materials, which are related to down apparel products





### Business Channel Construction of Down Apparel Brand

In the first half of FY2021/22, the Group has been improving the quality of channels to increase their efficiency. In terms of offline channel construction, first, the Group paid more attention to the channel structural layout and targeted "2+13", i.e. 15 first-tier and new first-tier cities in total; second, the Group paid more attention to the quality of channels, and established better stores in shopping malls, popular business areas and core areas of cities by "closing down small stores and opening large ones"; third, the Group further enhanced the layout of multilevel markets and established corresponding self-operated stores or dealers' stores according to options and plans in markets at different levels to start sales in local markets. As at September 30, 2021, the total number of selling points of

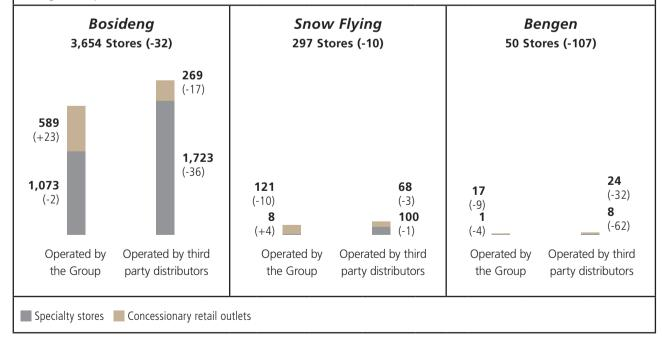
the Group's down apparel business (net) decreased by 149 to 4,001 as compared to that as at the end of last financial year; self-operated selling points (net) increased by 2 to 1,809 and selling points operated by third party distributors (net) decreased by 151 to 2,192. The self-operated and third party distributor-operated selling points as a percentage of the overall selling

points were 45.2% and 54.8%, respectively. Among the total selling points of the Group's branded down apparel business, approximately 31.0% were located in the first- and second-tier cities (namely, Beijing, Shanghai, Guangzhou, Shenzhen and provincial capital cities in China) and approximately 69.0% were located in the third- and lower-tier cities.



Retail network breakdow	Retail network breakdown by down apparel brand							
	Bosic	deng	Snow	Flying	Ben	gen	To	tal
As at September 30, 2021	Number of stores	Change	Number of stores	Change	Number of stores	Change	Number of stores	Change
Specialty stores								
Operated by the Group	1,073	-2	8	4	1	-4	1,082	-2
Operated by third party distributors	1,723	-36	100	-1	8	-62	1,831	-99
Subtotal	2,796	-38	108	3	9	-66	2,913	-101
Concessionary retail outlets								
Operated by the Group	589	23	121	-10	17	-9	727	4
Operated by third party distributors	269	-17	68	-3	24	-32	361	-52
Subtotal	858	6	189	-13	41	-41	1,088	-48
Total	3,654	-32	297	-10	50	-107	4,001	-149

Change: Compared with that as at March 31, 2021



Retail network of branded down apparel business by region							
	As at September 30, 2021	As at March 31, 2021	Change				
Eastern China	1,372	1,412	-40				
Central China	864	949	-85				
Northern China	357	380	-23				
Northeast China	478	465	13				
Northwest China	412	448	-36				
Southwest China	518	496	22				
Total	4,001	4,150	-149				

1,412

1,372

Eastern

China

949

864

Central

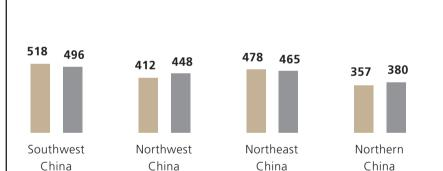
China




**Eastern China:** Jiangsu, Anhui, Zhejiang, Shanghai, Fujian, Shandong **Central China:** Hubei, Hunan, Henan, Jiangxi, Guangdong, Guangxi, Hainan

Northern China: Beijing, Tianjin, Hebei
 Northeast China: Liaoning, Jilin, Heilongjiang, Inner Mongolia
 Northwest China: Xinjiang, Gansu, Qinghai, Shaanxi, Ningxia, Shanxi

Southwest China: Sichuan, Tibet, Chongqing, Yunnan, Guizhou



As at September 30, 2021 As at March 31, 2021



### **OEM Management Business:**

During the first half of FY2021/22, revenue from the Group's OEM management business amounted to approximately RMB1,428.0 million, representing 26.5% of the Group's revenue and an increase of 16.2% as compared to that of the corresponding period of last year. The percentage of revenue for the OEM management business from the top five customers accounted for approximately 98.1% of its total revenue.

During the past six months, the global pandemic has been under control to a certain extent as compared to that of the corresponding period of last year. The overall development of the OEM management business was benign and the number of orders from core customers has maintained a steady growth. The delivery of products has been improved due to the Group's domestic and overseas resource layouts. Meanwhile, through various measures adopted by the Group to strictly control costs and expenses, the gross profit margin of the OEM management business increased by 1.0 percentage point to 19.1%.

The Group has gradually expanded its production layout in the Southeast Asia (including but not limited to Vietnam) and other places in the past two years. During the first half of FY2021/22, production in parts of the Southeast Asia was affected by the local pandemic. On the one hand, the Group has transferred

part of the orders back

for production to ensure

to the domestic side

quality and delivery; on the other hand, the Group's resident team in Vietnam worked closely with local factories to improve management efficiency and minimize adverse impacts. On the whole, in the past half year, the Group has optimized and adjusted the efficiency and capabilities of upstream production as much as possible while continued to maintain its core group of customers and achieve steady growth in orders, so as to match the increasing order demand for OEM management.

### Fashion Ladieswear Business:

The Group operates four mid- to high-end ladieswear brands to cater to customers' dressing needs on different occasions. After several years of brand accumulation, the four brands present a rich product hierarchy and unique differentiated style positioning. JESSIE focuses on elegant urban scenarios and features simple and capable products, highlighting the selfconfidence of intellectual women; BUOU BUOU features elegant, romantic and detail-oriented products, while each of KOREANO and KLOVA features understatedluxury products to demonstrate the sophistication and elegance of oriental women, bringing the ultimate wearing experience to customers. In the highly competitive ladieswear market in the PRC, the Group has won the favor of Chinese female consumers through its rich product hierarchy image and brand positioning.

During the first half of FY2021/22, revenue from the Group's ladieswear business was approximately RMB416.4 million, representing

a slight increase of 1.0% as compared to that of the corresponding period of last year. The contribution from the ladieswear business to the Group's total revenue was 7.7%. Revenue from the ladieswear brands were as follows:



Revenue from ladieswear business by brand							
	For the six months ended September 30,						
	20	21	20	20			
Brands	RMB million	% of ladieswear revenue	RMB million	% of ladieswear revenue	Change		
JESSIE	123.1	29.6%	133.9	32.5%	-8.0%		
BUOU BUOU	112.0	26.9%	107.3	26.0%	4.4%		
KOREANO and KLOVA	181.3	43.5%	171.2	41.5%	5.9%		
Total revenue from ladieswear business	416.4	100.0%	412.4	100.0%	1.0%		

Sales categories Self-operated Wholesale Total revenue from ladieswear busin			)21 % of	20	20		
Self-operated Wholesale Total revenue from			% of		2020		
Wholesale  Total revenue from		RMB million	ladieswear revenue	RMB million	% of ladieswear revenue	Change	
Total revenue from		392.2	94.2%	366.8	88.9%	6.9%	
		24.2	5.8%	45.6	11.1%	-47.1%	
iauleswear busir		416.4	100.0%	412.4	100.0%	1.0%	
RМВ		<b>8%</b> 1.2 million			<b>11.1%</b> 45.6 million		
<b>94.2%</b> 392.2 million	for the six rended Septe RM 416 millie	months mber 30  B	<b>88.9%</b> 366.8 millior		x months tember 30  1B 2.4		

Fashion Ladieswear – JESSIE

After enhanced development and growth for over 20 years, JESSIE brand has created a unique brand image and cultivated a loyal customer base. However, in light of severe competition in the ladieswear industry in China, and the fact that JESSIE lagged in its product adjustment and its key sales stores were affected by the pandemic and other factors, JESSIE's revenue for the first half of the financial year decreased by 8.0% to approximately RMB123.1 million, of which the revenue of self-operated business increased by 3.2% to approximately RMB104.1 million and revenue of wholesale business decreased by 42.4% to approximately RMB19.0 million, respectively.

Exposed to operational pressure, JESSIE management team actively explored methods such as refined product management and empowered enhancement marketing integration to cope with such pressures. During the first half of FY2021/22, in terms of channel construction, JESSIE continued to promote channel optimization and upgrades, and enhanced the competitiveness of sales channels through expanding (adjusting) locations, renovating and expanding new stores in fashion department stores, pedestrian streets, etc. As for self-operated channels, the quality of the direct operation has been improved through strengthening the

operation management and control of the direct operation sector; for distribution channels, the franchised operation management model was optimized. By way of collaboration and close coordination between customer service supervisors and sales supervisors, operation management has been promoted towards profession and refinement from five key dimensions, i.e., terminal team, commodities, VIP, marketing activities and incentive plans, thus actively empowering the franchised terminals.

In respect of product design, *JESSIE* has started to reorganize and adjust the structure of the design team, integrated resources of high-quality designers in the market, and made advancements in many aspects including product design, models and craftsmanship, color matching and material selection, so as to cater for the rapid changing fashion trend of ladieswear and enhance the "*JESSIE* Style" of new season products.





of BUOU BUOU has driven the remodeling of a series of stores through upgrading the image of some benchmark stores, reorganizing the display and matching styles of commodities, and uniformly training and guiding front-line sales staff.

In terms of channel upgrades, **BUOU BUOU** has optimized the structure of existing channels through the expansion of high-quality channels. Through continuous expansion and optimization of channel construction, in addition to traditional department stores, the team of BUOU BUOU has strived to embrace shopping malls and fashion department stores and regarded pop-up stores as supplements to offline physical stores; meanwhile, some franchisees have actively transformed their identities, i.e., from a franchise agency relationship to a cooperative operation relationship, to achieve win-win prospects.

In terms of product design, the **BUOU BUOU** team has paid attention to the young and new generation of consumer groups and cultivated the same as key customer groups. Through analyzing the clothing preferences of the younger generation, youthful elements have been brought into product innovation. Meanwhile, new product matching styles have been delivered to target consumers in an all-round way through new media platforms such as official accounts, WeChat accounts, and WeChat

Fashion Ladieswear – KOREANO and KLOVA

By virtue of over 31 years of brand accumulation, the stable and mature operation model of full direct operation channel, the loyalty and recognition of a wide membership and customer base and good product design and development capabilities and other advantages, the results of KOREANO and KLOVA showed prominent achievement in the ladieswear business sector in the past half year. Revenue from KOREANO and KLOVA during the first half of FY2021/22 was approximately RMB181.3 million, representing an increase of 5.9% from the corresponding period of the previous year.

In terms of product operations, KOREANO and KLOVA continued to adhere to stable pricing and retail price strategies, and always insisted on the product design presentation of "Fashion, High-end, Comfort and Customization", to strengthen VIP membership services and experience, and enhance brand power and reputation.

In terms of channel construction, in the first half of the financial year, in order to match the sustainable growth for the next three years, KOREANO and KLOVA have accelerated their channel expansion and layout, and at the same time, further optimized store compensation incentive plans to establish an effective and healthy

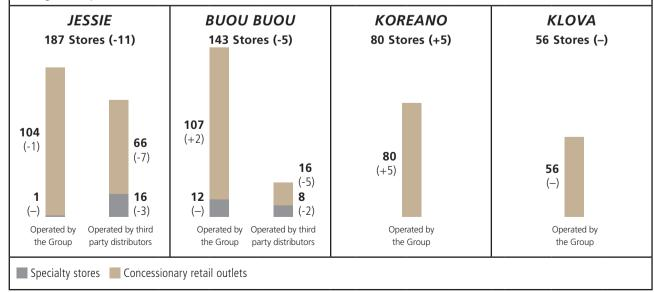
through the establishment and evaluation of various store employee incentive policies. In terms of brand promotion, in the first half of the financial year, KOREANO and KLOVA participated in the "New Product Release on New York Fashion Week" catwalk event, and simultaneously promoted brands through new media channels such as Douvin, Weibo, our WeChat official account, etc., by way of short videos to encourage brand power enhancement and membership

### **Business Channel Construction of Fashion Ladieswear**

As at September 30, 2021, the total number of retail stores of the Group's ladieswear business (net) decreased by 11 to 466, self-operated retail stores (net) increased by 6 to 360 and retail stores operated by third party distributors (net) decreased by 17 to 106, respectively. Self-operated retail stores and those operated by third party distributors accounted for 77.3% and 22.7% of the entire retail network, respectively. Of the total retail stores of the Group's ladieswear business, approximately 60.3% are located in first and second-tier cities (i.e. Beijing, Shanghai, Guangzhou, Shenzhen and provincial capital cities in China) and approximately 39.7% are located in third-tier cities or below.

Retail network brea	Retail network breakdown by ladieswear brand									
	JES	SIE	виои	виои	KORE	ANO	KLC	VA	To	tal
As at September 30, 2021	Number of stores	Change	Number of stores	Change	Number of stores	Change	Number of stores	Change	Number of stores	Change
Specialty stores										
Operated by the Group Operated by third party	1	-	12	_	-	-	_	_	13	_
distributors	16	-3	8	-2	-	-	_	_	24	-5
Subtotal	17	-3	20	-2	_	_	_	_	37	-5
Concessionary retail outlets										
Operated by the Group Operated by third party	104	-1	107	2	80	5	56	_	347	6
distributors	66	-7	16	-5	_	_		_	82	-12
Subtotal	170	-8	123	-3	80	5	56	_	429	-6
Total	187	-11	143	-5	80	5	56	-	466	-11

Change: Compared with those as at March 31, 2021



		Septe	As at ember 30, 2021	As at March 31, 2021	Chango
Eastern China			56	60	-2
Central China			154	158	-2
Northern China			53	47	(
Northeast China			56	59	-:
Northwest China			85	90	-!
Southwest China			62	63	-
Region:	angsu, Anhui, Zhejiang,	, Shanghai, Fujian, Shan	dong	477	-1
Region: Eastern China: Ji Central China: H Northern China: B Northeast China: Li Northwest China: X	ubei, Hunan, Henan, Jia eijing, Tianjin, Hebei aoning, Jilin, Heilongjia injiang, Gansu, Qinghai ichuan, Tibet, Chongqin	angxi, Guangdong, Guar ing, Inner Mongolia i, Shaanxi, Ningxia, Shar	dong ngxi, Hainan	154 158	-1
Central China: H Northern China: B Northeast China: Li Northwest China: X	ubei, Hunan, Henan, Jia eijing, Tianjin, Hebei aoning, Jilin, Heilongjia injiang, Gansu, Qinghai	angxi, Guangdong, Guar ing, Inner Mongolia i, Shaanxi, Ningxia, Shar	dong ngxi, Hainan	450	56 60
Region: Eastern China: Ji Central China: H Northern China: B Northeast China: Li Northwest China: X Southwest China: Si	ubei, Hunan, Henan, Jia eijing, Tianjin, Hebei aoning, Jilin, Heilongjia injiang, Gansu, Qinghai ichuan, Tibet, Chongqin	angxi, Guangdong, Guar ing, Inner Mongolia i, Shaanxi, Ningxia, Shar g, Yunnan, Guizhou	dong ngxi, Hainan nxi	450	

### **Diversified Apparels Business**

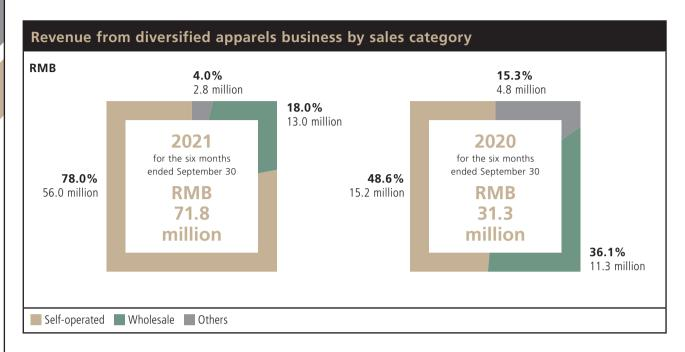
During the first half of FY2021/22, revenue from our diversified apparels business was approximately RMB71.8 million, representing an increase of 129.2% as compared to that of the corresponding period of last year. As the Group adhered to the overall strategy of

"focusing on our principal business and shrinking diversification", the contribution from the diversified apparels business such as the MAN and HOME brands to the Group's total revenue further dropped. However, the school uniform business developed by the Group in 2016 recorded a significant growth

in the first half of the financial year. Therefore, the proportion of the overall diversified apparels business in the Group's total revenue increased slightly to 1.3% from the corresponding period of the previous year. Revenue from diversified apparels brands during the first half of the financial year were as follows:

Revenue from diversified apparels business by brand						
	For the six months ended September 30,					
	20	21	20	20		
Brands	RMB million	% of diversified apparel business revenue	RMB million	% of diversified apparel business revenue	Change	
Sameite	55.8	77.7%	12.4	39.6%	348.7%	
Other brands and others	16.0	22.3%	18.9	60.4%	-15.3%	
Total revenue from diversified apparels business	71.8	100.0%	31.3	100.0%	129.2%	

Revenue from diversified apparels business by sales category							
		For the six months ended September 30,					
	20	21	20				
Sales categories	RMB million	% of diversified apparel business revenue	RMB million	% of diversified apparel business revenue	Change		
Self-operated	56.0	78.0%	15.2	48.6%	268.1%		
Wholesale	13.0	18.0%	11.3	36.1%	14.3%		
Others*	2.8	4.0%	4.8	15.3%	-40.6%		
Total revenue from diversified apparels business	71.8	100.0%	31.3	100.0%	129.2%		
* Represents rental income							





School uniform business – Sameite During the first half of FY2021/22, the school uniform business under the diversified apparels business segment remained in operation under Sameite. Adhering to the clothing design concept of "carrying education with clothes and inheriting culture with clothes", the *Sameite* brand insists on providing students with safe, comfortable, fashionable and functional school

uniforms, and expects to dress every child in the uniform of his or her dream as its mission. Currently, *Sameite* serves more than 500 schools, with an annual supply of over one million pieces.

During the past half year, the Sameite brand continued to promote the upgrading of channels, and through cooperation with well-known domestic education groups and benchmark schools, to increase revenue and expand market coverage. At the same time, the Sameite brand continued to pursue leadership in products, and increase core brand coverage by upgrading techniques, creating popular styles, etc. Through the innovative independent digital system, we launched online retailing and crossregional distribution, and launched

the independent campus apparel, which was well received by schools.

In the first half of the financial year, the Sameite brand won the title of the Strategic Partner of Maitian Welfare (麥田公益戰略合作夥伴), the Special Award in the 2021 China School Uniform Design Competition in terms of primary school student sport collection. First Prize in the 2021 China School Uniform Design Competition in terms of high school student sport collection, the 2020 China Top Ten Popular School Uniform Brand Award, the Reliable Quality Product in the PRC and the Leading Quality Brand in the PRC School Uniform Industry, etc.

During the first half of FY2021/22, contract orders for the school uniform business of Sameite recorded an increase of 98.8% as compared to that of the corresponding period of last year, and revenue amounted to approximately RMB55.8 million, representing an increase of 348.7% as compared to that of the corresponding period of last year.

### Other Diversified Apparels Business

Since FY2018/19, the Group started to downsize the diversified apparels business segment comprehensively. This resulted in the significant reduction in size of the MAN and HOME brands during the past financial years and the first half of this financial year. Children's wear business has been cooperated with the Japanese brand of *Petit main* and expanded its business with online platforms. As the brand

awareness is low in China

and the commodity supply chain has not been established, the overall operation was moderate.

#### **ONLINE SALES**

Online sales channel has been a key focus of the Group for vigorous development. Since the Group's strategic transformation in 2018, it continued to show high-quality growth.

In the development of online platforms in the past half year, online channels have been further transformed and expanded. In 2021, based on omni-channel layout. online platforms have been gradually expanded through Jingdong, Douyin and other channels, and the Group had realized sales in more channels. Meanwhile, except online direct sales channels like Tmall, Vipshop, Jingdong and Douyin, the Group also focused on improving the operating efficiency of online distributors by streamlining, efficiency improvement and operation refinement.

In terms of brand building, the Group enhanced efficiency through the establishment of a new crowd tag; increased the page stay time of customers through continuous store visual upgrading; built category trend words with the industry, to attract consumers' attention, and repeatedly appear on the hot searches.

The Group adhered to the development of online platforms to keep pace with the times. In addition to actively breaking the inherent thinking and cooperation with emerging short



video platforms, the Group also continued to focus on developing the coverage of online omni-channel live broadcasting businesses. For example, as of September 30, 2021, more than 95% of *Bosideng* brand's revenue from Douyin came from live broadcasts. At the same time, the Group mainly cooperated with the KOL (i.e. key opinion leaders), who are popular among consumers on various platforms, for live broadcasts.

In terms of member maintenance and expansion, as of September 30, 2021, the flagship store at Tmall of *Bosideng* brand attracted approximately 4.88 million members, and more than 11.40 million fans; *Bosideng* brand WeChat account attracted more than 6.00 million fans; especially noteworthy was that the *Bosideng* brand attracted more than 2.20 million fans at Douyin platform in just half a year; on the

whole, the proportion of young and new consumer groups under the age of 30 had steadily increased.

After the successful destocking in the past year, with the further upgrading of the brand and product innovation in the first half of the financial year, the proportion of product sales revenue in the middle and high price segment of the Group had steadily increased.

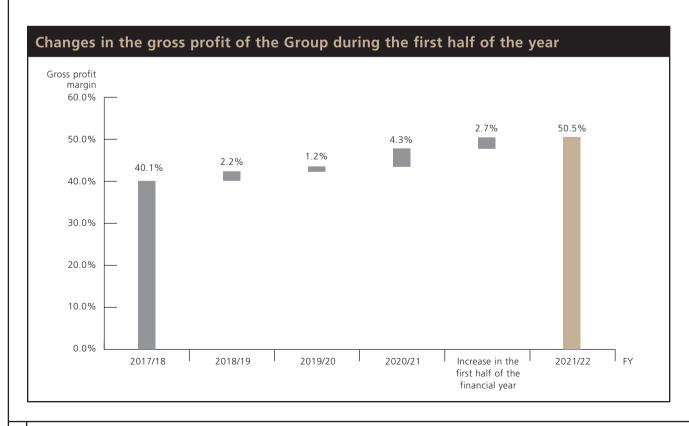
During the first half of FY2021/22, revenue from the total online sales of the Group's brands was RMB706.9 million, representing a year-on-year increase of 31.5%. Revenue from the online sales of the branded down apparels and ladieswear businesses for the period was approximately RMB661.0 million and RMB41.7 million, accounting for 19.0% and 10.0% of the revenue of each business, respectively. By sales categories, revenue from the self-

operated and wholesale businesses through the Group's online sales amounted to approximately RMB389.6 million and RMB317.3 million, respectively.

#### **GROSS PROFIT**

During the first half of FY2021/22, gross profit of the Group increased by 22.2% as compared to that of the corresponding period of last year, from approximately RMB2,227.3 million to RMB2,720.8 million. With the successful brand upgrading and product upgrading, the gross profit margin increased by 2.7 percentage points as compared to that of the corresponding period of last year, from 47.8% to 50.5%.

The gross profit margin of the Group has continued to increase steadily year by year, surpassing the highest level in its history.



Gross profit margin of the branded down apparel business increased by 4.7 percentage points to 61.1%, mainly because during the past half year, with the successful brand reshaping, the key products of the Bosideng brand under the down apparel business were mainly high-unit price products, with a significantly upgraded product structure as compared with the

corresponding period of last year. It is inseparable from the Group's "Brand Leadership" model since its strategic transformation in 2018, its adherence to product innovation and channel upgrading, and devotion to the strategic goal of building the "world leading expert in down apparel". The gross profit margin of the OEM management business recorded an increase of 1.0 percentage point to 19.1% through various measures to strictly control costs and expenses. The gross profit margin of the ladieswear business was basically the same at 73.6% as compared to that of the corresponding period of last year.

The table below sets out the analysis on the gross profit margin of each brand:

	For the six months e	ended September 30,	
Brands	2021	2020	Change in percentage point
Bosideng Snow Flying Bengen	62.6% 41.1% 6.2%	57.1% 42.4% 45.7%	5.5 -1.3 -39.5
Branded down apparel business	61.1%	56.4%	4.7
OEM management business	19.1%	18.1%	1.0
JESSIE BUOU BUOU KOREANO and KLOVA	67.4% 68.8% 80.8%	69.3% 71.7% 78.1%	-1.9 -2.9 2.7
Ladieswear business	73.6%	73.6%	0.0
Diversified apparels business	28.2%	49.3%	-21.1
The Group	50.5%	47.8%	2.7

#### **OPERATING PROFIT**

During the first half of FY2021/22, the Group's operating profit increased by 19.6% to approximately RMB797.0 million. Operating profit margin was 14.8%, representing an increase of 0.5 percentage points as compared to 14.3% of the corresponding period of last year, mainly due to the contribution from the branded down apparel business and the OEM management business.

### **DISTRIBUTION EXPENSES**

During the first half of FY2021/22. the Group's distribution expenses, mainly comprising of advertising and promotion expenses, depreciation charge of right-of-use assets, contingent rents and sales personnel expenses, amounted to approximately RMB1,614.2 million, representing an increase of 33.5% as compared to approximately RMB1,209.0 million of the corresponding period of last year. The Group's distribution expenses accounted for 29.9% of its total revenue, representing an increase of 4.0 percentage points as compared to 25.9% of the corresponding period of last year. The increase in distribution expenses was mainly due to the Group's efforts in the construction of terminal stores for the branded down apparel business, as well as the enhanced brand promotion and marketing efforts, which led to an increase in related expenses in the first half of the financial year.

#### **ADMINISTRATIVE EXPENSES**

The Group's administrative expenses, mainly comprising of salary and welfare, amortization of option fees, depreciation and consultancy expenses, amounted to approximately RMB452.8 million in the first half of the financial year. representing an increase of 16.0% as compared to approximately RMB390.3 million of the corresponding period of last year, mainly due to the amortization of the share-based payments incurred in the first half of FY2021/22 from the options to third parties granted in the second half of last year. The proportion of administrative expenses to the Group's total revenue remained stable compared to that of the corresponding period of last year.

#### **FINANCE INCOME**

During the first half of FY2021/22, the Group's finance income increased by 26.0% to approximately RMB130.7 million from approximately RMB103.7 million in the corresponding period of last year. The increase was mainly due to the increase in interest income from deposits of the Group during the period and the income recorded on financial assets classified as fair value through profit or loss (FVPL).

#### **FINANCE COST**

During the first half of FY2021/22, the Group's finance costs decreased to approximately RMB103.8 million, representing a decrease of 15.2% as compared to that of the corresponding period of last year. The decrease was mainly due to the year-on-year decrease in the foreign exchange losses on the OEM management business during the period.

#### **TAXATION**

Income tax expenses increased from approximately RMB156.4 million in the first half of FY2020/21 to approximately RMB196.8 million in the first half of FY2021/22. The effective tax rate was approximately 23.9%, which approximated to the standard PRC income tax rate of 25%.

#### **DIVIDENDS**

The Board recommended the payment of an interim dividend of HKD4.5 cents (equivalent to approximately RMB3.7 cents) per ordinary share for the six months ended September 30, 2021. The interim dividend will be paid on or around January 11, 2022 to shareholders whose names appear on the register of members of the Company on December 22, 2021.

### LIOUIDITY AND FINANCIAL **RESOURCES**

During the first half of the financial year, the Group's net cash used in operating activities amounted to approximately RMB1,223.8

million, net cash generated from investing activities amounted to approximately RMB2,493.0 million and net cash used in financing activities amounted to approximately RMB1,121.8 million. As at September 30, 2021, cash

and cash equivalents amounted to approximately RMB1,895.4 million.

As at September 30, 2021, the distribution of cash and cash equivalents by currency was as follows:

	RMB'000
Renminbi	1,153,336
US dollar	275,706
Pound sterling	3,922
Vietnamese dong	1
Hong Kong dollar	459,449
Japanese yen	89
European dollar	2,901
Total	1,895,404

In order to obtain higher returns on the Group's available cash reserves, the Group has invested in other financial assets, including capital guaranteed short-term investments with banks in the PRC, capital nonguaranteed short-term investments with banks and other financial institutions in the PRC, and other financial securities. The expected but unquaranteed returns of capital guaranteed short-term investments with banks ranged from 1.86% to 3.50% per annum. Other financial securities refer to trading stocks held by Shuo Ming De Investment Co., Ltd ("Shuo Ming De Investment"). Shuo Ming De Investment invested approximately RMB224,921,000 in February 2018 to subscribe for

12,184,230 non-public issued shares of Jinhong Fashion Group Co., Ltd. (a company listed in Shanghai Stock Exchange with stock code: 603518) ("Jinhong Group") at subscription price of RMB18.46 per share. Due to the bonus issue of shares by Jinhong Group in May 2019, the number of shares held by Shuo Ming De Investment increased to 17,057,922 shares, and the investment cost adjusted to RMB13.19 per share. In July 2021, Shuo Ming De Investment reduced its shareholding in Jinhong Group by 2,787,223 shares by way of centralized bidding, at an average price of RMB24.60 per share. It currently still holds 14,270,699 shares, representing less than 5% shareholding in Jinhong Group.

As at September 30, 2021, the bank borrowings of the Group amounted to approximately RMB1,011.0 million (March 31, 2021: approximately RMB670.9 million) and the carrying amount of liability component of the convertible bonds was approximately RMB1,613.6 million (March 31, 2021: approximately RMB1,609.5 million). The gearing ratio (being total borrowings/total equity) of the Group was 23.2% (March 31, 2021: 20.3%).

As at September 30, 2021, the distribution of borrowings by currency unit and types of interest rate adopted were as follows:

Types of interest rate	US dollars RMB million	HK dollars RMB million	Japanese yen RMB million	Renminbi RMB million	Total RMB million
Floating interest rate	453.9	291.6	263.5	_	1,009.0
Fixed interest rate	-	-	-	2.0	2.0
Total	453.9	291.6	263.5	2.0	1,011.0

The Group anticipates that it will be able to arrange with its lenders to obtain new loans to replace the existing borrowings as they fall due in the foreseeable future. and if it is not available, the Group has sufficient cash and assets held for sale to meet its borrowing repayment requirements.

### **SIGNIFICANT** INVESTMENTS HELD. **MATERIAL ACQUISITIONS** AND DISPOSALS OF SUBSIDIARIES, AND **FUTURE PLANS FOR MATERIAL INVESTMENTS OR CAPITAL ASSETS**

During the first half of FY2021/22. there were no significant investments held, nor were there any material acquisitions or disposals of subsidiaries, associates or joint ventures. There were also no material investments or additions of capital assets authorized by the Board as at September 30, 2021.

#### **CONTINGENT LIABILITIES**

As at September 30, 2021, the Group had no material contingent liabilities. (March 31, 2021: Nil)

#### **CAPITAL COMMITMENTS**

As at September 30, 2021, the Group had outstanding capital commitments in respect of plant, property and equipment amounting to approximately RMB34.6 million (March 31, 2021: RMB12.9 million).

#### **PLEDGE OF ASSETS**

As at September 30, 2021, bank deposits amounting to approximately RMB1,187.9 million had been pledged to banks for

the purpose of bank borrowings, and bills payable and letter of credit financing (March 31, 2021: approximately RMB657.3 million).

### FINANCIAL MANAGEMENT AND TREASURY POLICY

The financial risk management of the Group is the responsibility of the Group's treasury function at its head office. The Group adopted prudent funding and treasury management policies while prioritizing risk prevention and maintaining a sound cash management strategy. The Group's source of funding during the first half of FY2021/22 was primarily raised by cash generated from operating activities and/ or bank borrowings. The major objective of the Group's treasury policies is to appropriately improve the comprehensive income level of funds on the basis of ensuring liquidity.

### **FOREIGN CURRENCY EXPOSURE**

The business operations of the Group were conducted mainly in China with revenue and expenses of the Group's subsidiaries denominated in Renminbi, and therefore, the Group has chosen Renminbi as the reporting currency. Some of the Group's cash and bank deposits were denominated in Hong Kong dollars or US dollars. The Company and some of its overseas subsidiaries selected US dollars as their functional currency. Any significant exchange rate fluctuations of Hong Kong dollars, US dollars and Pound sterling or against each entity's respective functional currency may have a material impact on the Group.

In face of the currency market instability, the Group will make use of forward contracts and foreign exchange swaps to mitigate the exchange rate risk as and when appropriate.

### **CORPORATE CULTURE**

The Group attaches great importance to the construction and inheritance of corporate culture. We firmly believe that corporate culture is the foundation for the Group to realize the "100-year brand, 100 billion dreams". It is the gene and essence of the corporation and brand in the entrepreneurial process. the soul and bloodline that run through the development of the corporation, and the driving force, spiritual pillar and guiding direction of development. In the course of the development of the Group, the excellent corporate culture with Bosideng's characteristics has been condensed, and a large number of outstanding backbones with Bosideng genes have emerged. It is precisely because of the strong cultural traction that the Group has successfully completed the strategic transformation of the past three years and laid the foundation for future strategy implementation. The Group advocates the practice of corporate culture, and unites the team's efforts with excellent corporate culture, to form highly consistent team ideas and concepts and highly consistent goals and actions and ensure the efficient achievement of strategic goals. Looking into the future, in order to achieve the strategic deployment of becoming the "world leading expert in down apparel", the Group continues to innovate the implementation of corporate culture. Through the implementation of

corporate cultural behaviors, cadres at all levels lead by example, set benchmarks and use symbiotic learning and transformation, so that every employee can perceive and implement corporate culture.

### TALENT DEVELOPMENT

In order to better support the achievement of the Group's talent training goals and undertake the strategic implementation for the next three years, the Group also attaches great importance to the cultivation of talents. After years of accumulation, we have completed the construction of a scientific system for talent training. From strategic interpretation, business path analysis, organizational structure inventory, job classification, to clear organization and personnel capabilities, competence standards, evaluation standards, evaluation process and other aspects involved in the talent training process have completed multiple rounds of iterations, perfectly adapting to the strategic implementation. On the one hand, the Group insists on introducing leading talents from outside to match market changes, lead industry development, and establish leading advantages. On the other hand, the Group will also continue to develop outstanding cadres, experts and strategic reserve talents internally.

The Group believes that talents are the cornerstone of brand development, and designers are the creators of core competitive products. Focusing on the goal of becoming the "world leading expert in down apparel", the product design team always takes the long-term goal of talent strategy

to create a leading, diversified, professional and highly-creative organization. While actively introducing outstanding talents, the Group also focuses on helping the core team grow, constantly creating an atmosphere of organizational learning in the process, creating a reproducible knowledge system, establishing a scientific operation system, clarifying leading indicators. using motivational scores to inspire team passion, and adopting a regular accountability system to allow the team to carry out sustainable and iterative innovation and creation, and continue to produce refreshing products.

Store staff are the key contact for customers to perceive value. Therefore, the Group has gradually established a retail model with stores as the core force in the strategic deployment and development of the past three years, continuously strengthening the training of store staff, creating a younger store team with strong learning ability, continuously improving business skills and providing customers with quality services.

## **HUMAN RESOURCES**

As of September 30, 2021, the Group had 9,458 full-time employees (March 31, 2021: 9,028 full-time employees), representing a period-on-period increase of 430 employees. Staff costs for the six months ended September 30, 2021 (including Directors' remuneration in the form of salaries, other allowances and equity-settled share-based transaction expenses) were approximately RMB595.3 million (during the same period

of the previous financial year: approximately RMB600.5 million).

Based on the strategic deployment of the Group to become the "world leading expert in down apparel", the Group focuses on the value creation that customers explicitly perceive, linking the Group's strategic core capabilities. Based on the present and looking to the future, the Group continues to strengthen the identification and development of strategic key employees and actively reserves the new generation of young talents. In the first half of the financial year, the Group actively expanded the diversified and professional talents and generation forces, and at the same time opened up the development path of the talents throughout the life cycle. Regarding the campus recruitment project carried out every year, the Group has been iteratively upgraded in recent years to mainly focus on domestic 985 and 211 colleges and universities. The talent selected tends to focus on the reserve forces of postgraduates and high-quality overseas study backgrounds. From graduates to group executives, the Company has opened up an entire training path, and gradually formed an operating mechanism that provides opportunities for those who want to accomplish, a stage for those who can accomplish and rewards those who succeeds. The Group hopes to gradually cultivate a group of outstanding reserve forces at all levels through largescale professional training and personalized teaching.

The Group's remuneration and bonus policy is primarily based on duties, performance, outstanding

# Management Discussion and Analysis

contribution and length of service of each employee with reference to prevailing market conditions. To provide a comfortable and harmonious living environment to employees of the Group, the Group offered staff dormitories with hotel-style management services or corresponding accommodation subsidies to those non-local university graduates, professional technicians and management staff who did not have a place of residence in Changshu once they were employed by the Group.

Details of the movement in the Options during the six months ended September 30, 2021 are included in the table below:

			Number	of Options				
Category of participants	As at March 31, 2021	Granted during the reporting period	Exercised during the reporting period (Note 1)	Cancelled during the reporting period	Lapsed during the reporting period	As at September 30, 2021 (Note 2)	Date of grant of Options	Exercise price of Options per Share (Note 3)
Directors								
Rui Jinsong	74,640,000	-	-	_	-	74,640,000	26/10/2018	HKD1.07
	30,000,000	-	9,000,000	-	-	21,000,000	23/04/2020	HKD1.94
	104,640,000	-	9,000,000	-	-	95,640,000		
Huang Qiaolian	8,000,000	_	_	_	_	8,000,000	23/04/2020	HKD1.94
	8,000,000	-	-	-	-	8,000,000		
Others								
Employees	13,668,000	-	12,632,000	-	-	1,036,000	05/03/2018	HKD0.69
	155,298,000	-	3,706,000	-	2,340,000	149,252,000	26/10/2018	HKD1.07
	292,000,000	_	52,502,000	1,368,000	5,200,000	232,930,000	23/04/2020	HKD1.94
Consultant	100,000,000	_	_	_	_	100,000,000	23/10/2020	HKD3.41
	560,966,000	-	68,840,000	1,368,000	7,540,000	483,218,000		
Total	673,606,000	-	77,840,000	1,368,000	7,540,000	586,858,000		

### Notes:

- The weighted average closing price of the Shares immediately before the dates on which the Options were exercised was approximately HKD5.50 (for Options exercised by Rui Jinsong (an executive Director)) and approximately HKD5.77 (for Options exercised by others).
- 2. As at September 30, 2021, the Company had a total of 586,858,000 outstanding Options, of which:
  - 2.1. 1,036,000 Options were granted on March 5, 2018 under the Share Option Scheme and have been fully vested;
  - 2.2. 223,892,000 Options were granted on October 26, 2018 under the Share Option Scheme, of which:
    - 2.2.1. 1,168,666 Options had been vested;
    - 2.2.2. 39,483,333 Options shall be vested during the period commencing from October 26, 2021 and ending on October 25, 2022;
    - 2.2.3. each of the 30,543,333 Options shall be vested during each of the year ending on October 25, 2023, 2024, 2025, 2026 and 2027, respectively; and
    - 2.2.4. 30,523,336 Options shall be vested during the period commencing from October 26, 2027 and ending on October 25, 2028;
  - 2.3. 261,930,000 Options were granted on April 23, 2020 under the Share Option Scheme, of which:
    - 2.3.1. 34,570,000 Options have been vested;
    - 2.3.2. 97,440,000 Options shall be vested during the period commencing from July 23, 2022 and ending on July 22, 2024; and
    - 2.3.3. 129,920,000 Options shall be vested during the period commencing from July 23, 2023 and ending on July 22, 2024.
  - 2.4. 100,000,000 Options were granted on October 23, 2020 under the Share Option Scheme, of which:
    - 2.4.1 30,000,000 Options shall be vested during the period commencing from October 23, 2021 and ending on October 22, 2024;
    - 2.4.2 30,000,000 Options shall be vested during the period commencing from October 23, 2022 and ending on October 22, 2024; and
    - 2.4.3 40,000,000 Options shall be vested during the period commencing from October 23, 2023 and ending on October 22, 2024.
- 3. The closing price of the Shares immediately before the respective dates of grant (being August 5, 2016, March 5, 2018, October 26, 2018, April 23, 2020 and October 23, 2020) was HKD0.69, HKD0.68, HKD1.08, HKD1.97 and HKD3.44 per Share, respectively.

Further, details of the movement in the awarded Shares which remained outstanding under the Share Award Schemes during the six months ended September 30, 2021 are included in the table below:

	Number of awarded Shares								
Category of participants	Outstanding as at March 31, 2021	Granted during the reporting period	Vested during the reporting period	Lapsed during the reporting period	Outstanding as at September 30, 2021				
Directors									
Rui Jinsong	30,000,000	_	9,000,000	_	21,000,000				
Huang Qiaolian	8,000,000	_	-	_	8,000,000				
Others									
Others	49,000,000	_	14,700,000	_	34,300,000				
Total	87,000,000	-	23,700,000	-	63,300,000				

### **CONVERTIBLE BONDS**

On December 4, 2019, the Company, as issuer, and Citigroup Global Markets Limited and China International Capital Corporation Hong Kong Securities Limited, as managers, entered into the Subscription Agreement in relation to the issuance of the Convertible Bonds which was completed on December 17, 2019. The aggregate issuance amount of the Convertible Bonds was USD275 million, and the net proceeds from the Subscription was approximately USD271 million, all of which have been used in accordance with the intended use as disclosed in the Company's announcement dated December 5, 2019. For details of the usage,

please refer to the "Convertible Bonds" section under the "Report of Directors" of the Company's 2020/21 annual report.

The Convertible Bonds bear simple coupon interest at 1% per annum, and the interest shall be payable semi-annually. The Convertible Bonds may be converted into Shares pursuant to the terms and conditions of the Subscription Agreement. The rights of the bondholders to convert the Convertible Bonds into Conversion Shares are as follows:

 subject to redemption options pursuant to the terms and conditions of the Subscription Agreement, conversion rights are exercisable at any time from January 27, 2020 to December 7, 2024 (both days inclusive) at the bondholders' option;

- at the initial conversion price being HKD4.91 per share (subject to adjustments in the manner provided in the terms and conditions of the Subscription Agreement), the Convertible Bonds would be convertible into a maximum of 438,470,977 Conversion Shares; and
- the conversion price has been adjusted thrice as follows:

# Management Discussion and Analysis

Effective Date	Adjustment to Conversion Price	Maximum number of Conversion Shares	Outstanding amount of Convertible Bonds as at the effective date
August 27, 2020	HKD4.91 per share adjusted to HKD4.73 per share	455,156,976	USD275,000,000
December 19, 2020	HKD4.73 per share adjusted to HKD4.67 per share	461,004,817	USD275,000,000
August 26, 2021	HKD4.67 per share adjusted to HKD4.56 per share	472,125,548	USD275,000,000

As at September 30, 2021, no Convertible Bonds had been converted into new Conversion Shares.

For further details of the Convertible Bonds, please refer to the Company's announcements dated December 5, 2019, December 17, 2019, August 21, 2020, December 3, 2020, and August 20, 2021, respectively.

## **SUBSEQUENT EVENTS**

168.46 million Options lapsed after September 30, 2021.

Since 2016, the Group has granted 851.5 million Options to 142 core employees and 348.5 million awarded Shares to 99 core employees, with an aggregate of approximately 1.2 billion Options and awarded Shares to a total of 142 core employees.

The purpose of the Group's granting Options and awarded Shares is to recognize and reward, with equity incentives, the Group's directors and core management team for their contributions to promoting the brand transformation and upgrading and the improvement of the results of the Group, as well as to further stimulate the Group's sustainable, stable and high-quality growth in the future.

In formulating the mechanism for the vesting of Options and awarded Shares, the Group conducts multidimensional assessment on each grantee. This reflects not only the achievement of overall revenue, net profit and other performance indicators at the Group level and the achievement of revenue, net profit and other performance indicators at various business division levels, but also the breakdown on the achievement of individual key performance indicators (KPI).

The Group upholds the principles of objectivity and fairness in conducting the evaluation on the vesting of Options and awarded Shares. Where the performance indicators at the Group level and

individual KPI assessment indicators are both reached, Options and awarded Shares are normally vested; for those that cannot be fulfilled for various reasons, the relevant Options and awarded Shares will be cancelled or lapsed in accordance with the Grant Letter of the Award Shares (獎勵股份授予函), the Grant Letter of the Share Options (購股權授予函) and the Implementation Rules.

As at November 25, 2021, among all Options granted by the Group, 42% were vested, 32% were to be vested and 26% were cancelled or lapsed. Among all awarded Shares granted by the Group, 76% were vested, 18% were to be vested and 6% were cancelled or lapsed. Among all Options and awarded Shares granted, 52% were vested, 28% were to be vested and 20% were cancelled or lapsed.

Most of the cancelled or lapsed Options were granted on October 26, 2018. Among them, the vesting of 30% of the second batch and 40% of the third batch (the "Batch of Share Options") were mainly subject to the assessment of the performance indicators of the Bosidena brand in FY2019/20 and FY2020/21 and the individual KPI indicators. At the beginning of 2020, the Bosideng brand performance was affected to a certain extent by COVID-19, resulting in the non-fulfillment of the performance target for the vesting of the Batch of Share Options, and thus the lapse of the same (accounting for approximately 70% of the total number of Options granted on October 26, 2018).

In the future, the Group will continue to promote equity incentive mechanisms that covers more core backbone employees, with the strategic transformation of the Group and the continuous improvement of its results, and hope to share the joy of success with more core employees, promoting the unity of employee interests and the development of the Group.

Save as disclosed above, no other material events happened subsequent to September 30, 2021 and up to the date of this report.

# **FUTURE OUTLOOK**

2021 is the opening year of the Group's new three-year struggle. From the perspective of China's economic development in the post-epidemic era, with the strong recovery of China's economy, China's international voice and the influence of Chinese brands in the world grow stronger day by day. The rise of a great power is unstoppable. From the perspective of down

wear category development, with the upgrading of consumption, the scale of China's down apparel market has grown significantly, international professional down wear brands and four-season brands have competed to develop in the Chinese market, with increasingly high brand concentration, obvious high-end trend of down apparel, and more apparent siphon effect of leading brands. From the perspective of Chinese brand development, standing at the new starting point of the "14th Five-year Plan", Chinese brands have ushered in the golden age of the rise of "new domestic products", greeted the Chinese era of consumer heart dividend of domestic goods brand era. We will consolidate the leading target, think the future with the perspective of crossing times, and make sure that we predict for ten years, think for three years and carefully practice every year. We will make leading breakthroughs on key points and climb to a new peak for "world leading" brand and results through innovation, high quality supply and innovating new consumption needs. We strive to win in the fight of brand upgrading and high quality development, which allows us to develop in the global market with a slogan of "World Down Apparel, China Bosideng".

### Down apparel business: By

focusing on positioning itself as the "world leading expert in down apparel", the Group took its customer-value-oriented approach, continued to insist on the "Brand Leadership" development model, and used its brand power to lead

the products, channels, retail, supply chain and other aspects to work together, which gained favor by mainstream consumers. At the same time, we deployed our midend Snow Flying and cost-effective and affordable Bengen brand down apparel, and took the initiative to strive for online channels through model innovation to stabilize and expand our market share.

# Channel Upgrading

Through continuous attention to the "2+13" core cities and targeting core cities and mainstream business districts, the Group focused on core stores and further improved channel upgrading. At the same time, the Group continuously improved the image of terminal stores, enhanced the sales capabilities of professional shopping guides, and improved innovative digital retail operations to enhance precise customer expansion and membership operations, thereby improving the sales ability and efficiency of terminal stores.

## **Product Leadership**

The Group has always taken its customer-value-oriented approach in its product innovation. The Group has established an end-toend product development model centered on user value, to drive the steady upgrading of commodity structure. In terms of product innovation, the Group attached importance to the integration of global superior resources, with a focus on innovative R&D and fashion design, and delivered brand genes with original designs to enhance product value with leading technology. In terms of product operation, based on the

# Management Discussion and Analysis

profiles of different store types, the products are accurately delivered to customers. Besides, the Group continuously improved sales maximization and inventory rationalization by use of digital operation.

in the product, channel and brand power and other aspects of the ladieswear brands, the Group will find the advantages of each brand under the increasingly fierce competitive environment. The

Group will continuously boost the operational and management efficiency of ladieswear business units, to achieve the healthy growth of the ladieswear business.

# Spread Innovation

Brand events continue to improve, ignite user awareness, and increase in popularity. The Group further added new media input by optimizing media advertising and strengthening the effect of brand advertising by digital research and analysis, to contribute to the improvement of results. In terms of content marketing, the Group will establish and operate the perception of consumers through quality brand content to contribute to the upgrading of the brand image.

### **OEM** management business:

Continuously deepening the strategic partnership with core customers, the Group improved its service capabilities by further integrating overseas production resources, while further expanding the share of down apparel products making use of its advantages in down apparel production, in order to strengthen the long-term and stable strategic cooperation relationship with core customers.

### Fashionable ladieswear business:

The Group will continue to take advantage of its unique advantages to develop each of its ladieswear brand businesses, and expand synergy among brands through resource sharing among brands. Through the gradual improvement



# INDEPENDENT REVIEW REPORT



# Review report to the board of directors of Bosideng International Holdings Limited

(Incorporated in the Cayman Islands with limited liability)

### INTRODUCTION

We have reviewed the interim financial report set out on pages 42 to 79 which comprises the condensed consolidated statement of financial position of Bosideng International Holdings Limited as of September 30, 2021, and the related condensed consolidated statement of profit or loss and other comprehensive income, the condensed consolidated statement of changes in equity and the condensed consolidated cash flow statement for the six months period then ended and explanatory notes. The Rules Governing the Listing of Securities on The Stock Exchange of Hong Kong Limited require the preparation of an interim financial report to be in compliance with the relevant provisions thereof and International Accounting Standard 34, *Interim Financial Reporting*, issued by the International Accounting Standards Board. The directors are responsible for the preparation and presentation of the interim financial report in accordance with International Accounting Standard 34.

Our responsibility is to form a conclusion, based on our review, on the interim financial report and to report our conclusion solely to you, as a body, in accordance with our agreed terms of engagement, and for no other purpose. We do not assume responsibility towards or accept liability to any other person for the contents of this report.

## **SCOPE OF REVIEW**

We conducted our review in accordance with Hong Kong Standard on Review Engagements 2410, *Review of Interim Financial Information Performed by the Independent Auditor of the Entity*, issued by the Hong Kong Institute of Certified Public Accountants. A review of the interim financial report consists of making enquiries, primarily of persons responsible for financial and accounting matters, and applying analytical and other review procedures. A review is substantially less in scope than an audit conducted in accordance with Hong Kong Standards on Auditing and consequently does not enable us to obtain assurance that we would become aware of all significant matters that might be identified in an audit. Accordingly, we do not express an audit opinion.

### CONCLUSION

Based on our review, nothing has come to our attention that causes us to believe that the interim financial report as at September 30, 2021 is not prepared, in all material respects, in accordance with International Accounting Standard 34, *Interim Financial Reporting*.

# **KPMG**

8th Floor, Prince's Building 10 Chater Road Central, Hong Kong

November 25, 2021

# Condensed Consolidated Statement of Profit or Loss and Other Comprehensive Income

For the six months ended September 30, 2021 – unaudited (Expressed in Renminbi)

	Note	Six months ende 2021 RMB'000	d September 30, 2020 RMB'000
Revenue Cost of sales	6	5,389,533 (2,668,756)	4,661,116 (2,433,774)
Gross profit Other income Selling and distribution expenses Administrative expenses Other expenses	7	2,720,777 143,341 (1,614,152) (452,830) (87)	2,227,342 46,235 (1,208,974) (390,342) (7,897)
Profit from operations  Finance income Finance costs		797,049 130,650 (103,766)	666,364 103,701 (122,349)
Net finance income/(costs)  Profit before taxation Income tax	10 11(a)	26,884 823,933 (196,798)	(18,648) 647,716 (156,361)
Profit for the period  Other comprehensive income for the period: Items that will not be reclassified to profit or loss: Equity investments at fair value through other comprehensive income (after tax) – net movement in fair value reserve (non-recycling)		627,135 129,851	491,355 (6,397)
Items that may be reclassified subsequently to profit or loss: Foreign currency translation differences – foreign operations		129,851 (13,431) (13,431)	(6,397) 37,360 37,360
Other comprehensive income for the period, net of tax  Total comprehensive income for the period		116,420 743,555	30,963 522,318

	Note	Six months ende 2021 RMB'000	d September 30, 2020 RMB'000
Profit attributable to: Equity shareholders of the Company Non-controlling interests		638,474 (11,339)	486,031 5,324
Profit for the period		627,135	491,355
Total comprehensive income attributable to: Equity shareholders of the Company Non-controlling interests		754,894 (11,339)	516,994 5,324
Total comprehensive income for the period		743,555	522,318
Earnings per share – basic (RMB cents)	12	5.95	4.54
– diluted (RMB cents)		5.88	4.51

The notes on pages 49 to 79 form part of this interim financial report. Details of dividends payable to equity shareholders of the Company attributable to the profit for the period are set out in note 29(a).

# Condensed Consolidated Statement of Financial Position

At September 30, 2021 – unaudited (Expressed in Renminbi)

	Note	At September 30, 2021 RMB'000	At March 31, 2021 RMB'000
Non-current assets			
Property, plant and equipment	13	1,659,616	1,761,804
Right-of-use assets	14	873,130	850,558
Intangible assets and goodwill	15	1,554,101	1,572,040
Investment properties	16	277,325	265,479
Prepayments	17	21,711	22,343
Other financial assets	21	234,682	150,901
Deferred tax assets	11(b)	595,844	566,540
Pledged bank deposits	22	770,000	450,000
Time deposits with maturity over three months	23	220,000	440,000
		6,206,409	6,079,665
Current assets			
Inventories	18	3,544,078	2,645,940
Trade and bills receivables	19	3,588,269	875,915
Deposits, prepayments and other receivables	20	2,043,427	1,168,152
Receivables due from related parties	33(b)	233,269	156,511
Other financial assets	21	3,721,928	5,952,169
Pledged bank deposits	22	417,939	207,253
Time deposits with maturity over three months	23	95,800	99,301
Cash and cash equivalents	24	1,895,404	1,771,330
		15,540,114	12,876,571
Current liabilities			
Current income tax liabilities		580,278	519,664
Interest-bearing borrowings	25	1,011,045	670,923
Lease liabilities		190,729	223,388
Trade, bills and other payables	26	6,433,873	4,012,075
Payables due to related parties	33(b)	5,200	6,679
Derivative financial liabilities	27	9,344	9,344
		8,230,469	5,442,073
Net current assets		7,309,645	7,434,498
Total assets less current liabilities		13,516,054	13,514,163

	Note	At September 30, 2021 RMB'000	At March 31, 2021 RMB'000
Non-current liabilities Deferred tax liabilities Lease liabilities Convertible bonds Other non-current liabilities	11(b) 28	138,523 427,697 1,608,473 23,229	174,147 415,311 1,604,288 69,687
Net assets		2,197,922 11,318,132	2,263,433 11,250,730
Capital and reserves Share capital Reserves		816 11,148,181	811 11,068,303
Equity attributable to equity shareholders of the Company Non-controlling interests		11,148,997 169,135	11,069,114 181,616
Total equity		11,318,132	11,250,730

Approved and authorized for issue by the board of directors on November 25, 2021.

Gao Dekang	Gao Xiaodong
Chairman of the Board of Directors	Director

The notes on pages 49 to 79 form part of this interim financial report.

# Condensed Consolidated Statement of Changes in Equity

For the six months ended September 30, 2021 – unaudited (Expressed in Renminbi)

			Attribut	able to the e	quity shareh	olders of the	Company				
	Share capital RMB'000	Share premium RMB'000	Treasury shares held for the Share Award Scheme RMB'000	Capital reserves RMB'000	Statutory reserves RMB'000	Translation reserves RMB'000	Other reserves RMB'000	Retained earnings RMB'000	Total RMB'000	Non- controlling interests RMB'000	Total equity RMB'000
Balance at April 1, 2021	811	1,725,945	(171,495)	138,817	856,313	(526,194)	106,271	8,938,646	11,069,114	181,616	11,250,730
Total comprehensive income for the period: Profit for the period Foreign currency translation differences – foreign operations Net change in fair value of equity investment at FVOCI, net of tax (non-recycling)	-	-	-	-	-	- (13,431)	-	638,474	638,474 (13,431)	(11,339)	627,135 (13,431)
(note 21(b))	-	-	-	-	-	-	129,851	-	129,851	-	129,851
Total comprehensive income for the period	-	-		-	-	(13,431)	129,851	638,474	754,894	(11,339)	743,555
Transactions with owners, recorded directly in equity Equity settled share-based	_	452.450		40.045					402 504		402 504
transactions Deregistration of subsidiaries Treasury shares held for	5 -	152,450 -	-	40,046 -	(228)	-	-	228	192,501 -	(1,142)	192,501 (1,142)
Share Award Scheme Appropriation to reserves Disposal of equity investment at FVOCI, net of tax (non-recycling)	-	-	45,154 -	(14,914) -	2,218	-	-	(9,147) (2,218)	21,093 -	-	21,093
(note 21(b)) Dividends (note 29(a))	- -	-	-	-	- -	-	(23,796) -	23,796 (888,605)	- (888,605)	-	- (888,605)
	5	152,450	45,154	25,132	1,990	-	(23,796)	(875,946)	(675,011)	(1,142)	(676,153)
Balance at September 30, 2021	816	1,878,395	(126,341)	163,949	858,303	(539,625)	212,326	8,701,174	11,148,997	169,135	11,318,132

	Attributable to the equity shareholders of the Company										
	Share capital RMB'000	Share premium RMB'000	Treasury shares held for the Share Award Scheme RMB'000	Capital reserves RMB'000	Statutory reserves RMB'000	Translation reserves RMB'000	Other reserves RMB'000	Retained earnings RMB'000	Total RMB'000	Non- controlling interests RMB'000	Total equity RMB'000
Balance at April 1, 2020	806	1,665,495	(62,200)	61,483	857,610	(588,685)	127,564	8,151,440	10,213,513	189,112	10,402,625
Total comprehensive income for the period: Profit for the period Foreign currency translation	-	-	-	-	-	-	_	486,031	486,031	5,324	491,355
differences – foreign operations Net change in fair value of equity investment at FVOCI, net of tax (non-recycling)	-	-	-	-	-	37,360	-	-	37,360	-	37,360
(note 21(b))	-	-	-	_	-	-	(6,397)	-	(6,397)	-	(6,397)
Total comprehensive income for the period		-			-	37,360	(6,397)	486,031	516,994	5,324	522,318
Transactions with owners, recorded directly in equity Equity settled share-based											
transactions	2	26,672	-	33,220	- (1,287)	-	-	1 207	59,894	-	59,894
Disposal of subsidiaries Acquisition of non-controlling interest	-	-	-	-	(1,267)	-	-	1,287 2,984	2,984	(2,984)	-
Treasury shares held for Share Award Scheme Dividends (note 29(a))	-	-	(38,373)	- -	-	- -	-	- (565,204)	(38,373) (565,204)	– (13,519)	(38,373) (578,723)
	2	26,672	(38,373)	33,220	(1,287)	-	-	(560,933)	(540,699)	(16,503)	(557,202)
Balance at September 30, 2020	808	1,692,167	(100,573)	94,703	856,323	(551,325)	121,167	8,076,538	10,189,808	177,933	10,367,741

The notes on pages 49 to 79 form part of this interim financial report.

# **Condensed Consolidated Cash Flow Statement**

For the six months ended September 30, 2021 – unaudited (Expressed in Renminbi)

	For the six months ended September 30,			
	2021 RMB'000	2020 RMB'000		
Operating activities	KIVIB 000	KIVID 000		
Cash used in operations	(965,613)	(581,423)		
Interest paid Income tax paid	(13,793) (244,396)	(59,298) (48,763)		
·		<u> </u>		
Net cash used in operating activities	(1,223,802)	(689,484)		
Investing activities Acquisition of property, plant and equipment	(182,088)	(245,497)		
Acquisition of property, plant and equipment  Acquisition of other financial assets	(2,892,347)	(7,069,090)		
Proceeds from disposal of other financial assets	5,276,682	7,137,670		
Proceeds from disposal of investment properties	7,800	7,000		
Dividend income from other financial assets	2,443	-		
Prepayments in relation to equity investment	(7,432)	-		
Decrease/(increase) in time deposits with maturity over three months	223,501	(401,000)		
Interest received	64,427	63,282		
Net cash generated from/(used in) investing activities	2,492,986	(507,635)		
Financing activities				
Proceeds from interest-bearing borrowings	352,870	411,875		
Repayment of interest-bearing borrowings	-	(577,193)		
(Increase)/decrease in pledged bank deposits pledged	(======================================			
for bank borrowing and standby letters of credit	(530,686)	100,293		
Proceeds of upfront payments received from employees in connection with Share Award Scheme		78,729		
Payments for purchase of shares in connection	_	70,729		
with Share Award Scheme	_	(38,373)		
Proceeds from exercise of share options	119,696	20,658		
Dividends paid	(893,614)	(569,914)		
Capital element of lease rentals paid	(170,069)	(106,250)		
Net cash used in financing activities	(1,121,803)	(680,175)		
Net increase/(decrease) in cash and cash equivalents	147,381	(1,877,294)		
Cash and cash equivalents at the beginning of the period	1,771,330	3,638,680		
Effect of foreign currency exchange rate changes	(23,307)	(43,780)		
Cash and cash equivalents at the end of the period	1,895,404	1,717,606		

The notes on pages 49 to 79 form part of this interim financial report.

(Expressed in Renminbi unless otherwise indicated)

### 1 REPORTING ENTITY AND CORPORATE INFORMATION

Bosideng International Holdings Limited (the "Company") was incorporated in the Cayman Islands on July 10, 2006 as an exempted company with limited liability under the Companies Law, Cap 22 (law 3 of 1961, as consolidated and revised) of the Cayman Islands. Its registered address is Cricket Square, Hutchins Drive, P.O. Box 2681, Grand Cayman KY1-1111, Cayman Islands. The Company and its subsidiaries (collectively, the "Group") are principally engaged in the research, design and development, raw materials procurement, outsourced manufacturing, marketing and distribution of branded down apparel products, original equipment manufacturing ("OEM") products and non-down apparel products in the People's Republic of China (the "PRC").

The Company's shares were listed on the Main Board of The Stock Exchange of Hong Kong Limited (the "Stock Exchange") on October 11, 2007.

## 2 BASIS OF PREPARATION

The Company has a financial year end date of March 31. The interim financial report has been prepared in accordance with the applicable disclosure provisions of the Rules Governing the Listing of Securities on the Stock Exchange (the "Listing Rules"), including compliance with the International Accounting Standard ("IAS") 34, *Interim Financial Reporting*, issued by the International Accounting Standards Board ("IASB"). It was authorized for issue on November 25, 2021.

The interim financial report has been prepared in accordance with the same accounting policies adopted in the annual financial statements for the year ended March 31, 2021, except for the accounting policy changes that are expected to be reflected in the annual financial statements for the year ending March 31, 2022. Details of the changes in accounting policies are set out in note 3.

The preparation of an interim financial report in conformity with IAS 34 requires management to make judgments, estimates and assumptions that affect the application of policies and reported amounts of assets and liabilities, income and expenses on a year to date basis. Actual results may differ from these estimates.

This interim financial report contains condensed consolidated financial statements and selected explanatory notes. The notes include an explanation of events and transactions that are significant to an understanding of the changes in financial position and performance of the Group since the annual financial statements for the year ended March 31, 2021. The condensed consolidated interim financial statements and notes thereon do not include all of the information required for a full set of financial statements prepared in accordance with International Financial Reporting Standards ("IFRSs").

The interim financial report is unaudited, but has been reviewed by the audit committee of the Company. It has also been reviewed by KPMG in accordance with Hong Kong Standard on Review Engagements 2410, Review of Interim Financial Information Performed by the Independent Auditor of the Entity, issued by the Hong Kong Institute of Certified Public Accountants ("HKICPA"). KPMG's independent review report to the Board of Directors is included on page 41.

The financial information relating to the financial year ended March 31, 2021 that is included in the interim financial report as comparative information does not constitute the Company's statutory annual consolidated financial statements for that financial year but is derived from those financial statements. The annual financial statements for the year ended March 31, 2021 are available in the Company's registered office. The auditors have expressed an unqualified opinion on those financial statements in their report dated June 23, 2021.

(Expressed in Renminbi unless otherwise indicated)

# 3 CHANGES IN ACCOUNTING POLICIES

The Group has applied the following amendments to IFRSs issued by the IASB to these financial statements for the current accounting period:

- Amendment to IFRS 16, Covid-19-related rent concessions beyond June 30, 2021
- Amendment to IFRS 9, IAS 39, IFRS 7, IFRS 4 and IFRS 16, Interest rate benchmark reform phase 2

None of these developments have had a material effect on how the Group's results and financial position for the current or prior periods have been prepared or presented in this interim financial report. The Group has not applied any new standard or interpretation that is not yet effective for the current accounting period.

### 4 SEASONALITY OF OPERATIONS

The Group's down apparel segment is subject to seasonal fluctuations. As a result, the sales volumes and revenue in the second half of the financial year are normally substantially higher than those during the first half of the financial year.

## 5 FINANCIAL RISK MANAGEMENT

The Group's financial risk management objectives and policies are consistent with those disclosed in the 2020/21 annual financial statements.

### 6 REVENUE AND SEGMENT REPORTING

The Group manages its businesses by divisions, which are organized by business lines (products and services). In a manner consistent with the way in which information is reported internally to the Group's most senior executive management for the purposes of resource allocation and performance assessment, the Group has identified the following four major operating segments. Certain operating segments have been aggregated to form the following reportable segments:

- Down apparels The down apparel segment carries on the business of sourcing and distributing branded down apparels.
- OEM management The OEM management segment carries on the business of sourcing and distributing OEM products.
- Ladieswear apparels The ladieswear apparel segment carries on the business of sourcing and distributing branded ladieswear apparels.
- Diversified apparels The diversified apparel segment carries on the business of sourcing and distributing non-seasonal apparels, including branded menswear, school uniform and children's wear.

## (a) Disaggregation of revenue

Disaggregation of revenue from contracts with customers by major products or service lines is as follows:

	For the six months ended September 30,			
	2021 RMB'000	2020 RMB'000		
Revenue from contracts with customers within the scope of IFRS 15				
Disaggregated by major products or service lines  – Sales of apparels	5,386,695	4,656,376		
Revenue from other sources Gross rentals from investment properties	2,838	4,740		
Consolidated revenue	5,389,533	4,661,116		

All revenue was recognized at point in time.

The Group has applied the practical expedient in paragraph 121 of IFRS 15 to its sales contracts that the Group will be entitled to when it satisfies the remaining performance obligations under the contracts as above that had an original expected duration of one year or less.

(Expressed in Renminbi unless otherwise indicated)

# 6 REVENUE AND SEGMENT REPORTING (CONTINUED)

# (b) Segment results

Disaggregation of revenue from contracts with customers by information regarding the Group's reportable segments as provided to the Group's most senior executive management for the purposes of resource allocation and assessment of segment performance for the period is set out below:

	Down apparels RMB'000	For the six more OEM management RMB'000	nths ended Septe Ladieswear apparels RMB'000	ember 30, 2021 Diversified apparels RMB'000	Group RMB'000
Revenue from external customers Inter-segment revenue	3,473,353 -	1,428,008 2,004	416,382 -	71,790 5,874	5,389,533 7,878
Reportable segment revenue	3,473,353	1,430,012	416,382	77,664	5,397,411
Reportable segment profit	564,614	204,470	24,445	(3,740)	789,789
Amortization of intangible assets	-	-	(17,939)	-	(17,939)

	Down apparels RMB'000	For the six mo OEM management RMB'000	nths ended Septer Ladieswear apparels RMB'000	nber 30, 2020 Diversified apparels RMB'000	Group RMB'000
Revenue from external customers Inter-segment revenue	2,988,665 9,242	1,228,688 3,651	412,446 -	31,317 5,920	4,661,116 18,813
Reportable segment revenue	2,997,907	1,232,339	412,446	37,237	4,679,929
Reportable segment profit	474,216	174,040	74,993	(13,629)	709,620
Amortization of intangible assets	-	_	(18,309)	_	(18,309)

#### 6 REVENUE AND SEGMENT REPORTING (CONTINUED)

#### (c) Reconciliations of reportable segment revenue, profit before income tax

	For the six months ended September 30,		
	<b>2021</b> 20 <b>RMB'000</b> RMB'0		
Revenue Reportable segment revenue Elimination of inter-segment revenue	5,397,411 (7,878)	4,679,929 (18,813)	
Consolidated revenue	<b>5,389,533</b> 4,661,116		

	For the six months ended September 30,			
	<b>2021</b> 202			
	RMB'000	RMB'000		
Profit before income tax				
Reportable segment profit	789,789	709,620		
Amortization expenses	(17,939)	(18,309)		
Government grants	113,453	25,344		
Finance income	130,650	103,701		
Finance costs	(103,766)	(122,349)		
Unallocated expenses	(88,254)	(50,291)		
Consolidated profit before income tax	823,933	647,716		

# **OTHER INCOME**

	For the six months ended September 30,		
	<b>2021</b> <b>RMB'000</b> RM		
Royalty income (i) Government grants (ii) Dividend income (iii)	27,445 113,453 2,443	20,891 25,344 -	
Other income	143,341	46,235	

- Royalty income was arising from the use by other entities of the Group's brands. (i)
- (ii) The Group received unconditional discretionary grants amounting to RMB113,453,000 during the six months ended September 30, 2021 (six months ended September 30, 2020: RMB25,344,000) from various local PRC government authorities in recognition of the Group's contribution to the development of the local economies.
- (iii) Dividend income for the six months ended September 30, 2021 was attributable to the Group's equity investments in certain A-share listed companies.

(Expressed in Renminbi unless otherwise indicated)

### 8 PERSONNEL EXPENSES

	For the six months ended September 30,		
	2021 RMB'000 RME		
Salaries, wages and other benefits Equity settled share-based payments (note 30(c)) Contributions to defined contribution plans	479,157 38,772 77,335	533,847 39,236 27,410	
	595,264	600,493	

Contributions made by the Group to pension funds are recognized in profit or loss when incurred. The Group contributes to pension funds based on certain percentages of the average salary level according to the pension fund requirements of the various provinces in the PRC in which its operations are located. The Group remits all pension fund contributions to the respective tax bureau, which are responsible for the payment and liabilities relating to the pension funds.

The Group also operates a Mandatory Provident Fund Scheme (the "MPF scheme") under the Mandatory Provident Fund Schemes Ordinance (Chapter 485 of the laws of Hong Kong) for employees employed under the jurisdiction of the Employment Ordinance (Chapter 57 of the laws of Hong Kong) and not previously covered by the defined benefit retirement plan. The MPF scheme is a defined contribution retirement plan administered by independent trustees. Under the MPF scheme, the employer and its employees are each required to make contributions to the plan at 5% of the employees' relevant income, subject to a cap of monthly relevant income of 30,000 Hong Kong Dollars ("HKD"). Contributions to the plan vest immediately.

Due to the impact of an outbreak of COVID-19, a number of policies including the relief of social insurance have been promulgated by the government since February 2020 to expedite resumption of economic activities, which contributed to the relief of certain defined contribution plans during the six months ended September 30, 2020.

The Group has no other significant obligation for the payment of retirement benefits other than the contributions described above.

#### 9 **EXPENSES BY NATURE**

The following expenses are included in cost of sales, selling and distribution expenses and administrative expenses.

	For the six months ended September 30, 2021 2020 RMB'000 RMB'000		
Cost of inventories recognized as expenses	KIVIB 000	KIVIB 000	
included in cost of sales	2,668,756	2,433,774	
Depreciation			
– assets leased out	4,316	978	
– owned property, plant and equipment	235,925	192,956	
– right-of-use assets	177,455	146,084	
Amortization charge			
– intangible assets	17,939	18,309	
Lease charge of short-term leases exempt from			
capitalization under IFRS 16	28,996	25,482	
Variable lease payments	259,966	145,786	

#### 10 NET FINANCE INCOME/(COSTS)

	For the six months ended September 30,		
	2021 RMB'000	2020 RMB'000	
Recognized in profit or loss: Interest income on bank deposits Interest income on financial assets measured at amortized cost	41,118 25,741	24,240 53,197	
Total interest income on financial assets not at fair value through profit or loss ("FVPL")	66,859	77,437	
Realized/unrealized net gain in financial assets classified as FVPL Net foreign exchange gain	57,461 6,330	26,264 -	
Finance income	130,650	103,701	
Interest on interest-bearing borrowings and discounted bills	(46,868)	(32,493)	
Interest on convertible bonds	(34,299)	(35,378)	
Bank charges	(4,886)	(5,141)	
Interest expenses on lease liabilities	(17,713)	(17,060)	
Net foreign exchange loss	-	(32,277)	
Finance costs	(103,766)	(122,349)	
Net finance income/(costs) recognized in profit or loss	26,884	(18,648)	

(Expressed in Renminbi unless otherwise indicated)

### 11 INCOME TAX

(a) Income tax in profit or loss represents:

		For the six months ended September 30,		
	<b>2021 RMB'000</b> RMB			
Current tax Provision for income tax	297,078	157,227		
Deferred tax Origination of temporary differences (note 11(b))	(100,280)	(866)		
	196,798	156,361		

- (i) Pursuant to the rules and regulations of the Cayman Islands and the British Virgin Islands ("BVI"), the Group is not subject to any income tax in the Cayman Islands or the BVI.
- (ii) No tax provision has been made for Bosideng UK Limited and Bosideng Retail Limited, as they do not have assessable profits subject to any income tax in the United Kingdom during the period.
- (iii) The provision includes provision for PRC income tax and provision for HK income tax. Provision for PRC income tax is based on the respective applicable rates on the estimated assessable income of each of the Group's subsidiaries in the PRC as determined in accordance with the relevant income tax rules and regulations of the PRC. Provision for HK income tax is calculated at Hong Kong Profits Tax rate of 16.5% on the estimated assessable Hong Kong profits for the period (six months ended September 30, 2020: 16.5%).

For the six months ended September 30, 2021, the standard income tax rate for all domestic companies established in the PRC was 25%, except for Shanghai Bosideng Information Technology Co., Ltd., a software enterprise in the PRC, Jiangsu Bosideng Supply Chain Co., Ltd., an enterprise in the PRC, which provide services for procurement, production planning, order management, storage and logistics management and services to the companies of the Group, and You Nuo (Tianjin) Clothing Limited ("You Nuo"), an enterprise engaged in ladieswear apparel design, production and distribution incorporated in the PRC. Shanghai Bosideng Information Technology Co., Ltd. and Jiangsu Bosideng Supply Chain Co., Ltd. were granted a preferential rate of 15% for high-tech enterprises for three years starting from 2019, and You Nuo was granted a preferential rate of 15% for high-tech enterprises for three years starting from 2020.

(iv) Under the Enterprise Income Tax Law ("EIT Law") and its relevant regulations, dividends receivable by non-PRC resident enterprises from PRC resident enterprises for earnings accumulated beginning on January 1, 2008 are subject to withholding tax at a rate of 10% unless reduced by tax treaties or agreements. Under the tax arrangement between the mainland China and Hong Kong Special Administrative Region, a qualified Hong Kong tax resident which is the "beneficial owner" and holds 25% or more of the equity interest of a PRC resident enterprise is entitled to a reduced dividend withholding tax rate of 5%.

#### **INCOME TAX (CONTINUED)** 11

#### (b) **Deferred tax assets and liabilities:**

The components of deferred tax assets/(liabilities) recognized in the condensed consolidated statement of financial position and the movements during the period are as follows:

	Write-down of inventory RMB'000	Provision for impairment loss for bad and doubtful debts RMB'000	Customer relationships and trademark RMB'000	Property, plant and equipment RMB'000	Withholding tax on dividends RMB'000	Unrealized profits arising from intra-group transactions	Unused tax losses RMB'000	Depreciation charge of right-of-use assets RMB'000	Others RMB'000	Total RMB'000
At April 1, 2021 (Charged)/credited to profit or loss Credited to OCI Released upon distribution of dividends	114,789 (5,907) -	31,448 3,146 -	(116,154) 4,484 - -	(5,118) 421 -	(38,000) (1,865) - 39,865	7,715 2,720 -	352,309 58,161 -	8,175 429 -	37,229 (1,174) (35,352)	392,393 60,415 (35,352) 39,865
At September 30, 2021	108,882	34,594	(111,670)	(4,697)	-	10,435	410,470	8,604	703	457,321

Reconciliation to the condensed consolidated statement of financial position:

	At September 30, 2021 RMB'000	At March 31, 2021 RMB'000
Net deferred tax assets Net deferred tax liabilities	595,844 (138,523)	566,540 (174,147)
	457,321	392,393

#### **EARNINGS PER SHARE** 12

#### (a) Basic earnings per share

The calculation of basic earnings per share for the six months ended September 30, 2021 is based on the profit attributable to ordinary equity shareholders of the Company of RMB638,474,000 (six months ended September 30, 2020: RMB486,031,000) and the weighted average number of ordinary shares of 10,739,473,000 (six months ended September 30, 2020: 10,694,446,000 shares) in issue during the interim period.

#### Diluted earnings per share (b)

The calculation of diluted earnings per share for the six months ended September 30, 2021 is based on the profit attributable to equity shareholders of the Company of RMB638,474,000 (six months ended September 30, 2020: RMB486,031,000) and the weighted average number of ordinary shares of 10,860,262,000 (six months ended September 30, 2020: 10,774,424,000 shares), after adjusting for the effect of the Company's share-based payment arrangements (note 30). The potential ordinary shares in respect of the written put option issued to the non-controlling equity shareholder of a subsidiary of the Group (note 27) and convertible bonds issued on December 17, 2019 were anti-dilutive, as they would lead to an increase for the earnings per share.

(Expressed in Renminbi unless otherwise indicated)

# 13 PROPERTY, PLANT AND EQUIPMENT

	Land and Buildings RMB'000	Machinery RMB'000	Motor vehicles and others RMB'000	Leasehold improvements RMB'000	Construction in progress RMB'000	Total RMB'000
Cost At March 31, 2021 Additions during the period Transfer from construction in	1,040,660 7,362	293,449 1,626	399,576 37,923	1,288,291 95,080	106,982 26,389	3,128,958 168,380
progress during the period Disposals during the period Reclassification to investment	7,109	– (185)	1,093 (22,059)	(7,949)	(8,202)	(30,193)
properties  Movement of exchange rate	(74,033) (3,041)	-	(293)	-	-	(74,033) (3,334)
At September 30, 2021	978,057	294,890	416,240	1,375,422	125,169	3,189,778
Accumulated depreciation At March 31, 2021 Depreciation charge for the	(260,267)	(43,547)	(269,459)	(793,881)	-	(1,367,154)
period Disposals during the period Reclassification to investment	(28,607)	(12,715) 129	(30,230) 16,663	(164,373) 6,942	-	(235,925) 23,734
properties  Movement of exchange rate	47,751 1,142	-	- 290	- -	-	47,751 1,432
At September 30, 2021	(239,981)	(56,133)	(282,736)	(951,312)	_	(1,530,162)
Net book value At September 30, 2021	738,076	238,757	133,504	424,110	125,169	1,659,616
At March 31, 2021	780,393	249,902	130,117	494,410	106,982	1,761,804

Except for freehold land and buildings with the carrying amount of RMB39,766,000 (March 31, 2021: RMB41,886,000) which were located in the United Kingdom, all other buildings were located in mainland China at September 30, 2021. The properties located in the United Kingdom were acquired by the Group in June 2011.

As at September 30, 2021, no interest expense was capitalized as there were no material borrowing costs directly attributable to the acquisition of qualifying assets.

#### 14 **RIGHT-OF-USE ASSETS**

During the six months ended September 30, 2021, the Group entered into a number of lease agreements for use of warehouses and retail stores, and therefore recognized the additions to right-of-use assets of RMB242,219,000.

The analysis of expense items in relation to leases recognized in profit or loss is as follows:

	For the six months ended September 30,	
	2021 RMB'000	2020 RMB'000
Variable lease payments not included in the measurement of lease liabilities (i) COVID-19-related rent concessions in the form of a discount	259,966	175,536
on fixed lease payments	-	(29,750)
	259,966	145,786

During the six months ended September 30, 2020, the Group received rent concessions in the form of (i) waiver of variable lease payments during the period of severe social distancing and travel restriction measures introduced to contain the spread of COVID-19. The amount of rent concessions on variable lease payments was RMB97,470,000.

#### 15 INTANGIBLE ASSETS AND GOODWILL

	Goodwill RMB'000	Customer relationships RMB'000	Trademarks RMB'000	Total RMB'000
Cost: At March 31, 2021 and September 30, 2021	1,708,151	648,822	633,795	2,990,768
Amortization and impairment losses: At March 31, 2021 Amortization charge for the period	(600,741)	(630,661) (2,095)	(187,326) (15,844)	(1,418,728) (17,939)
At September 30, 2021	(600,741)	(632,756)	(203,170)	(1,436,667)
Net book value: At September 30, 2021	1,107,410	16,066	430,625	1,554,101
At March 31, 2021	1,107,410	18,161	446,469	1,572,040

The amortization charge of customer relationships and trademarks for the period is included in "selling and distribution expenses" in the condensed consolidated statement of profit or loss and other comprehensive income.

(Expressed in Renminbi unless otherwise indicated)

# 15 INTANGIBLE ASSETS AND GOODWILL (CONTINUED)

# Impairment testing for cash-generating unit containing goodwill

For the purpose of impairment testing, goodwill is allocated to the Group's operating divisions. The aggregate carrying amount of goodwill allocated to each CGU is as follows:

	At September 30, 2021 RMB'000	At March 31, 2021 RMB'000
Gross value Menswear Ladieswear – JESSIE brand Ladieswear – BUOU BUOU brand Ladieswear – Tianjin Ladieswear	292,741 484,312 525,137 405,961	292,741 484,312 525,137 405,961
	1,708,151	1,708,151
Accumulated impairment losses  Menswear  Ladieswear – JESSIE brand  Ladieswear – BUOU BUOU brand  Ladieswear – Tianjin Ladieswear	(292,741) (141,000) (152,000) (15,000)	(292,741) (141,000) (152,000) (15,000)
	(600,741)	(600,741)
Net value Menswear Ladieswear – JESSIE brand Ladieswear – BUOU BUOU brand Ladieswear – Tianjin Ladieswear	343,312 373,137 390,961	- 343,312 373,137 390,961
	1,107,410	1,107,410

The management of the Group engaged an external valuer to conduct an impairment test to determine the recoverable amount of each of the above CGUs as at September 30, 2021, with the result that no additional impairment loss of goodwill was recognized.

The recoverable amounts of each of the above CGUs were estimated based on the value in use, determined by discounting the future cash flows to be generated from the continuing use of the CGUs. The value in use calculation uses cash flow projections based on financial budgets approved by the management for the purposes of impairment reviews covering a five-year period. Cash flows beyond the five-year period are extrapolated using an estimated annual growth rate of 3%. The discount rate used is the CGU's specific weighted average cost of capital, adjusted for a risk premium to reflect specific risks relating to the CGU. The estimates of value in use of JESSIE brand Ladieswear CGU, BUOU BUOU brand Ladieswear CGU and Tianjin Ladieswear CGU, respectively, were determined using a discount rate with a range from 17.5% to 17.8%.

Based on assessments using the discounted cashflow forecast method, all the recoverable amounts of BUOU BUOU brand ladieswear CGU, JESSIE brand ladieswear CGU and Tianjin brand ladieswear CGU were higher than the carrying amounts. Therefore, no additional impairment loss has been recognized in the profit or loss account for the period ended September 30, 2021.

# **16 INVESTMENT PROPERTIES**

	2021 RMB'000
Cost: At March 31 Reclassification from property, plant and equipment and right-of-use assets Disposals during the period Effect of movements in exchange rates	313,367 78,153 (10,542) (8,041)
At September 30  Accumulated depreciation: At March 31 Reclassification from property, plant and equipment and right-of-use assets Charge for the period Disposals during the period Effect of movement in exchange rates	372,937 (47,888) (51,111) (4,316) 7,249 454
At September 30  Net book value: At September 30	(95,612) 277,325
At March 31	265,479

Investment properties comprise land and buildings that are leased to third parties. As at September 30, 2021, freehold investment properties with the carrying amount of RMB205,439,000 (March 31, 2021: RMB213,861,000) represented land and buildings located in the United Kingdom and leasehold investment properties of RMB71,886,000 (March 31, 2021: RMB51,618,000) represented buildings located in mainland China. The Group leases out investment properties under operating lease. The leases carry rentals determined based on the lease contract with third parties for a period of three to ten years.

As at September 30, 2021, the estimated fair value of the investment properties had not significantly changed as compared to their respective fair value as at March 31, 2021, because having considered the latest property market condition and the market data on comparable properties, the directors were of the view that there were no indications of significant changes in the fair value since the previous annual reporting date.

(Expressed in Renminbi unless otherwise indicated)

# 17 PREPAYMENTS

	At September 30,	At March 31,
	2021	2021
	RMB'000	RMB'000
Prepayments for expenses (i)	14,268	22,343
Prepayments for investment (ii)	7,443	_
	21,711	22,343

(i) On December 30, 2019, prepayment of USD1,000,000 (equivalent to RMB6,976,000) was made for acquiring 11.43% equity interest of BAC Giang BGG Garment Corporation (the "BAC Giang BGG"), for a total consideration of USD2,000,000. Pursuant to the amended agreement dated April 28, 2021, the Group decided not to proceed with the investment and the original prepayments for investments of USD1,000,000 was then converted into prepayments for the Group's production order to BAC Giang BGG, which were expected to be settled gradually till November 2023. As at September 30, 2021, the remaining amounts of the prepayment are USD800,000 (equivalent to RMB5,188,000), of which USD500,000 (equivalent to RMB3,243,000) are expected to be settled gradually over one year.

As at September 30, 2021, the remaining amounts of the prepayment made by the Group to BAC Giang LGG Garment Corporation ("LGG") for the Group's production order were USD2,872,000 (equivalent to RMB18,626,000), of which USD1,700,000 (equivalent to RMB11,025,000) are expected to be settled gradually over one year.

(ii) On April 17, 2021, the Group entered into an agreement with LGG and 5 natural persons to acquire 25% of the shares and voting interests in Lang Giang Textile Joint Stock Company ("LG Textile") from LGG (the "Acquisition"). On July 7, 2021, prepayment of USD1,148,000 (equivalent to RMB7,443,000) was made for the Acquisition. LG Textile is principally engaged in the research, design and development, raw materials procurement, outsourced manufacturing, marketing and distribution of apparels.

#### 18 **INVENTORIES**

	At September 30, 2021 RMB'000	At March 31, 2021 RMB'000
Raw materials Work in progress Finished goods	1,254,572 41,747 2,247,759	795,137 11,851 1,838,952
	3,544,078	2,645,940

#### TRADE AND BILLS RECEIVABLES 19

	At September 30, 2021 RMB'000	At March 31, 2021 RMB'000
Trade receivables Bills receivable Less: loss allowance for doubtful debts	3,654,549 78,648 (144,928)	803,329 204,630 (132,044)
	3,588,269	875,915

The gross carrying amount of trade and bills receivables from contract with customers amounted to RMB3,733,197,000 as at September 30, 2021 (March 31, 2021: RMB1,007,959,000).

All of the trade and bills receivables are expected to be recovered within one year.

As at September 30, 2021, the Group endorsed certain bank acceptance bills totaling RMB214,570,000 (March 31, 2021: RMB156,795,000) to suppliers for settling trade payables of the same amount on a full recourse basis. Among these, the Group has derecognized RMB196,120,000 (March 31, 2021: RMB64,840,000) of bills receivable and the payables to suppliers in their entirety. These derecognized bank acceptance bills had a maturity date of less than six months from the end of the reporting period. In the opinion of the directors of the Company, the Group has transferred substantially all the risks and rewards of ownership of these bills and has discharged its obligation of the payables to its suppliers, and the Group has limited exposure in respect of the settlement obligation of these bills receivable under the relevant PRC rules and regulations should the issuing banks fail to settle the bills on maturity date. The maximum exposure arising from the Group's continuing involvement in the endorsed bills and the undiscounted cash flows to repurchase these endorsed bills equal to their carrying amounts. The Group considers that the issuing banks of the bills are of good credit quality and the non-settlement of these bills by the issuing banks on maturity is not probable.

(Expressed in Renminbi unless otherwise indicated)

# 19 TRADE AND BILLS RECEIVABLES (CONTINUED)

# **Ageing analysis**

As of the end of the reporting period, the ageing analysis of trade receivables and bills receivable, based on the invoice date (or date of revenue recognition, if earlier) and net of loss allowance on bad and doubtful debts, is as follows:

	At September 30, 2021 RMB'000	At March 31, 2021 RMB'000
Within credit terms 1 to 3 months past due Over 3 months but less than 6 months past due Over 6 months but less than 12 months past due Over 1 year past due	3,372,617 130,250 51,879 22,495 11,028	680,160 152,243 13,407 18,989 11,116
	3,588,269	875,915

# 20 DEPOSITS, PREPAYMENTS AND OTHER RECEIVABLES

	At September 30, 2021 RMB'000	At March 31, 2021 RMB'000
Deposits	794,084	580,538
Prepayments for materials and processing fee Prepayments for other services	612,172 303,166	312,059 28,654
	915,338	340,713
Third party other receivables:  - VAT recoverable  - Advances to employees  - Others	259,371 53,518 21,116	185,842 40,774 20,285
	334,005	246,901
Total	2,043,427	1,168,152

### 21 OTHER FINANCIAL ASSETS

	Note	At September 30, 2021 RMB'000	At March 31, 2021 RMB'000
Non-current Equity securities designated as fair value through other			
comprehensive income ("FVOCI") (non-recycling) Financial assets measured at amortized cost	(b) (a)	204,784 29,898	100,130 50,771
		234,682	150,901
Current Financial assets measured at amortized cost Financial assets classified as FVPL	(a) (c)	202,624 3,519,304	2,093,664 3,858,505
		3,721,928	5,952,169
Total		3,956,610	6,103,070

- (a) Financial assets measured at amortized cost are principal guaranteed short-term or long-term investments with banks in the PRC. These investments have expected but not guaranteed returns, ranging from 1.86% to 3.50% per annum (March 31, 2021: 1.00% to 5.44%).
  - During the period, the interest income of investments with banks of RMB25,741,000 was recognized as finance income (six months ended September 30, 2020: RMB53,197,000).
- (b) On February 9, 2018, Shuo Ming De Investment Co., Ltd. ("Shuo Ming De"), a subsidiary of the Group, subscribed for 12,184,230 non-public issued shares of Jinhong Fashion Group Co., Ltd. (formerly known as V-GRASS Fashion Co., Ltd.) (Shanghai Stock Exchange stock code: 603518) ("Jinhong Group") for RMB224,921,000. On May 31, 2019, the shares held by Shuo Ming De increased to 17,057,922 shares due to the bonus issue of shares made by Jinhong Group. The Group designated its investment in Jinhong Group as FVOCI (non-recycling), as it is held as a long-term investment instead of being traded for short-term gains.

During the period, the changes in fair value of the investment of RMB129,851,000 (net of tax) was recognized as a gain in other comprehensive income (six months ended September 30, 2020: loss of RMB6,397,000).

In early July 2021, Shuo Ming De disposed of 2,787,223 shares of Jinhong Group in total, after which the number of shares of Jinhong Group held by Shuo Ming De decreased to 14,270,699 shares. The accumulated gain recognized in the other comprehensive income for the aforementioned disposal of RMB23,796,000 (net of tax) as of the date of disposal was transferred to retained earnings directly.

No dividends were received for this investment during the six months ended September 30, 2021 (six months ended September 30, 2020: Nil).

(Expressed in Renminbi unless otherwise indicated)

# 21 OTHER FINANCIAL ASSETS (CONTINUED)

(c) Financial assets classified as FVPL represented listed equity investments of RMB91,929,000 (March 31, 2021: RMB7,607,000) and short-term investments with banks and other financial institutions of RMB3,427,375,000 (March 31, 2021: RMB3,850,898,000).

# (i) Listed equity investments

The listed equity investments held by the Group, other than investment in Jinhong Group, were classified as FVPL, as the Group plans not to elect option to irrevocably designate as FVOCI (non-recycling) under IFRS 9.

During the six months ended September 30, 2021, the net realized/unrealized loss of other listed equity investments held by the Group of RMB9,548,000 were recognized as a loss in net finance income (six months ended September 30, 2020: Nil).

# (ii) Short-term investments with banks and other financial institutions

Short-term investments with banks and other financial institutions with no guarantee of principal and interest were classified as FVPL. During the period, the net realized/unrealized gain in these investments of RMB67,009,000 was recognized as a gain in finance income (six months ended September 30, 2020: net realized/unrealized gain of RMB26,264,000). Neither the single short-term investment nor short-term investment made with the same bank or financial institution on an aggregate basis accounted for over 5% of the Group's total assets.

### 22 PLEDGED BANK DEPOSITS

Bank deposits are pledged to banks as securities for the following activities:

	At September 30, 2021 RMB'000	At March 31, 2021 RMB'000
Non-current Bills payable and letter of credit facilities	770,000	450,000
Current Bank borrowings (note 25) Bills payable and letter of credit facilities	46,642 371,297	47,641 159,612
	417,939	207,253
Total	1,187,939	657,253

The pledged bank deposits will be released upon the settlement of the relevant bank borrowings, bills payable and letters of credit facilities.

#### 23 TIME DEPOSITS WITH MATURITY OVER THREE MONTHS

The Group's time deposits of RMB315,800,000 as at September 30, 2021 (March 31, 2021: RMB539,301,000) were deposited in banks for a period of over three months.

#### 24 **CASH AND CASH EQUIVALENTS**

	At September 30, 2021 RMB'000	At March 31, 2021 RMB'000
Cash at bank and on hand Less: Pledged bank deposits Time deposits with maturity over three months	3,399,143 (1,187,939) (315,800)	
Cash and cash equivalents	1,895,404	1,771,330

#### 25 INTEREST-BEARING BORROWINGS

At September 30, 2021, the interest-bearing borrowings were repayable as follows:

	At September 30,	At March 31,
	2021	2021
	RMB'000	RMB'000
Within 1 year or on demand	1,011,045	670,923

At September 30, 2021, the interest-bearing borrowings comprised:

	At September 30, 2021 RMB'000	At March 31, 2021 RMB'000
Bank loans – Secured – Unsecured	745,549 265,496	669,923 1,000
	1,011,045	670,923

Bank borrowings of RMB226,989,000 as at September 30, 2021 (March 31, 2021: RMB500,887,000) were secured by pledged bank deposits of RMB46,642,000 (March 31, 2021: RMB47,641,000) (note 22).

A bank borrowing of RMB518,560,000 as at September 30, 2021 was secured by intra-group guarantee arrangement (March 31, 2021: RMB169,036,000).

(Expressed in Renminbi unless otherwise indicated)

#### TRADE, BILLS AND OTHER PAYABLES 26

	At September 30, 2021 RMB'000	At March 31, 2021 RMB'000
Trade payables Bills payable	1,567,441 3,183,152	722,128 1,746,505
Other revelles and agreed average	4,750,593	2,468,633
Other payables and accrued expenses  Deposits from customers  Contract liabilities  Construction payables  Accrued advertising expenses  Accrued payroll, welfare and bonus  Cash-settled written put option (note 27)  VAT and other tax payable  Dividends payable  Payables in relation to unvested restricted shares (note 30(a))  Interest payable in relation to convertible bonds  Payables in relation to shares disposed of by employees under share-based payment schemes  Others	286,334 137,851 231,353 112,240 213,729 50,530 209,002 5,000 33,108 5,117 275,790 123,226	257,400 286,944 223,172 95,186 358,224 50,530 122,121 5,000 7,743 5,184
	6,433,873	4,012,075

All of the trade and other payables are expected to be settled within one year.

As of the end of the reporting period, the ageing analysis of trade payables and bills payable, based on the invoice date, is as follows:

	At September 30, 2021 RMB'000	At March 31, 2021 RMB'000
Within 1 month 1 to 3 months	4,048,754 701,839	2,264,702 203,931
	4,750,593	2,468,633

# **27 DERIVATIVE FINANCIAL LIABILITIES**

### Written put option

On November 4, 2011, the Group obtained control of Talent Shine Limited and Sunny Bright Global Investments Limited (collectively known as "Jessie") by acquiring 70% of the shares and voting interests of the Jessie business. Pursuant to the relevant sale and purchase agreement, the Group granted a written put option to Talent Shine International Limited, the non-controlling shareholder of Jessie, giving it the right to sell its entire 30% interest in Jessie after March 31, 2015 at a consideration which comprises cash and a variable number of shares of the Company. The consideration for exercising the put option depends on Jessie's adjusted net profit for the previous financial year and in total shall not exceed RMB900,000,000. The put option was not yet exercised by Talent Shine International Limited as at September 30, 2021.

As at September 30, 2021, the present value of the redemption price of the cash settled portion of the written put option of RMB50,530,000 was recorded as a current payable (March 31, 2021: RMB50,530,000).

As at September 30, 2021, the fair value of the share settled portion of the written put option was RMB9,344,000 (March 31, 2021: RMB9,344,000). Fair value change of the written put option is recognized in profit or loss.

### 28 OTHER NON-CURRENT LIABILITIES

	At September 30,	At March 31,
	2021	2021
	RMB'000	RMB'000
Payables in relation to unvested restricted shares (note 30(a))	23,229	69,687

(Expressed in Renminbi unless otherwise indicated)

# 29 CAPITAL, RESERVES AND DIVIDENDS

### (a) Dividends

(i) Dividends payable to equity shareholders of the Company attributable to the interim periods:

	Six months ended September 30,	
	2021	2020
	RMB'000	RMB'000
Interim dividend declared and paid after the interim period of HKD4.5 cents per ordinary share (2020: interim		
dividend of HKD3.5 cents per ordinary share)	401,659	320,169

The interim dividend has not been recognized as a liability at the end of the reporting period.

(ii) Dividends payable to equity shareholders of the Company attributable to the previous financial years, approved and paid during the interim periods:

	Six months ended September 30,	
	2021	2020
	RMB'000	RMB'000
Final dividend in respect of the previous financial year, approved and paid during the period, of HKD10.0 cents per ordinary share (2020: final dividend of HKD6.0 cents		
per ordinary share)	893,614	569,914

Difference between the final dividends proposed and dividends paid was attributable to the exchange rate fluctuation of HKD against RMB.

# (b) Purchase of own shares

During the interim period, the Company did not repurchase any of its own ordinary shares on the Stock Exchange.

# 30 EQUITY-SETTLED SHARE-BASED TRANSACTIONS

A share option scheme (the "2007 Share Option Scheme") was conditionally approved by a resolution of the shareholders passed on September 10, 2007 and adopted by a resolution of the board of directors of the Company on September 15, 2007. As the 2007 Share Option Scheme expired in October 2017, the adoption of a new share option scheme (the "Share Option Scheme") was proposed by the board of directors of the Company on July 26, 2017 and approved by the shareholders on August 25, 2017. The terms of each of the 2007 Share Option Scheme and the Share Option Scheme are in accordance with the provisions of Chapter 17 of the Listing Rules.

On September 23, 2011, the Company adopted a share award scheme (the "2011 Share Award Scheme"), which is not subject to the provisions of Chapter 17 of the Listing Rules, to recognize and reward the contribution of certain eligible employees to the growth and development of the Group through an award of the Company's shares.

On August 5, 2016, the Company amended the 2011 Share Award Scheme so that (i) directors of the Company shall also be eligible to participate in the 2011 Share Award Scheme, subject to the terms of their service agreements or other agreements with the Company or any member of the Company; and (ii) the relevant scheme limits under the 2011 Share Award Scheme can be increased, with effect from that date.

On April 23, 2020, as the 2011 Share Award Scheme expired in March 31, 2018, the Company adopted a new share award scheme (the "Share Award Scheme"), which is not subject to the provisions of Chapter 17 of the Listing Rules, to recognize and reward the contribution of certain eligible employees (including the directors and core management team of the Group) and to incentivize them for the growth and development of the Group through an award of the Company's shares.

As at September 30, 2021, the Company had the following share-based payment arrangements.

# Notes to The Unaudited Condensed Consolidated Interim Financial Statements

(Expressed in Renminbi unless otherwise indicated)

# 30 EQUITY-SETTLED SHARE-BASED TRANSACTIONS (CONTINUED)

# (a) Restricted shares

On April 23, 2020, the Group granted a number of 87,000,000 restricted shares to eligible persons who were directors, senior management and employees of the Group. The holders are entitled to purchase restricted shares at HKD0.97 per share.

These restricted shares vest for a period up to three years, with 30% of the restricted shares to be vested in 3 years commencing from 15 months after April 23, 2020, 30% to be vested in 2 years commencing from 27 months after April 23, 2020, and the remaining 40% to be vested in 1 year commencing from 39 months after April 23, 2020, respectively. In addition to the service condition, there are other vesting conditions related to the employees' performance and the Group's performance for each of the three years ended March 31, 2021, and ending March 31, 2022 and 2023 as well as the cumulative performance for the two years and three years ending March 31, 2022 and 2023, respectively. These restricted shares also have a lock-up period of 12 months from the dates of vesting. Employees are required to make the upfront payment of HKD0.97 per share, which shall be refunded if the restricted shares are not vested. As of September 30, 2021, upfront payment for all restricted shares were received by the Group and such payments were recorded as other current payable of RMB33,108,000 and other non-current liabilities of RMB23,229,000, respectively.

Up to September 30, 2021, 23,700,000 restricted shares had been vested, all of which were vested during the six months ended September 30, 2021. As at September 30, 2021, 63,300,000 restricted shares were outstanding for vesting (March 31, 2021: 87,000,000).

# (b) Share options

(i) On March 5, 2018, the Group granted 80,600,000 share options to 55 selected persons who were directors and employees of the Group. Each option gives the holder the right to subscribe for one ordinary share of the Company. The exercise price is HKD0.69 per share.

These share options are valid for four years, and of which 57,800,000 vest for a period up to three years, with 40%, 30% and 30% of the share options to be vested each year, the remaining 22,800,000 vest for a period up to two years, with 50% and 50% of the share options to be vested each year. In addition to the service condition, there are other vesting conditions related to the employees' performance and the Group's performance for each of the three years ended March 31, 2019, 2020 and 2021 as well as the cumulative performance for the two years ended March 31, 2020 and three years ended March 31, 2021.

Up to September 30, 2021, 74,552,000 share options had been exercised, of which 12,632,000 were exercised during the period ended September 30, 2021, and 5,012,000 share options had been forfeited due to unqualified performance or resignation, none of which were forfeited during the six months ended September 30, 2021. As at September 30, 2021, the remaining number of exercisable share options was 1,036,000 (March 31, 2021: 13,668,000) and no share options were outstanding for vesting (March 31, 2021: Nil).

# 30 EQUITY-SETTLED SHARE-BASED TRANSACTIONS (CONTINUED)

# (b) Share options (continued)

(ii) On October 26, 2018, the board of directors of the Company resolved to grant 260,000,000 share options to eligible persons who were directors, senior management or employees of the Group. Each option gives the holder the right to subscribe for one ordinary share of the Company. The exercise price is HKD1.07 per share.

These share options are valid for ten years, with 30% of the share options to be vested evenly in 9 years commencing from 12 months after October 26, 2018, 30% to be vested evenly in 8 years commencing from 24 months after October 26, 2018, and the remaining 40% to be vested evenly 7 years commencing from 36 months after October 26, 2018, respectively. In addition to the service condition, there are other vesting conditions related to the employees' performance and the Group's performance for each of the 3 years ended March 31, 2019, 2020 and 2021.

Up to September 30, 2021, 15,318,000 share options had been exercised, of which 3,706,000 were exercised during the period ended September 30, 2021, and 20,790,000 share options had been forfeited due to resignation, of which 2,340,000 share options were forfeited during the six months ended September 30, 2021. As at September 30, 2021, the remaining number of exercisable share options was 59,692,000 (March 31, 2021: 63,988,000), and the number of share options outstanding for vesting was 164,200,000 (March 31, 2021: 165,950,000).

(iii) On April 23, 2020, the board of directors of the Company resolved to grant 330,000,000 share options to eligible persons who were directors, senior management or employees of the Group. Each option gives the holder the right to subscribe for one ordinary share of the Company. The exercise price is HKD1.94 per share.

These share options are valid for 51 months, with 30% of the share options to be vested in 3 years commencing from 15 months after April 23, 2020, 30% to be vested in 2 years commencing from 27 months after April 23, 2020, and the remaining 40% to be vested in 1 year commencing from 39 months after April 23, 2020, respectively. In addition to the service condition, there are other vesting conditions related to the employees' performance and the Group's performance for each of the 3 years ended March 31, 2021, and ending March 31, 2022 and 2023 as well as the cumulative performance for the two years ending March 31, 2022 and three years ending March 31, 2023, respectively.

Up to September 30, 2021, 61,502,000 share options had been exercised, all of which were exercised during the six months ended September 30, 2021, and 6,568,000 share options had been forfeited due to resignation, all of which were forfeited during the six months ended September 30, 2021. As at September 30, 2021, the remaining number of exercisable share options was 37,087,600 (March 31, 2021: Nil), the number of share options outstanding for vesting was 224,842,400 (March 31, 2021: 330,000,000).

# Notes to The Unaudited Condensed Consolidated Interim Financial Statements

(Expressed in Renminbi unless otherwise indicated)

# 30 EQUITY-SETTLED SHARE-BASED TRANSACTIONS (CONTINUED)

# (b) Share options (continued)

(iv) On October 23, 2020, the Company has resolved to granted 100,000,000 share options to Wise Triumph Group Limited, an eligible independent consultant of the Group. Each option gives the holder the right to subscribe for one ordinary share of the Company. The exercise price is HKD3.41 per share.

These share options are valid for 48 months, with 30% of the share options to be vested in 3 years commencing from 12 months after October 23, 2020, 30% to be vested in 2 years commencing from 24 months after October 23, 2020, and the remaining 40% to be vested in 1 year commencing from 36 months after October 23, 2020, respectively. In addition to the service condition, there are other vesting conditions related to:

- i) the Group's performance for each of the three years ended March 31, 2021, and ending March 31, 2022 and 2023 as well as the cumulative performance for the two years ending March 31, 2022 and three years ending March 31, 2023, respectively; and
- ii) the Bosideng brand's performance for each of the three years ending March 31, 2022, 2023 and 2024 as well as the cumulative performance for the two years ending March 31, 2023 and three years ending March 31, 2024, respectively.

Up to September 30, 2021, no share option had been vested, and the number of share options outstanding for vesting was 100,000,000.

# (c) Expense recognized in profit or loss

For details of the related employee benefit expenses, see note 8.

#### 31 FAIR VALUE MEASUREMENT OF FINANCIAL INSTRUMENTS

### Financial assets and liabilities measured at fair value (a)

# Fair value hierarchy

The following table presents the fair value of the Group's financial instruments measured at the end of the reporting period on a recurring basis, categorized into the three-level fair value hierarchy as defined in IFRS 13, Fair Value Measurement. The level into which a fair value measurement is classified is determined with reference to the observability and significance of the inputs used in the valuation technique as follows:

- Level 1 valuations: Fair value measured using only Level 1 inputs i.e. unadjusted quoted prices in active markets for identical assets or liabilities at the measurement date;
- Level 2 valuations: Fair value measured using Level 2 inputs i.e. observable inputs which fail to meet Level 1, and not using significant unobservable inputs. Unobservable inputs are inputs for which market data are not available;
- Level 3 valuations: Fair value measured using significant unobservable inputs.

	Fair value measurements as at September 30, 2021 categorized into			
			Significant other	Significant
	Fair value at	Significant	observable	unobservable
	September 30,	observable inputs	inputs	inputs
	2021	(Level 1)	(Level 2)	(Level 3)
	RMB'000	RMB'000	RMB'000	RMB'000
Recurring fair value measurements				
Financial assets:				
Equity securities designated as FVOCI				
(non-recycling)	204,784	204,784	-	-
Financial assets classified as FVPL	3,519,304	91,929	3,427,375	-
Financial liabilities:				
Derivative financial liabilities (note 27)	9,344	-	-	9,344

			value measurements and 31, 2021 categorize	
	Fair value at March 31, 2021 RMB'000	Significant observable inputs (Level 1) RMB'000	Significant other observable inputs (Level 2) RMB'000	Significant unobservable inputs (Level 3) RMB'000
Recurring fair value measurements Financial assets: Equity securities designated at FVOCI (non-recycling) Financial assets classified as FVPL	100,130 3,858,505	100,130 7,607	- 3,850,898	
Financial liabilities: Derivative financial liabilities (note 27)	9,344	_	_	9,344

# Notes to The Unaudited Condensed Consolidated Interim Financial Statements

(Expressed in Renminbi unless otherwise indicated)

# 31 FAIR VALUE MEASUREMENT OF FINANCIAL INSTRUMENTS (CONTINUED)

# (a) Financial assets and liabilities measured at fair value (continued) Valuation techniques and inputs used in Level 2 fair value measurements

The fair value of other financial assets in Level 2 is determined by reference to quoted prices of instruments similar to the assets being valued, adjusted for factors unique to the assets being valued.

## Information about Level 3 fair value measurement

The fair value of derivative financial liabilities is determined by using appropriate valuation techniques with significant unobservable inputs.

# (b) Fair values of financial assets and liabilities carried at other than fair value

The carrying amounts of the Group's financial instruments carried at cost or amortized cost are not materially different from their fair values as at March 31, 2021 and September 30, 2021.

# 32 COMMITMENTS AND CONTINGENT LIABILITIES

# (a) Capital commitments

Capital commitments of the Group in respect of plant, property and equipment outstanding at September 30, 2021 not provided for in the condensed consolidated financial statements were as follows:

	At September 30, 2021 RMB'000	At March 31, 2021 RMB'000
Contracted for	34,562	12,924

# (b) Contingent liabilities

As at the end of the reporting period, the Group did not have any significant contingent liabilities.

#### 33 **RELATED PARTY TRANSACTIONS**

During the six months ended September 30, 2021 and 2020, transactions with the following parties are considered as related party transactions.

Name of parties	Relationship
Bosideng Corporation Limited ("Bosideng Corporation") 波司登股份有限公司("波司登股份")	Solely ultimately beneficially owned by Mr. Gao Dekang, the controlling equity shareholders of the Group
Shandong Kangbo Industrial Co., Ltd. ("Shandong Kangbo Industrial") 山東康博實業有限公司("山東康博實業")	Effectively controlled by the Mr. Gao Dekang and his family (the "Gao Family"), the controlling equity shareholders of the Group
Jiangsu Suyong International Trade Co., Ltd. ("Jiangsu Suyong") 江蘇蘇甬國際貿易有限公司("江蘇蘇甬")	Effectively controlled by the Gao Family, the controlling equity shareholders of the Group
Jiangsu Kangxin Garment Co., Ltd. ("Jiangsu Kangxin") 江蘇康欣製衣有限公司("江蘇康欣")	Effectively controlled by the Gao Family, the controlling equity shareholders of the Group
Changshu Kangbo Landscaping Co., Ltd. ("Changshu Kangbo") 常熟市康博園林綠化有限公司("常熟康博")	Effectively controlled by the Gao Family, the controlling equity shareholders of the Group and one of the shareholders since April 1, 2014
Kangbo Gaoyou Enterprise Development Co., Ltd. ("Kangbo Gaoyou") 康博(高郵)企業發展有限公司("康博高郵")	Effectively controlled by the Gao Family, the controlling equity shareholders of the Group and one of the shareholders since November 29, 2018

# Notes to The Unaudited Condensed Consolidated Interim Financial Statements

(Expressed in Renminbi unless otherwise indicated)

# 33 RELATED PARTY TRANSACTIONS (CONTINUED)

# (a) Transactions with related parties

	Six months ended September 30, 2021 202 RMB'000 RMB'00	
Purchase of raw materials: Bosideng Corporation Jiangsu Kangxin	218 72	398 -
	290	398
Lease and service charges under lease agreements Bosideng Corporation Jiangsu Suyong	5,338 - 5,338	12,219 469 12,688
Processing fee costs: Bosideng Corporation Jiangsu Kangxin Shandong Kangbo Industrial Kangbo Gaoyou	896,769 25,461 3,931 4,673	755,309 15,354 6,352 –
	930,834	777,015
Integrated service fees: Bosideng Corporation Changshu Kangbo	1,393 48	1,943 –
	1,441	1,943

# Rental expenses for lease of properties

Based on IFRS 16, for the lease of properties from Bosideng Corporation, the Group had recognized a lease liability with the balance of RMB25,138,000 (March 31, 2021: RMB20,872,000), and a right-of-use asset with the balance of RMB24,076,000 (March 31, 2021: RMB19,945,000) as at September 30, 2021. In addition, the Group recorded depreciation of right-of-use asset of RMB4,178,000 (six months ended September 30, 2020: RMB3,247,000), interest expense of RMB616,000 (six months ended September 30, 2020: RMB597,000) and other service charges of RMB942,000 (six months ended September 30, 2020: other service charges of RMB2,960,000 and short-term lease expenses of RMB5,255,000) for the six months ended September 30, 2021.

The total amounts of lease payments and service charges paid and payable under the lease arrangement by the Group to Bosideng Corporation for the six months ended September 30, 2021 were RMB5,338,000 (for the six months ended September 30, 2020: RMB12,219,000).

#### 33 RELATED PARTY TRANSACTIONS (CONTINUED)

# (b) Balances with related parties

	At September 30, 2021 RMB'000	At March 31, 2021 RMB'000
Trade and other receivables due from:		
Bosideng Corporation	225,943	155,367
Shandong Kangbo Industrial	1,956	655
Kangbo Gaoyou	3,639	-
Jiangsu Kangxin	1,731	489
Total receivables due from related parties	233,269	156,511
Trade and other payables due to:		
Kangbo Gaoyou	-	3,170
Bosideng Corporation	5,191	1,547
Jiangsu Suyong	-	1,871
Changshu Kangbo	9	91
Total payables due to related parties	5,200	6,679

#### NON-ADJUSTING EVENTS AFTER THE REPORTING PERIOD 34

- Subsequent to September 30, 2021, the board of directors of the Company proposed an interim (a) dividend of HKD489,470,000 (approximately RMB401,659,000), representing HKD4.5 cents per ordinary share to the equity shareholders of the Company.
- (b) Subsequent to September 30, 2021, 168,460,000 share options granted to eligible employees on October 26, 2018 were lapsed due to unqualified performance.

#### **COMPARATIVE FIGURES** 35

Certain comparative figures have been reclassified or restated to conform to the current period presentation.

# **General Information**

# DIRECTORS' AND CHIEF EXECUTIVE'S INTERESTS AND SHORT POSITIONS IN SHARES, **UNDERLYING SHARES OR DEBENTURES**

As at September 30, 2021, the interests and short positions of the Directors and chief executive of the Company in the shares, underlying shares and debentures of the Company or any of its associated corporations (within the meaning of Part XV of the SFO), which were required (a) to be notified to the Company and the Stock Exchange pursuant to Divisions 7 and 8 of Part XV of the SFO (including interests or short positions which each of them had taken or deemed to have taken under the provisions of the SFO); (b) to be recorded in the register required to be kept by the Company pursuant to section 352 of the SFO; or (c) to be notified to the Company and the Stock Exchange pursuant to the Model Code were as follows:

#### (i) Long position in Shares of the Company

Name of Director	Nature of interest	Number of Shares held	Approximate percentage of interest in the Company (Note 1)
Mr. Gao Dekang	Controlled corporation (Note 2) Deemed interest (Note 3) Founder of discretionary trust (Note 4) Founder of discretionary trust (Note 5)	3,198,791,201 2,763,697 3,844,862,385 611,656,857	29.41% 0.03% 35.35% 5.62%
Ms. Mei Dong	Deemed interest (Note 2) Beneficial owner (Note 3) Beneficiary of discretionary trust (Note 4) Beneficiary of discretionary trust (Note 5)	3,198,791,201 2,763,697 3,844,862,385 611,656,857	29.41% 0.03% 35.35% 5.62%
Ms. Huang Qiaolian	Beneficial owner (Note 6)	27,763,697	0.26%
Mr. Rui Jinsong	Beneficial owner <i>(Note 6)</i>	136,714,242	1.26%
Mr. Gao Xiaodong	Beneficiary of discretionary trust <i>(Note 4)</i> Beneficiary of discretionary trust <i>(Note 5)</i>	3,844,862,385 611,656,857	35.35% 5.62%

### Notes:

- 1. The percentage represents the number of the Shares interested divided by the total number of the issued Shares as at September 30, 2021 of 10,876,032,385.
- 2. These Shares were directly held by Kong Bo Investment Limited (as to 3,146,219,202 Shares) and Kong Bo Development Limited (as to 52,571,999 Shares). Each of Kong Bo Investment Limited and Kong Bo Development Limited is owned as to 90% by Blooming Sky Ventures Limited and 10% by Bo Flying Limited. Blooming Sky Ventures Limited is wholly owned by Mr. Gao Dekang, who is deemed to be interested in such Shares under the SFO. As Ms. Mei Dong is the spouse of Mr. Gao Dekang, Ms. Mei Dong is deemed to be interested in the 3,198,791,201 Shares interested by Mr. Gao Dekang under the SFO.
- 3. Mr. Gao Dekang is the spouse of Ms. Mei Dong. Thus, he is deemed to be interested in the 2,763,697 Shares held by Ms. Mei Dong under the SFO.
- 4. These Shares were directly held by New Surplus, the ordinary shares of which are wholly owned by Topping Wealth Limited and the non-voting preference shares of which are wholly owned by ITC SPC. Topping Wealth Limited is wholly owned by Kova Group Limited, which is wholly owned by a trust, the trustee of which is Cititrust Private Trust (Cayman) Limited. The trust is a discretionary trust set up by Mr. Gao Dekang as founder, for the benefit of his family members (including Ms. Mei Dong and Mr. Gao Xiaodong). Accordingly, each of Mr. Gao Dekang, Ms. Mei Dong and Mr. Gao Xiaodong is deemed to be interested in such Shares under the SFO. Further, Topping Wealth Limited had conferred and assigned all its voting rights in New Surplus to Bo Flying Limited, which is wholly owned by Bosideng Corporation Limited, which in turn is owned as to 67.54% by Bosideng Holdings Group Co., Ltd. and 24.46% by Jiangsu Kangbo Investment Co., Ltd. (a company wholly owned by Mr. Gao Dekang). Bosideng Holdings Group Co., Ltd. is owned as to 81.56% by Jiangsu Kangbo Investment Co., Ltd. and 18.44% by Mr. Gao Dekang. Accordingly, each of Mr. Gao Dekang, Kova Group Limited, Topping Wealth Limited, Bo Flying Limited, Bosideng Corporation Limited, Bosideng Holdings Group Co., Ltd. and Jiangsu Kangbo Investment Co., Ltd. is deemed to be interested in the 3,844,862,385 Shares held by New Surplus under the SFO. Mr. Gao Dekang is a director of each of New Surplus, Topping Wealth Limited, Bo Flying Limited, Blooming Sky Ventures Limited, Kong Bo Investment Limited, Jiangsu Kangbo Investment Co., Ltd. Mr. Gao Xiaodong is a director of Bosideng Corporation Limited and a general manager of Jiangsu Kangbo Investment Co., Ltd. Mr. Gao Xiaodong is a director of Bosideng Corporation Limited and a general manager of Jiangsu Kangbo Investment Co., Ltd. Mr. Gao Xiaodong is a director of Bosideng Corporation Limited and a general manager of Jiangsu Kangbo Investment Co., Ltd.
- 5. These Shares were directly held by Honway Enterprises Limited, which is wholly owned by First-Win Enterprises Limited, which is in turn wholly owned by a trust, the trustee of which is Cititrust Private Trust (Cayman) Limited. The trust is a discretionary trust set up by Mr. Gao Dekang as founder, for the benefit of his family members (including Ms. Mei Dong and Mr. Gao Xiaodong). Accordingly, each of Mr. Gao Dekang, Ms. Mei Dong and Mr. Gao Xiaodong is deemed to be interested in such Shares under the SFO.
- 6. Details of the Options and awarded Shares are set out in the section headed "Human Resources" under "Management Discussion and Analysis" of this Report.

Save as disclosed above, as at September 30, 2021, none of the Directors or chief executive of the Company had interests or short positions in the shares, underlying shares or debentures of the Company and its associated corporations (within the meaning of Part XV of the SFO) which were required (a) to be notified to the Company and the Stock Exchange pursuant to Divisions 7 and 8 of Part XV of the SFO (including interests or short positions which each of them had taken or deemed to have taken under the provisions of the SFO); (b) to be recorded in the register required to be kept by the Company pursuant to section 352 of the SFO; or (c) to be notified to the Company and the Stock Exchange pursuant to the Model Code.

# **General Information**

# SUBSTANTIAL SHAREHOLDERS' INTERESTS AND SHORT POSITIONS IN SHARES AND UNDERLYING SHARES

As at September 30, 2021, according to the register of interests kept by the Company under section 336 of the SFO, and so far as was known to the Directors or chief executive of the Company, the following persons, other than Directors or chief executive of the Company, had an interest or short position in the Shares which would require to be disclosed by the Company under the provisions of Divisions 2 and 3 of Part XV of the SFO, or who was directly or indirectly interested in 5% or more of the number of the Shares carrying rights to vote in all circumstances at the general meetings of the Company:

Name of shareholder	Nature of interest	Number of Shares in long position	Approximate percentage of interest in the Company (Note 8)
Jiangsu Kangbo Investment Co., Ltd.	Interest of controlled corporation (Note 2)	3,844,862,385	35.35%
Bosideng Holdings Group Co., Ltd.	Interest of controlled corporation (Note 2)	3,844,862,385	35.35%
Bosideng Corporation Limited	Interest of controlled corporation (Note 2)	3,844,862,385	35.35%
Bo Flying Limited	Interest of controlled corporation (Note 2)	3,844,862,385	35.35%
Blooming Sky Ventures Limited	Interest of controlled corporation (Note 1)	3,198,791,201	29.41%
Kong Bo Investment Limited	Beneficial interest (Note 1)	3,146,219,202	28.93%
Cititrust Private Trust (Cayman) Limited	Trustee (Note 3) Trustee (Note 2)	611,656,857 3,844,862,385	5.62% 35.35%
Kova Group Limited	Interest of controlled corporation (Note 2)	3,844,862,385	35.35%
Topping Wealth Limited	Interest of controlled corporation (Note 2) Party to section 317 agreement (Note 4)	3,844,862,385 3,813,211,755	35.35% 35.06%
New Surplus	Beneficial interest <i>(Note 2)</i> Party to section 317 agreement <i>(Note 4)</i>	3,844,862,385 3,813,211,755	35.35% 35.06%
First-Win Enterprises Limited	Interest of controlled corporation (Note 3)	611,656,857	5.62%

Name of shareholder	Nature of interest	Number of Shares in long position	Approximate percentage of interest in the Company (Note 8)
Honway Enterprises Limited	Beneficial interest (Note 3)	611,656,857	5.62%
ITC SPC	Party to section 317 agreement (Note 5)	7,658,074,140	70.41%
ITOCHU Corporation	Interest of controlled corporation (Note 5) Party to section 317 agreement (Note 5)	7,658,074,140 7,658,074,140	70.41% 70.41%
ITOCHU Hong Kong Limited	Interest of controlled corporation (Note 5) Party to section 317 agreement (Note 5)	7,658,074,140 7,658,074,140	70.41% 70.41%
CITIC Group Corporation	Interest of controlled corporation (Notes 6 & 7)	7,658,074,140	70.41%
CITIC Limited	Interest of controlled corporation (Notes 6 & 7)	7,658,074,140	70.41%
CITIC International Financial Holdings Limited	Interest of controlled corporation (Notes 6 & 7)	7,658,074,140	70.41%
China CITIC Bank Corporation Limited	Interest of controlled corporation (Notes 6 & 7)	7,658,074,140	70.41%
CIAM	Party to section 317 agreement (Notes 6 & 7)	7,658,074,140	70.41%

### Notes:

- 1. Same as the interests as disclosed in note (2) in the section headed "Directors and Chief Executive's Interests and Short Positions in Shares, Underlying Shares or Debentures (i) Long position in Shares of the Company" above.
- 2. Same as the interests as disclosed in note (4) in the section headed "Directors and Chief Executive's Interests and Short Positions in Shares, Underlying Shares or Debentures (i) Long position in Shares of the Company" above.
- 3. Same as the interests as disclosed in note (5) in the section headed "Directors and Chief Executive's Interests and Short Positions in Shares, Underlying Shares or Debentures (i) Long position in Shares of the Company" above.
- 4. New Surplus and Topping Wealth Limited were parties acting in concert with Mr. Gao Dekang and ITC SPC under section 317(a) of the SFO. By virtue of the SFO, New Surplus and Topping Wealth Limited were deemed to be interested in the 3,813,211,755 Shares, in addition to the 3,844,862,385 Shares interested by them.

# **General Information**

- 5. ITOCHU Corporation was deemed to be interested in a total of the 7,658,074,140 Shares by virtue of its control over ITOCHU Hong Kong Limited, which controlled ITC SPC, a party acting in concert with Mr. Gao Dekang, Topping Wealth Limited and New Surplus under section 317(a) of the SFO. By virtue of the SFO, each of ITOCHU Corporation, ITOCHU Hong Kong Limited and ITC SPC was deemed to be interested in the 7,658,074,140 Shares.
- CIAM and Feather Shade Limited are parties acting in concert with ITOCHU Corporation, ITOCHU Hong Kong Limited and ITC SPC under 6. section 317(a) of the SFO. By virtue of the SFO, CIAM and Feather Shade Limited were deemed to be interested in the 7,658,074,140 Shares.
- Each of CITIC Group Corporation, CITIC Limited, CITIC International Financial Holdings Limited, China CITIC Bank Corporation Limited and 7. CIAM was deemed to be interested in a total of the 7,658,074,140 Shares by virtue of its control over several corporations, according to the disclosure forms filed by them on December 28, 2020, as the case may be, the details of which are as follows:

Name of controlled corporation	Name of controlling shareholder	% control	Direct interest	Number of Shares
CITIC Polaris Limited	CITIC Group Corporation	100.00	N	7,658,074,140
CITIC Limited	CITIC Polaris Limited	32.53	N	7,658,074,140
CITIC Glory Limited	CITIC Group Corporation	100.00	N	7,658,074,140
CITIC Limited	CITIC Glory Limited	25.60	N	7,658,074,140
CITIC Corporation Limited	CITIC Limited	100.00	N	7,658,074,140
China CITIC Bank Corporation Limited	CITIC Corporation Limited	65.37	N	7,658,074,140
CITIC Investment (HK) Limited	CITIC Corporation Limited	100.00	N	7,658,074,140
Fortune Class Investments Limited	CITIC Investment (HK) Limited	100.00	N	7,658,074,140
China CITIC Bank Corporation Limited	Fortune Class Investments Limited	0.02	N	7,658,074,140
Metal Link Limited	CITIC Limited	100.00	N	7,658,074,140
China CITIC Bank Corporation Limited	Metal Link Limited	0.58	N	7,658,074,140
CITIC International Financial	China CITIC Bank	100.00	N	7,658,074,140
Holdings Limited	Corporation Limited			
CIAM	CITIC International Financial Holdings Limited	46.00	N	7,658,074,140
Feather Shade Limited	CIAM	100.00	N	7,658,074,140

The percentage represents the number of the Shares interested divided by the total number of the issued Shares as at September 30, 2021 of 8. 10,876,032,385

Save as disclosed above, as at September 30, 2021, none of the shareholders of the Company had an interest or short position in the Shares which would require to be disclosed by the Company under the provisions of Divisions 2 and 3 of Part XV of the SFO, or was directly or indirectly interested in 5% or more of the Shares carrying rights to vote in all circumstances at the general meeting of the Company.

## **CLOSURE OF REGISTER OF MEMBERS**

The register of members of the Company will be closed from December 20, 2021 to December 22, 2021, both days inclusive, during which period no transfer of Shares will be effected. In order to qualify for the proposed interim dividend payable on or around January 11, 2022, all duly completed transfer forms accompanied by the relevant share certificates must be lodged with the Share Registrar of the Company, Computershare Hong Kong Investor Services Limited at Shops 1712-1716, 17/F, Hopewell Centre, 183 Queen's Road East, Wanchai, Hong Kong not later than 4:30 p.m. on December 17, 2021.

# PURCHASE, SALE OR REDEMPTION OF THE COMPANY'S LISTED SECURITIES

The Company and its subsidiaries had not purchased, sold or redeemed any of the listed securities of the Company during the six months ended September 30, 2021.

### CORPORATE GOVERNANCE CODE

The Directors are of the opinion that the Company had complied with the code provisions of the Code, as set out in Appendix 14 to the Listing Rules for the six months ended September 30, 2021, except for code provision A.2.1 of the Code, which provides that the roles of chairman and CEO should be separated and should not be performed by the same individual.

Mr. Gao Dekang is the Chairman and CEO of the Company, as well as the founder of the Group. The Board believes that it is necessary to vest the roles of Chairman and CEO in the same person due to its unique role, Mr. Gao Dekang's experience and established market reputation in China's down apparel industry, and the importance of Mr. Gao Dekang in the strategic development of the Company. This dual role provides strong and consistent market leadership and is critical to efficient business planning and decision-making of the Company. As all major decisions of the Group are made in consultation with members of the Board and the relevant Board committees, and there are three independent non-executive Directors on the Board offering independent perspectives, the Board is of the view that adequate safeguards are in place to ensure sufficient balance of powers within the Board.

# MODEL CODE FOR SECURITIES TRANSACTIONS BY DIRECTORS

The Company has adopted the Model Code as its own code of conduct regarding Directors' securities transactions. Specific enquiry has been made to all Directors, and the Directors confirmed that they had complied with all relevant requirements as set out in the Model Code during the six months ended September 30, 2021 and up to the date of this report. No incident of non-compliance in relation to the guidelines of the Model Code by the Directors and relevant employees was noted by the Company during the six months ended September 30, 2021.

# **General Information**

## **AUDIT COMMITTEE**

The Audit Committee was established by the Company on September 15, 2007 with written terms of reference pursuant to Rules 3.21 and 3.22 of the Listing Rules, whose primary duties are to review and supervise the financial reporting process, risk management and internal control procedures of the Group, nominate and monitor external auditors, and perform other duties and responsibilities as assigned by the Board. Please refer to the terms of reference published on the websites of the Company and the Stock Exchange for the principal roles and functions of the Audit Committee. The Financial Statements have been reviewed by the Audit Committee and KPMG, the Company's external auditor. The independent review report issued by KPMG is set out on page 41 of this report. As at the date of this report, the Audit Committee comprised three independent non-executive Directors, namely, Dr. Ngai Wai Fung (chairman), Mr. Dong Binggen and Mr. Wang Yao.

# **REMUNERATION COMMITTEE**

The Remuneration Committee was established by the Company on September 15, 2007 with written terms of reference pursuant to Rules 3.25 and 3.26 of the Listing Rules, whose primary duties are to determine the remuneration packages of individual executive Directors and the senior management based on the Company's operating results, individual performance and comparable market statistics. Please refer to the terms of reference of the Remuneration Committee published on the websites of the Stock Exchange and the Company for the principal roles and functions of the Remuneration Committee. As at the date of this report, the Remuneration Committee consisted of three members, comprising one executive Director and two independent non-executive Directors, namely Mr. Wang Yao (chairman), Mr. Gao Dekang and Mr. Dong Binggen.

## NOMINATION COMMITTEE

The Nomination Committee was established by the Company on September 15, 2007 with written terms of reference pursuant to Code provisions A.5.1 and A.5.2, whose primary functions are to review the structure, size and composition of the Board, identify individuals suitably qualified to become Board members with reference to the candidates' experience and qualifications and the Company's corporate strategy and diversity policy, assess the independence of independent non-executive Directors and make recommendations to the Board regarding candidates to fill vacancies on the Board. Please refer to the terms of reference of the Nomination Committee published on the websites of the Company and the Stock Exchange for the principal roles and functions of the Nomination Committee. As at the date of this report, the Nomination Committee consisted of three members, comprising one executive Director and two independent non-executive Directors, namely Mr. Gao Dekang (chairman), Mr. Dong Binggen and Mr. Wang Yao.

# CHANGES OF INFORMATION UNDER RULE 13.51B(1) OF LISTING RULES

There is no information required to be disclosed pursuant to Rule 13.51B(1) of the Listing Rules.

# **Corporate Information**

## **BOARD OF DIRECTORS**

## **Executive Directors**

Mr. Gao Dekang (Chairman and CEO) (Notes 1 & 2)

Ms. Mei Dong Ms. Huang Qiaolian Mr. Rui Jinsong Mr. Gao Xiaodong

## **Independent Non-executive Directors**

Mr. Dong Binggen (Notes 1, 2 & 3) Mr. Wang Yao (Notes 1, 2 & 3) Dr. Ngai Wai Fung (Note 3)

# **COMPANY SECRETARY**

Ms. Liang Shuang

## **AUTHORIZED REPRESENTATIVES**

Mr. Gao Dekang Ms. Liang Shuang

# **SHARE LISTING**

Place of Listing
The Stock Exchange of Hong Kong Limited

### STOCK CODE

3998

# **INVESTOR RELATIONS**

Email: bosideng\_ir@bosideng.com

Tel: (852) 2866 6918 Fax: (852) 2866 6930

# **WEBSITES**

http://company.bosideng.com http://www.bosideng.com

# **INVESTOR RELATIONS CONSULTANT**

iPR Ogilvy Ltd.

## **REGISTERED OFFICE**

Cricket Square Hutchins Drive P.O. Box 2681 Grand Cayman KY1-1111 Cayman Islands

# PRINCIPAL PLACE OF BUSINESS IN HONG KONG

Unit 5709, 57/F., The Center 99 Queen's Road Central Central, Hong Kong

# **Corporate Information**

# PRINCIPAL SHARE REGISTRAR AND TRANSFER OFFICE

Suntera (Cayman) Limited Suite 3204, Unit 2A Block 3, Building D, P.O. Box 1586 Gardenia Court, Camana Bay Grand Cayman, KY1-1100 Cayman Islands

# HONG KONG BRANCH REGISTRAR AND TRANSFER OFFICE

Computershare Hong Kong Investor Services Limited Shops 1712-1716, 17 Floor, Hopewell Centre 183 Queen's Road East Wanchai, Hong Kong

# PRINCIPAL LEGAL ADVISORS AS TO HONG KONG LAW

**CFN Lawyers** 

# **AUDITORS**

**KPMG** 

Public Interest Entity Auditor registered in accordance with the Financial Reporting Council Ordinance

# **PRINCIPAL BANKERS**

Agricultural Bank of China Limited, Changshu Sub-branch

China Construction Bank Corporation, Changshu Sub-branch

Bank of China Limited, Changshu Sub-branch China Minsheng Banking Corp., Ltd., Suzhou Sub-branch

DBS Bank Ltd., Hong Kong Branch
Sumitomo Mitsui Banking Corporation
Hong Kong Branch
Standard Chartered Bank (Hong Kong) Limited
Bank of Communications Co., Ltd., Hong Kong Branch

#### Notes:

- (1) Members of the Remuneration Committee, Mr. Wang Yao is the chairman of the Remuneration Committee
- (2) Members of the Nomination Committee, Mr. Gao Dekang is the chairman of the Nomination Committee
- (3) Members of the Audit Committee, Dr. Ngai Wai Fung is the chairman of the Audit Committee

# **Shareholder Information**

# **IMPORTANT DATES**

# **Closure of Register of Members**

December 20, 2021 to December 22, 2021 (both days inclusive)

## Dividends

Interim Dividend: HKD4.5 cents per Share

Payable : On or around January 11, 2022

# **Interim Period End**

September 30

# **Board Lot**

2,000 Shares

# Definitions

Terms	Definitions
"2007 Share Option Scheme"	the share option scheme adopted by the Company on September 15, 2007, which expired in October 2017
"2011 Share Award Scheme"	the share award scheme adopted by the Company on September 23, 2011, which expired on March 31, 2018
"Audit Committee"	the audit committee of the Company
"Board"	the board of Directors
"CEO"	the chief executive officer of the Company
"Chairman"	the chairman of the Board
"CIAM"	CITIC International Assets Management Limited
"Code"	the Corporate Governance Code as set out in Appendix 14 to the Listing Rules
"Company"	Bosideng International Holdings Limited, an exempted company incorporated in the Cayman Islands with limited liability on July 10, 2006
"Conversion Share(s)"	the Share(s) to be issued by the Company upon conversion of the Convertible Bonds
"Convertible Bond(s)"	the convertible bonds with an initial aggregate principal amount of USD275,000,000 with a coupon of 1.00 per cent. due 2024 issued by the Company on December 17, 2019, which are listed on the Stock Exchange (Stock Code: 40107)
"Directors"	the director(s) of the Company
"European dollar(s)"	European dollar(s), the lawful currency of the European Union
"Financial Statements"	the unaudited condensed consolidated interim financial statements for the six months ended September 30, 2021 set out in the Independent Review Report in this report

Terms	Definitions
"FY2020/21"	the year ended March 31, 2021
"FY2021/22"	the year ended March 31, 2022
"Group"	the Company and its subsidiaries
"HKD" or "HK dollar(s)"	the lawful currency of Hong Kong
"Hong Kong"	the Hong Kong Special Administrative Region of the PRC
"ITC SPC"	IC International Company Limited
"Japanese yen"	Japanese yen, the lawful currency of Japan
"Listing Rules"	the Rules Governing the Listing of Securities on the Stock Exchange
"Model Code"	the Model Code for Securities Transactions by Directors of Listed Issuers as set out in Appendix 10 to the Listing Rules
"New Surplus"	New Surplus International Investment Limited
"Nomination Committee"	the nomination committee of the Company
"OEM"	original equipment manufacturing
"Options"	share options granted under the Share Option Schemes
"Pound sterling"	the lawful currency of the United Kingdom
"PRC" or "China"	the People's Republic of China
"Remuneration Committee"	the remuneration committee of the Company
"RMB" or "Renminbi"	the lawful currency of the PRC
"SFO"	the Securities and Futures Ordinance, Chapter 571 of the Laws of Hong Kong, as amended, supplemented or otherwise modified from time to time
"Share(s)"	ordinary share(s) in the share capital of the Company with nominal value of USD0.00001 each
"Share Award Scheme"	the share award scheme adopted by the Company on April 23, 2020
"Share Award Schemes"	the 2011 Share Award Scheme and the Share Award Scheme
"Share Option Scheme"	the share option scheme adopted by the Company on August 25, 2017
"Share Option Schemes"	the 2007 Share Option Scheme and the Share Option Scheme

# Definitions

Terms	Definitions
"Stock Exchange"	The Stock Exchange of Hong Kong Limited
"Subscription"	the subscription and issue of the Convertible Bonds pursuant to the Subscription Agreement
"Subscription Agreement"	the subscription agreement dated December 4, 2019 entered into between the Company and Citigroup Global Markets Limited and China International Capital Corporation Hong Kong Securities Limited, as managers, in relation to, among other things, the Subscription
"USD" or "US dollar(s)"	US dollar(s), the lawful currency of the United States of America
"%"	percentage



Bosideng
International
Holdings Limited

Incorporated in the Cayman Islands with limited liability

Stock Code: 3998

